ARTEP 34-393-30-MTP

MISSION TRAINING PLAN FOR THE MILITARY INTELLIGENCE COMPANY, SEPARATE BRIGADE (ENHANCED)

DECEMBER 2002

HEADQUARTERS DEPARTMENT OF THE ARMY

DISTRIBUTION RESTRICTION: Approved for public release; distribution is unlimited.

This publication is available on the General Dennis J. Reimer Training and Doctrine Digital Library at

www.adtdl.army.mil

Headquarters
Department of the Army
Washington, DC, 16 December 2002

MISSION TRAINING PLAN FOR THE MILITARY INTELLIGENCE COMPANY, SEPARATE BRIGADE (ENHANCED)

Contents

		Page
PREFACE		iii
CHAPTER 1	UNIT TRAINING	1-1
	1-1. General	1-1
	1-2. Supporting Material	1-1
	1-3. Contents	1-1
	1-4. Mission and Tasks.	1-2
	1-5. Principles of Training	1-3
	1-6. Training Strategy	
	1-7. Conducting Training	1-4
	1-8. Force Protection (Safety).	1-5
	1-9. Environmental Protection.	1-10
	1-10. Evaluation	1-11
	1-11. Feedback	1-12
CHAPTER 2	TRAINING MATRIXES	2-1
	2-1. General	2-1
	2-2. Mission to Collective Tasks Listing.	2-1
	2-3. Supporting References to Collective Tasks Listing	
	2-4. Individual Task to Collective Task Listing.	

DISTRIBUTION RESTRICTION: Approved for public release; distribution is unlimited.

^{*}This MTP for the Military Intelligence Company, SEP BDE (ENHANCED) together with ARTEP 34-114-30-MTP, 9 Dec 02; ARTEP 34-117-30-MTP, 9 Dec 02; ARTEP 34-143-30-MTP, 30 Dec 02; ARTEP 34-355-MTP, 23 Dec 02; ARTEP 34-355-30-MTP, 23 Dec 02; ARTEP 34-355-MTP, 23 Dec 02; ARTEP 34-358-30-MTP, 13 Dec 02; ARTEP 34-358-30-MTP, 13 Dec 02; ARTEP 34-358-30-MTP, 23 Dec 02; ARTEP 34-396-30-MTP, 23 Dec 02; ARTEP 34-396-30-MTP, 23 Dec 02; ARTEP 34-399-10-MTP, 23 Dec 02; ARTEP 34-414-30-MTP, 2 Dec 02 supersede ARTEP 34-113-11-MTP (Volume I), 29 Sep 95, and ARTEP 34-113-12-MTP (Volume II), 29 Sep 95.

CHAPTER 3	MISSION OUTLINES/TRAINING PLANS	3-1
	3-1. General.	3-1
	3-2. Long-Range Planning.	3-1
	3-3. Short-Range Planning.	3-5
	3-4. Near-Term Planning.	
	3-5. Developing Training Exercises	
	3-6. Mission Outline.	3-8
CHAPTER 4	TRAINING EXERCISE	4-1
	4-1. General.	
	4-2. Situational Training Exercise.	4-1
CHAPTER 5	TRAINING AND EVALUATION OUTLINES	5-1
	5-1. Introduction.	5-1
	5-2. Structure.	5-1
	5-3. Format	5-1
	5-4. Use	5-3
CHAPTER 6	EXTERNAL EVALUATION	6-1
	6-1. General	6-1
	6-2. Preparing the Evaluation.	6-1
	6-3. Selecting the Observer/Controllers	6-4
	6-4. Training the Observer/Controllers.	6-5
	6-5. Recording External Evaluation Information	6-5
	6-6. Selecting and Training the Opposing Forces	
	6-7. Conducting the Evaluation	
	6-8. Conducting the After Action Review	6-12
APPENDIX A	COMBINED ARMS TRAINING STRATEGIES	A-1
	Unit Training Strategies	A-1
	2. Using the Combined Arms Training Strategy Matrices	A-1
APPENDIX B	BATTLEFIELD OPERATING SYSTEMS	B-1
		B-1
	2. Maneuver	
	3. Fire Support	
	4. Mobility and Survivability	
	5. Air Defense	
	6. Combat Service Support	
	7. Command and Control	В-3
GLOSSARY		Glossary-1
REFERENCES	3	References-1
QUESTIONNA	IRE	. Questionnaire-1

PREFACE

- 1. The purpose of the Army Training and Evaluation Program (ARTEP) is to provide a descriptive, performance-oriented training program to assist leaders in training their units. Standards for training may be made more difficult, but may not be lowered. The ARTEP is in accordance with the United States (US) Army training and tactical doctrine. The ARTEP contains those tasks, which support the Military Intelligence (MI) unit missions outlined in emerging doctrinal manuals. Unit leaders must use their higher headquarters' mission essential task list (METL) and training guidance to identify which tasks in the ARTEP that must be emphasized. Task standards in the ARTEP are the Army's standards for executing those tasks.
- 2. FM 3-0, Operations, provides us with the Army's keystone fighting doctrine. Army operations doctrine builds on the collective knowledge and wisdom gained through recent combat operations, Stability Operations, Support Operations, numerous exercises and the deliberate process of informed reasoning throughout the Army. It is rooted in time-tested principles and fundamentals, while accommodating new technologies and diverse threats to national security.
- 3. FM 34-1, Intelligence and Electronic Warfare Operations, is the Army's capstone manual for MI doctrine. As the Army moved to incorporate new technologies for diverse threats, the MI Branch conducted a detailed assessment of its own that resulted in an approved MI Force Design Update. This update resulted in major changes in MI that are addressed in FM 34-1 and incorporated into this MTP for the MI Company, Separate Brigade (Enhanced).
- 4. This MTP replaces the collective tasks found in ARTEP 34-113-11-MTP and ARTEP 34-113-12-MTP dated 29 September 1995 for this type of unit.
- 5. Although the collective tasks contained in this manual are generic in nature, the MI Branch Concept and all new emerging systems and organizations are reflected in the appropriate places. As tactics, techniques and procedures are developed for emerging systems, they will be included into future editions of this document and additional ARTEPs.
- 6. MI commanders are encouraged to use this as a guide to develop their training programs. Units affected by this document may not be exactly alike in composition or in the way they carry out their missions. Commanders must modify the training and evaluation outlines (T&EOs) to fit the training requirements of their units.
- 7. Unless this publication states otherwise, masculine nouns and pronouns do not refer exclusively to men.
- 8. The proponent for this publication is the United States Army Intelligence Center & Fort Huachuca (USAIC&FH). Submit changes for improving this publication on DA Form 2028 (Recommended Changes to Publications and Blank Forms) to Commander, USAIC&FH, ATTN: ATZS-FDR-TA, Fort Huachuca, AZ 85613-6000.

CHAPTER 1

Unit Training

- 1-1. <u>General</u>. This mission training plan (MTP) provides the commander and leaders with guidance on how to train the key missions of the unit. The specific details of the unit's training program depends on the following factors:
 - a. Unit's mission-essential task list (METL).
 - b. Chain of command training directives and guidance.
 - c. Training priorities of the unit.
 - d. Availability of training resources and areas.
- 1-2. <u>Supporting Material</u>. This MTP describes a critical mission-oriented training program that is part of the individual training program. The unit's training program consists of:
- a. This Army training and evaluation program (ARTEP) indicates the relationship of the company's training program to the individual training program.
- b. Soldier training publications (STPs) for the appropriate military occupational specialty (MOS) and skill levels (SLs).
 - c. Officer Foundation Standards (OFS) manual for platoon leaders.

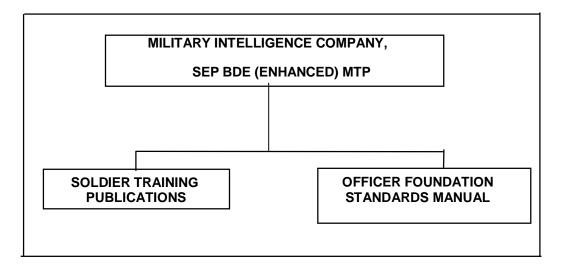


Figure 1-1. MTP relationship.

1-3. <u>Contents</u>. This MTP is organized into six chapters and two appendices:

- a. Chapter 1, Unit Training, provides the explanation and organization of this MTP. This chapter explains how to use this MTP in establishing an effective training program.
- b. Chapter 2, Training Matrix, shows the relationship between missions and collective tasks.
- c. Chapter 3, Mission Outline, presents a graphic portrayal of the relationship between missions and their subordinate tasks.
- d. Chapter 4, Training Exercises, consists of a field training exercise (FTX) and supporting situational training exercises (STXs). They provide training information and a preconstructed scenario. Also, they can serve as a part of an internal or external evaluation. These exercises may be modified to suit the training needs of the unit.
- e. Chapter 5, Training and Evaluation Outlines (T&EO), provides the training and evaluation criteria for all the tasks the unit must master to effectively perform its mission. Each task is a training and evaluation outline that identifies task steps, performance measures, and individual and leader tasks. Each T&EO is part of a mission and, in various combinations, composes training exercises in Chapter 4.
- f. Chapter 6, External Evaluation, provides instructions for the planning, preparation, and execution of an external evaluation.
- g. Appendix A, Combined Arms Training Strategy, provides user information, a description of the training strategy, and a task template.
- h. Appendix B, Battlefield Operating Systems (BOS), provides a description of each of the Army's BOS systems.

1-4. Mission and Tasks

- a. This MTP concerns specified missions found in the table of organization and equipment (TOE) and implied missions that this unit must perform in order to accomplish the specified missions. The critical missions are the focus for this unit. The commander may supplement these missions with his own. The following is a listing of the missions for this unit:
 - (1) Deploy/Redeploy.
 - (2) Protect the Force.
 - (3) Communicate.
 - (4) Move.

- (5) Maintain/Sustain/Resupply.
- (6) Survive.
- (7) Provide Intelligence Support.
- b. Each of these missions may be trained individually or jointly with other missions. Training is based on the criteria described in the T&EOs. Several T&EOs can be trained as a STX. Various combinations of STXs can be used to develop a FTX for the unit to practice its entire mission responsibility. Several STXs can be developed into an external evaluation designed by the next higher echelon to evaluate the unit's ability to perform multiple missions under stress in a realistic environment.
- c. Section tasks are trained in much the same way as described above. Leader tasks that support the unit's missions are trained through STP and OFS training, battle simulations, and execution of this unit's missions.
- d. Individual tasks that support unit tasks are mastered by training to standards in the appropriate STP.
- 1-5. <u>Principles of Training</u>. This MTP is based on the training principles found in FM 25-100, <u>Training the Force</u>. For further information, see Paragraph 1-7 below.
- 1-6. <u>Training Strategy</u>. The training program developed and executed by a unit to train to standards in its critical missions is a component of the Army's Combined Arms Training Strategy (CATS). The purpose of the CATS is to provide direction and guidance on how the Total Army trains and identifies the resources required to support that training. CATS provides the tools that enable the Army to focus and manage training in an integrated manner. Central to the CATS is a series of proponent generated unit and institutional strategies that describe the training and training resources required to train to standard.
- a. The unit training strategies central to CATS provide the commander with a descriptive "menu" for training reflecting that while there is an optimal way to train to standard, it is unlikely that all units in the Army have the exact mix of resources required to execute an optimal training strategy.
- b. This unit's training strategy is composed of three separate training strategies. When integrated with the training tasks found in the MTP, they form a comprehensive and focused training strategy that allows the unit to train to standard. The elements of this unit's training strategy are--
- (1) Combined Arms Training Strategy. CATS is intended to provide a set of recommended training frequencies for key training events in a unit and depict those resources that are required to support the training events.

- (2) Soldier strategy. The soldier strategy provides an annual plan for training and maintaining skills at the individual level and lists the resources required to train a soldier.
- c. A critical element in the unit training strategy is the identification of critical training gates. Critical training gates are defined as training events that must be conducted to standard before moving on to a more difficult or resource intensive training event or task. Training gates follow the crawl, walk, run training methodology. For instance, if the unit training strategy calls for conducting a FTX and a STX has been identified as a critical training gate for the FTX, the training tasks contained in the STX must be trained to standard prior to conducting the FTX. Standards for all tasks must be clearly defined so that the trainer can assess the preparedness of his soldiers, or unit(s), to move on to more complex training events. The provision for critical training gates recognizes that the unit's METL and the commander's assessment of his unit's training status will determine the selection and timing of the collective training exercises in a specific unit's training strategy.
- d. When developing the unit's training plan, the commander identifies the training tasks from the MTP required to train his METL.
- 1-7. <u>Conducting Training</u>. This MTP is designed to facilitate the planning, preparation, and conduct of unit training as explained in the FM 25-100, <u>Training the</u> Force, and FM 25-101, Battle Focused Training.
- a. The commander assigns the missions and tasks for training based on his METL and the training guidance from the next higher headquarters. Trainers must plan and execute training in support of this guidance.
- b. The commander reviews the mission outline in Chapter 3 to determine whether the FTX and STXs provided will support or can be modified to support the senior commander's guidance. If they do not support the guidance or need to be modified, refer to the matrix in Chapter 2. The matrix provides a listing of collective tasks that must be mastered to perform the mission.
- c. The commander prioritizes the tasks that need training. He never has time to train everything. He must orient on the greatest challenges and most difficult sustainment skills.
 - d. The commander integrates training tasks into the training schedule by--
- (1) Listing the tasks in the priority and frequency they need to be trained.
- (2) Determining the amount of time required and how multi-echelon training can be used for the best results.

- (3) Determining where the training can take place.
- (4) Determining who is responsible for what. The leader of the element being trained must always be involved.
- (5) Organizing his requirements into blocks of time and training vehicles.
- e. The commander must approve the list of tasks to be trained and schedule them on the unit-training schedule.
- f. The commander must determine the equipment and supplies needed to conduct the training.
- g. The commander must keep subordinate leaders informed and oversee their training. The standards must be rigidly enforced.

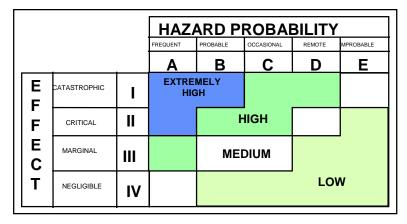
1-8. Force Protection (Safety)

- a. Safety is a key component of force protection. Commanders, leaders, and soldiers use risk assessment and management to tie force protection into the mission. Risk management assigns responsibility, institutionalizes the commander's review of operational safety, and leads to decision making at a level of command appropriate to the risk. The objective of safety is to help units protect combat power through accident prevention, which enables units to win fast and decisively with minimum losses. Safety is an integral part of all combat operations and begins with readiness. Readiness determines a unit's ability to perform its METL to standard. Readiness standards addressed during METL assessment are:
- (1) Soldiers with the self-discipline to consistently perform tasks to standard.
 - (2) Leaders who are ready, willing, and able to enforce standards.
 - (3) Training that provides skills needed for performance to standard.
- (4) Standards and procedures for task preference that are clear and practical.
- (5) Support for task preference, including equipment, personnel, maintenance, facilities, and service.
- b. Risk management is a tool that addresses the root causes (readiness shortcomings) of accidents. It assists commanders and leaders in not only identifying what the next accident is going to be, but it also helps identify who will have the next

accident. Risk management is a way to put more realism into training without paying the price in deaths, injuries, or damaged equipment.

- c. Safety demands total chain of command involvement in planning, preparing, executing, and evaluating training. The chain of command responsibilities include--
 - (1) Commanders, who must--
 - (a) Seek optimum, not adequate, performance.
 - (b) Specify the risk acceptable to accomplish the mission.
 - (c) Select risk reductions provided by staff.
- (d) Accept or reject residual risk, based on the benefit to be derived.
- (e) Train and motivate leaders at all levels to effectively use risk management concepts.
 - (2) Staff, who must--
- (a) Assist the commander in assessing risks and develop risk reduction options for training.
- (b) Integrate risk controls in plans, orders, METL standards, and performance measures.
- (c) Eliminate unnecessary safety restrictions that diminishes training effectiveness.
- (d) Assess safety performance during training and evaluate safety performance during after action reviews (AARs).
 - (3) Subordinate leaders, who must--
- (a) Apply consistently effective risk management concepts and methods to operations they lead.
- (b) Report risk issues beyond their control or authority to their superiors.
 - (4) Individual soldiers, who must--

- (a) Report unsafe conditions, act, and correct the situation when possible.
- (b) Establish a buddy system to keep a safety watch on one another.
 - (c) Take responsibility for personal safety.
 - (d) Work as a team member.
 - (e) Modify own risk behavior.
- d. Risk management is a five-step cyclic process that is easily integrated into the decision making process outlined in FM 101-5. The five steps are--
- (1) Identify Hazards. Identify the most probable hazards for the missions.
- (2) Assess Hazards. Analyze each hazard to determine the probability of its causing an accident and the probable effect of the accident. Identify control options to eliminate or reduce the hazard. The Army Standard Risk Assessment Matrix (Figure 1-2) is a tool for assessing hazards.



Effect Catastrophic Critical

Death or permanent total disability, system loss, major property damage.

Critical Permanent partial disability, temporary total disability in excess of 3 months, major system damage, significant property damage

Marginal Minor injury, lost workday accident, compensable injury or illness, minor system damage, minor property damage

Negligible First aid or minor supportive medical treatment, minor system impairment

Probability

Frequent Individual soldier/item......Occurs often in career/equipment service life.

All soldiers exposed or item inventory.......Continuously experienced.

Probable Individual soldier/item.....Occurs several times in career/equipment service life.

All soldiers exposed or item inventory......Occurs frequently.

Occasional Individual soldier/item......Occurs sometime in career/equipment service life.

All soldiers exposed or item inventory.......Occurs sporadically, or several times in inventory service life.

Remote Individual soldier/item......Possible to occur in career/equipment service life.

All soldiers exposed or item inventory..............Remote chance of occurrence; expected to occur sometime in inventory service life.

Risk Levels

Extremely High Loss of ability to accomplish mission.

High Significantly degrades mission capabilities in terms of required mission standards.

Medium Degrades mission capabilities in terms of required mission.

Low. Little or no impact on mission accomplishment.

Figure 1-2. Risk Assessment Matrix.

- (3) Make Risk Decisions. Weigh the risk against the benefits of performing the operations. Accept no unnecessary risks and make any residual decisions at the proper level of command.
- (4) Implement Controls. Integrate specific controls into operational plans (OPLANs), operation orders (OPORDs), standing operating procedures (SOPs) and rehearsals. Communicate controls to the individual soldier.
- (5) Supervise. Determine the effectiveness of controls in reducing the probability and effect of identified hazards to include follow up and after action review. Develop the lessons learned.
- e. Fratricide is a component of force protection and is closely related to safety. Fratricide is the employment of weapons, with the intent to kill the enemy or destroy his equipment, that results in unforeseen and unintentional death, injury, or damage to friendly personnel or equipment. Fratricide is by definition an accident. Risk assessment and management is the mechanism with which incidence of fratricide can be controlled.

- f. The primary causes of fratricide are--
- (1) Direct Fire Control Plan Failures. These occur when units fail to develop defensive and, particularly, offensive fire control plans.
- (2) Land Navigation Failures. These result when units stray out of sector, report wrong locations, and become disoriented.
- (3) Combat Identification Failures. These failures include gunners or pilots being unable to distinguish thermal and optical signatures near the maximum range of their sighting systems and units in proximity mistaking each other for the enemy under limited visibility conditions.
- (4) Inadequate Control Measures. Units fail to disseminate the minimum maneuver and fire support control measures necessary to tie control measures to recognizable terrain or events.
- (5) Reporting Communication Failures. Units at all levels face problems in generating timely, accurate, and complete reports as locations and tactical situations change.
- (6) Weapons Error. Lapses in individual discipline lead to gunnery errors, accidental discharges, mistakes with explosives and hand grenades, and similar incidents.
- (7) Battlefield Hazards. Unexploded ordnance, unmarked or unrecorded minefields, family of scatterable mines (FASCAM), and booby traps litter the battlefield. Failure to mark, remove, record or anticipate these hazards increases the risk of friendly casualties.
- g. Fratricide results in unacceptable losses and increases the risk of mission failure. Fratricide undermines the unit's ability to survive and function. Units experiencing fratricide observe these consequences:
 - (1) Loss of confidence in the unit leadership.
 - (2) Increasing self-doubt among leaders.
 - (3) Hesitation to use supporting combat systems.
 - (4) Over supervision of units.
 - (5) Hesitation to conduct night operations.
 - (6) Loss of aggressiveness during fire and maneuver.

- (7) Loss of initiative.
- (8) Disrupted operations.
- (9) General degradation of cohesiveness, morale, and combat power.
- 1-9. <u>Environmental Protection</u>. Protection of natural resources has continued to become an ever-increasing concern to the Army. It is the responsibility of all unit leaders to decrease, and if possible, eliminate damage to the environment when conducting training. Environmental risk management parallels safety risk management and is based on the same philosophy as safety risk management. Environmental risk management consists of the following steps:
- a. Identify Hazards. Identify potential sources for environmental degradation during analysis of mission, enemy, terrain, troops, time available, and civilian (METT-TC) factors. This requires identification of environmental hazards. An environmental hazard is a condition with the potential for polluting air, soil, or water and or destroying cultural and historical artifacts.
- b. Assess the Hazard. Analyze potential severity of environmental degradation using environmental risk assessment matrixes (Figure 1-3). Severity of environmental degradation is considered when determining the potential effect an operation will have on the environment. The <u>risk impact value</u> is defined as an indicator of the severity of environmental degradation. Quantify the risk to the environment resulting from the operation as extremely high, high, medium, or low, using the environmental risk assessment matrixes.
- c. Make Environmental Risk Decisions. Make decisions and develop measures to reduce high environmental risks.
- d. Brief Chain of Command. Brief chain of command (to include installation environmental office, if applicable) on proposed plans and pertinent high-risk environmental matrixes. Risk decisions are made at a level of command that corresponds to the degree of risk.
- e. Implement Controls. Implement environmental protection measures by integrating them into plans, orders, SOPs, training performance standards, and rehearsals.
 - f. Supervise. Supervise and enforce environmental protection standards.

Environmental area		1			Ratir	ng:	
Unit Operation	S	Risk	Impact	t			
Movement of heavy	vehicle/systems	5	4	3	2	1	0
Movement of person vehicles/systems	nel and light	5	4	3	2	1	0
Assembly area activ	ities	5	4	3	2	1	0
Field maintenance o	f equipment	5	4	3	2	1	0
Garrison maintenand	ce of equipment	5	4	3	2	1	0
	Environmenta	Il Risk Ass	1	Workshe	et	T	
		Movement of heavy vehicles/systems	Movement of personnel and light systems	Assembly area activities	Field maintenance of equipment	Garrison maintenance of equipment	Risk rating
Air pollution							
Archeological and historical sites							
Hazardous material/waste							
Noise pollution							
Threatened/endangered species							
Water pollution							
Wetland protection							
Overall rating							
	Overall Enviror	nmental Ri	sk Asses	sment Fo	orm		
Category	Range		nvironm Damage	ental	Dec	cision ma	aker
Low	0-58		ittle or n	one	Apr	ropriate	level
Medium	59-117		/linor			ropriate	
	118-149	S	Significar	nt	Divi	sion Cm	ndr
High	110 110						

Figure 1-3. Environmental Risk Assessment Matrix

- 1-10. <u>Evaluation</u>. The T&EOs in Chapter 5 describe standards that must be met for each task.
- a. Evaluations can be internal or external. Internal evaluations are conducted at all levels, and they must be inherent in all training. External evaluations are usually more formal and are normally conducted by a headquarters two levels above the unit being evaluated. (See Chapter 6, External Evaluation.)

- b. A critical weakness in training is the failure to evaluate each task every time it is executed. The ARTEP concept is based on simultaneous training and evaluation. Too often, leaders do not practice continuous evaluation. Often, soldiers or small units are trained to perform a task to standard; then later, when they execute that task as part of a training exercise, they execute it poorly or incorrectly and are not corrected. For this program to work, trainers and leaders must continually evaluate training as it is being executed.
- c. Leaders should emphasize direct, on-the-spot evaluations. Correcting poor performance during individual or small group training is easy to do. In higher-level exercises, it is usually not feasible to do this with outside evaluators, but the opportunity for correction should not be overlooked. Plan AARs at frequent logical intervals during the exercises (usually after the completion of a major subordinate task). This is a proven technique that allows you to correct performance shortcomings while they are still fresh in everyone's mind and prevents reinforcement of bad habits.
- d. FM 25-101 provides detailed instructions for conducting an AAR and detailed guidance on coaching and critiquing during training.
- 1-11. <u>Feedback</u>. Recommendations for improvement of this MTP are requested. Feedback will help to ensure that this MTP answers the training needs of units in the field. There is a questionnaire at the end of this MTP to make it easier to send recommendations and comments.

CHAPTER 2

Training Matrixes

- 2-1. <u>General</u>. The training Listing assists the commander in planning the training of his unit's personnel.
- 2-2. <u>Mission to Collective Tasks Listing</u>. This listing (Figure 2-2) identifies the missions and their supporting collective tasks. The tasks are listed under the appropriate BOS, which are indicated by an **X** in the listing. The BOS used in this listing are defined in TRADOC Pam 11-9. A specific mission is trained by identifying collective tasks in the vertical column for the mission. Based on the proficiency of the unit, training is focused on operational weaknesses.

The mission identification table listed below (Figure 2-1) provides mission identification for the unit.



Figure 2-1. Mission Identification Table.

MISSION: COMMAND & CONTROL

Collective Task(s)

(11-2-C302.34-0001) Establish and Operate a Single Channel Voice Radio Net with Single Channel Ground and Airborne Radio System (SINCGARS) System Implementation Program (SIP)

(34-2-9014) Execute MI Company (ENHANCED BDE) Operations

(17-2-3808.34-0002) Operate the Company Command Post (17-3-0065.34-0001) Conduct Troop-Leading Procedures

MISSION: COMMUNICATE

Establish and Operate a Single Channel Voice Radio Net with Single
Channel Ground and Airborne Radio System (SINCGARS) System
Implementation Program (SIP)
Emplace Antenna Group OE-239
Establish an Operational All Source Analysis System (ASAS) After a
Move
Emplace the Mobile Integrated Tactical Terminal (MITT) Within the ACE
Establish the Operational Site (Trojan Spirit)

(34-4-1202)	Prepare the AN/TSQ-190 (V) for Operation (Trojan Spirit)
(34-6-2019)	Emplace the Analysis and Control Team (ACT)
(11-5-0104.34-0001)	Install/Operate/Maintain Frequency Modulated Radio Retransmission Station
(11-5-0201.34-0001)	Operate/Maintain/Troubleshoot Platform with Appliqué, Precision Lightweight GPS Receiver (PLGR) and SINCGARS System Improvement Program (SIP)
(11-5-0202.34-0001)	Operate/Maintain/Troubleshoot Platform with Appliqué, EPLRS, Precision Lightweight (GPS) Receiver (PLGR, and SINCGARS System Improvement Program (SIP)
(11-3-1102.34-0001)	Install/Operate/Maintain a Single Channel Ground and Airborne Radio System (SINCGARS) Frequency Hopping (FH) Net
(11-3-C302.34-0001)	Establish and Operate a Single Channel Voice Radio Net
(11-5-0102.34-0001)	Install/Operate/Maintain a Single Channel Voice Radio Station (FM)

MISSION: DEPLOY/REDEPLOY

Collective Task(s)	
(34-4-0600)	Prepare the All Source Analysis System (ASAS) for Redeployment
(34-4-1200)	Prepare the AN/TSQ-190 (V) Trojan Spirit for Deployment
(34-5-0914)	Deploy Counterintelligence Team
(34-5-0916)	Redeploy Counterintelligence Team
(63-2-8002.34-0001)	Perform Personnel and Administrative Predeployment Activities
(63-2-8003.34-0001)	Perform Predeployment Training Activities
(63-2-8004.34-0001)	Perform Predeployment Supply Activities
(63-2-8005.34-0001)	Perform Predeployment Maintenance Activities
(63-2-8006.34-0001)	Prepare Vehicles and Equipment for Deployment
(63-2-8007.34-0001)	Prepare Unit for Nontactical Move
(63-2-8008.34-0001)	Conduct Nontactical Road March
(63-2-8009.34-0001)	Perform Sea Port of Embarkation Activities for Deployment
(63-2-8010.34-0001)	Perform Aerial Port of Embarkation Activities for Deployment
(63-2-8011.34-0001)	Perform Aerial Port of Debarkation Activities for Deployment
(63-2-8013.34-0001)	Prepare Equipment Reception Team for Tactical Road March
(63-2-8015.34-0001)	Perform Redeployment Training Activities
(63-2-8017.34-0001)	Perform Redeployment Maintenance Activities
(63-2-8019.34-0001)	Perform Sea Port of Embarkation Activities for Redeployment
(63-2-8021.34-0001)	Perform Aerial Port of Debarkation Activities for Redeployment
(63-2-8023.34-0001)	Perform Sea Port of Debarkation Activities for Redeployment
(63-2-8024.34-0001)	Perform Demobilization Station Activities
(63-2-8025.34-0001)	Conduct Integration Activities
(63-2-8026.34-0001)	Conduct Staging Activities
(63-2-8027.34-0001)	Plan Unit Mobilization in a Peacetime Environment
(63-2-8028.34-0001)	Plan Unit Deployment Activities Upon Receipt of a Warning Order
(63-2-8029.34-0001)	Plan Unit Redeployment
(71-3-C231.34-0001)	Perform Risk Management Procedures
(34-6-2032)	Conduct Intelligence Functions for Deployment (BDE)

MISSION: Generic Mission

Collective Task(s)	
(34-6-0405)	Employ Security Measures (BDE)
(34-6-2009)	Direct Intelligence Operations (BDE)
(34-4-0008)	Emplace Antenna Group OE-239
(34-4-0600)	Prepare the All Source Analysis System (ASAS) for Redeployment
(34-4-0602)	Conduct All Source Analysis System (ASAS) Operations
(34-6-2004)	Produce Intelligence Products (BDE)
(34-6-2003)	Conduct Intelligence Preparation of the Battlefield (IPB) (BDE)
(34-6-2005)	Disseminate Combat Information and Intelligence (BDE)

(34-6-2010)	Maintain the Current Enemy Situation (BDE)
,	
(34-6-2012)	Supervise Intelligence Operations (BDE)
(34-6-2013)	Process Specific Information Requirements (SIR) Data (BDE)
(34-6-2020)	Produce a Reconnaissance, Intelligence, Surveillance and Target
(34-0-2020)	
	Acquisition (RISTA) Plan (BDE)
(34-4-1202)	Prepare the AN/TSQ-190 (V) for Operation (Trojan Spirit)
,	
(34-6-2018)	Displace the Analysis and Control Team (ACT)
(07-3-C227.34-0001)	Perform a Tactical Road March
(07-3-C228.34-0001)	Occupy Assembly Area
(07-3-C229.34-0001)	Perform Passage of Lines
(63-2-8002.34-0001)	Perform Personnel and Administrative Predeployment Activities
(63-2-8003.34-0001)	Perform Predeployment Training Activities
(63-2-8005.34-0001)	Perform Predeployment Maintenance Activities
(63-2-8006.34-0001)	Prepare Vehicles and Equipment for Deployment
,	
(63-2-8007.34-0001)	Prepare Unit for Nontactical Move
(63-2-8008.34-0001)	Conduct Nontactical Road March
,	
(63-2-8013.34-0001)	Prepare Equipment Reception Team for Tactical Road March
(63-2-8015.34-0001)	Perform Redeployment Training Activities
(63-2-8025.34-0001)	Conduct Integration Activities
(63-2-8026.34-0001)	Conduct Staging Activities
(03-2-C310.34-0001)	Conduct a Chemical Survey
,	
(03-2-C312.34-0001)	Conduct Thorough Decontamination Operations
(05-3-0301.34-0001)	Construct Wire Entanglements
	Construct a Protective Obstacle
(05-3-C230.34-0001)	
(05-5-0302.34-0001)	Prepare Crew Served Weapons Fighting Positions
(07-2-C314.34-0001)	Establish Company Defensive Position
(07-3-C212.34-0001)	Defend Unit Position
(07-3-C219.34-0001)	Establish Unit Defense
(11-5-0104.34-0001)	Install/Operate/Maintain Frequency Modulated Radio Retransmission
(11-3-0104.34-0001)	
	Station
(19-3-3105.34-0001)	Process Captured Documents and Equipment
,	Use Passive Air Defense Measures
(44-3-C220.34-0001)	
(44-3-C221.34-0001)	Take Active Combined Arms Air Defense Measures Against Hostile
,	Aerial Platforms
(00.0.0000.04.0004)	
(08-2-0003.34-0001)	Treat Casualties
(08-2-C316.34-0001)	Transport Casualties
(08-2-R303.34-0001)	Conduct Battlefield Stress Reduction and Prevention Procedures
,	
(08-2-R315.34-0001)	Perform Field Sanitation Functions
(12-3-C215.34-0001)	Combat Battlefield Stress
,	
(12-3-C216.34-0001)	Maintain Platoon Strength
(55-2-C325.34-0001)	Receive External Sling Load Resupply
(71-3-C231.34-0001)	Perform Risk Management Procedures
,	
(11-3-1102.34-0001)	Install/Operate/Maintain a Single Channel Ground and Airborne Radio
	System (SINCGARS) Frequency Hopping (FH) Net
(11-3-C302.34-0001)	Establish and Operate a Single Channel Voice Radio Net
(11-5-0102.34-0001)	Install/Operate/Maintain a Single Channel Voice Radio Station (FM)
(55-2-C324.34-0001)	Conduct a Convoy
(71-3-C232.34-0001)	Maintain Operations Security
(34-4-0005)	Prepare Sensors Anti-Intrusion DT-561/GSQ, DT-562/GSQ, and DT-
	565/GSQ for Operation
(34-4-0006)	Employ the Anti-Intrusion DT-561/GSQ, DT-562/GSQ, and DT-
(34-4-0006)	
	565/GSQ Sensors
(34-4-0007)	Employ Remotely Monitored Battlefield Sensor System (REMBASS)
,	
(34-4-0009)	Prepare the Repeater for Operation
(34-4-0010)	Emplace the Repeater for Operation
(34-4-0011)	
•	Recover the Repeater
(34-4-0012)	Operate the Portable Monitoring Set R-2016
(34-4-0013)	Operate Code Programmer, C-10434/GSQ
(34-5-0003)	Establish the Radar Site (GSR)
(34-5-0004)	Conduct Search with Radar
(34-4-0601)	Establish an Operational All Source Analysis System (ASAS) After a
(OT T-0001)	
	Move

(34-4-1200)	Prepare the AN/TSQ-190 (V) Trojan Spirit for Deployment
(34-4-1201)	Establish the Operational Site (Trojan Spirit)
(34-5-0214)	Conduct Interrogation Support Operations
(34-6-2019)	Emplace the Analysis and Control Team (ACT)
(07-3-C211.34-0001)	Move Tactically
(11-5-0201.34-0001)	Operate/Maintain/Troubleshoot Platform with Appliqué, Precision
	Lightweight GPS Receiver (PLGR) and SINCGARS System
	Improvement Program (SIP)
(11-5-0202.34-0001)	Operate/Maintain/Troubleshoot Platform with Appliqué, EPLRS,
	Precision Lightweight (GPS) Receiver (PLGR, and SINCGARS System
	Improvement Program (SIP)
(10-2-C320.34-0001)	Provide Company Supply Support

MISSION: MOVE

Collective Task(s)	
(07-5-1107.34-0001)	Move Tactically (Dismounted)
(07-5-1108.34-0001)	Cross Danger Area
(07-5-1109.34-0001)	Cross Water Obstacle
(07-5-1111.34-0001)	Establish Surveillance Site (Dismounted)
(17-3-1021.34-0001)	Execute Actions on Contact
(34-5-1117)	Break Contact
(34-4-1702)	Displace the Mobile Integrated Tactical Terminal (MITT)
(34-4-1200)	Prepare the AN/TSQ-190 (V) Trojan Spirit for Deployment
(34-6-2018)	Displace the Analysis and Control Team (ACT)
(34-6-2019)	Emplace the Analysis and Control Team (ACT)
(07-3-C211.34-0001)	Move Tactically
(07-3-C227.34-0001)	Perform a Tactical Road March
(07-3-C228.34-0001)	Occupy Assembly Area
(07-3-C229.34-0001)	Perform Passage of Lines
(63-2-8007.34-0001)	Prepare Unit for Nontactical Move
(63-2-8008.34-0001)	Conduct Nontactical Road March
(55-2-C324.34-0001)	Conduct a Convoy

MISSION: PROTECT THE FORCE

Collective Task(s)	
(07-5-1111.34-0001)	Establish Surveillance Site (Dismounted)
(17-3-1021.34-0001)	Execute Actions on Contact
(34-4-1200)	Prepare the AN/TSQ-190 (V) Trojan Spirit for Deployment
(03-2-C310.34-0001)	Conduct a Chemical Survey
(03-2-C312.34-0001)	Conduct Thorough Decontamination Operations
(03-3-C201.34-0001)	Prepare for Operations Under Nuclear, Biological, and Chemical
	Conditions
(03-3-C202.34-0001)	Prepare for a Chemical Attack
(03-3-C203.34-0001)	Respond to a Chemical Attack
(03-3-C205.34-0001)	Prepare for a Friendly Nuclear Strike
(03-3-C206.34-0001)	Prepare for Nuclear Attack
(03-3-C208.34-0001)	Cross a Radiologically Contaminated Area
(03-3-C209.34-0001)	React to Smoke Operations
(03-3-C222.34-0001)	Respond to the Residual Effects of a Nuclear Attack
(03-3-C223.34-0001)	Respond to the Initial Effects of a Nuclear Attack
(03-3-C224.34-0001)	Conduct Operational Decontamination
(03-3-C225.34-0001)	Conduct Chemical Reconnaissance
(03-3-C226.34-0001)	Cross a Chemically Contaminated Area
(05-2-C301.34-0001)	Camouflage Vehicles and Equipment
(05-3-0210.34-0001)	Disable Critical Equipment/Material
(05-3-0301.34-0001)	Construct Wire Entanglements

(05-3-C230.34-0001)	Construct a Protective Obstacle
(05-5-0302.34-0001)	Prepare Crew Served Weapons Fighting Positions
(07-2-C314.34-0001)	Establish Company Defensive Position
(07-3-C212.34-0001)	Defend Unit Position
(07-3-C219.34-0001)	Establish Unit Defense
(19-3-3105.34-0001)	Process Captured Documents and Equipment
(19-3-3106.34-0001)	Handle Enemy Prisoners of War
(44-3-C220.34-0001)	Use Passive Air Defense Measures
(44-3-C221.34-0001)	Take Active Combined Arms Air Defense Measures Against Hostile
	Aerial Platforms
(08-2-0003.34-0001)	Treat Casualties
(08-2-C316.34-0001)	Transport Casualties
(08-2-R303.34-0001)	Conduct Battlefield Stress Reduction and Prevention Procedures
(08-2-R315.34-0001)	Perform Field Sanitation Functions
(12-3-C215.34-0001)	Combat Battlefield Stress
(71-3-C231.34-0001)	Perform Risk Management Procedures
(55-2-C324.34-0001)	Conduct a Convoy
(71-3-C232.34-0001)	Maintain Operations Security

MISSION: PROVIDE INTELLIGENCE SUPPORT

Collective Task(s)	
(34-2-9014)	Execute MI Company (ENHANCED BDE) Operations
(34-6-2009)	Direct Intelligence Operations (BDE)
(34-4-0005)	Prepare Sensors Anti-Intrusion DT-561/GSQ, DT-562/GSQ, and DT-565/GSQ for Operation
(34-4-0006)	Employ the Anti-Intrusion DT-561/GSQ, DT-562/GSQ, and DT-565/GSQ Sensors
(34-4-0007)	Employ Remotely Monitored Battlefield Sensor System (REMBASS)
(34-4-0008)	Emplace Antenna Group OE-239
(34-4-0009)	Prepare the Repeater for Operation
(34-4-0010)	Emplace the Repeater for Operation
(34-4-0011)	Recover the Repeater
(34-4-0012)	Operate the Portable Monitoring Set R-2016
(34-4-0013)	Operate Code Programmer, C-10434/GSQ
(34-4-0014)	Recover the Sensors (Remotely Monitored Battlefield Sensor System (REMBASS))
(34-5-0003)	Establish the Radar Site (GSR)
(34-5-0004)	Conduct Search with Radar
(34-4-0602)	Conduct All Source Analysis System (ASAS) Operations
(34-6-2004)	Produce Intelligence Products (BDE)
(34-6-2003)	Conduct Intelligence Preparation of the Battlefield (IPB) (BDE)
(34-6-2005)	Disseminate Combat Information and Intelligence (BDE)
(34-6-2010)	Maintain the Current Enemy Situation (BDE)
(34-6-2012)	Supervise Intelligence Operations (BDE)
(34-6-2013)	Process Specific Information Requirements (SIR) Data (BDE)
(34-6-2015)	Provide Intelligence Support to Targeting (BDE)
(34-6-2020)	Produce a Reconnaissance, Intelligence, Surveillance and Target Acquisition (RISTA) Plan (BDE)
(34-4-1700)	Conduct Mobile Integrated Tactical Terminal (MITT) Operations Within the ACE
(34-4-1701)	Emplace the Mobile Integrated Tactical Terminal (MITT) Within the ACE
(34-4-1702)	Displace the Mobile Integrated Tactical Terminal (MITT)
(34-5-0205)	Establish Interrogation Site
(34-5-0214)	Conduct Interrogation Support Operations
(34-5-0915)	Perform Counterintelligence Operations
(34-5-0917)	Use a Linguist While Conducting an Interrogation
(34-6-2019)	Emplace the Analysis and Control Team (ACT)
(34-5-0913)	Prepare for Counterintelligence Operations
(19-3-3105.34-0001)	Process Captured Documents and Equipment

(34-6-2032) Conduct Intelligence Functions for Deployment (BDE)

MISSION: PROVIDE SECURITY

Collective Task(s)	
(34-6-0405)	Employ Security Measures (BDE)
(34-5-0915)	Perform Counterintelligence Operations
(05-3-0301.34-0001)	Construct Wire Entanglements
(05-3-C230.34-0001)	Construct a Protective Obstacle
(05-5-0302.34-0001)	Prepare Crew Served Weapons Fighting Positions
(71-3-C232.34-0001)	Maintain Operations Security

MISSION: SUSTAIN/MAINTAIN/RESUPPLY

Collective Task(s)	
(17-2-2000.34-0001)	Conduct Assembly Area Activities
(63-2-8004.34-0001)	Perform Predeployment Supply Activities
(63-2-8005.34-0001)	Perform Predeployment Maintenance Activities
(63-2-8006.34-0001)	Prepare Vehicles and Equipment for Deployment
(63-2-8007.34-0001)	Prepare Unit for Nontactical Move
(63-2-8010.34-0001)	Perform Aerial Port of Embarkation Activities for Deployment
(63-2-8017.34-0001)	Perform Redeployment Maintenance Activities
(07-3-C212.34-0001)	Defend Unit Position
(08-2-R315.34-0001)	Perform Field Sanitation Functions
(10-2-C318.34-0001)	Perform Unit Graves Registration (GRREG) Operations
(10-2-C319.34-0001)	Receive Airdrop Resupply
(10-2-C320.34-0001)	Provide Company Supply Support
(12-2-C321.34-0001)	Maintain Company Strength
(12-2-C338.34-0001)	Maintain Troop Morale and Combat Capability
(12-3-C216.34-0001)	Maintain Platoon Strength
(17-3-1030.34-0001)	Rearm/Resupply
(43-2-C336.34-0001)	Conduct Company-Level Maintenance Operations [For Unit without a
	Maintenance Element]
(55-2-C325.34-0001)	Receive External Sling Load Resupply
(55-2-C324.34-0001)	Conduct a Convoy

Figure 2-2. Collective Task to Missions.

2-3. <u>Supporting References to Collective Tasks Listing</u>. This listing (Figure 2-3) identifies references that provide additional information on each of the Collective Tasks.

BOS: Develop Intelligence

FM 34-80

Execute MI Company (ENHANCED BDE) Operations
OPERATIONS
COUNTERINTELLIGENCE
COMBAT COMMANDER'S HANDBOOK ON INTELLIGENCE

BRIGADE AND BATTALION INTELLIGENCE AND ELECTRONIC WARFARE

OPERATIONS

Collective Task: 34-6-0405 Employ Security Measures (BDE)

Reference(s)

AR 380-5 DEPARTMENT OF THE ARMY INFORMATION SECURITY PROGRAM

FM 19-30 PHYSICAL SECURITY

FM 34-1 INTELLIGENCE AND ELECTRONIC WARFARE OPERATIONS

FM 34-80 BRIGADE AND BATTALION INTELLIGENCE AND ELECTRONIC WARFARE

OPERATIONS

Collective Task: 34-6-2009 Direct Intelligence Operations (BDE)

Reference(s)

FM 101-5 STAFF ORGANIZATION AND OPERATIONS

FM 34-1 INTELLIGENCE AND ELECTRONIC WARFARE OPERATIONS

FM 34-3 Intelligence Analysis and Synthesis

FM 34-8 COMBAT COMMANDER'S HANDBOOK ON INTELLIGENCE

FM 34-80 BRIGADE AND BATTALION INTELLIGENCE AND ELECTRONIC WARFARE

OPERATIONS

Collective Task: 34-4-0005

Operation

Prepare Sensors Anti-Intrusion DT-561/GSQ, DT-562/GSQ, and DT-565/GSQ for

Reference(s)

REMBASS REMOTELY MONITORED BATTLEFILED SENSOR SYSTEM

STP 34-96R14-SM-TG SOLDIER'S MANUAL AND TRAINER'S GUIDE MOS 96R GROUND

SURVEILLANCE SYSTEMS OPERATOR SKILL LEVEL 1/2/3/4

TM 11-6350-220-12 OPERATOR'S AND ORGANIZATIONAL MAINTENANCE MANUAL: SENSOR,

ANTI-INTRUSION, DT-561/GSQ, DT-562/GSQ, AND DT-565/GSQ

Collective Task: 34-4-0006 Employ the Anti-Intrusion DT-561/GSQ, DT-562/GSQ, and DT-565/GSQ Sensors

Reference(s)

REMBASS REMOTELY MONITORED BATTLEFILED SENSOR SYSTEM

STP 34-96R14-SM-TG SOLDIER'S MANUAL AND TRAINER'S GUIDE MOS 96R GROUND

SURVEILLANCE SYSTEMS OPERATOR SKILL LEVEL 1/2/3/4

Collective Task: 34-4-0007 Employ Remotely Monitored Battlefield Sensor System (REMBASS)

Reference(s)

FM 34-10-1 TACTICS, TECHNIQUES, AND PROCEDURES FOR THE REMOTELY

MONITORED BATTLEFIELD SENSOR SYSTEM (REMBASS)

FM 34-80 BRIGADE AND BATTALION INTELLIGENCE AND ELECTRONIC WARFARE

OPERATIONS

REMBASS REMOTELY MONITORED BATTLEFILED SENSOR SYSTEM

Collective Task: 34-4-0008 Emplace Antenna Group OE-239

FM 34-10-1 TACTICS, TECHNIQUES, AND PROCEDURES FOR THE REMOTELY

MONITORED BATTLEFIELD SENSOR SYSTEM (REMBASS)

STP 34-96R14-SM-TG SOLDIER'S MANUAL AND TRAINER'S GUIDE MOS 96R GROUND

SURVEILLANCE SYSTEMS OPERATOR SKILL LEVEL 1/2/3/4

TM 11-5820-867-12 OPERATOR'S AND ORGANIZATIONAL MAINTENANCE MANUAL: SENSOR

MONITORING SET AN/GSQ-187 AND ANTENNA GROUP OE-239/GSQ-187

Collective Task: 34-4-0009 Prepare the Repeater for Operation

Reference(s)

REMBASS REMOTELY MONITORED BATTLEFILED SENSOR SYSTEM

STP 34-96R14-SM-TG SOLDIER'S MANUAL AND TRAINER'S GUIDE MOS 96R GROUND

SURVEILLANCE SYSTEMS OPERATOR SKILL LEVEL 1/2/3/4

Collective Task: 34-4-0010 Emplace the Repeater for Operation

Reference(s)

REMBASS REMOTELY MONITORED BATTLEFILED SENSOR SYSTEM

STP 34-96R14-SM-TG SOLDIER'S MANUAL AND TRAINER'S GUIDE MOS 96R GROUND

SURVEILLANCE SYSTEMS OPERATOR SKILL LEVEL 1/2/3/4

Collective Task: 34-4-0011 Recover the Repeater

Reference(s)

REMBASS REMOTELY MONITORED BATTLEFILED SENSOR SYSTEM

STP 34-96R14-SM-TG SOLDIER'S MANUAL AND TRAINER'S GUIDE MOS 96R GROUND

SURVEILLANCE SYSTEMS OPERATOR SKILL LEVEL 1/2/3/4

Collective Task: 34-4-0012 Operate the Portable Monitoring Set R-2016

Reference(s)

REMBASS REMOTELY MONITORED BATTLEFILED SENSOR SYSTEM

STP 34-96R14-SM-TG SOLDIER'S MANUAL AND TRAINER'S GUIDE MOS 96R GROUND

SURVEILLANCE SYSTEMS OPERATOR SKILL LEVEL 1/2/3/4

TM 11-5820-870-12 OPERATOR'S AND ORGANIZATIONAL MAINTENANCE MANUAL: MONITOR,

RADIO FREQUENCY, R-2016/GSQ

Collective Task: 34-4-0013 Operate Code Programmer, C-10434/GSQ

Reference(s)

REMBASS REMOTELY MONITORED BATTLEFILED SENSOR SYSTEM

STP 34-96R14-SM-TG SOLDIER'S MANUAL AND TRAINER'S GUIDE MOS 96R GROUND

SURVEILLANCE SYSTEMS OPERATOR SKILL LEVEL 1/2/3/4

TM 11-6350-288-12 OPERATOR'S AND ORGANIZATIONAL MAINTENANCE MANUAL:

PROGRAMMER SET, CODE C-10434/GSQ

Collective Task: 34-4-0014 Recover the Sensors (Remotely Monitored Battlefield Sensor System

(REMBASS))

REMBASS REMOTELY MONITORED BATTLEFILED SENSOR SYSTEM

Collective Task: 34-5-0003 Establish the Radar Site (GSR)

Reference(s)

FM 34-80 BRIGADE AND BATTALION INTELLIGENCE AND ELECTRONIC WARFARE

OPERATIONS

Collective Task: 34-5-0004 Conduct Search with Radar

Reference(s)

FM 34-80 BRIGADE AND BATTALION INTELLIGENCE AND ELECTRONIC WARFARE

OPERATIONS

TM 11-5840-298-12 OPERATOR'S AND ORGANIZATIONAL MAINTENANCE MANUAL

(INCLUDING REPAIR PARTS AND SPECIAL TOOLS LISTS): RADAR SETS,

AN/PPS-5, AN/PPS-5A, AND AN/PPS-5B

Collective Task: 34-4-0600 Prepare the All Source Analysis System (ASAS) for Redeployment

Reference(s)

FM 21-26 MAP READING AND LAND NAVIGATION

FM 34-1 INTELLIGENCE AND ELECTRONIC WARFARE OPERATIONS

FM 34-10 Division Intelligence and Electronic Warfare Operations

FM 34-2 COLLECTION MANAGEMENT AND SYNCHRONIZATION PLANNING

FM 34-25 CORPS INTELLIGENCE AND ELECTRONIC WARFARE OPERATIONS

FM 34-3 Intelligence Analysis and Synthesis

FM 34-35 ARMORED CAVALRY REGIMENT AND SEPERATE BRIGADE INTELLIGENCE

AND ELECTRONIC WARFARE OPERATIONS

FM 34-8 COMBAT COMMANDER'S HANDBOOK ON INTELLIGENCE

FM 34-80 BRIGADE AND BATTALION INTELLIGENCE AND ELECTRONIC WARFARE

OPERATIONS

Collective Task: 34-4-0601 Establish an Operational All Source Analysis System (ASAS) After a Move

Reference(s)

FM 21-26 MAP READING AND LAND NAVIGATION

FM 34-1 INTELLIGENCE AND ELECTRONIC WARFARE OPERATIONS

FM 34-10 Division Intelligence and Electronic Warfare Operations

FM 34-25 CORPS INTELLIGENCE AND ELECTRONIC WARFARE OPERATIONS

FM 34-35 ARMORED CAVALRY REGIMENT AND SEPERATE BRIGADE INTELLIGENCE

AND ELECTRONIC WARFARE OPERATIONS

FM 34-40-3 TACTICAL SIGNALS INTELLIGENCE (SIGINT) ANALYSIS OPERATIONS

FM 34-8 COMBAT COMMANDER'S HANDBOOK ON INTELLIGENCE

FM 34-80	BRIGADE AND BATTALION INTELLIGENCE AND ELECTRONIC WARFARE

OPERATIONS

Collective Task: 34-4-0602 Conduct All Source Analysis System (ASAS) Operations

Reference(s)

FM 3-0 OPERATIONS

FM 19-30 PHYSICAL SECURITY

FM 21-26 MAP READING AND LAND NAVIGATION

FM 34-1 INTELLIGENCE AND ELECTRONIC WARFARE OPERATIONS

FM 34-10 Division Intelligence and Electronic Warfare Operations

FM 34-130 INTELLIGENCE PREPARATION OF THE BATTLEFIELD

FM 34-2 COLLECTION MANAGEMENT AND SYNCHRONIZATION PLANNING

FM 34-25 CORPS INTELLIGENCE AND ELECTRONIC WARFARE OPERATIONS

FM 34-3 Intelligence Analysis and Synthesis

FM 34-35 ARMORED CAVALRY REGIMENT AND SEPERATE BRIGADE INTELLIGENCE

AND ELECTRONIC WARFARE OPERATIONS

FM 34-40-3 TACTICAL SIGNALS INTELLIGENCE (SIGINT) ANALYSIS OPERATIONS

FM 34-54 BATTLEFIELD TECHNICAL INTELLIGENCE

FM 34-8 COMBAT COMMANDER'S HANDBOOK ON INTELLIGENCE

FM 34-80 BRIGADE AND BATTALION INTELLIGENCE AND ELECTRONIC WARFARE

OPERATIONS

Collective Task: 34-6-2004 Produce Intelligence Products (BDE)

Reference(s)

FM 101-5 STAFF ORGANIZATION AND OPERATIONS

FM 101-5-1 OPERATIONAL TERMS AND GRAPHICS

FM 34-1 INTELLIGENCE AND ELECTRONIC WARFARE OPERATIONS

FM 34-130 INTELLIGENCE PREPARATION OF THE BATTLEFIELD

FM 34-3 Intelligence Analysis and Synthesis

FM 34-8 COMBAT COMMANDER'S HANDBOOK ON INTELLIGENCE

FM 34-80 BRIGADE AND BATTALION INTELLIGENCE AND ELECTRONIC WARFARE

OPERATIONS

Collective Task: 34-6-2003 Conduct Intelligence Preparation of the Battlefield (IPB) (BDE)

Reference(s)

FM 101-5 STAFF ORGANIZATION AND OPERATIONS

FM 101-5-1 OPERATIONAL TERMS AND GRAPHICS

FM 34-1 INTELLIGENCE AND ELECTRONIC WARFARE OPERATIONS

FM 34-130 INTELLIGENCE PREPARATION OF THE BATTLEFIELD

FM 34-8 COMBAT COMMANDER'S HANDBOOK ON INTELLIGENCE

FM 34-80 BRIGADE AND BATTALION INTELLIGENCE AND ELECTRONIC WARFARE

OPERATIONS

Collective Task: 34-6-2005 Disseminate Combat Information and Intelligence (BDE)

Reference(s)

FM 101-5 STAFF ORGANIZATION AND OPERATIONS

FM 34-1 INTELLIGENCE AND ELECTRONIC WARFARE OPERATIONS

FM 34-10 Division Intelligence and Electronic Warfare Operations

FM 34-3 Intelligence Analysis and Synthesis

FM 34-8 COMBAT COMMANDER'S HANDBOOK ON INTELLIGENCE

FM 34-80 BRIGADE AND BATTALION INTELLIGENCE AND ELECTRONIC WARFARE

OPERATIONS

Collective Task: 34-6-2010 Maintain the Current Enemy Situation (BDE)

Reference(s)

FM 101-5 STAFF ORGANIZATION AND OPERATIONS

FM 34-1 INTELLIGENCE AND ELECTRONIC WARFARE OPERATIONS

FM 34-130 INTELLIGENCE PREPARATION OF THE BATTLEFIELD

FM 34-2 COLLECTION MANAGEMENT AND SYNCHRONIZATION PLANNING

FM 34-3 Intelligence Analysis and Synthesis

FM 34-8 COMBAT COMMANDER'S HANDBOOK ON INTELLIGENCE

FM 34-80 BRIGADE AND BATTALION INTELLIGENCE AND ELECTRONIC WARFARE

OPERATIONS

Collective Task: 34-6-2012 Supervise Intelligence Operations (BDE)

Reference(s)

FM 34-1 INTELLIGENCE AND ELECTRONIC WARFARE OPERATIONS

FM 34-8 COMBAT COMMANDER'S HANDBOOK ON INTELLIGENCE

FM 34-80 BRIGADE AND BATTALION INTELLIGENCE AND ELECTRONIC WARFARE

OPERATIONS

Collective Task: 34-6-2013 Process Specific Information Requirements (SIR) Data (BDE)

Reference(s)

FM 101-5-1	OPERATIONAL TERMS AND GRAPHICS
FM 34-1	INTELLIGENCE AND ELECTRONIC WARFARE OPERATIONS
FM 34-130	INTELLIGENCE PREPARATION OF THE BATTLEFIELD
FM 34-2	COLLECTION MANAGEMENT AND SYNCHRONIZATION PLANNING
FM 34-3	Intelligence Analysis and Synthesis
FM 34-8	COMBAT COMMANDER'S HANDBOOK ON INTELLIGENCE
FM 34-80	BRIGADE AND BATTALION INTELLIGENCE AND ELECTRONIC WARFARE OPERATIONS
Collective Task: 34-6-2015	Provide Intelligence Support to Targeting (BDE)
Reference(s) FM 34-1	INTELLIGENCE AND ELECTRONIC WARFARE OPERATIONS
FM 34-10	Division Intelligence and Electronic Warfare Operations
FM 34-3	Intelligence Analysis and Synthesis
FM 34-8	COMBAT COMMANDER'S HANDBOOK ON INTELLIGENCE
FM 34-80	BRIGADE AND BATTALION INTELLIGENCE AND ELECTRONIC WARFARE OPERATIONS
FM 6-20-10	TACTICS, TECHNIQUES, AND PROCEDURES FOR THE TARGETING PROCESS
Collective Task: 34-6-2020 (RISTA) Plan	Produce a Reconnaissance, Intelligence, Surveillance and Target Acquisition (BDE)
Reference(s) FM 34-1	INITELLIGENOE AND ELECTRONIO WAREARE OPERATIONO
	INTELLIGENCE AND ELECTRONIC WARFARE OPERATIONS
	INTELLIGENCE AND ELECTRONIC WARFARE OPERATIONS INTELLIGENCE PREPARATION OF THE BATTLEFIELD
FM 34-130	INTELLIGENCE PREPARATION OF THE BATTLEFIELD
FM 34-130 FM 34-2	INTELLIGENCE PREPARATION OF THE BATTLEFIELD COLLECTION MANAGEMENT AND SYNCHRONIZATION PLANNING TACTICS, TECHNIQUES, AND PROCEDURES FOR RECONNAISSANCE AND SURVEILLANCE AND INTELLIGENCE SUPPORT TO
FM 34-130 FM 34-2 FM 34-2-1	INTELLIGENCE PREPARATION OF THE BATTLEFIELD COLLECTION MANAGEMENT AND SYNCHRONIZATION PLANNING TACTICS, TECHNIQUES, AND PROCEDURES FOR RECONNAISSANCE AND SURVEILLANCE AND INTELLIGENCE SUPPORT TO COUNTERRECONNAISSANCE
FM 34-130 FM 34-2 FM 34-2-1 FM 34-8	INTELLIGENCE PREPARATION OF THE BATTLEFIELD COLLECTION MANAGEMENT AND SYNCHRONIZATION PLANNING TACTICS, TECHNIQUES, AND PROCEDURES FOR RECONNAISSANCE AND SURVEILLANCE AND INTELLIGENCE SUPPORT TO COUNTERRECONNAISSANCE COMBAT COMMANDER'S HANDBOOK ON INTELLIGENCE BRIGADE AND BATTALION INTELLIGENCE AND ELECTRONIC WARFARE
FM 34-130 FM 34-2 FM 34-2-1 FM 34-8 FM 34-80	INTELLIGENCE PREPARATION OF THE BATTLEFIELD COLLECTION MANAGEMENT AND SYNCHRONIZATION PLANNING TACTICS, TECHNIQUES, AND PROCEDURES FOR RECONNAISSANCE AND SURVEILLANCE AND INTELLIGENCE SUPPORT TO COUNTERRECONNAISSANCE COMBAT COMMANDER'S HANDBOOK ON INTELLIGENCE BRIGADE AND BATTALION INTELLIGENCE AND ELECTRONIC WARFARE OPERATIONS
FM 34-130 FM 34-2 FM 34-2-1 FM 34-8 FM 34-80 Collective Task: 34-4-1700 Reference(s)	INTELLIGENCE PREPARATION OF THE BATTLEFIELD COLLECTION MANAGEMENT AND SYNCHRONIZATION PLANNING TACTICS, TECHNIQUES, AND PROCEDURES FOR RECONNAISSANCE AND SURVEILLANCE AND INTELLIGENCE SUPPORT TO COUNTERRECONNAISSANCE COMBAT COMMANDER'S HANDBOOK ON INTELLIGENCE BRIGADE AND BATTALION INTELLIGENCE AND ELECTRONIC WARFARE OPERATIONS Conduct Mobile Integrated Tactical Terminal (MITT) Operations Within the ACE

FM 34-10 Division Intelligence and Electronic Warfare Operations

Collective Task: 34-4-1702 Displace the Mobile Integrated Tactical Terminal (MITT)

Reference(s)

FM 34-10 Division Intelligence and Electronic Warfare Operations

Collective Task: 34-4-1200 Prepare the AN/TSQ-190 (V) Trojan Spirit for Deployment

Reference(s)

FM 34-1 INTELLIGENCE AND ELECTRONIC WARFARE OPERATIONS

FM 34-10 Division Intelligence and Electronic Warfare Operations

Collective Task: 34-4-1201 Establish the Operational Site (Trojan Spirit)

Reference(s)

FM 34-1 INTELLIGENCE AND ELECTRONIC WARFARE OPERATIONS

FM 34-10 Division Intelligence and Electronic Warfare Operations

Collective Task: 34-4-1202 Prepare the AN/TSQ-190 (V) for Operation (Trojan Spirit)

Reference(s)

FM 34-1 INTELLIGENCE AND ELECTRONIC WARFARE OPERATIONS

FM 34-10 Division Intelligence and Electronic Warfare Operations

Collective Task: 34-5-0205 Establish Interrogation Site

Reference(s)

FM 34-52 INTELLIGENCE INTERROGATION

Collective Task: 34-5-0214 Conduct Interrogation Support Operations

Reference(s)

FM 34-52 INTELLIGENCE INTERROGATION

Collective Task: 34-5-0915 Perform Counterintelligence Operations

Reference(s)

AR 380-19 INFORMATION SYSTEMS SECURITY

AR 380-67 PERSONNEL SECURITY PROGRAM

AR 381-10 US ARMY INTELLIGENCE ACTIVITIES

FM 19-30 PHYSICAL SECURITY

FM 34-60 COUNTERINTELLIGENCE

FM 34-7-1 COMMANDER'S HANDBOOK FOR HUMINT COLLECTION IN SASO

Collective Task: 34-5-0917 Use a Linguist While Conducting an Interrogation

Reference(s)

AR 611-6 ARMY LINGUIST MANAGEMENT

FM 34-52 INTELLIGENCE INTERROGATION

Collective Task: 34-6-2018 Displace the Analysis and Control Team (ACT)

Reference(s)

FM 34-1 INTELLIGENCE AND ELECTRONIC WARFARE OPERATIONS

FM 34-8 COMBAT COMMANDER'S HANDBOOK ON INTELLIGENCE

FM 34-80 BRIGADE AND BATTALION INTELLIGENCE AND ELECTRONIC WARFARE

OPERATIONS

Collective Task: 34-6-2019 Emplace the Analysis and Control Team (ACT)

Reference(s)

FM 34-1 INTELLIGENCE AND ELECTRONIC WARFARE OPERATIONS

FM 34-8 COMBAT COMMANDER'S HANDBOOK ON INTELLIGENCE

FM 34-80 BRIGADE AND BATTALION INTELLIGENCE AND ELECTRONIC WARFARE

OPERATIONS

BOS: Deploy/Conduct Maneuver

Collective Task: 07-5-1107.34-0001 Move Tactically (Dismounted)

Reference(s)

FM 7-8 INFANTRY RIFLE PLATOON AND SQUAD (HOW TO FIGHT)

FM 90-13 RIVER CROSSING OPERATIONS

FM 90-8 COUNTERGUERRILLA OPERATIONS

Collective Task: 07-5-1108.34-0001 Cross Danger Area

Reference(s)

FM 7-8 INFANTRY RIFLE PLATOON AND SQUAD (HOW TO FIGHT)

Collective Task: 07-5-1109.34-0001 Cross Water Obstacle

Reference(s)

FM 7-8 INFANTRY RIFLE PLATOON AND SQUAD (HOW TO FIGHT)

FM 90-13 RIVER CROSSING OPERATIONS

FM 90-8 COUNTERGUERRILLA OPERATIONS

Collective Task: 07-5-1111.34-0001 Establish Surveillance Site (Dismounted)

Reference(s)

FM 7-93 LONG-RANGE SURVEILLANCE UNIT OPERATIONS

Collective Task: 17-3-1021.34-0001 Execute Actions on Contact

Reference(s)

FM 17-95 CAVALRY OPERATIONS

Collective Task: 34-5-1117 Break Contact

FM 34-2-1 TACTICS, TECHNIQUES, AND PROCEDURES FOR RECONNAISSANCE AND

SURVEILLANCE AND INTELLIGENCE SUPPORT TO

COUNTERRECONNAISSANCE

FM 7-8 INFANTRY RIFLE PLATOON AND SQUAD (HOW TO FIGHT)

FM 7-92 THE INFANTRY RECONNAISSANCE PLATOON AND SQUAD (AIRBORNE,

AIR ASSAULT, LIGHT INFANTRY) THIS ITEM IS INCLUDED ON EM 0019

Collective Task: 07-3-C211.34-0001 Move Tactically

Reference(s)

FM 7-10 THE INFANTRY RIFLE COMPANY

FM 7-20 THE INFANTRY BATTALION

FM 7-7 THE MECHANIZED INFANTRY PLATOON AND SQUAD (APC)

STP 7-11B24-SM-TG SOLDIER'S MANUAL, SKILL LEVELS 1/2/3/4 AND TRAINERS GUIDE, CMF11,

INFANTRY

Collective Task: 07-3-C227.34-0001 Perform a Tactical Road March

Reference(s)

FM 21-18 FOOT MARCHES

FM 7-10 THE INFANTRY RIFLE COMPANY

FM 7-70 LIGHT INFANTRY PLATOON/SQUAD

FM 7-8 INFANTRY RIFLE PLATOON AND SQUAD (HOW TO FIGHT)

Collective Task: 07-3-C228.34-0001 Occupy Assembly Area

Reference(s)

FM 20-3 CAMOUFLAGE

FM 7-10 THE INFANTRY RIFLE COMPANY

FM 71-1 TANK AND MECHANIZED INFANRY COMPANY TEAM

FM 7-7 THE MECHANIZED INFANTRY PLATOON AND SQUAD (APC)

FM 7-8 INFANTRY RIFLE PLATOON AND SQUAD (HOW TO FIGHT)

Collective Task: 07-3-C229.34-0001 Perform Passage of Lines

Reference(s)

FM 7-10 THE INFANTRY RIFLE COMPANY

FM 7-7 THE MECHANIZED INFANTRY PLATOON AND SQUAD (APC)

FM 7-70 LIGHT INFANTRY PLATOON/SQUAD

FM 7-8 INFANTRY RIFLE PLATOON AND SQUAD (HOW TO FIGHT)

Collective Task: 34-5-0913 Prepare for Counterintelligence Operations

FM 34-60 COUNTERINTELLIGENCE

Collective Task: 34-5-0914 Deploy Counterintelligence Team

Reference(s)

FM 34-60 COUNTERINTELLIGENCE

Collective Task: 34-5-0916 Redeploy Counterintelligence Team

Reference(s)

FM 34-60 COUNTERINTELLIGENCE

Collective Task: 63-2-8002.34-0001 Perform Personnel and Administrative Predeployment Activities

Reference(s)

FM 100-17 MOBILIZATION, DEPLOYMENT, REDEPLOYMENT, DEMOBILIZATION

Collective Task: 63-2-8003.34-0001 Perform Predeployment Training Activities

Reference(s)

FM 100-17 MOBILIZATION, DEPLOYMENT, REDEPLOYMENT, DEMOBILIZATION

Collective Task: 63-2-8004.34-0001 Perform Predeployment Supply Activities

Reference(s)

FM 100-17 MOBILIZATION, DEPLOYMENT, REDEPLOYMENT, DEMOBILIZATION

Collective Task: 63-2-8005.34-0001 Perform Predeployment Maintenance Activities

Reference(s)

FM 100-17 MOBILIZATION, DEPLOYMENT, REDEPLOYMENT, DEMOBILIZATION

Collective Task: 63-2-8006.34-0001 Prepare Vehicles and Equipment for Deployment

Reference(s)

FM 100-17 MOBILIZATION, DEPLOYMENT, REDEPLOYMENT, DEMOBILIZATION

HANDBOOK REF 97-1 UNIT MOVEMENT OFFICER HANDBOOK

Collective Task: 63-2-8007.34-0001 Prepare Unit for Nontactical Move

Reference(s)

FM 55-10 MOVEMENT CONTROL

FM 55-30 ARMY MOTOR TRANSPORT UNITS AND OPERATIONS

HANDBOOK REF 97-1 UNIT MOVEMENT OFFICER HANDBOOK

Collective Task: 63-2-8008.34-0001 Conduct Nontactical Road March

Reference(s)

FM 55-10 MOVEMENT CONTROL

FM 55-30 ARMY MOTOR TRANSPORT UNITS AND OPERATIONS

HANDBOOK REF 97-1 UNIT MOVEMENT OFFICER HANDBOOK

Collective Task: 63-2-8009.34-0001 Perform Sea Port of Embarkation Activities for Deployment

FM 100-17 MOBILIZATION, DEPLOYMENT, REDEPLOYMENT, DEMOBILIZATION

FM 55-50 ARMY WATER TRANSPORT OPERATIONS

HANDBOOK REF 97-1 UNIT MOVEMENT OFFICER HANDBOOK

Collective Task: 63-2-8010.34-0001 Perform Aerial Port of Embarkation Activities for Deployment

Reference(s)

FM 100-17 MOBILIZATION, DEPLOYMENT, REDEPLOYMENT, DEMOBILIZATION

FM 55-10 MOVEMENT CONTROL

FM 55-12 MOVEMENT OF UNIT IN AIR FORCE AIRCRAFT

FM 55-9 UNIT AIR MOVEMENT PLANNING

HANDBOOK REF 97-1 UNIT MOVEMENT OFFICER HANDBOOK

Collective Task: 63-2-8011.34-0001 Perform Aerial Port of Debarkation Activities for Deployment

Reference(s)

FM 100-17 MOBILIZATION, DEPLOYMENT, REDEPLOYMENT, DEMOBILIZATION

FM 55-10 MOVEMENT CONTROL

FM 55-12 MOVEMENT OF UNIT IN AIR FORCE AIRCRAFT

FM 55-9 UNIT AIR MOVEMENT PLANNING

HANDBOOK REF 97-1 UNIT MOVEMENT OFFICER HANDBOOK

Collective Task: 63-2-8013.34-0001 Prepare Equipment Reception Team for Tactical Road March

Reference(s)

FM 100-14 RISK MANAGEMENT

FM 55-10 MOVEMENT CONTROL

FM 63-2-2 COMBAT SERVICE SUPPORT OPERATIONS

HANDBOOK REF 97-1 UNIT MOVEMENT OFFICER HANDBOOK

Collective Task: 63-2-8015.34-0001 Perform Redeployment Training Activities

Reference(s)

FM 100-17 MOBILIZATION, DEPLOYMENT, REDEPLOYMENT, DEMOBILIZATION

HANDBOOK REF 97-1 UNIT MOVEMENT OFFICER HANDBOOK

Collective Task: 63-2-8017.34-0001 Perform Redeployment Maintenance Activities

Reference(s)

FM 100-17 MOBILIZATION, DEPLOYMENT, REDEPLOYMENT, DEMOBILIZATION

HANDBOOK REF 97-1 UNIT MOVEMENT OFFICER HANDBOOK

Collective Task: 63-2-8019.34-0001 Perform Sea Port of Embarkation Activities for Redeployment

Reference(s)

FM 100-17 MOBILIZATION, DEPLOYMENT, REDEPLOYMENT, DEMOBILIZATION

FM 55-1 TRANSPORTATION OPERATIONS

FM 55-10 MOVEMENT CONTROL

FM 55-50 ARMY WATER TRANSPORT OPERATIONS

HANDBOOK REF 97-1 UNIT MOVEMENT OFFICER HANDBOOK

Collective Task: 63-2-8021.34-0001 Perform Aerial Port of Debarkation Activities for Redeployment

Reference(s)

FM 55-1 TRANSPORTATION OPERATIONS

FM 55-10 MOVEMENT CONTROL

FM 55-60 ARMY TERMINAL OPERATIONS

FM 55-9 UNIT AIR MOVEMENT PLANNING

HANDBOOK REF 97-1 UNIT MOVEMENT OFFICER HANDBOOK

Collective Task: 63-2-8023.34-0001 Perform Sea Port of Debarkation Activities for Redeployment

Reference(s)

FM 100-17 MOBILIZATION, DEPLOYMENT, REDEPLOYMENT, DEMOBILIZATION

FM 55-1 TRANSPORTATION OPERATIONS

FM 55-10 MOVEMENT CONTROL

FM 55-50 ARMY WATER TRANSPORT OPERATIONS

HANDBOOK REF 97-1 UNIT MOVEMENT OFFICER HANDBOOK

Collective Task: 63-2-8024.34-0001 Perform Demobilization Station Activities

Reference(s)

FM 100-17 MOBILIZATION, DEPLOYMENT, REDEPLOYMENT, DEMOBILIZATION

Collective Task: 63-2-8025.34-0001 Conduct Integration Activities

Reference(s)

FM 100-17-3 RECEPTION, STAGING, ONWARD MOVEMENT, AND INTEGRATION

Collective Task: 63-2-8026.34-0001 Conduct Staging Activities

Reference(s)

FM 100-17-3 RECEPTION, STAGING, ONWARD MOVEMENT, AND INTEGRATION

HANDBOOK REF 97-1 UNIT MOVEMENT OFFICER HANDBOOK

Collective Task: 63-2-8027.34-0001 Plan Unit Mobilization in a Peacetime Environment

Reference(s)

FM 100-17 MOBILIZATION, DEPLOYMENT, REDEPLOYMENT, DEMOBILIZATION

FM 100-23 PEACE OPERATIONS

HANDBOOK REF 97-1 UNIT MOVEMENT OFFICER HANDBOOK

Collective Task: 63-2-8028.34-0001 Plan Unit Deployment Activities Upon Receipt of a Warning Order

Reference(s)

FM 100-17 MOBILIZATION, DEPLOYMENT, REDEPLOYMENT, DEMOBILIZATION

FM 55-10 MOVEMENT CONTROL

FM 55-312 MILITARY CONVOY OPERATIONS IN THE CONTINENTAL UNITED STATES

FM 55-9 UNIT AIR MOVEMENT PLANNING

HANDBOOK REF 97-1 UNIT MOVEMENT OFFICER HANDBOOK

Collective Task: 63-2-8029.34-0001 Plan Unit Redeployment

Reference(s)

FM 100-17 MOBILIZATION, DEPLOYMENT, REDEPLOYMENT, DEMOBILIZATION

FM 55-1 TRANSPORTATION OPERATIONS

FM 55-10 MOVEMENT CONTROL

HANDBOOK REF 97-1 UNIT MOVEMENT OFFICER HANDBOOK

BOS: Protect the Force

Collective Task: 03-2-C310.34-0001 Conduct a Chemical Survey

Reference(s)

FM 3-19 NBC RECONNAISSANCE

FM 3-3 CHEMICAL AND BIOLOGICAL CONTAMINATION AVOIDANCE

Collective Task: 03-2-C312.34-0001 Conduct Thorough Decontamination Operations

Reference(s)

FM 3-100 NBC OPERATIONS

FM 3-3 CHEMICAL AND BIOLOGICAL CONTAMINATION AVOIDANCE

FM 3-4 NBC PROTECTION

FM 3-5 NBC DECONTAMINATION

Collective Task: 03-3-C201.34-0001 Prepare for Operations Under Nuclear, Biological, and Chemical

Conditions

Reference(s)

FM 3-100 NBC OPERATIONS

FM 3-3 CHEMICAL AND BIOLOGICAL CONTAMINATION AVOIDANCE

FM 3-4 NBC PROTECTION

Collective Task: 03-3-C202.34-0001 Prepare for a Chemical Attack

Reference(s)

FM 3-100 NBC OPERATIONS

FM 3-4 NBC PROTECTION

Collective Task: 03-3-C203.34-0001 Respond to a Chemical Attack

Reference(s)

FM 3-100 NBC OPERATIONS

FM 3-3 CHEMICAL AND BIOLOGICAL CONTAMINATION AVOIDANCE

FM 3-4 NBC PROTECTION

FM 3-5 NBC DECONTAMINATION

Collective Task: 03-3-C205.34-0001 Prepare for a Friendly Nuclear Strike

Reference(s)

FM 3-3 CHEMICAL AND BIOLOGICAL CONTAMINATION AVOIDANCE

FM 3-4 NBC PROTECTION

Collective Task: 03-3-C206.34-0001 Prepare for Nuclear Attack

Reference(s)

FM 3-100 NBC OPERATIONS

FM 3-3 CHEMICAL AND BIOLOGICAL CONTAMINATION AVOIDANCE

FM 3-4 NBC PROTECTION

Collective Task: 03-3-C208.34-0001 Cross a Radiologically Contaminated Area

Reference(s)

FM 3-100 NBC OPERATIONS

FM 3-3 CHEMICAL AND BIOLOGICAL CONTAMINATION AVOIDANCE

FM 3-4 NBC PROTECTION

Collective Task: 03-3-C209.34-0001 React to Smoke Operations

Reference(s)

FM 3-50 SMOKE OPERATIONS

FM 3-50-1 SMOKE UNIT OPERATIONS (FM TBP)

Collective Task: 03-3-C222.34-0001 Respond to the Residual Effects of a Nuclear Attack

Reference(s)

FM 3-100 NBC OPERATIONS

FM 3-3 CHEMICAL AND BIOLOGICAL CONTAMINATION AVOIDANCE

FM 3-4 NBC PROTECTION

Collective Task: 03-3-C223.34-0001 Respond to the Initial Effects of a Nuclear Attack

Reference(s)

FM 3-100 NBC OPERATIONS

FM 3-3 CHEMICAL AND BIOLOGICAL CONTAMINATION AVOIDANCE

FM 3-4 NBC PROTECTION

Collective Task: 03-3-C224.34-0001 Conduct Operational Decontamination

Reference(s)

FM 3-100 NBC OPERATIONS

FM 3-5 NBC DECONTAMINATION

STP 21-1-SMCT SOLDIER'S MANUAL OF COMMON TASKS (SMCT) SKILL LEVEL 1

STP 3-54B2-4-SM-TG-PROP SOLDIER'S MANUAL CHEMICAL OPERATIONS SPECIALIST MOS

54B SKILL LEVEL 2

STP 3-54B2-SM SOLDIER'S MANUAL CHEMICAL OPERATIONS SPECIALIST MOS 54B SKILL

LEVEL 2

Collective Task: 03-3-C225.34-0001 Conduct Chemical Reconnaissance

Reference(s)

ARM PH-32 NBC REFERENCE GUIDE

FM 3-100 NBC OPERATIONS

FM 3-19 NBC RECONNAISSANCE

FM 3-3 CHEMICAL AND BIOLOGICAL CONTAMINATION AVOIDANCE

FM 3-5 NBC DECONTAMINATION

Collective Task: 03-3-C226.34-0001 Cross a Chemically Contaminated Area

Reference(s)

FM 3-3 CHEMICAL AND BIOLOGICAL CONTAMINATION AVOIDANCE

Collective Task: 05-2-C301.34-0001 Camouflage Vehicles and Equipment

Reference(s)

FM 20-3 CAMOUFLAGE

Collective Task: 05-3-0210.34-0001 Disable Critical Equipment/Material

Reference(s)

GTA 5-2-XX-10 DESTROY EQUIPMENT TO PREVENT ENEMY USE

Collective Task: 05-3-0301.34-0001 Construct Wire Entanglements

Reference(s)

5660-00-921-5561 CONCERTINA TAPE

ARTEP 34-393-30-MTP

FM 5-100 ENGINEER OPERATIONS

FM 5-102 COUNTERMOBILITY

FM 5-34 ENGINEER FIELD DATA

Collective Task: 05-3-C230.34-0001 Construct a Protective Obstacle

Reference(s)

FM 17-15 TANK PLATOON

FM 5-100 ENGINEER OPERATIONS

FM 5-102 COUNTERMOBILITY

FM 5-34 ENGINEER FIELD DATA

Collective Task: 05-5-0302.34-0001 Prepare Crew Served Weapons Fighting Positions

Reference(s)

FM 23-67 MACHINE GUN, 7.62-MM M60

FM 7-20 THE INFANTRY BATTALION

FM 7-7 THE MECHANIZED INFANTRY PLATOON AND SQUAD (APC)

Collective Task: 07-2-C314.34-0001 Establish Company Defensive Position

Reference(s)

FM 7-10 THE INFANTRY RIFLE COMPANY

FM 7-8 INFANTRY RIFLE PLATOON AND SQUAD (HOW TO FIGHT)

Collective Task: 07-3-C212.34-0001 Defend Unit Position

Reference(s)

FM 7-7 THE MECHANIZED INFANTRY PLATOON AND SQUAD (APC)

FM 7-70 LIGHT INFANTRY PLATOON/SQUAD

FM 7-8 INFANTRY RIFLE PLATOON AND SQUAD (HOW TO FIGHT)

Collective Task: 07-3-C219.34-0001 Establish Unit Defense

Reference(s)

FM 7-7 THE MECHANIZED INFANTRY PLATOON AND SQUAD (APC)

FM 7-70 LIGHT INFANTRY PLATOON/SQUAD

FM 7-8 INFANTRY RIFLE PLATOON AND SQUAD (HOW TO FIGHT)

Collective Task: 11-5-0104.34-0001 Install/Operate/Maintain Frequency Modulated Radio Retransmission

Station

Reference(s)

FM 11-32 COMBAT NET RADIO OPERATIONS

FM 20-3 CAMOUFLAGE

FM 24-18	TACTICAL SINGLE-CHANNEL RADIO COMMUNICATIONS TECHNIQUES
FM 24-19	RADIO OPERATOR'S HANDBOOK
FM 24-33	COMMUNICATIONS TECHNIQUES: ELECTRONIC COUNTER- COUNTERMEASURES
FM 24-35	COMMUNICATION-ELECTRONICS OPERATIONS INSTRUCTIONS (CEOI)
FM 24-35-1	SIGNAL SUPPLEMENTAL INSTRUCTIONS
FM 3-4	NBC PROTECTION
FM 3-5	NBC DECONTAMINATION
TM 11-5820-401-10-1	OPERATOR'S MANUAL FOR RADIO SETSAN/VRC-49
TM 11-5820-401-12	OPERATOR'S AND UNIT MAINTENANCE MANUAL FOR CONTROL RADIO C-22299/VRC AND HANDSET H-250/U

Collective Task: 11-5-0201.34-0001 Operate/Maintain/Troubleshoot Platform with Appliqué, Precision Lightweight GPS Receiver (PLGR) and SINCGARS System Improvement Program (SIP)

Reference(s) FM 11-50	COMBAT COMMUNICATIONS WITHIN THE DIVISION (HEAVY AND LIGHT)
FM 20-3	CAMOUFLAGE
FM 24-19	RADIO OPERATOR'S HANDBOOK
FM 24-35	COMMUNICATION-ELECTRONICS OPERATIONS INSTRUCTIONS (CEOI)
FM 24-35-1	SIGNAL SUPPLEMENTAL INSTRUCTIONS
FM 25-100	TRAINING THE FORCE
FM 3-4	NBC PROTECTION
FM 3-5	NBC DECONTAMINATION

Collective Task: 11-5-0202.34-0001 Operate/Maintain/Troubleshoot Platform with Appliqué, EPLRS, Precision Lightweight (GPS) Receiver (PLGR, and SINCGARS System Improvement Program (SIP)

Reference(s) FM 11-50	COMBAT COMMUNICATIONS WITHIN THE DIVISION (HEAVY AND LIGHT)
FM 20-3	CAMOUFLAGE
FM 24-19	RADIO OPERATOR'S HANDBOOK
FM 24-35	COMMUNICATION-ELECTRONICS OPERATIONS INSTRUCTIONS (CEOI)
FM 24-35-1	SIGNAL SUPPLEMENTAL INSTRUCTIONS
FM 25-100	TRAINING THE FORCE
FM 3-4	NBC PROTECTION

FM 3-5 NBC DECONTAMINATION

Collective Task: 19-3-3105.34-0001 Process Captured Documents and Equipment

Reference(s)

AR 380-20 THE ARMY COUNTERINTELLIGENCE PROGRAM

STANAG 2084 HANDLING AND REPORTING OF CAPTURED ENEMY EQUIPMENT AND

DOCUMENTS

STP 34-97B14-SM-TG SOLDIER'S MANUAL AND TRAINER'S GUIDE MOS 97B

COUNTERINTELLIGENCE ASSISTANT/AGENT SKILL LEVEL 1/2/3/4

Collective Task: 19-3-3106.34-0001 Handle Enemy Prisoners of War

Reference(s)

AR 380-20 THE ARMY COUNTERINTELLIGENCE PROGRAM

AR 381-20 US ARMY COUNTERINTELLIGENCE ACTVITIES

STP 34-97B14-SM-TG SOLDIER'S MANUAL AND TRAINER'S GUIDE MOS 97B

COUNTERINTELLIGENCE ASSISTANT/AGENT SKILL LEVEL 1/2/3/4

STP 34-97E1-SM SOLDIER'S MANUAL MOS 97E INTERROGATOR SKILL LEVEL 1

STP 34-97E24-SM-TG SOLDIER'S MANUAL AND TRAINER'S GUIDE MOS 97E INTERROGATOR

SKILL LEVELS 2/3/4

Collective Task: 44-3-C220.34-0001 Use Passive Air Defense Measures

Reference(s)

FM 101-5-1 OPERATIONAL TERMS AND GRAPHICS

FM 20-3 CAMOUFLAGE

FM 44-30 VISUAL AIRCRAFT RECOGNITION

FM 44-8 COMBINED ARMS FOR AIR DEFENSE

FM 55-30 ARMY MOTOR TRANSPORT UNITS AND OPERATIONS

Collective Task: 44-3-C221.34-0001 Take Active Combined Arms Air Defense Measures Against Hostile

Aerial Platforms

Reference(s)

FM 44-30 VISUAL AIRCRAFT RECOGNITION

FM 44-8 COMBINED ARMS FOR AIR DEFENSE

BOS: Perform CSS and Sustainment

Collective Task: 08-2-0003.34-0001 Treat Casualties

Reference(s)

AR 350-41 TRAINING IN UNITS

AR 600-8-1 ARMY CASUALTY OPERATIONS/ ASSISTANCE/ INSURANCE

FM 21-11 FIRST AID FOR SOLDIERS

FM 3-4 NBC PROTECTION

FM 3-5 NBC DECONTAMINATION

STP 21-1-SMCT SOLDIER'S MANUAL OF COMMON TASKS (SMCT) SKILL LEVEL 1

STP 21-24-SMCT SOLDIER'S MANUAL OF COMMON TASKS (SMCT) SKILL LEVEL 2-4

Collective Task: 08-2-C316.34-0001 Transport Casualties

Reference(s)

051-E-0006 ENFORCE COMPANY COMPLIANCE WITH HOST-NATION, FEDERAL,

STATE, AND LOCAL ENVIRONMENTAL LAWS AND REGULATIONS

AR 385-10 THE ARMY SAFETY PROGRAM

AR 600-8-1 ARMY CASUALTY OPERATIONS/ ASSISTANCE/ INSURANCE

FM 3-0 OPERATIONS

FM 12-6 PERSONNEL DOCTRINE

FM 20-400 MILITARY ENVIRONMENTAL PROTECTION

FM 21-11 FIRST AID FOR SOLDIERS

FM 3-4 NBC PROTECTION

FM 3-5 NBC DECONTAMINATION

FM 57-38 PATHFINDER OPERATIONS

FM 8-10 HEALTH SERVICE SUPPORT IN A THEATER OF OPERATIONS

Collective Task: 08-2-R303.34-0001 Conduct Battlefield Stress Reduction and Prevention Procedures

Reference(s)

158-M-1385 IMPLEMENT MEASURES TO REDUCE OPERATIONAL STRESS

DA PAM 600-63-10 STRESS MANAGEMENT MODULE FOR "FIT TO WIN" PROGRAM

FM 22-51 LEADERS' MANUAL FOR COMBAT STRESS CONTROL

FM 26-2 MANAGEMENT OF STRESS IN ARMY OPERATIONS

FM 3-4 NBC PROTECTION

FM 3-5 NBC DECONTAMINATION

Collective Task: 08-2-R315.34-0001 Perform Field Sanitation Functions

Reference(s)

AR 385-10 THE ARMY SAFETY PROGRAM

AR 40-5 PREVENTIVE MEDICINE

FM 21-10 FIELD HYGIENE AND SANITATION

FM 21-10-1 UNIT FIELD SANITATION TEAM

FM 3-4 NBC PROTECTION

FM 3-5 NBC DECONTAMINATION

Collective Task: 10-2-C318.34-0001 Perform Unit Graves Registration (GRREG) Operations

Reference(s)

FM 10-63 HANDLING OF DECEASED PERSONNEL IN THEATERS OF OPERATIONS

FM 10-63-1 GRAVES REGISTRATION HANDBOOK

FM 3-4 NBC PROTECTION

FM 3-5 NBC DECONTAMINATION

Collective Task: 10-2-C319.34-0001 Receive Airdrop Resupply

Reference(s)

FM 100-27 US ARMY/US AIR FORCE FOR JOINT AIRBORNE AND TACTICAL AIRLIFT

OPERATIONS

FM 10-27 GENERAL SUPPLY IN THEATERS OF OPERATIONS

FM 10-500-1 AIRDROP SUPPORT OPERATIONS IN A THEATER OF OPERATIONS

FM 10-500-7 AIRDROP DERIGGING AND RECOVERY PROCEDURES

Collective Task: 10-2-C320.34-0001 Provide Company Supply Support

Reference(s)

AR 710-2 INVENTORY MANAGEMENT SUPPLY POLICY BELOW THE WHOLESALE

LEVEL

DA PAM 710-2-1 USING UNIT SUPPLY SYSTEM (MANUAL PROCEDURES)

FM 3-4 NBC PROTECTION

FM 34-35 ARMORED CAVALRY REGIMENT AND SEPERATE BRIGADE INTELLIGENCE

AND ELECTRONIC WARFARE OPERATIONS

FM 3-5 NBC DECONTAMINATION

Collective Task: 12-2-C321.34-0001 Maintain Company Strength

Reference(s)

FM 101-5 STAFF ORGANIZATION AND OPERATIONS

FM 12-15 WARTIME CASUALTY REPORTING

FM 12-6 PERSONNEL DOCTRINE

TC 12-16 PAC NONCOMMISSIONED OFFICER'S GUIDE

Collective Task: 12-2-C338.34-0001 Maintain Troop Morale and Combat Capability

Reference(s)

FM 21-20 PHYSICAL FITNESS TRAINING

FM 22-9 SOLDIER PERFORMANCE IN CONTINUOUS OPERATIONS

FM 26-2 MANAGEMENT OF STRESS IN ARMY OPERATIONS

Collective Task: 12-3-C215.34-0001 Combat Battlefield Stress

Reference(s)

FM 22-9 SOLDIER PERFORMANCE IN CONTINUOUS OPERATIONS

FM 26-2 MANAGEMENT OF STRESS IN ARMY OPERATIONS

Collective Task: 12-3-C216.34-0001 Maintain Platoon Strength

Reference(s)

FM 12-15 WARTIME CASUALTY REPORTING

FM 12-6 PERSONNEL DOCTRINE

FM 3-3 CHEMICAL AND BIOLOGICAL CONTAMINATION AVOIDANCE

FM 3-5 NBC DECONTAMINATION

TC 12-16 PAC NONCOMMISSIONED OFFICER'S GUIDE

Collective Task: 43-2-C336.34-0001 Conduct Company-Level Maintenance Operations [For Unit without a

Maintenance Element]

Reference(s)

AR 220-1 UNIT STATUS REPORTING

AR 700-138 ARMY LOGISTICS READINESS AND SUSTAINABILITY

DA PAM 738-750 THE ARMY MAINTENANCE MANAGEMENT SYSTEM (TAMMS)

FM 20-22 VEHICLE RECOVERY OPERATIONS

FM 3-4 NBC PROTECTION

FM 3-5 NBC DECONTAMINATION

FM 43-5 UNIT MAINTENANCE OPERATIONS

STP 21-24-SMCT SOLDIER'S MANUAL OF COMMON TASKS (SMCT) SKILL LEVEL 2-4

STP 21-II-MQS MILITARY QUALIFICATION STANDARDS (MQS) II MANUAL OF COMMON

TASKS FOR LIEUTENANTS AND CAPTAINS

Collective Task: 55-2-C325.34-0001 Receive External Sling Load Resupply

Reference(s)

101-Y-0003 SUPERVISE SUPPLY OPERATIONS AT THE COMPANY LEVEL

DA PAM 710-2-1 USING UNIT SUPPLY SYSTEM (MANUAL PROCEDURES)

FM 10-15 BASIC DOCTRINE MANUAL FOR SUPPLY AND STORAGE

FM 10-27 GENERAL SUPPLY IN THEATERS OF OPERATIONS

FM 10-27-4 ORGANIZATIONAL SUPPLY FOR UNIT LEADERS

FM 10-60 SUBSISTANCE SUPPLY AND MANAGEMENT IN THEATERS OF

OPERATIONS

SUPPLY UPDATE UNIT SUPPLY UPDATE

SUPPLY UPDATE SB 708-48 UNIT SUPPLY UPDATE SB 708-48

UPDATE 13 UNIT SUPPLY UPDATE

UPDATE 2-14 UNIT SUPPLY UPDATE 2-14

Collective Task: 71-3-C231.34-0001 Perform Risk Management Procedures

Reference(s)

154-R-6667 SUPERVISE THE IMPLEMENTATION OF THE RISK MANAGEMENT

PROCESS AT COMPANY LEVEL

AR 385-10 THE ARMY SAFETY PROGRAM

FM 100-14 RISK MANAGEMENT

BOS: Exercise Command and Control

Collective Task: 11-2-C302.34-0001 Establish and Operate a Single Channel Voice Radio Net with Single

Channel Ground and Airborne Radio System (SINCGARS) System Implementation Program

(SIP)

Reference(s)

FM 20-3 CAMOUFLAGE

FM 24-1 SIGNAL SUPPORT IN THE AIRLAND BATTLE

FM 24-18 TACTICAL SINGLE-CHANNEL RADIO COMMUNICATIONS TECHNIQUES

FM 24-33 COMMUNICATIONS TECHNIQUES: ELECTRONIC COUNTER-

COUNTERMEASURES

FM 24-35 COMMUNICATION-ELECTRONICS OPERATIONS INSTRUCTIONS (CEOI)

FM 24-35-1 SIGNAL SUPPLEMENTAL INSTRUCTIONS

FM 3-4 NBC PROTECTION

FM 3-5 NBC DECONTAMINATION

Collective Task: 11-3-1102.34-0001 Install/Operate/Maintain a Single Channel Ground and Airborne Radio

System (SINCGARS) Frequency Hopping (FH) Net

Reference(s)

FM 20-3 CAMOUFLAGE

FM 24-18 TACTICAL SINGLE-CHANNEL RADIO COMMUNICATIONS TECHNIQUES

FM 24-19 RADIO OPERATOR'S HANDBOOK

FM 24-33 COMMUNICATIONS TECHNIQUES: ELECTRONIC COUNTER-

COUNTERMEASURES

FM 24-35 COMMUNICATION-ELECTRONICS OPERATIONS INSTRUCTIONS (CEOI)

FM 24-35-1 SIGNAL SUPPLEMENTAL INSTRUCTIONS

FM 3-4 NBC PROTECTION

FM 3-5 NBC DECONTAMINATION

Collective Task: 11-3-C302.34-0001 Establish and Operate a Single Channel Voice Radio Net

Reference(s)

FM 24-1 SIGNAL SUPPORT IN THE AIRLAND BATTLE

FM 24-18 TACTICAL SINGLE-CHANNEL RADIO COMMUNICATIONS TECHNIQUES

FM 24-19 RADIO OPERATOR'S HANDBOOK

FM 24-33 COMMUNICATIONS TECHNIQUES: ELECTRONIC COUNTER-

COUNTERMEASURES

Collective Task: 11-5-0102.34-0001 Install/Operate/Maintain a Single Channel Voice Radio Station (FM)

Reference(s)

FM 20-3 CAMOUFLAGE

FM 24-18 TACTICAL SINGLE-CHANNEL RADIO COMMUNICATIONS TECHNIQUES

FM 24-19 RADIO OPERATOR'S HANDBOOK

FM 24-33 COMMUNICATIONS TECHNIQUES: ELECTRONIC COUNTER-

COUNTERMEASURES

FM 24-35 COMMUNICATION-ELECTRONICS OPERATIONS INSTRUCTIONS (CEOI)

FM 24-35-1 SIGNAL SUPPLEMENTAL INSTRUCTIONS

FM 3-4 NBC PROTECTION

FM 3-5 NBC DECONTAMINATION

Collective Task: 17-2-3808.34-0002 Operate the Company Command Post

Reference(s)

FM 100-1 THE ARMY

FM 100-34 Command and Control

FM 100-34-1 Tactics, Techniques, and Procedures for Command Post Operations

FM 3-0 OPERATIONS

FM 34-35 ARMORED CAVALRY REGIMENT AND SEPERATE BRIGADE INTELLIGENCE

AND ELECTRONIC WARFARE OPERATIONS

Collective Task: 34-6-2032 Conduct Intelligence Functions for Deployment (BDE)

Reference(s)

FM 101-5 STAFF ORGANIZATION AND OPERATIONS

FM 34-1 INTELLIGENCE AND ELECTRONIC WARFARE OPERATIONS

FM 34-10 Division Intelligence and Electronic Warfare Operations

FM 34-130 INTELLIGENCE PREPARATION OF THE BATTLEFIELD

FM 34-25 CORPS INTELLIGENCE AND ELECTRONIC WARFARE OPERATIONS

FM 34-3 Intelligence Analysis and Synthesis

FM 71-100 DIVISION OPERATIONS

Collective Task: 55-2-C324.34-0001 Conduct a Convoy

Reference(s)

FM 55-30 ARMY MOTOR TRANSPORT UNITS AND OPERATIONS

FM 9-16 EXPLOSIVE ORDNANCE RECONNAISSANCE

Collective Task: 71-3-C232.34-0001 Maintain Operations Security

Reference(s)

AR 380-5 DEPARTMENT OF THE ARMY INFORMATION SECURITY PROGRAM

AR 530-1 OPERATIONS SECURITY

FM 19-30 PHYSICAL SECURITY

FM 20-3 CAMOUFLAGE

FM 24-18 TACTICAL SINGLE-CHANNEL RADIO COMMUNICATIONS TECHNIQUES

FM 34-60 COUNTERINTELLIGENCE

FM 34-62 COUNTER SIGNAL INTELLIGENCE OPERATIONS

TM 11-5810-256-OP-2 OPERATING PROCEDURES FOR COMMUNICATIONS SECURITY

EQUIPMENT TSEC/KY-57 IN WHEEL VEHICLES

TM 11-5810-256-OP-5 OPERATING PROCEDURES FOR COMMUNICATIONS SECURITY

EQUIPMENT TSEC/KY-57 IN RETRANS

Figure 2-3. Collective Task to Supporting References.

2-4. <u>Individual Task to Collective Task Listing</u>. This listing (Figure 2-4) identifies the relationship that exists between the Collective Tasks in this publication and the Individual Tasks that support them.

03-2-C310.34-0001Conduct a Chemical Survey

Enlisted MOS: COM Skill Level: 1

Individual Task(s)

031-503-1013(SL1)	DECONTAMINATE YOURSELF AND INDIVIDUAL EQUIPMENT USING CHEMICAL DECONTAMINATING KITS
031-503-1015(SL1)	PROTECT YOURSELF FROM NBC INJURY/CONTAMINATION WITH THE APPROPRIATE MISSION-ORIENTED PROTECTIVE POSTURE (MOPP) GEAR
031-503-1035(SL1)	PROTECT YOURSELF FROM CHEMICAL/BIOLOGICAL CONTAMINATION USING YOUR ASSIGNED PROTECTIVE MASK
031-503-1037(SL1)	DETECT CHEMICAL AGENTS USING M8 OR M9 DETECTOR PAPER
071-326-0503(SL1)	Move Over, Through, or Around Obstacles (Except Minefields)

Individual Task(s)	
031-503-1023(SL2)	PROTECT YOURSELF FROM NBC INJURY/CONTAMINATION WHEN CHANGING MISSION-ORIENTED PROTECTIVE POSTURE (MOPP) GEAR
031-503-2001(SL2)	IDENTIFY CHEMICAL AGENTS USING M256-SERIES CHEMICAL AGENT DETECTOR KIT
031-503-3002(SL2)	CONDUCT UNMASKING PROCEDURES
031-503-3004(SL2)	SUPERVISE THE CROSSING OF A CONTAMINATED AREA
031-503-3008(SL2)	IMPLEMENT MISSION-ORIENTED PROTECTIVE POSTURE
031-506-2061(SL2)	CONDUCT A MASK FIT TEST
850-001-2000(SL2)	Employ Accident Prevention Measures and Risk Mgt Process

Enlisted MOS: COM Skill Level: 3

Individual Task(s)

850-001-3001(SL3) Control Mission Safety Hazard

Enlisted MOS: COM Skill Level: 4

Individual Task(s)

850-001-4001(SL4) Integrate Risk Mgt Into Platoon

03-2-C312.34-0001Conduct Thorough Decontamination Operations

Enlisted MOS: COM Skill Level: 1

Individual Task(s)	
031-503-1013(SL1)	DECONTAMINATE YOURSELF AND INDIVIDUAL EQUIPMENT USING
	CHEMICAL DECONTAMINATING KITS
031-503-1015(SL1)	PROTECT YOURSELF FROM NBC INJURY/CONTAMINATION WITH THE
	APPROPRIATE MISSION-ORIENTED PROTECTIVE POSTURE (MOPP) GEAR
031-503-1019(SL1)	REACT TO CHEMICAL OR BIOLOGICAL HAZARD OR ATTACK
031-503-1035(SL1)	PROTECT YOURSELF FROM CHEMICAL/BIOLOGICAL CONTAMINATION
	USING YOUR ASSIGNED PROTECTIVE MASK
031-503-1036(SL1)	MAINTAIN YOUR ASSIGNED PROTECTIVE MASK
031-503-1037(SL1)	DETECT CHEMICAL AGENTS USING M8 OR M9 DETECTOR PAPER

Enlisted MOS: COM Skill Level: 2

Individual Task(s)

031-503-1023(SL2) PROTECT YOURSELF FROM NBC INJURY/CONTAMINATION WHEN CHANGING MISSION-ORIENTED PROTECTIVE POSTURE (MOPP) GEAR

ARTEP 34-393-30-MTP

031-503-2001(SL2)	IDENTIFY CHEMICAL AGENTS USING M256-SERIES CHEMICAL AGENT DETECTOR KIT
031-503-3002(SL2)	CONDUCT UNMASKING PROCEDURES
031-503-3010(SL2)	SUPERVISE EMPLOYMENT OF NUCLEAR, BIOLOGICAL, OR CHEMICAL MARKERS
031-506-1053(SL2)	REPORT NBC INFORMATION USING NBC 4 REPORT
850-001-2000(SL2)	Employ Accident Prevention Measures and Risk Mgt Process

Enlisted MOS: COM Skill Level: 3

Individual Task(s)

850-001-3001(SL3) Control Mission Safety Hazard

Enlisted MOS: COM Skill Level: 4

Individual Task(s)

850-001-4001(SL4) Integrate Risk Mgt Into Platoon

03-3-C201.34-0001Prepare for Operations Under Nuclear, Biological, and Chemical Conditions

Enlisted MOS: COM Skill Level: 1

Individual Task(s)	
031-503-1015(SL1)	PROTECT YOURSELF FROM NBC INJURY/CONTAMINATION WITH THE APPROPRIATE MISSION-ORIENTED PROTECTIVE POSTURE (MOPP) GEAR
031-503-1035(SL1)	PROTECT YOURSELF FROM CHEMICAL/BIOLOGICAL CONTAMINATION USING YOUR ASSIGNED PROTECTIVE MASK
031-503-1036(SL1)	MAINTAIN YOUR ASSIGNED PROTECTIVE MASK
031-503-1037(SL1)	DETECT CHEMICAL AGENTS USING M8 OR M9 DETECTOR PAPER

Enlisted MOS: COM Skill Level: 2

Individual Task(s)	
031-503-1023(SL2)	PROTECT YOURSELF FROM NBC INJURY/CONTAMINATION WHEN
	CHANGING MISSION-ORIENTED PROTECTIVE POSTURE (MOPP) GEAR
031-503-3004(SL2)	SUPERVISE THE CROSSING OF A CONTAMINATED AREA
031-503-3008(SL2)	IMPLEMENT MISSION-ORIENTED PROTECTIVE POSTURE
031-503-3010(SL2)	SUPERVISE EMPLOYMENT OF NUCLEAR, BIOLOGICAL, OR CHEMICAL
	MARKERS
031-503-4002(SL2)	SUPERVISE UNIT PREPARATION FOR NBC ATTACK
850-001-2000(SL2)	Employ Accident Prevention Measures and Risk Mgt Process

Enlisted MOS: COM Skill Level: 3

Individual Task(s)

850-001-3001(SL3) Control Mission Safety Hazard

Enlisted MOS: COM Skill Level: 4

Individual Task(s)

850-001-4001(SL4) Integrate Risk Mgt Into Platoon

03-3-C202.34-0001Prepare for a Chemical Attack

Enlisted MOS: COM Skill Level: 1

Individual Task(s)	
031-503-1015(SL1)	PROTECT YOURSELF FROM NBC INJURY/CONTAMINATION WITH THE
	APPROPRIATE MISSION-ORIENTED PROTECTIVE POSTURE (MOPP) GEAR
031-503-1019(SL1)	REACT TO CHEMICAL OR BIOLOGICAL HAZARD OR ATTACK
031-503-1035(SL1)	PROTECT YOURSELF FROM CHEMICAL/BIOLOGICAL CONTAMINATION
	USING YOUR ASSIGNED PROTECTIVE MASK
031-503-1037(SL1)	DETECT CHEMICAL AGENTS USING M8 OR M9 DETECTOR PAPER

Enlisted MOS: COM Skill Level: 2

Individual Task(s)	
031-503-1023(SL2)	PROTECT YOURSELF FROM NBC INJURY/CONTAMINATION WHEN
	CHANGING MISSION-ORIENTED PROTECTIVE POSTURE (MOPP) GEAR
031-503-2001(SL2)	IDENTIFY CHEMICAL AGENTS USING M256-SERIES CHEMICAL AGENT DETECTOR KIT
031-503-3008(SL2)	IMPLEMENT MISSION-ORIENTED PROTECTIVE POSTURE
031-503-3010(SL2)	SUPERVISE EMPLOYMENT OF NUCLEAR, BIOLOGICAL, OR CHEMICAL MARKERS
031-503-4002(SL2)	SUPERVISE UNIT PREPARATION FOR NBC ATTACK
850-001-2000(SL2)	Employ Accident Prevention Measures and Risk Mgt Process

Enlisted MOS: COM Skill Level: 3

Individual Task(s)

850-001-3001(SL3) Control Mission Safety Hazard

Enlisted MOS: COM Skill Level: 4

Individual Task(s)

850-001-4001(SL4) Integrate Risk Mgt Into Platoon

03-3-C203.34-0001Respond to a Chemical Attack

Individual Task(s)	
031-503-1013(SL1)	DECONTAMINATE YOURSELF AND INDIVIDUAL EQUIPMENT USING
	CHEMICAL DECONTAMINATING KITS
031-503-1015(SL1)	PROTECT YOURSELF FROM NBC INJURY/CONTAMINATION WITH THE
	APPROPRIATE MISSION-ORIENTED PROTECTIVE POSTURE (MOPP) GEAR
031-503-1019(SL1)	REACT TO CHEMICAL OR BIOLOGICAL HAZARD OR ATTACK
031-503-1035(SL1)	PROTECT YOURSELF FROM CHEMICAL/BIOLOGICAL CONTAMINATION
	USING YOUR ASSIGNED PROTECTIVE MASK
031-503-1037(SL1)	DETECT CHEMICAL AGENTS USING M8 OR M9 DETECTOR PAPER
081-831-1000(SL1)	EVALUATE A CASUALTY
081-831-1044(SL1)	PERFORM FIRST AID FOR NERVE AGENT INJURY
081-831-1046(SL1)	TRANSPORT A CASUALTY

Individual Task(s)	
031-503-2001(SL2)	IDENTIFY CHEMICAL AGENTS USING M256-SERIES CHEMICAL AGENT DETECTOR KIT
031-503-3002(SL2)	CONDUCT UNMASKING PROCEDURES
031-503-3004(SL2)	SUPERVISE THE CROSSING OF A CONTAMINATED AREA
031-503-3005(SL2)	SUBMIT NBC 1 REPORT
031-503-3008(SL2)	IMPLEMENT MISSION-ORIENTED PROTECTIVE POSTURE
031-503-3010(SL2)	SUPERVISE EMPLOYMENT OF NUCLEAR, BIOLOGICAL, OR CHEMICAL MARKERS
081-831-0101(SL2)	REQUEST MEDICAL EVACUATION
081-831-1054(SL2)	EVACUATE CASUALTIES
805C-PAD-2060(SL2	Report Casualties
850-001-2000(SL2)	Employ Accident Prevention Measures and Risk Mgt Process

Enlisted MOS: COM Skill Level: 3

Individual Task(s)

850-001-3001(SL3) Control Mission Safety Hazard

Enlisted MOS: COM Skill Level: 4

Individual Task(s)

850-001-4001(SL4) Integrate Risk Mgt Into Platoon

03-3-C205.34-0001Prepare for a Friendly Nuclear Strike

Enlisted MOS: COM Skill Level: 1

Individual Task(s)

031-503-1015(SL1) PROTECT YOURSELF FROM NBC INJURY/CONTAMINATION WITH THE APPROPRIATE MISSION-ORIENTED PROTECTIVE POSTURE (MOPP) GEAR

031-503-1018(SL1) REACT TO NUCLEAR HAZARD OR ATTACK

Enlisted MOS: COM Skill Level: 2

Individual Task(s)	
031-503-1023(SL2)	PROTECT YOURSELF FROM NBC INJURY/CONTAMINATION WHEN
	CHANGING MISSION-ORIENTED PROTECTIVE POSTURE (MOPP) GEAR
031-503-3010(SL2)	SUPERVISE EMPLOYMENT OF NUCLEAR, BIOLOGICAL, OR CHEMICAL
	MARKERS
031-503-4002(SL2)	SUPERVISE UNIT PREPARATION FOR NBC ATTACK
850-001-2000(SL2)	Employ Accident Prevention Measures and Risk Mgt Process

Enlisted MOS: COM Skill Level: 3

Individual Task(s)

031-503-3006 SUPERVISE RADIATION MONITORING

850-001-3001(SL3) Control Mission Safety Hazard

Individual Task(s)

850-001-4001(SL4) Integrate Risk Mgt Into Platoon

03-3-C206.34-0001Prepare for Nuclear Attack

Enlisted MOS: COM Skill Level: 1

Individual Task(s)	
031-503-1015(SL1)	PROTECT YOURSELF FROM NBC INJURY/CONTAMINATION WITH THE
	APPROPRIATE MISSION-ORIENTED PROTECTIVE POSTURE (MOPP) GEAR
031-503-1018(SL1)	REACT TO NUCLEAR HAZARD OR ATTACK
071-326-0513(SL1)	Select Temporary Fighting Positions
081-831-1007(SL1)	PERFORM FIRST AID FOR BURNS

Enlisted MOS: COM Skill Level: 2

Individual Task(s)	
031-503-1023(SL2)	PROTECT YOURSELF FROM NBC INJURY/CONTAMINATION WHEN
	CHANGING MISSION-ORIENTED PROTECTIVE POSTURE (MOPP) GEAR
031-503-2023(SL2)	MEASURE RADIATION DOSE RATE AND TOTAL DOSE
031-503-3005(SL2)	SUBMIT NBC 1 REPORT
031-503-3010(SL2)	SUPERVISE EMPLOYMENT OF NUCLEAR, BIOLOGICAL, OR CHEMICAL
	MARKERS
031-503-4002(SL2)	SUPERVISE UNIT PREPARATION FOR NBC ATTACK
031-506-1053(SL2)	REPORT NBC INFORMATION USING NBC 4 REPORT
850-001-2000(SL2)	Employ Accident Prevention Measures and Risk Mgt Process

Enlisted MOS: COM Skill Level: 3

Individual Task(s)

850-001-3001(SL3) Control Mission Safety Hazard

Enlisted MOS: COM Skill Level: 4

Individual Task(s)

850-001-4001(SL4) Integrate Risk Mgt Into Platoon

03-3-C208.34-0001Cross a Radiologically Contaminated Area

Individual Task(s)	
031-503-1015(SL1)	PROTECT YOURSELF FROM NBC INJURY/CONTAMINATION WITH THE APPROPRIATE MISSION-ORIENTED PROTECTIVE POSTURE (MOPP) GEAR
031-503-1018(SL1)	REACT TO NUCLEAR HAZARD OR ATTACK
071-326-0503(SL1)	Move Over, Through, or Around Obstacles (Except Minefields)
071-329-1006(SL1)	Navigate from One Point on the Ground to Another Point While Dismounted
071-329-1030(SL1)	Navigate from One Point on the Ground to Another Point While Mounted

Individual Task(s)

031-503-1023(SL2)

PROTECT YOURSELF FROM NBC INJURY/CONTAMINATION WHEN CHANGING MISSION-ORIENTED PROTECTIVE POSTURE (MOPP) GEAR

031-503-2023(SL2)

MEASURE RADIATION DOSE RATE AND TOTAL DOSE

031-503-3004(SL2)

SUPERVISE THE CROSSING OF A CONTAMINATED AREA

031-503-3010(SL2)

SUPERVISE EMPLOYMENT OF NUCLEAR, BIOLOGICAL, OR CHEMICAL MARKERS

805C-PAD-2060(SL2)

Report Casualties

Employ Accident Prevention Measures and Risk Mgt Process

Enlisted MOS: COM Skill Level: 3

Individual Task(s)

850-001-3001(SL3) Control Mission Safety Hazard

Enlisted MOS: COM Skill Level: 4

Individual Task(s)

850-001-4001(SL4) Integrate Risk Mgt Into Platoon

03-3-C209.34-0001React to Smoke Operations

Enlisted MOS: COM Skill Level: 1

Individual Task(s)

071-326-0503(SL1) Move Over, Through, or Around Obstacles (Except Minefields) 071-326-0510(SL1) React to Indirect Fire While Dismounted

071-326-0510(SL1) React to Indirect Fire While Dismount 071-326-3002(SL1) React to Indirect Fire While Mounted

Enlisted MOS: COM Skill Level: 2

Individual Task(s)

850-001-2000(SL2) Employ Accident Prevention Measures and Risk Mgt Process

Enlisted MOS: COM Skill Level: 3

Individual Task(s)

850-001-3001(SL3) Control Mission Safety Hazard

Enlisted MOS: COM Skill Level: 4

Individual Task(s)

 $850\text{-}001\text{-}4001(SL4) \qquad \quad Integrate \ Risk \ Mgt \ Into \ Platoon$

03-3-C222.34-0001Respond to the Residual Effects of a Nuclear Attack

Individual Task(s)	
031-503-1015(SL1)	PROTECT YOURSELF FROM NBC INJURY/CONTAMINATION WITH THE
	APPROPRIATE MISSION-ORIENTED PROTECTIVE POSTURE (MOPP) GEAR
031-503-1018(SL1)	REACT TO NUCLEAR HAZARD OR ATTACK
081-831-1005(SL1)	PERFORM FIRST AID TO PREVENT OR CONTROL SHOCK
081-831-1007(SL1)	PERFORM FIRST AID FOR BURNS

Individual Task(s)	
031-503-2023(SL2)	MEASURE RADIATION DOSE RATE AND TOTAL DOSE
031-503-4002(SL2)	SUPERVISE UNIT PREPARATION FOR NBC ATTACK
031-506-1053(SL2)	REPORT NBC INFORMATION USING NBC 4 REPORT
805C-PAD-2060(SL2	Report Casualties
805C-PAD-2461(SL2	Maintain Accountability of Personnel (Status Report)
850-001-2000(SL2)	Employ Accident Prevention Measures and Risk Mgt Process

Enlisted MOS: COM Skill Level: 3

Individual Task(s)

031-503-3006 SUPERVISE RADIATION MONITORING

850-001-3001(SL3) Control Mission Safety Hazard

Enlisted MOS: COM Skill Level: 4

Individual Task(s)

031-503-4003 CONTROL UNIT RADIATION EXPOSURE

850-001-4001(SL4) Integrate Risk Mgt Into Platoon

03-3-C223.34-0001Respond to the Initial Effects of a Nuclear Attack

Enlisted MOS: COM Skill Level: 1

Individual Task(s)	
031-503-1013(SL1)	DECONTAMINATE YOURSELF AND INDIVIDUAL EQUIPMENT USING CHEMICAL DECONTAMINATING KITS
031-503-1015(SL1)	PROTECT YOURSELF FROM NBC INJURY/CONTAMINATION WITH THE APPROPRIATE MISSION-ORIENTED PROTECTIVE POSTURE (MOPP) GEAR
031-503-1018(SL1)	REACT TO NUCLEAR HAZARD OR ATTACK
081-831-1000(SL1)	EVALUATE A CASUALTY
081-831-1005(SL1)	PERFORM FIRST AID TO PREVENT OR CONTROL SHOCK
081-831-1007(SL1)	PERFORM FIRST AID FOR BURNS
081-831-1016PUT ON A	FIELD OR PRESSURE DRESSING
081-831-1017PUT ON A	TOURNIQUET
081-831-1025(SL1)	PERFORM FIRST AID FOR AN OPEN ABDOMINAL WOUND
081-831-1033(SL1)	PERFORM FIRST AID FOR AN OPEN HEAD WOUND
081-831-1034(SL1)	PERFORM FIRST AID FOR A SUSPECTED FRACTURE
081-831-1042(SL1)	PERFORM MOUTH-TO-MOUTH RESUSCITATION
081-831-1046(SL1)	TRANSPORT A CASUALTY

Individual Task(s)	
031-503-1023(SL2)	PROTECT YOURSELF FROM NBC INJURY/CONTAMINATION WHEN
	CHANGING MISSION-ORIENTED PROTECTIVE POSTURE (MOPP) GEAR
031-503-2023(SL2)	MEASURE RADIATION DOSE RATE AND TOTAL DOSE
031-503-3005(SL2)	SUBMIT NBC 1 REPORT
031-503-3008(SL2)	IMPLEMENT MISSION-ORIENTED PROTECTIVE POSTURE
031-503-3010(SL2)	SUPERVISE EMPLOYMENT OF NUCLEAR, BIOLOGICAL, OR CHEMICAL
	MARKERS
031-503-4002(SL2)	SUPERVISE UNIT PREPARATION FOR NBC ATTACK
081-831-0101(SL2)	REQUEST MEDICAL EVACUATION
081-831-1054(SL2)	EVACUATE CASUALTIES
091-CLT-4029(SL2)	Supervise Preventive Maintenance Checks and Services (PMCS)
101-92Y-0006(SL2)	Inspect equipment for accountability, cleanliness, and serviceability
805C-PAD-2060(SL2)	Report Casualties
805C-PAD-2461(SL2)	Maintain Accountability of Personnel (Status Report)
850-001-2000(SL2)	Employ Accident Prevention Measures and Risk Mgt Process

Individual Task(s)

031-503-3006 SUPERVISE RADIATION MC 850-001-3001(SL3) Control Mission Safety Hazard SUPERVISE RADIATION MONITORING

Enlisted MOS: COM Skill Level: 4

Individual Task(s)

031-503-4003 CONTROL UNIT RADIATION EXPOSURE

091-CLT-3009(SL4) Supervise Maintenance Operations Integrate Risk Mgt Into Platoon 850-001-4001(SL4)

03-3-C224.34-0001Conduct Operational Decontamination

Individual Task(s)	
031-503-1013(SL1)	DECONTAMINATE YOURSELF AND INDIVIDUAL EQUIPMENT USING CHEMICAL DECONTAMINATING KITS
031-503-1015(SL1)	PROTECT YOURSELF FROM NBC INJURY/CONTAMINATION WITH THE APPROPRIATE MISSION-ORIENTED PROTECTIVE POSTURE (MOPP) GEAR
031-503-1024 REPLACE	CANISTERS ON YOUR M40-SERIES PROTECTIVE MASK
031-503-1034DECONTA	MINATE YOUR INDIVIDUAL EQUIPMENT USING THE M295 INDIVIDUAL EQUIPMENT DECONTAMINATION KIT (IEDK)
031-503-1035(SL1)	PROTECT YOURSELF FROM CHEMICAL/BIOLOGICAL CONTAMINATION USING YOUR ASSIGNED PROTECTIVE MASK
031-503-1036(SL1)	MAINTAIN YOUR ASSIGNED PROTECTIVE MASK
031-503-1037(SL1)	DETECT CHEMICAL AGENTS USING M8 OR M9 DETECTOR PAPER
071-329-1000IDENTIFY	TOPOGRAPHIC SYMBOLS ON A MILITARY MAP
071-329-1001IDENTIFY	TERRAIN FEATURES ON A MAP
071-329-1008MEASURE	DISTANCE ON A MAP
081-831-1044(SL1)	PERFORM FIRST AID FOR NERVE AGENT INJURY
113-571-1022PERFORM	VOICE COMMUNICATIONS
113-600-2001(SL1)	Communicate Via a Tactical Telephone

113-637-2001(SL1) Communicate via a Tactical Radio

Enlisted MOS: COM Skill Level: 2

Individual Task(s)		
031-503-1023(SL2)	PROTECT YOURSELF FROM NBC INJURY/CONTAMINATION WHEN	
	CHANGING MISSION-ORIENTED PROTECTIVE POSTURE (MOPP) GEAR	
031-503-2001(SL2)	IDENTIFY CHEMICAL AGENTS USING M256-SERIES CHEMICAL AGENT	
	DETECTOR KIT	
031-503-3002(SL2)	CONDUCT UNMASKING PROCEDURES	
031-503-3008(SL2)	IMPLEMENT MISSION-ORIENTED PROTECTIVE POSTURE	
031-503-3010(SL2)	SUPERVISE EMPLOYMENT OF NUCLEAR, BIOLOGICAL, OR CHEMICAL	
	MARKERS	
031-506-1053(SL2)	REPORT NBC INFORMATION USING NBC 4 REPORT	
071-329-1004DETERMINE THE ELEVATION OF A POINT ON THE GROUND USING A MAP		
091-CLT-4029(SL2)	Supervise Preventive Maintenance Checks and Services (PMCS)	
101-92Y-0006(SL2)	Inspect equipment for accountability, cleanliness, and serviceability	
113-573-8006USE AN A	UTOMATED SIGNAL OPERATION INSTRUCTION (SOI)	
850-001-2000(SL2)	Employ Accident Prevention Measures and Risk Mgt Process	

Enlisted MOS: COM Skill Level: 3

Individual Task(s)

031-503-3006 SUPERVISE RADIATION MONITORING

031-507-3003SUPERVISE HASTY DECONTAMINATION 850-001-3001(SL3) Control Mission Safety Hazard

Enlisted MOS: COM Skill Level: 4

Individual Task(s)

091-CLT-3009(SL4) Supervise Maintenance Operations 850-001-4001(SL4) Integrate Risk Mgt Into Platoon

03-3-C225.34-0001Conduct Chemical Reconnaissance

Enlisted MOS: COM Skill Level: 1

Individual Task(s)	
031-503-1013(SL1)	DECONTAMINATE YOURSELF AND INDIVIDUAL EQUIPMENT USING
	CHEMICAL DECONTAMINATING KITS
031-503-1015(SL1)	PROTECT YOURSELF FROM NBC INJURY/CONTAMINATION WITH THE
	APPROPRIATE MISSION-ORIENTED PROTECTIVE POSTURE (MOPP) GEAR
031-503-1019(SL1)	REACT TO CHEMICAL OR BIOLOGICAL HAZARD OR ATTACK
031-503-1035(SL1)	PROTECT YOURSELF FROM CHEMICAL/BIOLOGICAL CONTAMINATION
	USING YOUR ASSIGNED PROTECTIVE MASK
031-503-1036(SL1)	MAINTAIN YOUR ASSIGNED PROTECTIVE MASK
031-503-1037(SL1)	DETECT CHEMICAL AGENTS USING M8 OR M9 DETECTOR PAPER
071-326-0503(SL1)	Move Over, Through, or Around Obstacles (Except Minefields)

Enlisted MOS: COM Skill Level: 2

Individual Task(s)

031-503-2001(SL2) IDENTIFY CHEMICAL AGENTS USING M256-SERIES CHEMICAL AGENT DETECTOR KIT 031-503-3002(SL2) CONDUCT UNMASKING PROCEDURES 031-503-2004(SL2) CONDUCT UNMASKING PROCEDURES
021 502 2004(01.2) GUDEDVIGE THE CDOGGING OF A CONTAMINATED ADEA
031-503-3004(SL2) SUPERVISE THE CROSSING OF A CONTAMINATED AREA
031-503-3008(SL2) IMPLEMENT MISSION-ORIENTED PROTECTIVE POSTURE
031-503-3010(SL2) SUPERVISE EMPLOYMENT OF NUCLEAR, BIOLOGICAL, OR CHEMICAL MARKERS
031-506-1053(SL2) REPORT NBC INFORMATION USING NBC 4 REPORT
850-001-2000(SL2) Employ Accident Prevention Measures and Risk Mgt Process

Individual Task(s)

850-001-3001(SL3) Control Mission Safety Hazard

Enlisted MOS: COM Skill Level: 4

Individual Task(s)

850-001-4001(SL4) Integrate Risk Mgt Into Platoon

03-3-C226.34-0001Cross a Chemically Contaminated Area

Enlisted MOS: COM Skill Level: 1

Individual Task(s)	
031-503-1013(SL1)	DECONTAMINATE YOURSELF AND INDIVIDUAL EQUIPMENT USING
	CHEMICAL DECONTAMINATING KITS
031-503-1015(SL1)	PROTECT YOURSELF FROM NBC INJURY/CONTAMINATION WITH THE
	APPROPRIATE MISSION-ORIENTED PROTECTIVE POSTURE (MOPP) GEAR
031-503-1019(SL1)	REACT TO CHEMICAL OR BIOLOGICAL HAZARD OR ATTACK
031-503-1035(SL1)	PROTECT YOURSELF FROM CHEMICAL/BIOLOGICAL CONTAMINATION
	USING YOUR ASSIGNED PROTECTIVE MASK
031-503-1036(SL1)	MAINTAIN YOUR ASSIGNED PROTECTIVE MASK
031-503-1037(SL1)	DETECT CHEMICAL AGENTS USING M8 OR M9 DETECTOR PAPER
071-326-0503(SL1)	Move Over, Through, or Around Obstacles (Except Minefields)
071-329-1006(SL1)	Navigate from One Point on the Ground to Another Point While Dismounted
071-329-1030(SL1)	Navigate from One Point on the Ground to Another Point While Mounted
081-831-1000(SL1)	EVALUATE A CASUALTY
081-831-1044(SL1)	PERFORM FIRST AID FOR NERVE AGENT INJURY

Individual Task(s)	
031-503-1023(SL2)	PROTECT YOURSELF FROM NBC INJURY/CONTAMINATION WHEN
	CHANGING MISSION-ORIENTED PROTECTIVE POSTURE (MOPP) GEAR
031-503-2001(SL2)	IDENTIFY CHEMICAL AGENTS USING M256-SERIES CHEMICAL AGENT
	DETECTOR KIT
031-503-3002(SL2)	CONDUCT UNMASKING PROCEDURES
031-503-3004(SL2)	SUPERVISE THE CROSSING OF A CONTAMINATED AREA
031-503-3008(SL2)	IMPLEMENT MISSION-ORIENTED PROTECTIVE POSTURE

031-503-3010(SL2) SUPERVISE EMPLOYMENT OF NUCLEAR, BIOLOGICAL, OR CHEMICAL

MARKERS

031-506-1053(SL2) REPORT NBC INFORMATION USING NBC 4 REPORT

081-831-1054(SL2) EVACUATE CASUALTIES

805C-PAD-2060(SL2 Report Casualties

850-001-2000(SL2) Employ Accident Prevention Measures and Risk Mgt Process

Enlisted MOS: COM Skill Level: 3

Individual Task(s)

031-503-3004 SUPERVISE THE CROSSING OF A CONTAMINATED AREA

850-001-3001(SL3) Control Mission Safety Hazard

Enlisted MOS: COM Skill Level: 4

Individual Task(s)

850-001-4001(SL4) Integrate Risk Mgt Into Platoon

Officer MOS: COM Skill Level: Pre-Commissioned

Individual Task(s)

04-3303.01-0034 Navigate Using a Map and Compass

05-2-C301.34-0001Camouflage Vehicles and Equipment

Enlisted MOS: COM Skill Level: 1

Individual Task(s)

052-191-1361(SL1) CAMOUFLAGE YOURSELF AND YOUR INDIVIDUAL EQUIPMENT

052-191-1362(SL1) CAMOUFLAGE EQUIPMENT

071-331-0815(SL1) Practice Noise, Light, and Litter Discipline

301-371-1050(SL1) IMPLEMENT OPERATIONS SECURITY (OPSEC) MEASURES

Enlisted MOS: COM Skill Level: 2

Individual Task(s)

850-001-2000(SL2) Employ Accident Prevention Measures and Risk Mgt Process

Enlisted MOS: COM Skill Level: 3

Individual Task(s)

850-001-3001(SL3) Control Mission Safety Hazard

Enlisted MOS: COM Skill Level: 4

Individual Task(s)

850-001-4001(SL4) Integrate Risk Mgt Into Platoon

05-3-0210.34-0001 Disable Critical Equipment/Material

Individual Task(s)

301-371-1050(SL1) IMPLEMENT OPERATIONS SECURITY (OPSEC) MEASURES 301-371-1052(SL1) PROTECT CLASSIFIED INFORMATION AND MATERIAL

Enlisted MOS: COM Skill Level: 2

Individual Task(s)

850-001-2000(SL2) Employ Accident Prevention Measures and Risk Mgt Process

Enlisted MOS: COM Skill Level: 3

Individual Task(s)

805C-PAD-3591(SL3 Protect Classified Information and Materials

850-001-3001(SL3) Control Mission Safety Hazard

Enlisted MOS: COM Skill Level: 4

Individual Task(s)

850-001-4001(SL4) Integrate Risk Mgt Into Platoon

05-3-0301.34-0001 Construct Wire Entanglements

Enlisted MOS: COM Skill Level: 2

Individual Task(s)

850-001-2000(SL2) Employ Accident Prevention Measures and Risk Mgt Process

Enlisted MOS: COM Skill Level: 3

Individual Task(s)

052-195-3066(SL3) DIRECT CONSTRUCTION OF NONEXPLOSIVE OBSTACLES

850-001-3001(SL3) Control Mission Safety Hazard

Enlisted MOS: COM Skill Level: 4

Individual Task(s)

159-200-2020(SL4) Integrate threat capabilities into mission planning.

850-001-4001(SL4) Integrate Risk Mgt Into Platoon

Officer MOS: COM Skill Level: Pre-Commissioned

Individual Task(s)

01-1940.00-1001 Supervise Construction of Obstacles

05-3-C230.34-0001Construct a Protective Obstacle

Individual Task(s)	
071-008-0007(SL1)	Engage Targets with an M16A1 or M16A2 Rifle Using an AN/PAS-13 Series Thermal Sight
071-010-0006(SL1)	Engage Targets with an M249 Machine Gun
071-315-2308(SL1)	Engage Targets with an M16A1 or M16A2 Rifle Using a Night Vision Sight AN/PVS-4
071-325-4425(SL1)	Employ an M18A1 Claymore Mine
071-326-5703(SL1)	Construct Individual Fighting Positions
071-331-0804(SL1)	Perform Surveillance Without the Aid of Electronic Devices
071-331-0852CLEAR A	A FIELD OF FIRE
071-710-0006(SL1)	Plan Use of Night Vision Devices

Individual Task(s)	
071-326-5704(SL2)	Supervise Construction of a Fighting Position
071-326-5705(SL2)	Establish an Observation Post
071-430-0002(SL2)	Conduct a Defense by a Squad
850-001-2000(SL2)	Employ Accident Prevention Measures and Risk Mgt Process

Enlisted MOS: COM Skill Level: 3

Individual Task(s)	
052-195-3066(SL3)	DIRECT CONSTRUCTION OF NONEXPLOSIVE OBSTACLES
071-410-0019(SL3)	Control Organic Fires
850-001-3001(SL3)	Control Mission Safety Hazard

Enlisted MOS: COM Skill Level: 4

Individual Task(s)	
071-430-0006(SL4)	Conduct a Defense by a Platoon
159-200-2020(SL4)	Integrate threat capabilities into mission planning
850-001-4001(SL4)	Integrate Risk Mgt Into Platoon

Officer MOS: COM Skill Level: Pre-Commissioned

Individual Task(s)	
01-1940.00-1001	Supervise Construction of Obstacles

05-5-0302.34-0001 Prepare Crew Served Weapons Fighting Positions

Enlisted MOS: COM Skill Level: 1

Individual Task(s)	
052-191-1361(SL1)	CAMOUFLAGE YOURSELF AND YOUR INDIVIDUAL EQUIPMENT
071-022-0015(SL1)	Prepare a Range Card for a Caliber .50 M2 Machine Gun
071-312-3007(SL1)	Prepare a Range Card for an M60 Machine Gun
071-312-4032(SL1)	Prepare a Range Card for an M249 Machine Gun
071-331-0852CLEAR A	FIELD OF FIRE

ARTEP 34-393-30-MTP

Individual Task(s)	
071-326-5704(SL2)	Supervise Construction of a Fighting Position
071-430-0002(SL2)	Conduct a Defense by a Squad
850-001-2000(SL2)	Employ Accident Prevention Measures and Risk Mgt Process

Enlisted MOS: COM Skill Level: 3

Individual Task(s)

850-001-3001(SL3) Control Mission Safety Hazard

Enlisted MOS: COM Skill Level: 4

Individual Task(s)
071-430-0006(SL4)
Conduct a Defense by a Platoon
159-200-2020(SL4)
Integrate threat capabilities into mission planning
850-001-4001(SL4)
Integrate Risk Mgt Into Platoon

07-2-C314.34-0001Establish Company Defensive Position

Enlisted MOS: COM Skill Level: 1

Individual Task(s)	
071-008-0007(SL1)	Engage Targets with an M16A1 or M16A2 Rifle Using an AN/PAS-13 Series Thermal Sight
071-010-0006(SL1)	Engage Targets with an M249 Machine Gun
071-022-0015(SL1)	Prepare a Range Card for a Caliber .50 M2 Machine Gun
071-100-0003(SL1)	Engage Targets with an M4 or M4A1 Carbine
071-311-2130(SL1)	Engage Targets with an M203 Grenade Launcher
071-312-3007(SL1)	Prepare a Range Card for an M60 Machine Gun
071-312-3031(SL1)	Engage Targets with an M60 Machine Gun
071-312-4032(SL1)	Prepare a Range Card for an M249 Machine Gun
071-315-2308(SL1)	Engage Targets with an M16A1 or M16A2 Rifle Using a Night Vision Sight AN/PVS-4
071-325-4407(SL1)	Employ Hand Grenades
071-325-4425(SL1)	Employ an M18A1 Claymore Mine
071-326-0510(SL1)	React to Indirect Fire While Dismounted
071-326-3002(SL1)	React to Indirect Fire While Mounted
071-326-5703(SL1)	Construct Individual Fighting Positions
071-331-0804(SL1)	Perform Surveillance Without the Aid of Electronic Devices
071-331-0815(SL1)	Practice Noise, Light, and Litter Discipline
071-710-0006(SL1)	Plan Use of Night Vision Devices
081-831-1000(SL1)	EVALUATE A CASUALTY
081-831-1005(SL1)	PERFORM FIRST AID TO PREVENT OR CONTROL SHOCK
081-831-1025(SL1)	PERFORM FIRST AID FOR AN OPEN ABDOMINAL WOUND
081-831-1026(SL1)	PERFORM FIRST AID FOR AN OPEN CHEST WOUND
081-831-1032(SL1)	PERFORM FIRST AID FOR BLEEDING OF AN EXTREMITY
081-831-1033(SL1)	PERFORM FIRST AID FOR AN OPEN HEAD WOUND
081-831-1034(SL1)	PERFORM FIRST AID FOR A SUSPECTED FRACTURE
081-831-1042(SL1)	PERFORM MOUTH-TO-MOUTH RESUSCITATION
081-831-1046(SL1)	TRANSPORT A CASUALTY

Individual Task(s)	
061-283-6003(SL2)	ADJUST INDIRECT FIRE
071-326-5704(SL2)	Supervise Construction of a Fighting Position
071-326-5705(SL2)	Establish an Observation Post
071-430-0002(SL2)	Conduct a Defense by a Squad
081-831-0101(SL2)	REQUEST MEDICAL EVACUATION
081-831-1054(SL2)	EVACUATE CASUALTIES
441-091-2000(SL2)	Defend Against Air Attack (Active)
805C-PAD-2060(SL2	Report Casualties
805C-PAD-2461(SL2	Maintain Accountability of Personnel (Status Report)
850-001-2000(SL2)	Employ Accident Prevention Measures and Risk Mgt Process

Individual Task(s)	
052-195-3066(SL3)	DIRECT CONSTRUCTION OF NONEXPLOSIVE OBSTACLES
071-410-0019(SL3)	Control Organic Fires
071-430-0003(SL3)	Consolidate a Squad Following Enemy Contact While in the Defense
071-430-0004(SL3)	Reorganize a Squad Following Enemy Contact While in the Defense
101-92Y-0002(SL3)	Plan Tactical Re-Supply Operations
441-091-3000(SL3)	Supervise the Implementation of Air Defense Measures
850-001-3001(SL3)	Control Mission Safety Hazard

Enlisted MOS: COM Skill Level: 4

Individual Task(s)	
071-326-5775(SL4)	Coordinate with an Adjacent Platoon
071-430-0006(SL4)	Conduct a Defense by a Platoon
071-430-0007(SL4)	Consolidate a Platoon Following Enemy Contact While in the Defense
071-430-0008(SL4)	Reorganize a Platoon Following Enemy Contact While in the Defense
159-200-2020(SL4)	Integrate threat capabilities into mission planning
191-379-5402(SL4)	PREPARE A PATROL DISTRIBUTION PLAN
191-380-0109(SL4)	PLAN PATROL ACTIVITIES
850-001-4001(SL4)	Integrate Risk Mgt Into Platoon

Officer MOS: COM Skill Level: Pre-Commissioned

Individual Task(s)	
01-3301.02-0011	Defend a Company Position
04-3302.01-0003	Conduct a Reconnaissance
04-3306.01-0008	Analyze Terrain

07-3-C211.34-0001Move Tactically

Individual Task(s)	
071-326-0502(SL1)	Move Under Direct Fire
071-326-0503(SL1)	Move Over, Through, or Around Obstacles (Except Minefields)
071-326-0510(SL1)	React to Indirect Fire While Dismounted

ARTEP 34-393-30-MTP

071-326-3002(SL1)	React to Indirect Fire While Mounted
071-329-1006(SL1)	Navigate from One Point on the Ground to Another Point While Dismounted
071-329-1030(SL1)	Navigate from One Point on the Ground to Another Point While Mounted

Enlisted MOS: COM Skill Level: 2

Individual Task(s)

071-326-0515 SELECT A MOVEMENT ROUTE USING A MAP

850-001-2000(SL2) Employ Accident Prevention Measures and Risk Mgt Process

Enlisted MOS: COM Skill Level: 3

Individual Task(s)

850-001-3001(SL3) Control Mission Safety Hazard

Enlisted MOS: COM Skill Level: 4

Individual Task(s)

071-326-5630 CONDUCT MOVEMENT TECHNIQUES BY A PLATOON

191-380-0109(SL4) PLAN PATROL ACTIVITIES 850-001-4001(SL4) Integrate Risk Mgt Into Platoon

Officer MOS: COM Skill Level: Pre-Commissioned

Individual Task(s)

04-3306.01-0001 Control Movement Techniques

07-3-C212.34-0001Defend Unit Position

Enlisted MOS: COM Skill Level: 1

Individual Task(s)	
071-008-0007(SL1)	Engage Targets with an M16A1 or M16A2 Rifle Using an AN/PAS-13 Series Thermal Sight
071-010-0006(SL1)	Engage Targets with an M249 Machine Gun
071-022-0015(SL1)	Prepare a Range Card for a Caliber .50 M2 Machine Gun
071-100-0003(SL1)	Engage Targets with an M4 or M4A1 Carbine
071-311-2130(SL1)	Engage Targets with an M203 Grenade Launcher
071-312-4032(SL1)	Prepare a Range Card for an M249 Machine Gun
071-313-3454(SL1)	Engage Targets with a Caliber .50 M2 Machine Gun
071-315-2308(SL1)	Engage Targets with an M16A1 or M16A2 Rifle Using a Night Vision Sight AN/PVS-4
071-325-4407(SL1)	Employ Hand Grenades
071-325-4425(SL1)	Employ an M18A1 Claymore Mine
071-326-0510(SL1)	React to Indirect Fire While Dismounted
071-326-0511(SL1)	React to Flares
071-326-3002(SL1)	React to Indirect Fire While Mounted
071-326-5703(SL1)	Construct Individual Fighting Positions
071-410-0002(SL1)	React to Direct Fire While Mounted

Individual Task(s)	
061-283-6003(SL2)	ADJUST INDIRECT FIRE
071-326-5502(SL2)	Issue a Fragmentary Order
071-326-5505(SL2)	Issue an Oral Operation Order
071-326-5704(SL2)	Supervise Construction of a Fighting Position
071-326-5705(SL2)	Establish an Observation Post
071-430-0002(SL2)	Conduct a Defense by a Squad
805C-PAD-2060(SL2	Report Casualties
850-001-2000(SL2)	Employ Accident Prevention Measures and Risk Mgt Process

Individual Task(s)	
071-430-0003(SL3)	Consolidate a Squad Following Enemy Contact While in the Defense
071-430-0004(SL3)	Reorganize a Squad Following Enemy Contact While in the Defense
850-001-3001(SL3)	Control Mission Safety Hazard

Enlisted MOS: COM Skill Level: 4

Individual Task(s)	
071-326-5775(SL4)	Coordinate with an Adjacent Platoon
071-430-0006(SL4)	Conduct a Defense by a Platoon
071-430-0007(SL4)	Consolidate a Platoon Following Enemy Contact While in the Defense
071-430-0008(SL4)	Reorganize a Platoon Following Enemy Contact While in the Defense
850-001-4001(SL4)	Integrate Risk Mgt Into Platoon

07-3-C219.34-0001Establish Unit Defense

Enlisted MOS: COM Skill Level: 1

Individual Task(s)	
052-191-1361(SL1)	CAMOUFLAGE YOURSELF AND YOUR INDIVIDUAL EQUIPMENT
052-191-1362(SL1)	CAMOUFLAGE EQUIPMENT
071-022-0015(SL1)	Prepare a Range Card for a Caliber .50 M2 Machine Gun
071-030-0002(SL1)	Prepare a Range Card for an MK19 Machine Gun
071-312-4032(SL1)	Prepare a Range Card for an M249 Machine Gun
071-325-4407(SL1)	Employ Hand Grenades
071-325-4425(SL1)	Employ an M18A1 Claymore Mine
071-326-0513(SL1)	Select Temporary Fighting Positions
071-326-5703(SL1)	Construct Individual Fighting Positions
071-331-0804(SL1)	Perform Surveillance Without the Aid of Electronic Devices
071-710-0006(SL1)	Plan Use of Night Vision Devices
113-600-2001(SL1)	Communicate Via a Tactical Telephone

Individual Task(s)	
061-283-6003(SL2)	ADJUST INDIRECT FIRE
071-326-5704(SL2)	Supervise Construction of a Fighting Position
071-326-5705(SL2)	Establish an Observation Post
071-430-0002(SL2)	Conduct a Defense by a Squad

850-001-2000(SL2) Employ Accident Prevention Measures and Risk Mgt Process

Enlisted MOS: COM Skill Level: 3

DIRECT CONSTRUCTION OF NONEXPLOSIVE OBSTACLES
Conduct an Area Reconnaissance by a Platoon
Control Mission Safety Hazard

Enlisted MOS: COM Skill Level: 4

Individual Task(s)	
071-326-5775(SL4)	Coordinate with an Adjacent Platoon
071-430-0006(SL4)	Conduct a Defense by a Platoon
159-200-2020(SL4)	Integrate threat capabilities into mission planning
191-380-0109(SL4)	PLAN PATROL ACTIVITIES
850-001-4001(SL4)	Integrate Risk Mgt Into Platoon

07-3-C227.34-0001Perform a Tactical Road March

Enlisted MOS: COM Skill Level: 1

Individual Task(s)	
071-326-0510(SL1)	React to Indirect Fire While Dismounted
071-326-3002(SL1)	React to Indirect Fire While Mounted
071-329-1006(SL1)	Navigate from One Point on the Ground to Another Point While Dismounted
071-329-1030(SL1)	Navigate from One Point on the Ground to Another Point While Mounted
113-637-2001(SL1)	Communicate via a Tactical Radio
551-88M-0005(SL1)	Operate a Vehicle in a Convoy

Enlisted MOS: COM Skill Level: 2

Individual Task(s)	
071-326-0608(SL2)	Use Visual Signaling Techniques
071-329-1019(SL2)	Use a Map Overlay
191-379-4407(SL2)	PLAN CONVOY SECURITY OPERATIONS
850-001-2000(SL2)	Employ Accident Prevention Measures and Risk Mgt Process

Enlisted MOS: COM Skill Level: 3

Individual Task(s)	
071-326-3013(SL3)	CONDUCT A TACTICAL ROAD MARCH
071-326-5805(SL3)	Conduct a Route Reconnaissance Mission
551-88M-0001(SL3)	Lead a Convoy Serial/March Unit
850-001-3001(SL3)	Control Mission Safety Hazard

Individual Task(s)	
850-001-4001(SL4)	Integrate Risk Mgt Into Platoon

07-3-C228.34-0001Occupy Assembly Area

Enlisted MOS: COM Skill Level: 1

Individual Task(s)	
052-191-1361(SL1)	CAMOUFLAGE YOURSELF AND YOUR INDIVIDUAL EQUIPMENT
052-191-1362(SL1)	CAMOUFLAGE EQUIPMENT
052-192-1135(SL1)	LOCATE MINES BY PROBING
071-022-0015(SL1)	Prepare a Range Card for a Caliber .50 M2 Machine Gun
071-030-0002(SL1)	Prepare a Range Card for an MK19 Machine Gun
071-312-4032(SL1)	Prepare a Range Card for an M249 Machine Gun
071-326-0503(SL1)	Move Over, Through, or Around Obstacles (Except Minefields)
071-326-0513(SL1)	Select Temporary Fighting Positions
071-326-5703(SL1)	Construct Individual Fighting Positions
071-329-1006(SL1)	Navigate from One Point on the Ground to Another Point While Dismounted
071-329-1030(SL1)	Navigate from One Point on the Ground to Another Point While Mounted
071-331-0815(SL1)	Practice Noise, Light, and Litter Discipline
071-710-0006(SL1)	Plan Use of Night Vision Devices
113-600-2001(SL1)	Communicate Via a Tactical Telephone
113-637-2001(SL1)	Communicate via a Tactical Radio

Enlisted MOS: COM Skill Level: 2

Individual Task(s)	
031-503-3008(SL2)	IMPLEMENT MISSION-ORIENTED PROTECTIVE POSTURE
071-326-5704(SL2)	Supervise Construction of a Fighting Position
071-326-5705(SL2)	Establish an Observation Post
071-430-0002(SL2)	Conduct a Defense by a Squad
805C-PAD-2461(SL2	Maintain Accountability of Personnel (Status Report)
850-001-2000(SL2)	Employ Accident Prevention Measures and Risk Mgt Process

Enlisted MOS: COM Skill Level: 3

Individual Task(s)

071-410-0012(SL3) Conduct Occupation of an Assembly Area

850-001-3001(SL3) Control Mission Safety Hazard

Enlisted MOS: COM Skill Level: 4

Individual Task(s)	
071-326-5775(SL4)	Coordinate with an Adjacent Platoon
071-430-0006(SL4)	Conduct a Defense by a Platoon
850-001-4001(SL4)	Integrate Risk Mgt Into Platoon

07-3-C229.34-0001Perform Passage of Lines

Enlisted MOS: COM Skill Level: 1

Individual Task(s)

071-329-1006(SL1) Navigate from One Point on the Ground to Another Point While Dismounted

071-329-1030(SL1)	Navigate from One Point on the Ground to Another Point While Mounted
113-637-2001(SL1)	Communicate via a Tactical Radio
301-371-1000(SL1)	REPORT INTELLIGENCE INFORMATION
301-371-1052(SL1)	PROTECT CLASSIFIED INFORMATION AND MATERIAL

Individual Task(s)	
071-326-5502(SL2)	Issue a Fragmentary Order
071-326-5505(SL2)	Issue an Oral Operation Order
551-88N-0002(SL2)	Prepare for Unit Movement
850-001-2000(SL2)	Employ Accident Prevention Measures and Risk Mgt Process

Enlisted MOS: COM Skill Level: 3

Individual Task(s)	
071-326-3013(SL3)	CONDUCT A TACTICAL ROAD MARCH
071-326-5805(SL3)	Conduct a Route Reconnaissance Mission
551-88N-0004(SL3)	Coordinate Unit Movement
850-001-3001(SL3)	Control Mission Safety Hazard

Enlisted MOS: COM Skill Level: 4

Individual Task(s)	
071-326-5775(SL4)	Coordinate with an Adjacent Platoon
551-88N-0003(SL4)	Plan Unit Move
850-001-4001(SL4)	Integrate Risk Mgt Into Platoon

07-5-1107.34-0001 Move Tactically (Dismounted)

Individual Task(s)	
031-503-1013(SL1)	DECONTAMINATE YOURSELF AND INDIVIDUAL EQUIPMENT USING CHEMICAL DECONTAMINATING KITS
031-503-1015(SL1)	PROTECT YOURSELF FROM NBC INJURY/CONTAMINATION WITH THE APPROPRIATE MISSION-ORIENTED PROTECTIVE POSTURE (MOPP) GEAR
031-503-1018(SL1)	REACT TO NUCLEAR HAZARD OR ATTACK
031-503-1019(SL1)	REACT TO CHEMICAL OR BIOLOGICAL HAZARD OR ATTACK
031-503-1037(SL1)	DETECT CHEMICAL AGENTS USING M8 OR M9 DETECTOR PAPER
052-191-1361(SL1)	CAMOUFLAGE YOURSELF AND YOUR INDIVIDUAL EQUIPMENT
071-008-0007(SL1)	Engage Targets with an M16A1 or M16A2 Rifle Using an AN/PAS-13 Series Thermal Sight
071-010-0006(SL1)	Engage Targets with an M249 Machine Gun
071-100-0003(SL1)	Engage Targets with an M4 or M4A1 Carbine
071-311-2130(SL1)	Engage Targets with an M203 Grenade Launcher
071-315-2308(SL1)	Engage Targets with an M16A1 or M16A2 Rifle Using a Night Vision Sight AN/PVS-4
071-325-4407(SL1)	Employ Hand Grenades
071-326-0502(SL1)	Move Under Direct Fire
071-326-0503(SL1)	Move Over, Through, or Around Obstacles (Except Minefields)
071-326-0510(SL1)	React to Indirect Fire While Dismounted
071-326-0511(SL1)	React to Flares

071-329-1006(SL1)	Navigate from One Point on the Ground to Another Point While Dismounted
071-710-0006(SL1)	Plan Use of Night Vision Devices
081-831-1000(SL1)	EVALUATE A CASUALTY
081-831-1003(SL1)	PERFORM FIRST AID TO CLEAR AN OBJECT STUCK IN THE THROAT OF A CONSCIOUS CASUALTY
081-831-1005(SL1)	PERFORM FIRST AID TO PREVENT OR CONTROL SHOCK
081-831-1007(SL1)	PERFORM FIRST AID FOR BURNS
081-831-1008(SL1)	PERFORM FIRST AID FOR HEAT INJURIES
081-831-1025(SL1)	PERFORM FIRST AID FOR AN OPEN ABDOMINAL WOUND
081-831-1026(SL1)	PERFORM FIRST AID FOR AN OPEN CHEST WOUND
081-831-1032(SL1)	PERFORM FIRST AID FOR BLEEDING OF AN EXTREMITY
081-831-1033(SL1)	PERFORM FIRST AID FOR AN OPEN HEAD WOUND
081-831-1034(SL1)	PERFORM FIRST AID FOR A SUSPECTED FRACTURE
081-831-1042(SL1)	PERFORM MOUTH-TO-MOUTH RESUSCITATION
081-831-1044(SL1)	PERFORM FIRST AID FOR NERVE AGENT INJURY
081-831-1045(SL1)	PERFORM FIRST AID FOR COLD INJURIES
081-831-1046(SL1)	TRANSPORT A CASUALTY
113-637-2001(SL1)	Communicate via a Tactical Radio

Individual Task(s)		
031-503-2001(SL2)	IDENTIFY CHEMICAL AGENTS USING M256-SERIES CHEMICAL AGENT DETECTOR KIT	
031-503-3002(SL2)	CONDUCT UNMASKING PROCEDURES	
031-503-3004(SL2)	SUPERVISE THE CROSSING OF A CONTAMINATED AREA	
031-503-3005(SL2)	SUBMIT NBC 1 REPORT	
031-503-3008(SL2)	IMPLEMENT MISSION-ORIENTED PROTECTIVE POSTURE	
031-503-3010(SL2)	SUPERVISE EMPLOYMENT OF NUCLEAR, BIOLOGICAL, OR CHEMICAL MARKERS	
031-506-1053(SL2)	REPORT NBC INFORMATION USING NBC 4 REPORT	
061-283-6003(SL2)	ADJUST INDIRECT FIRE	
071-326-0608(SL2)	Use Visual Signaling Techniques	
071-326-5502(SL2)	Issue a Fragmentary Order	
071-329-1019(SL2)	Use a Map Overlay	
081-831-0101(SL2)	REQUEST MEDICAL EVACUATION	
081-831-1054(SL2)	EVACUATE CASUALTIES	
441-091-2000(SL2)	Defend Against Air Attack (Active)	
805C-PAD-2060(SL2)	Report Casualties	
850-001-2000(SL2)	Employ Accident Prevention Measures and Risk Mgt Process	

Enlisted MOS: COM Skill Level: 3

Individual Task(s)	
071-326-5805(SL3)	Conduct a Route Reconnaissance Mission
071-410-0019(SL3)	Control Organic Fires
441-091-3000(SL3)	Supervise the Implementation of Air Defense Measures
850-001-3001(SL3)	Control Mission Safety Hazard

Enlisted MOS: COM Skill Level: 4

Individual Task(s)

191-380-0109(SL4) PLAN PATROL ACTIVITIES

850-001-4001(SL4) Integrate Risk Mgt Into Platoon

07-5-1108.34-0001 Cross Danger Area

Enlisted MOS: COM Skill Level: 1

Individual Task(s)	
031-503-1015(SL1)	PROTECT YOURSELF FROM NBC INJURY/CONTAMINATION WITH THE
	APPROPRIATE MISSION-ORIENTED PROTECTIVE POSTURE (MOPP) GEAR
031-503-1018(SL1)	REACT TO NUCLEAR HAZARD OR ATTACK
031-503-1019(SL1)	REACT TO CHEMICAL OR BIOLOGICAL HAZARD OR ATTACK
031-503-1037(SL1)	DETECT CHEMICAL AGENTS USING M8 OR M9 DETECTOR PAPER
052-191-1361(SL1)	CAMOUFLAGE YOURSELF AND YOUR INDIVIDUAL EQUIPMENT
071-008-0007(SL1)	Engage Targets with an M16A1 or M16A2 Rifle Using an AN/PAS-13 Series Thermal Sight
071-010-0006(SL1)	Engage Targets with an M249 Machine Gun
071-100-0003(SL1)	Engage Targets with an M4 or M4A1 Carbine
071-311-2130(SL1)	Engage Targets with an M203 Grenade Launcher
071-315-2308(SL1)	Engage Targets with an M16A1 or M16A2 Rifle Using a Night Vision Sight AN/PVS-4
071-325-4407(SL1)	Employ Hand Grenades
071-326-0502(SL1)	Move Under Direct Fire
071-326-0503(SL1)	Move Over, Through, or Around Obstacles (Except Minefields)
071-326-0510(SL1)	React to Indirect Fire While Dismounted
071-326-0511(SL1)	React to Flares
071-326-0513(SL1)	Select Temporary Fighting Positions
071-329-1006(SL1)	Navigate from One Point on the Ground to Another Point While Dismounted
071-331-0804(SL1)	Perform Surveillance Without the Aid of Electronic Devices
071-710-0006(SL1)	Plan Use of Night Vision Devices
081-831-1000(SL1)	EVALUATE A CASUALTY
081-831-1003(SL1)	PERFORM FIRST AID TO CLEAR AN OBJECT STUCK IN THE THROAT OF A CONSCIOUS CASUALTY
081-831-1005(SL1)	PERFORM FIRST AID TO PREVENT OR CONTROL SHOCK
081-831-1007(SL1)	PERFORM FIRST AID FOR BURNS
081-831-1008(SL1)	PERFORM FIRST AID FOR HEAT INJURIES
081-831-1025(SL1)	PERFORM FIRST AID FOR AN OPEN ABDOMINAL WOUND
081-831-1026(SL1)	PERFORM FIRST AID FOR AN OPEN CHEST WOUND
081-831-1032(SL1)	PERFORM FIRST AID FOR BLEEDING OF AN EXTREMITY
081-831-1033(SL1)	PERFORM FIRST AID FOR AN OPEN HEAD WOUND
081-831-1034(SL1)	PERFORM FIRST AID FOR A SUSPECTED FRACTURE
081-831-1042(SL1)	PERFORM MOUTH-TO-MOUTH RESUSCITATION
081-831-1044(SL1)	PERFORM FIRST AID FOR NERVE AGENT INJURY
081-831-1045(SL1)	PERFORM FIRST AID FOR COLD INJURIES
081-831-1046(SL1)	TRANSPORT A CASUALTY
113-637-2001(SL1)	Communicate via a Tactical Radio

Individual Task(s)	
031-503-3004(SL2)	SUPERVISE THE CROSSING OF A CONTAMINATED AREA
031-503-3008(SL2)	IMPLEMENT MISSION-ORIENTED PROTECTIVE POSTURE
031-506-1053(SL2)	REPORT NBC INFORMATION USING NBC 4 REPORT
061-283-6003(SL2)	ADJUST INDIRECT FIRE

071-326-0608(SL2)	Use Visual Signaling Techniques
071-326-5705(SL2)	Establish an Observation Post
071-329-1019(SL2)	Use a Map Overlay
081-831-1054(SL2)	EVACUATE CASUALTIES
181-105-2002(SL2)	Conduct Combat Operations According to the Law of War
805C-PAD-2060(SL2	Report Casualties
805C-PAD-2461(SL2	Maintain Accountability of Personnel (Status Report)
850-001-2000(SL2)	Employ Accident Prevention Measures and Risk Mgt Process

Individual	Task(s)
------------	--------	---

071-410-0019(SL3) Control Organic Fires

850-001-3001(SL3) Control Mission Safety Hazard

Enlisted MOS: COM Skill Level: 4

Ind	liv	idual	Task	(0)
HILL	LIV.	iuuai	ı ıası	101

191-380-0109(SL4) PLAN PATROL ACTIVITIES 850-001-4001(SL4) Integrate Risk Mgt Into Platoon

07-5-1109.34-0001 Cross Water Obstacle

Enlisted MOS: COM Skill Level: 1

Individual Task(s)	
071-326-0502(SL1)	Move Under Direct Fire
071-326-0503(SL1)	Move Over, Through, or Around Obstacles (Except Minefields)
071-326-0510(SL1)	React to Indirect Fire While Dismounted
071-326-0511(SL1)	React to Flares
071-329-1006(SL1)	Navigate from One Point on the Ground to Another Point While Dismounted
071-331-0804(SL1)	Perform Surveillance Without the Aid of Electronic Devices
071-710-0006(SL1)	Plan Use of Night Vision Devices
081-831-1046(SL1)	TRANSPORT A CASUALTY
113-637-2001(SL1)	Communicate via a Tactical Radio
113-637-2001(SL1)	Communicate via a Tactical Radio

Enlisted MOS: COM Skill Level: 2

Individual Task(s)	
031-503-3004(SL2)	SUPERVISE THE CROSSING OF A CONTAMINATED AREA
071-326-0608(SL2)	Use Visual Signaling Techniques
071-326-5705(SL2)	Establish an Observation Post
071-329-1019(SL2)	Use a Map Overlay
081-831-1054(SL2)	EVACUATE CASUALTIES
181-105-2002(SL2)	Conduct Combat Operations According to the Law of War
805C-PAD-2461(SL2	Maintain Accountability of Personnel (Status Report)
850-001-2000(SL2)	Employ Accident Prevention Measures and Risk Mgt Process

Enlisted MOS: COM Skill Level: 3

Individual Task(s)

850-001-3001(SL3) Control Mission Safety Hazard

Enlisted MOS: COM Skill Level: 4

Individual Task(s)

191-380-0109(SL4) PLAN PATROL ACTIVITIES 850-001-4001(SL4) Integrate Risk Mgt Into Platoon

07-5-1111.34-0001 Establish Surveillance Site (Dismounted)

Enlisted MOS: COM Skill Level: 1

Individual Task(s)	
031-503-1015(SL1)	PROTECT YOURSELF FROM NBC INJURY/CONTAMINATION WITH THE
	APPROPRIATE MISSION-ORIENTED PROTECTIVE POSTURE (MOPP) GEAR
052-191-1361(SL1)	CAMOUFLAGE YOURSELF AND YOUR INDIVIDUAL EQUIPMENT
071-325-4425(SL1)	Employ an M18A1 Claymore Mine
071-326-0510(SL1)	React to Indirect Fire While Dismounted
071-326-0513(SL1)	Select Temporary Fighting Positions
071-329-1006(SL1)	Navigate from One Point on the Ground to Another Point While Dismounted
071-331-0804(SL1)	Perform Surveillance Without the Aid of Electronic Devices
071-331-0815(SL1)	Practice Noise, Light, and Litter Discipline
071-710-0006(SL1)	Plan Use of Night Vision Devices

Enlisted MOS: COM Skill Level: 2

Individual Task(s) 031-503-1023(SL2)	PROTECT YOURSELF FROM NBC INJURY/CONTAMINATION WHEN CHANGING MISSION-ORIENTED PROTECTIVE POSTURE (MOPP) GEAR
071-326-5705(SL2)	Establish an Observation Post
181-105-2002(SL2)	Conduct Combat Operations According to the Law of War
850-001-2000(SL2)	Employ Accident Prevention Measures and Risk Mgt Process

Enlisted MOS: COM Skill Level: 3

Individual Task(s)

071-326-5805(SL3) Conduct a Route Reconnaissance Mission

850-001-3001(SL3) Control Mission Safety Hazard

Enlisted MOS: COM Skill Level: 4

Individual Task(s)

191-380-0109(SL4) PLAN PATROL ACTIVITIES 850-001-4001(SL4) Integrate Risk Mgt Into Platoon

08-2-0003.34-0001 Treat Casualties

Enlisted MOS: COM Skill Level: 1

Individual Task(s)

081-831-1000(SL1)	EVALUATE A CASUALTY
081-831-1003(SL1)	PERFORM FIRST AID TO CLEAR AN OBJECT STUCK IN THE THROAT OF A
	CONSCIOUS CASUALTY
081-831-1005(SL1)	PERFORM FIRST AID TO PREVENT OR CONTROL SHOCK
081-831-1007(SL1)	PERFORM FIRST AID FOR BURNS
081-831-1008(SL1)	PERFORM FIRST AID FOR HEAT INJURIES
081-831-1025(SL1)	PERFORM FIRST AID FOR AN OPEN ABDOMINAL WOUND
081-831-1026(SL1)	PERFORM FIRST AID FOR AN OPEN CHEST WOUND
081-831-1032(SL1)	PERFORM FIRST AID FOR BLEEDING OF AN EXTREMITY
081-831-1033(SL1)	PERFORM FIRST AID FOR AN OPEN HEAD WOUND
081-831-1034(SL1)	PERFORM FIRST AID FOR A SUSPECTED FRACTURE
081-831-1042(SL1)	PERFORM MOUTH-TO-MOUTH RESUSCITATION
081-831-1044(SL1)	PERFORM FIRST AID FOR NERVE AGENT INJURY
081-831-1045(SL1)	PERFORM FIRST AID FOR COLD INJURIES
081-831-1046(SL1)	TRANSPORT A CASUALTY

081-831-0101(SL2) REQUEST MEDICAL EVACUATION

081-831-1054(SL2) EVACUATE CASUALTIES

805C-PAD-2060(SL2 Report Casualties

850-001-2000(SL2) Employ Accident Prevention Measures and Risk Mgt Process

Enlisted MOS: COM Skill Level: 3

Individual Task(s)

850-001-3001(SL3) Control Mission Safety Hazard

Enlisted MOS: COM Skill Level: 4

Individual Task(s)

850-001-4001(SL4) Integrate Risk Mgt Into Platoon

08-2-C316.34-0001Transport Casualties

Enlisted MOS: COM Skill Level: 1

Individual Task(s)	
031-503-1015(SL1) PROTECT YOURSELF FROM NBC INJURY/CONTAMI APPROPRIATE MISSION-ORIENTED PROTECTIVE PO	
031-503-1035(SL1) PROTECT YOURSELF FROM CHEMICAL/BIOLOGICA USING YOUR ASSIGNED PROTECTIVE MASK	L CONTAMINATION
081-831-1000(SL1) EVALUATE A CASUALTY	
081-831-1046(SL1) TRANSPORT A CASUALTY	

Individual Task(s)	
031-503-1023(SL2)	PROTECT YOURSELF FROM NBC INJURY/CONTAMINATION WHEN
	CHANGING MISSION-ORIENTED PROTECTIVE POSTURE (MOPP) GEAR
031-503-3008(SL2)	IMPLEMENT MISSION-ORIENTED PROTECTIVE POSTURE

ARTEP 34-393-30-MTP

081-831-0101(SL2)	REQUEST MEDICAL EVACUATION
081-831-1054(SL2)	EVACUATE CASUALTIES
191-376-4102(SL2)	Escort EPW/CI to Rear Areas
441-091-2000(SL2)	Defend Against Air Attack (Active)
805C-PAD-2060(SL2	Report Casualties
850-001-2000(SL2)	Employ Accident Prevention Measures and Risk Mgt Process

Enlisted MOS: COM Skill Level: 3

Individual Task(s)

441-091-3000(SL3) Supervise the Implementation of Air Defense Measures

850-001-3001(SL3) Control Mission Safety Hazard

Enlisted MOS: COM Skill Level: 4

Individual Task(s)

850-001-4001(SL4) Integrate Risk Mgt Into Platoon

08-2-R303.34-0001Conduct Battlefield Stress Reduction and Prevention Procedures

Enlisted MOS: COM Skill Level: 2

Individual Task(s)	
071-326-5502(SL2)	Issue a Fragmentary Order
071-326-5503(SL2)	Issue a Warning Order
071-326-5505(SL2)	Issue an Oral Operation Order

850-001-2000(SL2) Employ Accident Prevention Measures and Risk Mgt Process

Enlisted MOS: COM Skill Level: 3

Individual Task(s)

850-001-3001(SL3) Control Mission Safety Hazard

Enlisted MOS: COM Skill Level: 4

Individual Task(s)

805C-PAD-4595(SL4 Supervise Cross-leveling of Personnel 850-001-4001(SL4) Integrate Risk Mgt Into Platoon

Officer MOS: COM Skill Level: Pre-Commissioned

Individual Task(s)

S3-9001.18-0001 Manage Organizational Stress S3-9001.18-0002 Minimize Combat Stress

08-2-R315.34-0001Perform Field Sanitation Functions

Enlisted MOS: COM Skill Level: 1

081-831-1008(SL1)	PERFORM FIRST AID FOR HEAT INJURIES
081-831-1045(SL1)	PERFORM FIRST AID FOR COLD INJURIES
081-831-1053(SL1)	PRACTICE INDIVIDUAL PREVENTIVE MEDICINE COUNTERMEASURES

Individual Task(s)

081-831-9000(SL2) IMPLEMENT PREVENTIVE MEDICINE MEASURES (PMM) 850-001-2000(SL2) Employ Accident Prevention Measures and Risk Mgt Process

Enlisted MOS: COM Skill Level: 3

Individual Task(s)

850-001-3001(SL3) Control Mission Safety Hazard

Enlisted MOS: COM Skill Level: 4

Individual Task(s)	
081-831-0102	SUPERVISE UNIT PREVENTIVE MEDICINE AND FIELD SANITATION PROCEDURES
081-831-1047(SL4)	SUPERVISE THE IMPLEMENTATION OF PREVENTIVE MEDICINE POLICIES
081-831-1055(SL4)	ENSURE UNIT COMBAT LIFESAVER REQUIREMENTS ARE MET
850-001-4001(SL4)	Integrate Risk Mgt Into Platoon

Officer MOS: COM Skill Level: Pre-Commissioned

Individual Task(s)	
03-8310.00-3021	Protect Yourself Against Biting Insects
03-8310.00-3022	Protect Yourself Against Diarrhea and Dysentery
03-8310.00-3023	Practice Personal Hygiene to Maintain Fitness
04-3304.01-0002	Conduct Inspection
04-8310.00-3017	Protect Yourself Against Cold
04-8310.00-3018	Give First Aid for Frostbite
04-8310.00-3019	Protect Yourself Against Heat
04-8310.00-3020	Give First Aid for Heat Injuries

10-2-C318.34-0001Perform Unit Graves Registration (GRREG) Operations

Enlisted MOS: COM Skill Level: 1

Individual Task(s)	
071-329-1006(SL1)	Navigate from One Point on the Ground to Another Point While Dismounted
071-329-1030(SL1)	Navigate from One Point on the Ground to Another Point While Mounted
101-515-1997(SL1)	Inter Isolated Remains (after receiving authorization)
101-515-1998(SL1)	Evacuate Isolated Remains
101-515-1999(SL1)	Recover Isolated Remains

Enlisted MOS: COM Skill Level: 2

Individual Task(s)

071-329-1019(SL2) Use a Map Overlay

ARTEP 34-393-30-MTP

091-CLT-4029(SL2) Supervise Preventive Maintenance Checks and Services (PMCS) 850-001-2000(SL2) Employ Accident Prevention Measures and Risk Mgt Process

Enlisted MOS: COM Skill Level: 3

Individual Task(s)

850-001-3001(SL3) Control Mission Safety Hazard

Enlisted MOS: COM Skill Level: 4

Individual Task(s)

850-001-4001(SL4) Integrate Risk Mgt Into Platoon

10-2-C319.34-0001Receive Airdrop Resupply

Enlisted MOS: COM Skill Level: 1

Individual Task(s)

113-637-2001(SL1) Communicate via a Tactical Radio

Enlisted MOS: COM Skill Level: 2

Individual Task(s)

850-001-2000(SL2) Employ Accident Prevention Measures and Risk Mgt Process

Enlisted MOS: COM Skill Level: 3

Individual Task(s)

101-92Y-0002(SL3) Plan Tactical Re-Supply Operations 850-001-3001(SL3) Control Mission Safety Hazard

Enlisted MOS: COM Skill Level: 4

Individual Task(s)

101-92Y-0001(SL4) Supervise Supply Activities

151-357-0001(SL4) Supervise CSS Functions During Platoon Operations

850-001-4001(SL4) Integrate Risk Mgt Into Platoon

10-2-C320.34-0001Provide Company Supply Support

Enlisted MOS: COM Skill Level: 2

Individual Task(s)

101-92Y-0003(SL2) Enforce Compliance with Supply Discipline Procedures

101-92Y-0004(SL2) Enforce Property Accountability Policies

101-92Y-0005(SL2) Enforce Compliance with Property Accountability Policies
850-001-2000(SL2) Employ Accident Prevention Measures and Risk Mgt Process

101-92Y-0002(SL3) Plan Tactical Re-Supply Operations 850-001-3001(SL3) Control Mission Safety Hazard

Enlisted MOS: COM Skill Level: 4

Individual Task(s)

101-92Y-0001(SL4) Supervise Supply Activities

151-357-0001(SL4) Supervise CSS Functions During Platoon Operations

850-001-4001(SL4) Integrate Risk Mgt Into Platoon

Officer MOS: COM Skill Level: Pre-Commissioned

Individual Task(s)	
03-5101.00-0281	Direct the Preparation and Maintenance of Unit Supply Records
03-5101.00-0282	Direct the Storage of Unit Supplies, Weapons, Equipment, and Ammunition
03-5101.00-0284	Inspect Unit Supply Records
S3-5101.00-0225	Discuss Command Supply Discipline Program
S3-5101.00-0269	The US Army Supply System

11-2-C302.34-0001Establish and Operate a Single Channel Voice Radio Net with Single Channel Ground and Airborne Radio System (SINCGARS) System Implementation Program (SIP)

Enlisted MOS: 31C Skill Level: 1

Individual Task(s)

113-573-4003ENCODE AND DECODE MESSAGE USING KTC 600(*) TACTICAL OPERATIONS CODE

11-3-1102.34-0001 Install/Operate/Maintain a Single Channel Ground and Airborne Radio System (SINCGARS) Frequency Hopping (FH) Net

Enlisted MOS: COM Skill Level: 1

Individual Task(s)

113-571-1022PERFORM VOICE COMMUNICATIONS 113-637-2001(SL1) Communicate via a Tactical Radio

Enlisted MOS: COM Skill Level: 2

Individual Task(s)

113-573-8006 USE AN AUTOMATED SIGNAL OPERATION INSTRUCTION (SOI)

850-001-2000(SL2) Employ Accident Prevention Measures and Risk Mgt Process

Enlisted MOS: COM Skill Level: 3

Individual Task(s)

850-001-3001(SL3) Control Mission Safety Hazard

850-001-4001(SL4) Integrate Risk Mgt Into Platoon

Officer MOS: COM Skill Level: Pre-Commissioned

Individual Task(s)

01-5700.01-0001 Communicate on a Tactical Radio

01-5700.01-0002 Determine Call Signs, Frequencies, and Item Numbers 01-5700.01-0003 Employ a Numeral Cipher Authentication System 01-5767.02-0001 Conduct Electronic Counter-Counter Measures

11-3-C302.34-0001Establish and Operate a Single Channel Voice Radio Net

Enlisted MOS: 96R Skill Level: 1

Individual Task(s)

113-573-4003ENCODE AND DECODE MESSAGE USING KTC 600(*) TACTICAL OPERATIONS CODE 113-573-4006USE THE KTC 1400(*) NUMERAL CIPHER/AUTHENTICATION SYSTEM

Enlisted MOS: COM Skill Level: 1

Individual Task(s)

113-637-2001(SL1) Communicate via a Tactical Radio

Enlisted MOS: COM Skill Level: 2

Individual Task(s)

113-573-8006 USE AN AUTOMATED SIGNAL OPERATION INSTRUCTION (SOI)

850-001-2000(SL2) Employ Accident Prevention Measures and Risk Mgt Process

Enlisted MOS: COM Skill Level: 3

Individual Task(s)

850-001-3001(SL3) Control Mission Safety Hazard

Enlisted MOS: COM Skill Level: 4

Individual Task(s)

850-001-4001(SL4) Integrate Risk Mgt Into Platoon

Officer MOS: COM Skill Level: Pre-Commissioned

Individual Task(s)

01-5700.01-0001 Communicate on a Tactical Radio

01-5700.01-0002 Determine Call Signs, Frequencies, and Item Numbers 01-5700.01-0003 Employ a Numeral Cipher Authentication System

11-5-0102.34-0001 Install/Operate/Maintain a Single Channel Voice Radio Station (FM)

Enlisted MOS: 96R Skill Level: 1

113-573-4003ENCODE AND DECODE MESSAGE USING KTC 600(*) TACTICAL OPERATIONS CODE 113-573-4006USE THE KTC 1400(*) NUMERAL CIPHER/AUTHENTICATION SYSTEM

Enlisted MOS: COM Skill Level: 1

Individual Task(s)

113-637-2001(SL1) Communicate via a Tactical Radio

Enlisted MOS: COM Skill Level: 2

 $Individual \; Task(s) \\$

113-573-8006 USE AN AUTOMATED SIGNAL OPERATION INSTRUCTION (SOI)

850-001-2000(SL2) Employ Accident Prevention Measures and Risk Mgt Process

Enlisted MOS: COM Skill Level: 3

Individual Task(s)

850-001-3001(SL3) Control Mission Safety Hazard

Enlisted MOS: COM Skill Level: 4

Individual Task(s)

850-001-4001(SL4) Integrate Risk Mgt Into Platoon

Officer MOS: COM Skill Level: Pre-Commissioned

Individual Task(s)

01-5700.01-0001 Communicate on a Tactical Radio

01-5700.01-0002 Determine Call Signs, Frequencies, and Item Numbers 01-5700.01-0003 Employ a Numeral Cipher Authentication System

11-5-0104.34-0001 Install/Operate/Maintain Frequency Modulated Radio Retransmission Station

Enlisted MOS: COM Skill Level: 1

Individual Task(s)

113-571-1022PERFORM VOICE COMMUNICATIONS 113-637-2001(SL1) Communicate via a Tactical Radio

Enlisted MOS: COM Skill Level: 2

Individual Task(s)

113-573-8006 USE AN AUTOMATED SIGNAL OPERATION INSTRUCTION (SOI)

850-001-2000(SL2) Employ Accident Prevention Measures and Risk Mgt Process

Enlisted MOS: COM Skill Level: 3

Individual Task(s)

850-001-3001(SL3) Control Mission Safety Hazard

Individual Task(s)

850-001-4001(SL4) Integrate Risk Mgt Into Platoon

11-5-0201.34-0001 Operate/Maintain/Troubleshoot Platform with Appliqué, Precision Lightweight GPS Receiver (PLGR) and SINCGARS System Improvement Program (SIP)

Enlisted MOS: COM Skill Level: 1

Individual Task(s)

071-329-1006(SL1) Navigate from One Point on the Ground to Another Point While Dismounted 071-329-1030(SL1) Navigate from One Point on the Ground to Another Point While Mounted

Enlisted MOS: COM Skill Level: 2

Individual Task(s)

091-CLT-4029(SL2) Supervise Preventive Maintenance Checks and Services (PMCS) 850-001-2000(SL2) Employ Accident Prevention Measures and Risk Mgt Process

Enlisted MOS: COM Skill Level: 3

Individual Task(s)

850-001-3001(SL3) Control Mission Safety Hazard

Enlisted MOS: COM Skill Level: 4

Individual Task(s)

850-001-4001(SL4) Integrate Risk Mgt Into Platoon

11-5-0202.34-0001 Operate/Maintain/Troubleshoot Platform with Appliqué, EPLRS, Precision Lightweight (GPS) Receiver (PLGR, and SINCGARS System Improvement Program (SIP)

Enlisted MOS: COM Skill Level: 1

Individual Task(s)

071-329-1006(SL1) Navigate from One Point on the Ground to Another Point While Dismounted 071-329-1030(SL1) Navigate from One Point on the Ground to Another Point While Mounted

Enlisted MOS: COM Skill Level: 2

 $Individual \; Task(s) \\$

091-CLT-4029(SL2) Supervise Preventive Maintenance Checks and Services (PMCS) 850-001-2000(SL2) Employ Accident Prevention Measures and Risk Mgt Process

Enlisted MOS: COM Skill Level: 3

Individual Task(s)

850-001-3001(SL3) Control Mission Safety Hazard

Individual Task(s)

850-001-4001(SL4) Integrate Risk Mgt Into Platoon

12-2-C321.34-0001Maintain Company Strength

Enlisted MOS: COM Skill Level: 2

Individual Task(s)

805C-PAD-2461(SL2 Maintain Accountability of Personnel (Status Report)

850-001-2000(SL2) Employ Accident Prevention Measures and Risk Mgt Process

Enlisted MOS: COM Skill Level: 3

Individual Task(s)

850-001-3001(SL3) Control Mission Safety Hazard

Enlisted MOS: COM Skill Level: 4

Individual Task(s)

805C-PAD-4595(SL4 Supervise Cross-leveling of Personnel 850-001-4001(SL4) Integrate Risk Mgt Into Platoon

Officer MOS: COM Skill Level: Pre-Commissioned

Individual Task(s)	
01-9001.17-0003	Build a Cohesive Unit or Organization
01-9001.19-0002	Take Charge of a Company, Staff Section, or Equivalent Sized Organization
03-0170.01-1005	Perform Wartime Strength Accounting at Unit Level
03-9001.11-0002	Establish a Positive Command Climate
03-9001.12-0003	Communicate Effectively as a Commander or Staff Officer
03-9001.14-0002	Motivate Subordinates to Accomplish Unit Missions

12-2-C338.34-0001Maintain Troop Morale and Combat Capability

Enlisted MOS: COM Skill Level: 2

Individual Task(s)

181-101-2023(SL2) Enforce the Uniform Code of Military Justice (UCMJ) 805C-PAD-2044(SL2 Recommend Individual for Award and/or Decoration

850-001-2000(SL2) Employ Accident Prevention Measures and Risk Mgt Process

Enlisted MOS: COM Skill Level: 3

Individual Task(s)

850-001-3001(SL3) Control Mission Safety Hazard

805C-PAD-1245(SL4 Support Unit And Family Readiness Through The Army Family Team Building (AFTB)

Program

805C-PAD-4595(SL4 Supervise Cross-leveling of Personnel 850-001-4001(SL4) Integrate Risk Mgt Into Platoon

Officer MOS: COM Skill Level: Pre-Commissioned

Individual Task(s)	
01-9001.17-0003	Build a Cohesive Unit or Organization
01-9001.19-0002	Take Charge of a Company, Staff Section, or Equivalent Sized Organization
01-9007.01-0250	Brief to Inform, Persuade, or Direct
01-9080.10-3001	Administer Military Justice at Company Level
03-0001.00-0028	Develop a Physical Fitness Program at the Company or Battalion Level
03-0150.00-1003	Recommend Enlisted Personnel for Reduction for Inefficiency or Misconduct
03-9001.11-0002	Establish a Positive Command Climate
03-9001.12-0003	Communicate Effectively as a Commander or Staff Officer
03-9001.14-0002	Motivate Subordinates to Accomplish Unit Missions
03-9001.15-0002	Conduct Subordinate Counseling
03-9001.15-0003	Develop a Unit Counseling Program
03-9003.02-0001	Manage Accident Risk in Unit Operations
03-9003.03-0001	Supervise the Management of Accident Risk in Unit Operations
S1-0150.00-1001	Monitor the Suspension of Favorable Personnel Actions - FLAG
S3-0150.00-1002	Process Administrative Discharges
S3-9001.18-0002	Minimize Combat Stress

12-3-C215.34-0001Combat Battlefield Stress

Enlisted MOS: COM Skill Level: 1

Individual Task(s)

081-831-1000(SL1) EVALUATE A CASUALTY

081-831-1053(SL1) PRACTICE INDIVIDUAL PREVENTIVE MEDICINE COUNTERMEASURES

Enlisted MOS: COM Skill Level: 2

Individual Task(s)	
071-326-5502(SL2)	Issue a Fragmentary Order
071-326-5503(SL2)	Issue a Warning Order
071-326-5505(SL2)	Issue an Oral Operation Order
081-831-1054(SL2)	EVACUATE CASUALTIES
081-831-9000(SL2)	IMPLEMENT PREVENTIVE MEDICINE MEASURES (PMM)
850-001-2000(SL2)	Employ Accident Prevention Measures and Risk Mgt Process

Enlisted MOS: COM Skill Level: 3

Individual Task(s)

850-001-3001(SL3) Control Mission Safety Hazard

081-831-1047(SL4) SUPERVISE THE IMPLEMENTATION OF PREVENTIVE MEDICINE POLICIES

805C-PAD-4595(SL4 Supervise Cross-leveling of Personnel 850-001-4001(SL4) Integrate Risk Mgt Into Platoon

Officer MOS: COM Skill Level: Pre-Commissioned

Individual	Task(s)
------------	---------

04-5030.00-2018 Check Soldiers Sleeping in Mission-Oriented Protective Posture 4

S3-9001.18-0001 Manage Organizational Stress S3-9001.18-0002 Minimize Combat Stress

12-3-C216.34-0001Maintain Platoon Strength

Enlisted MOS: COM Skill Level: 1

Individual Task(s)	
081-831-1000(SL1)	EVALUATE A CASUALTY
081-831-1003(SL1)	PERFORM FIRST AID TO CLEAR AN OBJECT STUCK IN THE THROAT OF A
	CONSCIOUS CASUALTY
081-831-1005(SL1)	PERFORM FIRST AID TO PREVENT OR CONTROL SHOCK
081-831-1007(SL1)	PERFORM FIRST AID FOR BURNS
081-831-1025(SL1)	PERFORM FIRST AID FOR AN OPEN ABDOMINAL WOUND
081-831-1026(SL1)	PERFORM FIRST AID FOR AN OPEN CHEST WOUND
081-831-1032(SL1)	PERFORM FIRST AID FOR BLEEDING OF AN EXTREMITY
081-831-1033(SL1)	PERFORM FIRST AID FOR AN OPEN HEAD WOUND
081-831-1034(SL1)	PERFORM FIRST AID FOR A SUSPECTED FRACTURE
081-831-1042(SL1)	PERFORM MOUTH-TO-MOUTH RESUSCITATION
081-831-1044(SL1)	PERFORM FIRST AID FOR NERVE AGENT INJURY
081-831-1046(SL1)	TRANSPORT A CASUALTY

Enlisted MOS: COM Skill Level: 2

Individual Task(s)

081-831-0101(SL2) REQUEST MEDICAL EVACUATION

081-831-1054(SL2) EVACUATE CASUALTIES

805C-PAD-2060(SL2 Report Casualties

805C-PAD-2461(SL2 Maintain Accountability of Personnel (Status Report)

850-001-2000(SL2) Employ Accident Prevention Measures and Risk Mgt Process

Enlisted MOS: COM Skill Level: 3

Individual Task(s)

850-001-3001(SL3) Control Mission Safety Hazard

Enlisted MOS: COM Skill Level: 4

Individual Task(s)

071-430-0007(SL4) Consolidate a Platoon Following Enemy Contact While in the Defense 071-430-0008(SL4) Reorganize a Platoon Following Enemy Contact While in the Defense

805C-PAD-4595(SL4 Supervise Cross-leveling of Personnel 850-001-4001(SL4) Integrate Risk Mgt Into Platoon

Officer MOS: COM Skill Level: Pre-Commissioned

Individual Task(s)	
01-9001.17-0002	Develop a Cohesive Platoon Sized Organization
01-9007.01-0250	Brief to Inform, Persuade, or Direct
03-9007.01-0020	Give Briefings

17-2-2000.34-0001 Conduct Assembly Area Activities

Enlisted MOS: COM Skill Level: 1

Individual Task(s)	
031-503-1037(SL1)	DETECT CHEMICAL AGENTS USING M8 OR M9 DETECTOR PAPER
052-191-1361(SL1)	CAMOUFLAGE YOURSELF AND YOUR INDIVIDUAL EQUIPMENT
052-191-1362(SL1)	CAMOUFLAGE EQUIPMENT
071-022-0015(SL1)	Prepare a Range Card for a Caliber .50 M2 Machine Gun
071-312-4032(SL1)	Prepare a Range Card for an M249 Machine Gun
071-325-4425(SL1)	Employ an M18A1 Claymore Mine
071-326-0513(SL1)	Select Temporary Fighting Positions
071-326-5703(SL1)	Construct Individual Fighting Positions
071-329-1006(SL1)	Navigate from One Point on the Ground to Another Point While Dismounted
071-329-1030(SL1)	Navigate from One Point on the Ground to Another Point While Mounted
071-331-0815(SL1)	Practice Noise, Light, and Litter Discipline
071-710-0006(SL1)	Plan Use of Night Vision Devices
081-831-1053(SL1)	PRACTICE INDIVIDUAL PREVENTIVE MEDICINE COUNTERMEASURES
113-600-2001(SL1)	Communicate Via a Tactical Telephone
113-637-2001(SL1)	Communicate via a Tactical Radio

Enlisted MOS: COM Skill Level: 2

Individual Task(s)	
071-326-5704(SL2)	Supervise Construction of a Fighting Position
071-326-5705(SL2)	Establish an Observation Post
071-329-1019(SL2)	Use a Map Overlay
081-831-9000(SL2)	IMPLEMENT PREVENTIVE MEDICINE MEASURES (PMM)
091-CLT-4029(SL2)	Supervise Preventive Maintenance Checks and Services (PMCS)
850-001-2000(SL2)	Employ Accident Prevention Measures and Risk Mgt Process

Individual Task(s)	
052-195-3066(SL3)	DIRECT CONSTRUCTION OF NONEXPLOSIVE OBSTACLES
071-326-5805(SL3)	Conduct a Route Reconnaissance Mission
071-410-0012(SL3)	Conduct Occupation of an Assembly Area
101-92Y-0002(SL3)	Plan Tactical Re-Supply Operations
441-091-3000(SL3)	Supervise the Implementation of Air Defense Measures
850-001-3001(SL3)	Control Mission Safety Hazard

Individual Task(s)	
071-326-5775(SL4)	Coordinate with an Adjacent Platoon
081-831-1047(SL4)	SUPERVISE THE IMPLEMENTATION OF PREVENTIVE MEDICINE POLICIES
101-92Y-0001(SL4)	Supervise Supply Activities
101-CLT-0198(SL4)	Supervise Tactical Feeding Operation
151-357-0001(SL4)	Supervise CSS Functions During Platoon Operations
805C-PAD-4595(SL4	Supervise Cross-leveling of Personnel
850-001-4001(SL4)	Integrate Risk Mgt Into Platoon

17-2-3808.34-0002 Operate the Company Command Post

Enlisted MOS: COM Skill Level: 1

Individual Task(s)	
031-503-1018(SL1)	REACT TO NUCLEAR HAZARD OR ATTACK
031-503-1019(SL1)	REACT TO CHEMICAL OR BIOLOGICAL HAZARD OR ATTACK
071-329-1006(SL1)	Navigate from One Point on the Ground to Another Point While Dismounted
071-329-1030(SL1)	Navigate from One Point on the Ground to Another Point While Mounted
301-371-1000(SL1)	REPORT INTELLIGENCE INFORMATION
301-371-1050(SL1)	IMPLEMENT OPERATIONS SECURITY (OPSEC) MEASURES

Enlisted MOS: COM Skill Level: 2

Individual Task(s)		
031-503-3005(SL2)	SUBMIT NBC 1 REPORT	
031-503-3008(SL2)	IMPLEMENT MISSION-ORIENTED PROTECTIVE POSTURE	
031-503-4002(SL2)	SUPERVISE UNIT PREPARATION FOR NBC ATTACK	
031-506-1053(SL2)	REPORT NBC INFORMATION USING NBC 4 REPORT	
071-326-0515SELECT A MOVEMENT ROUTE USING A MAP		
071-329-1019(SL2)	Use a Map Overlay	
441-091-1040VISUALLY IDENTIFY THREAT AIRCRAFT		
805C-PAD-2060(SL2	Report Casualties	
850-001-2000(SL2)	Employ Accident Prevention Measures and Risk Mgt Process	

Enlisted MOS: COM Skill Level: 3

Individual Task(s)	
071-326-3013(SL3)	CONDUCTS A TACTICAL ROAD MARCH
071-326-5805(SL3)	Conduct a Route Reconnaissance Mission
071-331-0820ANALYZE	TERRAIN
071-332-5000(SL3)	Prepare an Operation Overlay
071-332-5021(SL3)	Prepare a Situation Map
441-091-3000(SL3)	Supervise the Implementation of Air Defense Measures
551-721-3352DIRECT C	ONVOY DEFENSE OPERATIONS
551-88M-0001(SL3)	Lead a Convoy Serial/March Unit
850-001-3001(SL3)	Control Mission Safety Hazard

052-196-3065 PREPARE A ROUTE RECONNAISSANCE OVERLAY

551-721-3359PREPARE A STRIP MAP

551-721-4326(SL4) PERFORM DUTIES AS CONVOY COMMANDER

850-001-4001(SL4) Integrate Risk Mgt Into Platoon

Officer MOS: COM Skill Level: Pre-Commissioned

Individual Task(s)	
01-5700.02-0001	Enforce Platoon and Company Communications Security Measures
01-9017.02-0002	Conduct a Battle Analysis
03-0170.01-1005	Perform Wartime Strength Accounting at Unit Level
03-9001.13-0001	Solve Problems Using the Military Problem Solving Process
03-9001.14-0002	Motivate Subordinates to Accomplish Unit Missions
04-5030.00-2006	Supervise Unit Response to a Chemical or Biological Attack
04-5030.00-2007	Supervise Unit Response to Nuclear Attack or Radiological Hazard
O4-3303.02-0040	Navigate with a Compass and Map
S1-9011.07-0001	Describe the Brigade Fight
S1-9060.00-3000	Conduct Company and Battalion Operations According to the Laws of War

17-3-0065.34-0001 Conduct Troop-Leading Procedures

Enlisted MOS: COM Skill Level: 2

Individual Task(s)

850-001-2000(SL2) Employ Accident Prevention Measures and Risk Mgt Process

Enlisted MOS: COM Skill Level: 3

Individual Task(s)

850-001-3001(SL3) Control Mission Safety Hazard

Enlisted MOS: COM Skill Level: 4

Individual Task(s)

850-001-4001(SL4) Integrate Risk Mgt Into Platoon

Officer MOS: COM Skill Level: Pre-Commissioned

Individual Task(s)	
01-5700.02-0001	Enforce Platoon and Company Communications Security Measures
01-7200.75-0100	Conduct Convoy Operations
01-7300.75-0500	Plan Convoy Operations
01-9001.17-0002	Develop a Cohesive Platoon Sized Organization
01-9001.19-0001	Take Charge of a Platoon or Equivalent Organization
01-9017.02-0002	Conduct a Battle Analysis
03-0170.01-1005	Perform Wartime Strength Accounting at Unit Level
03-9001.11-0002	Establish a Positive Command Climate
03-9001.12-0002	Communicate Effectively
03-9001.14-0002	Motivate Subordinates to Accomplish Unit Missions
03-9001.16-0002	Develop Subordinate Leaders in a Platoon or Equivalent Sized Organization

03-9003.02-0001	Manage Accident Risk in Unit Operations
03-9003.03-0001	Supervise the Management of Accident Risk in Unit Operations
04-3303.02-0014	Prepare Platoon or Company Combat Orders
04-3303.02-0037	Navigate While Mounted
04-5030.00-2006	Supervise Unit Response to a Chemical or Biological Attack
04-5030.00-2007	Supervise Unit Response to Nuclear Attack or Radiological Hazard
04-5030.00-2008	Prepare and Submit Nuclear, Biological, or Chemical 1 Report
04-5030.00-2013	Implement Mission-Oriented Protective Posture Based on Threat or Direction
04-5030.00-2017	Prepare for Nuclear, Biological, or Chemical Attack
O4-3303.02-0040	Navigate with a Compass and Map
S1-9011.07-0001	Describe the Brigade Fight
S3-9001.18-0002	Minimize Combat Stress
S3-9060.00-1000	Conduct Small Unit Combat Operations According to the Law of War

17-3-1021.34-0001 Execute Actions on Contact

Enlisted MOS: COM Skill Level: 1

Engage Targets with an M16A1 or M16A2 Rifle Using an AN/PAS-13 Series Thermal Sight
Engage Targets with an M249 Machine Gun
Engage Targets with an MK19 Machine Gun
Engage Targets with an M4 or M4A1 Carbine
Engage Targets with an M203 Grenade Launcher
Engage Targets with an M16A1 or M16A2 Rifle Using a Night Vision Sight AN/PVS-4
Employ Hand Grenades
Move Under Direct Fire
React to Flares
Select Temporary Fighting Positions
Navigate from One Point on the Ground to Another Point While Dismounted
Navigate from One Point on the Ground to Another Point While Mounted
React to Direct Fire While Mounted
Plan Use of Night Vision Devices

Enlisted MOS: COM Skill Level: 2

Individual Task(s)	
071-326-5502(SL2)	Issue a Fragmentary Order
071-430-0002(SL2)	Conduct a Defense by a Squad
850-001-2000(SL2)	Employ Accident Prevention Measures and Risk Mgt Process

Individual Task(s)	
071-410-0019(SL3)	Control Organic Fires
071-430-0003(SL3)	Consolidate a Squad Following Enemy Contact While in the Defense
071-430-0004(SL3)	Reorganize a Squad Following Enemy Contact While in the Defense
071-720-0015(SL3)	Conduct an Area Reconnaissance by a Platoon
850-001-3001(SL3)	Control Mission Safety Hazard

Individual Task(s)	
071-326-5775(SL4)	Coordinate with an Adjacent Platoon
071-430-0006(SL4)	Conduct a Defense by a Platoon
071-430-0007(SL4)	Consolidate a Platoon Following Enemy Contact While in the Defense
071-430-0008(SL4)	Reorganize a Platoon Following Enemy Contact While in the Defense
850-001-4001(SL4)	Integrate Risk Mgt Into Platoon

Officer MOS: COM Skill Level: Pre-Commissioned

Individual Task(s)	
01-9017.02-0002	Conduct a Battle Analysis
03-0170.01-1005	Perform Wartime Strength Accounting at Unit Level
04-3303.02-0014	Prepare Platoon or Company Combat Orders

17-3-1030.34-0001 Rearm/Resupply

Enlisted MOS: COM Skill Level: 1

Individual Task(s)	
071-329-1006(SL1)	Navigate from One Point on the Ground to Another Point While Dismounted
071-329-1030(SL1)	Navigate from One Point on the Ground to Another Point While Mounted
113-637-2001(SL1)	Communicate via a Tactical Radio

Enlisted MOS: COM Skill Level: 2

Individual	Tasl	k(s)
------------	------	------

850-001-2000(SL2) Employ Accident Prevention Measures and Risk Mgt Process

Enlisted MOS: COM Skill Level: 3

Individual Task(s)	
101-92Y-0002(SL3)	Plan Tactical Re-Supply Operations
551-88M-0001(SL3)	Lead a Convoy Serial/March Unit
850-001-3001(SL3)	Control Mission Safety Hazard

Enlisted MOS: COM Skill Level: 4

Individual Task(s)	
101-92Y-0001(SL4)	Supervise Supply Activities
151-357-0001(SL4)	Supervise CSS Functions During Platoon Operations
805C-PAD-4595(SL4	Supervise Cross-leveling of Personnel
850-001-4001(SL4)	Integrate Risk Mgt Into Platoon

Officer MOS: COM Skill Level: Pre-Commissioned

Individual Task(s)	
01-5700.02-0001	Enforce Platoon and Company Communications Security Measures
01-9001.19-0001	Take Charge of a Platoon or Equivalent Organization
03-0170.01-1005	Perform Wartime Strength Accounting at Unit Level

04-3303.02-0014 Prepare Platoon or Company Combat Orders

04-3303.02-0037 Navigate While Mounted

19-3-3105.34-0001 Process Captured Documents and Equipment

Enlisted MOS: COM Skill Level: 1

Individual Task(s)

301-371-1000(SL1) REPORT INTELLIGENCE INFORMATION

Enlisted MOS: COM Skill Level: 2

Individual Task(s)

301-371-1200(SL2) PROCESS CAPTURED MATERIEL

850-001-2000(SL2) Employ Accident Prevention Measures and Risk Mgt Process

Enlisted MOS: COM Skill Level: 3

Individual Task(s)

850-001-3001(SL3) Control Mission Safety Hazard

Enlisted MOS: COM Skill Level: 4

Individual Task(s)

850-001-4001(SL4) Integrate Risk Mgt Into Platoon

19-3-3106.34-0001 Handle Enemy Prisoners of War

Enlisted MOS: COM Skill Level: 1

Individual Task(s)

181-105-1001(SL1) Comply with the Law of War and the Geneva and Hague Conventions

Enlisted MOS: COM Skill Level: 2

Individual Task(s)

181-105-2001(SL2) Enforce the Law of War and the Geneva and Hague Conventions Conduct Combat Operations According to the Law of War 181-105-2002(SL2) 191-376-4102(SL2) Escort EPW/CI to Rear Areas 191-379-4405(SL2) PLAN MOVEMENT OF EPW/CI

850-001-2000(SL2) Employ Accident Prevention Measures and Risk Mgt Process

Enlisted MOS: COM Skill Level: 3

Individual Task(s)

SUPERVISE THE ESCORT OF EPWCI TO COLLECTING POINT/HOLDING AREA 191-378-6079(SL3)

ENCLOSURE

Control Mission Safety Hazard 850-001-3001(SL3)

850-001-4001(SL4) Integrate Risk Mgt Into Platoon

Officer MOS: COM Skill Level: Pre-Commissioned

Individual Task(s)

S1-9060.00-3000 Conduct Company and Battalion Operations According to the Laws of War S3-9060.00-1000 Conduct Small Unit Combat Operations According to the Law of War

34-2-9014 Execute MI Company (ENHANCED BDE) Operations

Enlisted MOS: COM Skill Level: 1

Individual	Task(s)
------------	---------

marriada rask(s)	
113-637-2001(SL1)	Communicate via a Tactical Radio
301-371-1000(SL1)	REPORT INTELLIGENCE INFORMATION
301-371-1052(SL1)	PROTECT CLASSIFIED INFORMATION AND MATERIAL

Enlisted MOS: COM Skill Level: 2

Indivi	idual Task(s)	
071-3	326-5502(SL2)	Issue a Fragmentary Order
071-32	26-5503(SL2)	Issue a Warning Order
071-32	26-5505(SL2)	Issue an Oral Operation Order
071-32	26-5705(SL2)	Establish an Observation Post
071-32	29-1019(SL2)	Use a Map Overlay
181-10	05-2002(SL2)	Conduct Combat Operations According to the Law of War
301-3	71-1200(SL2)	PROCESS CAPTURED MATERIEL
805C-	PAD-2461(SL2	Maintain Accountability of Personnel (Status Report)
850-00	01-2000(SL2)	Employ Accident Prevention Measures and Risk Mgt Process

Enlisted MOS: COM Skill Level: 3

Individual Task(s)	
071-332-5000(SL3)	Prepare an Operation Overlay
071-332-5021(SL3)	Prepare a Situation Map
071-410-0012(SL3)	Conduct Occupation of an Assembly Area
101-92Y-0002(SL3)	Plan Tactical Re-Supply Operations
301-371-1150(SL3)	IDENTIFY INTELLIGENCE AND ELECTRONIC WARFARE (IEW) ASSETS
441-091-3000(SL3)	Supervise the Implementation of Air Defense Measures
850-001-3001(SL3)	Control Mission Safety Hazard

Individual Task(s)	
081-831-1047(SL4)	SUPERVISE THE IMPLEMENTATION OF PREVENTIVE MEDICINE POLICIES
091-CLT-3009(SL4)	Supervise Maintenance Operations
101-92Y-0001(SL4)	Supervise Supply Activities
101-CLT-0198 (SL4)	Supervise Tactical Feeding Operation
151-357-0002(SL4)	Coordinate Combat Service Support (CSS) Operations

159-200-2020(SL4)	Integrate threat capabilities into mission planning.
805C-PAD-4595(SL4	Supervise Cross-leveling of Personnel
850-001-4001(SL4)	Integrate Risk Mgt Into Platoon

Officer MOS: COM Skill Level: Pre-Commissioned

Individual Task(s)	
01-0401.20-0001	Direct Unit Air Defense
01-1940.00-1001	Supervise Construction of Obstacles
01-3301.02-0011	Defend a Company Position
01-4965.90-0001	Supervise Unit Maintenance Operations
01-9001.17-0003	Build a Cohesive Unit or Organization
01-9001.19-0002	Take Charge of a Company, Staff Section, or Equivalent Sized Organization
01-9007.01-0250	Brief to Inform, Persuade, or Direct
01-9017.02-0002	Conduct a Battle Analysis
03-0170.01-1005	Perform Wartime Strength Accounting at Unit Level
03-4995.90-0010	Direct Vehicle and Equipment Recovery Operations
03-5105.00-0002	Direct Field Feeding Operations
03-8310.00-9000	Supervise Unit Preventive Medicine and Field Sanitation Procedures
03-9001.10-0004	Apply the Ethical Decision-Making Process as a Commander or Staff Officer
03-9001.11-0002	Establish a Positive Command Climate
03-9001.12-0003	Communicate Effectively as a Commander or Staff Officer
03-9001.13-0001	Solve Problems Using the Military Problem Solving Process
03-9001.14-0002	Motivate Subordinates to Accomplish Unit Missions
03-9003.02-0001	Manage Accident Risk in Unit Operations
03-9003.03-0001	Supervise the Management of Accident Risk in Unit Operations
04-3303.02-0014	Prepare Platoon or Company Combat Orders
04-3303.02-0037	Navigate While Mounted
04-5030.00-2013	Implement Mission-Oriented Protective Posture Based on Threat or Direction
S1-9011.07-0001	Describe the Brigade Fight
S3-9001.18-0002	Minimize Combat Stress
S3-9060.00-1000	Conduct Small Unit Combat Operations According to the Law of War

34-4-0005 Prepare Sensors Anti-Intrusion DT-561/GSQ, DT-562/GSQ, and DT-565/GSQ for Operation

Enlisted MOS: 96R Skill Level: 1

Individual Task(s) 301-341-1704REPLACE BATTERY BA 5598

34-4-0006 Employ the Anti-Intrusion DT-561/GSQ, DT-562/GSQ, and DT-565/GSQ Sensors

Individual Task(s)	
052-191-1362(SL1)	CAMOUFLAGE EQUIPMENT
071-326-0503(SL1)	Move Over, Through, or Around Obstacles (Except Minefields)
071-326-0510(SL1)	React to Indirect Fire While Dismounted
071-326-0511(SL1)	React to Flares
071-326-3002(SL1)	React to Indirect Fire While Mounted

071-329-1006(SL1) Navigate from One Point on the Ground to Another Point V	While Dismounted
071-329-1030(SL1) Navigate from One Point on the Ground to Another Point V	While Mounted
071-331-0815(SL1) Practice Noise, Light, and Litter Discipline	
071-410-0002(SL1) React to Direct Fire While Mounted	
113-637-2001(SL1) Communicate via a Tactical Radio	

Individual Task(s)	
071-329-1019(SL2)	Use a Map Overlay
101-92Y-0006(SL2)	Inspect equipment for accountability, cleanliness, and serviceability
181-105-2002(SL2)	Conduct Combat Operations According to the Law of War
441-091-2000(SL2)	Defend Against Air Attack (Active)
850-001-2000(SL2)	Employ Accident Prevention Measures and Risk Mgt Process

Enlisted MOS: COM Skill Level: 3

Individual Task(s)

850-001-3001(SL3) Control Mission Safety Hazard

34-4-0007 Employ Remotely Monitored Battlefield Sensor System (REMBASS)

Enlisted MOS: 96R Skill Level: 1

Individual Task(s)

301-341-1801PREPARE A SENSOR ACTIVATION SPOT REPORT 301-341-1802PREPARE SENSOR OPERATOR DATA RECORD (SODR) 301-341-1803PREPARE A SENSOR SKETCH MAP

Enlisted MOS: 96R Skill Level: 2

Individual Task(s)

301-341-2342 PREPARE A TERRAIN PROFILE FOR A GROUND SURVEILLANCE MISSION

Individual Task(s)	
052-191-1361(SL1)	CAMOUFLAGE YOURSELF AND YOUR INDIVIDUAL EQUIPMENT
052-191-1362(SL1)	CAMOUFLAGE EQUIPMENT
071-326-0502(SL1)	Move Under Direct Fire
071-326-0503(SL1)	Move Over, Through, or Around Obstacles (Except Minefields)
071-326-0510(SL1)	React to Indirect Fire While Dismounted
071-326-0511(SL1)	React to Flares
071-326-0513(SL1)	Select Temporary Fighting Positions
071-326-3002(SL1)	React to Indirect Fire While Mounted
071-329-1006(SL1)	Navigate from One Point on the Ground to Another Point While Dismounted
071-329-1030(SL1)	Navigate from One Point on the Ground to Another Point While Mounted
071-331-0815(SL1)	Practice Noise, Light, and Litter Discipline
071-410-0002(SL1)	React to Direct Fire While Mounted
071-710-0006(SL1)	Plan Use of Night Vision Devices
113-637-2001(SL1)	Communicate via a Tactical Radio

301-371-1000(SL1) REPORT INTELLIGENCE INFORMATION

301-371-1052(SL1) PROTECT CLASSIFIED INFORMATION AND MATERIAL

Enlisted MOS: COM Skill Level: 2

Individual Task(s)	
031-503-3008(SL2)	IMPLEMENT MISSION-ORIENTED PROTECTIVE POSTURE
061-283-6003(SL2)	ADJUST INDIRECT FIRE
071-326-5502(SL2)	Issue a Fragmentary Order
071-326-5505(SL2)	Issue an Oral Operation Order
071-326-5705(SL2)	Establish an Observation Post
071-329-1019(SL2)	Use a Map Overlay
071-430-0002(SL2)	Conduct a Defense by a Squad
091-CLT-4029(SL2)	Supervise Preventive Maintenance Checks and Services (PMCS)
101-92Y-0006(SL2)	Inspect equipment for accountability, cleanliness, and serviceability
181-105-2002(SL2)	Conduct Combat Operations According to the Law of War
441-091-2000(SL2)	Defend Against Air Attack (Active)
850-001-2000(SL2)	Employ Accident Prevention Measures and Risk Mgt Process

Enlisted MOS: COM Skill Level: 3

Inc	dividual Task(s)	
07	1-326-5805(SL3)	Conduct a Route Reconnaissance Mission
071	1-332-5021(SL3)	Prepare a Situation Map
071	1-430-0003(SL3)	Consolidate a Squad Following Enemy Contact While in the Defense
071	1-430-0004(SL3)	Reorganize a Squad Following Enemy Contact While in the Defense

34-4-0008 Emplace Antenna Group OE-239

Enlisted MOS: 96R Skill Level: 1

Individual Task(s) 301-341-1836EMPLOY ANTENNA GROUP OE-239

Enlisted MOS: COM Skill Level: 2

Individual Task(s)

850-001-2000(SL2) Employ Accident Prevention Measures and Risk Mgt Process

Enlisted MOS: COM Skill Level: 3

Individual Task(s)

850-001-3001(SL3) Control Mission Safety Hazard

34-4-0009 Prepare the Repeater for Operation

Enlisted MOS: 96R Skill Level: 1

Individual Task(s) 301-341-1709EMPLOY REPEATER RT-1175 (*)

301-341-1710REPLACE BATTERY BA 5590/U AND POWER SUPPLY PP 8080

Enlisted MOS: COM Skill Level: 2

Individual Task(s)

091-CLT-4029(SL2) Supervise Preventive Maintenance Checks and Services (PMCS)
101-92Y-0006(SL2) Inspect equipment for accountability, cleanliness, and serviceability
850-001-2000(SL2) Employ Accident Prevention Measures and Risk Mgt Process

Enlisted MOS: COM Skill Level: 3

Individual Task(s)

850-001-3001(SL3) Control Mission Safety Hazard

34-4-0010 Emplace the Repeater for Operation

Enlisted MOS: 96R Skill Level: 1

Individual Task(s) 301-341-1709EMPLOY REPEATER RT-1175 (*)

Enlisted MOS: COM Skill Level: 1

Individual Task(s)

052-191-1362(SL1) CAMOUFLAGE EQUIPMENT

Enlisted MOS: COM Skill Level: 2

Individual Task(s)

071-329-1019(SL2)Use a Map Overlay091-CLT-4029(SL2)Supervise Preventive Maintenance Checks and Services (PMCS)101-92Y-0006(SL2)Inspect equipment for accountability, cleanliness, and serviceability

850-001-2000(SL2) Employ Accident Prevention Measures and Risk Mgt Process

Enlisted MOS: COM Skill Level: 3

Individual Task(s)

850-001-3001(SL3) Control Mission Safety Hazard

34-4-0011 Recover the Repeater

Enlisted MOS: 96R Skill Level: 1

Individual Task(s)

301-341-1709EMPLOY REPEATER RT-1175 (*)

Enlisted MOS: COM Skill Level: 1

Individual Task(s)

071-329-1006(SL1) Navigate from One Point on the Ground to Another Point While Dismounted

071-329-1030(SL1) Navigate from One Point on the Ground to Another Point While Mounted

071-331-0815(SL1) Practice Noise, Light, and Litter Discipline

Enlisted MOS: COM Skill Level: 2

Individual Task(s)

071-329-1019(SL2) Use a Map Overlay

091-CLT-4029(SL2) Supervise Preventive Maintenance Checks and Services (PMCS)
101-92Y-0006(SL2) Inspect equipment for accountability, cleanliness, and serviceability
850-001-2000(SL2) Employ Accident Prevention Measures and Risk Mgt Process

Enlisted MOS: COM Skill Level: 3

Individual Task(s)

850-001-3001(SL3) Control Mission Safety Hazard

34-4-0012 Operate the Portable Monitoring Set R-2016

Enlisted MOS: COM Skill Level: 2

Individual Task(s)

091-CLT-4029 (SL2) Supervise Preventive Maintenance Checks and Services (PMCS)
101-92Y-0006(SL2) Inspect equipment for accountability, cleanliness, and serviceability
850-001-2000(SL2) Employ Accident Prevention Measures and Risk Mgt Process

Enlisted MOS: COM Skill Level: 3

Individual Task(s)

850-001-3001(SL3) Control Mission Safety Hazard

34-4-0013 Operate Code Programmer, C-10434/GSQ

Enlisted MOS: COM Skill Level: 2

Individual Task(s)

091-CLT-4029(SL2) Supervise Preventive Maintenance Checks and Services (PMCS)
101-92Y-0006(SL2) Inspect equipment for accountability, cleanliness, and serviceability
850-001-2000(SL2) Employ Accident Prevention Measures and Risk Mgt Process

Enlisted MOS: COM Skill Level: 3

Individual Task(s)

850-001-3001(SL3) Control Mission Safety Hazard

34-4-0014 Recover the Sensors (Remotely Monitored Battlefield Sensor System (REMBASS))

Enlisted MOS: COM Skill Level: 1

071-329-1006(SL1)	Navigate from One Point on the Ground to Another Point While Dismounted
071-329-1030(SL1)	Navigate from One Point on the Ground to Another Point While Mounted

Individual Task(s)	
071-329-1019(SL2)	Use a Map Overlay
091-CLT-4029 (SL2)	Supervise Preventive Maintenance Checks and Services (PMCS)
101-92Y-0006(SL2)	Inspect equipment for accountability, cleanliness, and serviceability
850-001-2000(SL2)	Employ Accident Prevention Measures and Risk Mgt Process

Enlisted MOS: COM Skill Level: 3

850-001-3001(SL3) Control Mission Safety Hazard

34-4-0600 Prepare the All Source Analysis System (ASAS) for Redeployment

Enlisted MOS: COM Skill Level: 1

Individual Task(s)	
071-329-1030(SL1)	Navigate from One Point on the Ground to Another Point While Mounted
301-371-1052(SL1)	PROTECT CLASSIFIED INFORMATION AND MATERIAL

Enlisted MOS: COM Skill Level: 2

Individual Task(s)	
071-326-5502(SL2)	Issue a Fragmentary Order
071-326-5503(SL2)	Issue a Warning Order
071-329-1019(SL2)	Use a Map Overlay
091-CLT-4029(SL2)	Supervise Preventive Maintenance Checks and Services (PMCS)
101-92Y-0006(SL2)	Inspect equipment for accountability, cleanliness, and serviceability
850-001-2000(SL2)	Employ Accident Prevention Measures and Risk Mgt Process

Enlisted MOS: COM Skill Level: 3

Individual Task(s)	
071-326-3013(SL3)	CONDUCT A TACTICAL ROAD MARCH
850-001-3001(SL3)	Control Mission Safety Hazard

34-4-0601 Establish an Operational All Source Analysis System (ASAS) After a Move

Enlisted MOS: COM Skill Level: 1

Individual Task(s)	
071-329-1030(SL1)	Navigate from One Point on the Ground to Another Point While Mounted
113-637-2001(SL1)	Communicate via a Tactical Radio
301-371-1000(SL1)	REPORT INTELLIGENCE INFORMATION

Individual Task(s)	
071-326-5502(SL2)	Issue a Fragmentary Order
071-326-5503(SL2)	Issue a Warning Order
071-329-1019(SL2)	Use a Map Overlay
091-CLT-4029(SL2)	Supervise Preventive Maintenance Checks and Services (PMCS)
101-92Y-0006(SL2)	Inspect equipment for accountability, cleanliness, and serviceability
850-001-2000(SL2)	Employ Accident Prevention Measures and Risk Mgt Process

Individual Task(s)

850-001-3001(SL3) Control Mission Safety Hazard

34-4-0602 Conduct All Source Analysis System (ASAS) Operations

Enlisted MOS: COM Skill Level: 1

Individual Task(s)	
113-600-2001(SL1)	Communicate Via a Tactical Telephone
113-637-2001(SL1)	Communicate via a Tactical Radio
301-371-1000(SL1)	REPORT INTELLIGENCE INFORMATION

Enlisted MOS: COM Skill Level: 2

Individual Task(s)

850-001-2000(SL2) Employ Accident Prevention Measures and Risk Mgt Process

Enlisted MOS: COM Skill Level: 3

Individual Task(s)

850-001-3001(SL3) Control Mission Safety Hazard

34-4-1200 Prepare the AN/TSQ-190 (V) Trojan Spirit for Deployment

Enlisted MOS: COM Skill Level: 1

Individual Task(s)	
071-329-1030(SL1)	Navigate from One Point on the Ground to Another Point While Mounted
071-710-0006(SL1)	Plan Use of Night Vision Devices
113-637-2001(SL1)	Communicate via a Tactical Radio
551-721-1352PERFORM	I VEHICLE PREVENTIVE MAINTENANCE CHECKS AND SERVICES (PMCS)

Individual Task(s)	
071-326-5502(SL2)	Issue a Fragmentary Order
071-326-5503(SL2)	Issue a Warning Order
071-329-1019(SL2)	Use a Map Overlay
091-CLT-4029(SL2)	Supervise Preventive Maintenance Checks and Services (PMCS)

ARTEP 34-393-30-MTP

101-92Y-0006(SL2) Inspect equipment for accountability, cleanliness, and serviceability 850-001-2000(SL2) Employ Accident Prevention Measures and Risk Mgt Process

Enlisted MOS: COM Skill Level: 3

Individual Task(s)

071-326-3013(SL3) CONDUCT A TACTICAL ROAD MARCH

850-001-3001(SL3) Control Mission Safety Hazard

34-4-1201 Establish the Operational Site (Trojan Spirit)

Enlisted MOS: COM Skill Level: 1

Individual Task(s)

052-191-1362(SL1) CAMOUFLAGE EQUIPMENT

071-329-1030(SL1) Navigate from One Point on the Ground to Another Point While Mounted

Enlisted MOS: COM Skill Level: 2

Individual Task(s)

071-329-1019(SL2) Use a Map Overlay

091-CLT-4029(SL2) Supervise Preventive Maintenance Checks and Services (PMCS)
101-92Y-0006(SL2) Inspect equipment for accountability, cleanliness, and serviceability
850-001-2000(SL2) Employ Accident Prevention Measures and Risk Mgt Process

Enlisted MOS: COM Skill Level: 3

Individual Task(s)

071-326-3013(SL3) CONDUCT A TACTICAL ROAD MARCH

850-001-3001(SL3) Control Mission Safety Hazard

34-4-1202 Prepare the AN/TSQ-190 (V) for Operation (Trojan Spirit)

Enlisted MOS: COM Skill Level: 2

Individual Task(s)

850-001-2000(SL2) Employ Accident Prevention Measures and Risk Mgt Process

Enlisted MOS: COM Skill Level: 3

Individual Task(s)

850-001-3001(SL3) Control Mission Safety Hazard

34-4-1700 Conduct Mobile Integrated Tactical Terminal (MITT) Operations Within the ACE

Enlisted MOS: COM Skill Level: 2

Individual Task(s)

850-001-2000(SL2) Employ Accident Prevention Measures and Risk Mgt Process

Individual Task(s)

850-001-3001(SL3) Control Mission Safety Hazard

34-4-1701 Emplace the Mobile Integrated Tactical Terminal (MITT) Within the ACE

Enlisted MOS: COM Skill Level: 1

Individual Task(s)

071-329-1030(SL1) Navigate from One Point on the Ground to Another Point While Mounted

113-637-2001(SL1) Communicate via a Tactical Radio

Enlisted MOS: COM Skill Level: 2

Individual Task(s)

071-329-1019(SL2) Use a Map Overlay

091-CLT-4029(SL2) Supervise Preventive Maintenance Checks and Services (PMCS)
101-92Y-0006(SL2) Inspect equipment for accountability, cleanliness, and serviceability
850-001-2000(SL2) Employ Accident Prevention Measures and Risk Mgt Process

Enlisted MOS: COM Skill Level: 3

Individual Task(s)

071-326-3013(SL3) CONDUCT A TACTICAL ROAD MARCH

850-001-3001(SL3) Control Mission Safety Hazard

34-4-1702 Displace the Mobile Integrated Tactical Terminal (MITT)

Enlisted MOS: COM Skill Level: 1

Individual Task(s)

301-371-1050(SL1) IMPLEMENT OPERATIONS SECURITY (OPSEC) MEASURES 301-371-1052(SL1) PROTECT CLASSIFIED INFORMATION AND MATERIAL

551-88M-0005(SL1) Operate a Vehicle in a Convoy

Enlisted MOS: COM Skill Level: 2

Individual Task(s)

850-001-2000(SL2) Employ Accident Prevention Measures and Risk Mgt Process

Enlisted MOS: COM Skill Level: 3

Individual Task(s)

850-001-3001(SL3) Control Mission Safety Hazard

Enlisted MOS: COM Skill Level: 4

850-001-4001(SL4) Integrate Risk Mgt Into Platoon

34-5-0003 Establish the Radar Site (GSR)

Enlisted MOS: COM Skill Level: 1

Individual Task(s)

052-191-1361(SL1) CAMOUFLAGE YOURSELF AND YOUR INDIVIDUAL EQUIPMENT

071-326-0513(SL1) Select Temporary Fighting Positions

Enlisted MOS: COM Skill Level: 3

Individual Task(s)

071-332-5000(SL3) Prepare an Operation Overlay

071-720-0015(SL3) Conduct an Area Reconnaissance by a Platoon

Enlisted MOS: COM Skill Level: 4

Individual Task(s)

071-326-5775(SL4) Coordinate with an Adjacent Platoon

34-5-0004 Conduct Search with Radar

Enlisted MOS: COM Skill Level: 1

Individual Task(s)	
052-191-1361(SL1)	CAMOUFLAGE YOURSELF AND YOUR INDIVIDUAL EQUIPMENT
052-191-1362(SL1)	CAMOUFLAGE EQUIPMENT
071-329-1006(SL1)	Navigate from One Point on the Ground to Another Point While Dismounted
071-329-1030(SL1)	Navigate from One Point on the Ground to Another Point While Mounted
071-331-0815(SL1)	Practice Noise, Light, and Litter Discipline
071-710-0006(SL1)	Plan Use of Night Vision Devices
301-371-1000(SL1)	REPORT INTELLIGENCE INFORMATION

Enlisted MOS: COM Skill Level: 2

Individual Task(s)

850-001-2000(SL2) Employ Accident Prevention Measures and Risk Mgt Process

Enlisted MOS: COM Skill Level: 3

Individual Task(s)	
071-326-3013(SL3)	CONDUCT A TACTICAL ROAD MARCH
071-326-5805(SL3)	Conduct a Route Reconnaissance Mission
071-720-0015(SL3)	Conduct an Area Reconnaissance by a Platoon
850-001-3001(SL3)	Control Mission Safety Hazard

Enlisted MOS: COM Skill Level: 4

181-101-4001(SL4) Conduct a Search/Seizure 191-380-0109(SL4) PLAN PATROL ACTIVITIES 850-001-4001(SL4) Integrate Risk Mgt Into Platoon

34-5-0205 Establish Interrogation Site

Enlisted MOS: COM Skill Level: 2

Individual Task(s)

191-376-4100(SL2) Perform EPW/CI Security and Control Activities at an EPW/CI CAMP

34-5-0214 Conduct Interrogation Support Operations

Enlisted MOS: 97E Skill Level: 1

Individual Task(s)	
121-004-1227ESTABLIS	H FILES
301-97E-1321	ACCOUNT FOR CAPTURED ENEMY DOCUMENTS AND EQUIPMENT
301-97E-1322	SCREEN CAPTURED ENEMY DOCUMENTS AND EQUIPMENT
301-97E-1323	TRANSLATE DOCUMENTS
301-97E-1324	EVACUATE CAPTURED ENEMY DOCUMENTS AND EQUIPMENT
301-97E-1325	DETERMINE DISPOSITION OF DOCUMENTS CAPTURED WITH
	EPW/DETAINEES
301-97E-1400	PROCESS DOCUMENTS
301-97E-1401	SCREEN DOCUMENTS FOR INTELLIGENCE VALUE
301-97E-1402	DETERMINE DISPOSITION OF SOURCE RELATED DOCUMENTS
301-97E-1403	EXPLOIT DOCUMENTS
301-97E-1450	EXPLOIT OPEN SOURCE MATERIAL
301-97E-1451	CONDUCT AN INTERROGATION USING AN INTERPRETER
301-97E-1500	PREPARE A TACTICAL TRANSLATION REPORT
301-97E-1501	PREPARE A SPOT REPORT (IN SALUTE FORMAT)
301-97E-1502	PREPARE A TACTICAL INTERROGATION REPORT (TIR)

Enlisted MOS: 97E Skill Level: 3

Individual Task(s)

301-337-3305 SELECT SOURCES AND ASSIGN PRIORITY OF INTERROGATION

301-337-3308ASSIGN INTERROGATORS

301-97E-3309 ASSIGN DOCUMENT TRANSLATORS

301-97E-3310 ASSIGN INTERPRETERS

Enlisted MOS: 97E Skill Level: 4

Individual Task(s)

301-97E-4307 SUPERVISE INTERROGATION ACTIVITIES 301-97E-4309 SUPERVISE INTERPRETATION ACTIVITIES

Enlisted MOS: COM Skill Level: 1

113-637-2001(SL1) Communicate via a Tactical Radio
181-105-1001(SL1) Comply with the Law of War and the Geneva and Hague Conventions
301-371-1000(SL1) REPORT INTELLIGENCE INFORMATION

Enlisted MOS: COM Skill Level: 2

Individual Task(s)

181-105-2001(SL2) Enforce the Law of War and the Geneva and Hague Conventions

191-376-4101(SL2) Process EPW/CI at Collecting Point or Holding Area

301-371-1200(SL2) PROCESS CAPTURED MATERIEL

34-5-0913 Prepare for Counterintelligence Operations

Enlisted MOS: COM Skill Level: 1

Individual Task(s)

113-637-2001(SL1) Communicate via a Tactical Radio

181-105-1001(SL1) Comply with the Law of War and the Geneva and Hague Conventions

Enlisted MOS: COM Skill Level: 2

Individual Task(s)

071-329-1019(SL2) Use a Map Overlay

181-105-2001(SL2) Enforce the Law of War and the Geneva and Hague Conventions 181-105-2002(SL2) Conduct Combat Operations According to the Law of War

Enlisted MOS: COM Skill Level: 3

Individual Task(s)

071-332-5000(SL3) Prepare an Operation Overlay

34-5-0914 Deploy Counterintelligence Team

Enlisted MOS: COM Skill Level: 1

Individual Task(s)

071-329-1006(SL1) Navigate from One Point on the Ground to Another Point While Dismounted 071-329-1030(SL1) Navigate from One Point on the Ground to Another Point While Mounted 113-637-2001(SL1) Communicate via a Tactical Radio

Enlisted MOS: COM Skill Level: 2

Individual Task(s)

071-326-0515 SELECT A MOVEMENT ROUTE USING A MAP

071-329-1011ORIENT A MAP USING A COMPASS

091-CLT-4029(SL2) Supervise Preventive Maintenance Checks and Services (PMCS)

Enlisted MOS: COM Skill Level: 4

091-CLT-3009(SL4) Supervise Maintenance Operations

34-5-0915 Perform Counterintelligence Operations

Enlisted MOS: COM Skill Level: 1

Individual Task(s)

301-371-1000(SL1) REPORT INTELLIGENCE INFORMATION

301-371-1050(SL1) IMPLEMENT OPERATIONS SECURITY (OPSEC) MEASURES

Enlisted MOS: COM Skill Level: 2

Individual Task(s)

071-329-1019(SL2) Use a Map Overlay

Enlisted MOS: COM Skill Level: 3

Individual Task(s)

071-332-5000(SL3) Prepare an Operation Overlay 071-332-5021(SL3) Prepare a Situation Map

Enlisted MOS: COM Skill Level: 4

Individual Task(s)

159-200-2020(SL4) Integrate threat capabilities into mission planning.

34-5-0916 Redeploy Counterintelligence Team

Enlisted MOS: COM Skill Level: 1

Individual Task(s)

071-329-1030(SL1) Navigate from One Point on the Ground to Another Point While Mounted

Enlisted MOS: COM Skill Level: 2

Individual Task(s)

091-CLT-4029(SL2) Supervise Preventive Maintenance Checks and Services (PMCS) 101-92Y-0006(SL2) Inspect equipment for accountability, cleanliness, and serviceability

Enlisted MOS: COM Skill Level: 3

Individual Task(s)

071-326-5805(SL3) Conduct a Route Reconnaissance Mission

Enlisted MOS: COM Skill Level: 4

Individual Task(s)

091-CLT-3009(SL4) Supervise Maintenance Operations

34-5-0917 Use a Linguist While Conducting an Interrogation

Enlisted MOS: COM Skill Level: 1

Individual Task(s)	
181-105-1001(SL1)	Comply with the Law of War and the Geneva and Hague Conventions
301-371-1000(SL1)	REPORT INTELLIGENCE INFORMATION
301-371-1050(SL1)	IMPLEMENT OPERATIONS SECURITY (OPSEC) MEASURES

Enlisted MOS: COM Skill Level: 2

Individual Task(s)

181-105-2001(SL2) Enforce the Law of War and the Geneva and Hague Conventions

34-5-1117 Break Contact

Enlisted MOS: COM Skill Level: 1

Individual Task(s)	
071-008-0007(SL1)	Engage Targets with an M16A1 or M16A2 Rifle Using an AN/PAS-13 Series Thermal Sight
071-311-2025(SL1)	Maintain an M16A1 or M16A2 Rifle
071-311-2125(SL1)	Maintain an M203 Grenade Launcher
071-311-2127(SL1)	Load an M203 Grenade Launcher
071-311-2128(SL1)	Unload an M203 Grenade Launcher
071-311-2129(SL1)	Correct Malfunctions of an M203 Grenade Launcher
071-311-2130(SL1)	Engage Targets with an M203 Grenade Launcher
071-312-3007(SL1)	Prepare a Range Card for an M60 Machine Gun
071-312-3025(SL1)	Maintain an M60 Machine Gun
071-312-3027(SL1)	Load an M60 Machine Gun
071-312-3028(SL1)	Unload an M60 Machine Gun
071-312-3031(SL1)	Engage Targets with an M60 Machine Gun
071-315-2308(SL1)	Engage Targets with an M16A1 or M16A2 Rifle Using a Night Vision Sight AN/PVS-4
071-325-4401(SL1)	Perform Safety Checks on Hand Grenades
071-325-4407(SL1)	Employ Hand Grenades
071-326-0502(SL1)	Move Under Direct Fire
071-326-0503(SL1)	Move Over, Through, or Around Obstacles (Except Minefields)
071-326-0510(SL1)	React to Indirect Fire While Dismounted
071-326-0513(SL1)	Select Temporary Fighting Positions
071-329-1006(SL1)	Navigate from One Point on the Ground to Another Point While Dismounted
181-105-1001(SL1)	Comply with the Law of War and the Geneva and Hague Conventions

Individual Task(s)	
061-283-6003(SL2)	ADJUST INDIRECT FIRE
071-326-0515SELECT A	MOVEMENT ROUTE USING A MAP
101-92Y-0006(SL2)	Inspect equipment for accountability, cleanliness, and serviceability
181-105-2001(SL2)	Enforce the Law of War and the Geneva and Hague Conventions
181-105-2002(SL2)	Conduct Combat Operations According to the Law of War
805C-PAD-2461(SL2	Maintain Accountability of Personnel (Status Report)

Individual Task(s)

071-326-5805(SL3) Conduct a Route Reconnaissance Mission

Enlisted MOS: COM Skill Level: 4

Individual Task(s)

071-326-5775(SL4) Coordinate with an Adjacent Platoon

Officer MOS: COM Skill Level: Pre-Commissioned

Individual Task(s)

04-3306.01-0001 Control Movement Techniques

34-6-0405 Employ Security Measures (BDE)

Enlisted MOS: COM Skill Level: 1

Individual Task(s)

301-371-1050(SL1) IMPLEMENT OPERATIONS SECURITY (OPSEC) MEASURES 301-371-1052(SL1) PROTECT CLASSIFIED INFORMATION AND MATERIAL

Enlisted MOS: COM Skill Level: 3

Individual Task(s)

805C-PAD-3591(SL3 Protect Classified Information and Materials

Officer MOS: COM Skill Level: Pre-Commissioned

Individual Task(s)

301-371-1051 ENFORCE PERSONNEL SECURITY POLICIES

34-6-2003 Conduct Intelligence Preparation of the Battlefield (IPB) (BDE)

Enlisted MOS: COM Skill Level: 1

Individual Task(s)

301-371-1000(SL1) REPORT INTELLIGENCE INFORMATION

301-371-1052(SL1) PROTECT CLASSIFIED INFORMATION AND MATERIAL

Enlisted MOS: COM Skill Level: 3

Individual Task(s)

071-332-5000(SL3) Prepare an Operation Overlay 071-332-5021(SL3) Prepare a Situation Map

Officer MOS: COM Skill Level: Pre-Commissioned

Take Charge of a Company, Staff Section, or Equivalent Sized Organization
Write to Persuade a Decision Maker to Choose a Course of Action
Brief to Inform, Persuade, or Direct
Conduct a Battle Analysis
Apply the Ethical Decision-Making Process as a Commander or Staff Officer
Communicate Effectively as a Commander or Staff Officer
Solve Problems Using the Military Problem Solving Process

34-6-2004 Produce Intelligence Products (BDE)

Officer MOS: COM Skill Level: Pre-Commissioned

Individual Task(s)	
01-9001.19-0002	Take Charge of a Company, Staff Section, or Equivalent Sized Organization
01-9007.01-0130	Write to Persuade a Decision Maker to Choose a Course of Action
01-9007.01-0250	Brief to Inform, Persuade, or Direct
01-9017.02-0002	Conduct a Battle Analysis
03-9001.10-0004	Apply the Ethical Decision-Making Process as a Commander or Staff Officer
03-9001.12-0003	Communicate Effectively as a Commander or Staff Officer
03-9001.13-0001	Solve Problems Using the Military Problem Solving Process
04-9007.01-0220	Write to Inform or Direct

34-6-2005 Disseminate Combat Information and Intelligence (BDE)

Enlisted MOS: 96B Skill Level: 3

Individual Task(s)

301-336-3106DISSEMINATE INTELLIGENCE REPORTS

Enlisted MOS: COM Skill Level: 1

Individual Task(s)

113-637-2001(SL1) Communicate via a Tactical Radio

Officer MOS: COM Skill Level: Pre-Commissioned

Individual Task(s)	
01-9001.19-0002	Take Charge of a Company, Staff Section, or Equivalent Sized Organization
01-9007.01-0250	Brief to Inform, Persuade, or Direct
01-9017.02-0002	Conduct a Battle Analysis
03-9001.10-0004	Apply the Ethical Decision-Making Process as a Commander or Staff Officer
03-9001.12-0003	Communicate Effectively as a Commander or Staff Officer
03-9001.13-0001	Solve Problems Using the Military Problem Solving Process
04-9007.01-0220	Write to Inform or Direct

34-6-2009 Direct Intelligence Operations (BDE)

Officer MOS: COM Skill Level: Pre-Commissioned

Individual Task(s)	
01-9001.19-0002	Take Charge of a Company, Staff Section, or Equivalent Sized Organization
01-9007.01-0130	Write to Persuade a Decision Maker to Choose a Course of Action
01-9007.01-0250	Brief to Inform, Persuade, or Direct
01-9017.02-0002	Conduct a Battle Analysis
03-9001.10-0004	Apply the Ethical Decision-Making Process as a Commander or Staff Officer
03-9001.12-0003	Communicate Effectively as a Commander or Staff Officer
03-9001.13-0001	Solve Problems Using the Military Problem Solving Process
04-9007.01-0220	Write to Inform or Direct

34-6-2010 Maintain the Current Enemy Situation (BDE)

Enlisted MOS: COM Skill Level: 2

Individual Task(s)

071-329-1019(SL2) Use a Map Overlay

Enlisted MOS: COM Skill Level: 3

Individual Task(s)

071-332-5000(SL3) Prepare an Operation Overlay 071-332-5021(SL3) Prepare a Situation Map

Officer MOS: COM Skill Level: Pre-Commissioned

Individual Task(s)	
01-9001.19-0002	Take Charge of a Company, Staff Section, or Equivalent Sized Organization
01-9007.01-0250	Brief to Inform, Persuade, or Direct
01-9017.02-0002	Conduct a Battle Analysis
03-9001.10-0004	Apply the Ethical Decision-Making Process as a Commander or Staff Officer
03-9001.12-0003	Communicate Effectively as a Commander or Staff Officer
03-9001.13-0001	Solve Problems Using the Military Problem Solving Process

34-6-2012 Supervise Intelligence Operations (BDE)

Officer MOS: COM Skill Level: Pre-Commissioned

Individual Task(s)	
01-9001.19-0002	Take Charge of a Company, Staff Section, or Equivalent Sized Organization
01-9007.01-0130	Write to Persuade a Decision Maker to Choose a Course of Action
01-9007.01-0250	Brief to Inform, Persuade, or Direct
01-9017.02-0002	Conduct a Battle Analysis
03-9001.10-0004	Apply the Ethical Decision-Making Process as a Commander or Staff Officer
03-9001.12-0003	Communicate Effectively as a Commander or Staff Officer
03-9001.13-0001	Solve Problems Using the Military Problem Solving Process
03-9001.14-0002	Motivate Subordinates to Accomplish Unit Missions

34-6-2013 Process Specific Information Requirements (SIR) Data (BDE)

Officer MOS: COM Skill Level: Pre-Commissioned

Individual Task(s)	
01-9001.19-0002	Take Charge of a Company, Staff Section, or Equivalent Sized Organization
01-9007.01-0130	Write to Persuade a Decision Maker to Choose a Course of Action
01-9007.01-0250	Brief to Inform, Persuade, or Direct
01-9017.02-0002	Conduct a Battle Analysis
03-9001.10-0004	Apply the Ethical Decision-Making Process as a Commander or Staff Officer
03-9001.12-0003	Communicate Effectively as a Commander or Staff Officer
03-9001.13-0001	Solve Problems Using the Military Problem Solving Process

34-6-2015 Provide Intelligence Support to Targeting (BDE)

Enlisted MOS: COM Skill Level: 2

Individual Task(s)

071-329-1019(SL2) Use a Map Overlay

Enlisted MOS: COM Skill Level: 3

Individual Task(s)

071-332-5021(SL3) Prepare a Situation Map

Officer MOS: COM Skill Level: Pre-Commissioned

Individual Task(s)	
01-9001.19-0002	Take Charge of a Company, Staff Section, or Equivalent Sized Organization
01-9007.01-0130	Write to Persuade a Decision Maker to Choose a Course of Action
01-9007.01-0250	Brief to Inform, Persuade, or Direct
01-9017.02-0002	Conduct a Battle Analysis
03-9001.10-0004	Apply the Ethical Decision-Making Process as a Commander or Staff Officer
03-9001.12-0003	Communicate Effectively as a Commander or Staff Officer
03-9001.13-0001	Solve Problems Using the Military Problem Solving Process

34-6-2018 Displace the Analysis and Control Team (ACT)

Enlisted MOS: COM Skill Level: 1

Individual Task(s)	
071-326-3002(SL1)	React to Indirect Fire While Mounted
071-329-1030(SL1)	Navigate from One Point on the Ground to Another Point While Mounted
071-410-0002(SL1)	React to Direct Fire While Mounted
071-710-0006(SL1)	Plan Use of Night Vision Devices
113-637-2001(SL1)	Communicate via a Tactical Radio
551-88M-0005(SL1)	Operate a Vehicle in a Convoy

Enlisted MOS: COM Skill Level: 2

071-329-1019(SL2) Use a Map Overlay

091-CLT-4029(SL2) Supervise Preventive Maintenance Checks and Services (PMCS) 850-001-2000(SL2) Employ Accident Prevention Measures and Risk Mgt Process

Enlisted MOS: COM Skill Level: 3

Individual Task(s)
071-326-3013(SL3)
CONDUCT A TACTICAL ROAD MARCH
071-326-5805(SL3)
Conduct a Route Reconnaissance Mission
071-410-0012(SL3)
Conduct Occupation of an Assembly Area
Lead a Convoy Serial/March Unit
850-001-3001(SL3)
Control Mission Safety Hazard

Officer MOS: COM Skill Level: Pre-Commissioned

Individual Task(s)

03-9003.03-0001 Supervise the Management of Accident Risk in Unit Operations

04-3303.02-0037 Navigate While Mounted

34-6-2019 Emplace the Analysis and Control Team (ACT)

Enlisted MOS: COM Skill Level: 1

Individual Task(s)

052-191-1362(SL1) CAMOUFLAGE EQUIPMENT 113-637-2001(SL1) Communicate via a Tactical Radio

Enlisted MOS: COM Skill Level: 2

Individual Task(s)

113-573-8006 USE AN AUTOMATED SIGNAL OPERATION INSTRUCTION (SOI)

850-001-2000(SL2) Employ Accident Prevention Measures and Risk Mgt Process

Enlisted MOS: COM Skill Level: 3

Individual Task(s)

850-001-3001(SL3) Control Mission Safety Hazard

34-6-2020 Produce a Reconnaissance, Intelligence, Surveillance and Target Acquisition (RISTA) Plan (BDE)

Enlisted MOS: COM Skill Level: 1

Individual Task(s)

113-637-2001(SL1) Communicate via a Tactical Radio

Enlisted MOS: COM Skill Level: 2

Individual Task(s)

071-329-1019(SL2) Use a Map Overlay

850-001-2000(SL2) Employ Accident Prevention Measures and Risk Mgt Process

Individual Task(s)	
071-332-5000(SL3)	Prepare an Operation Overlay
071-332-5021(SL3)	Prepare a Situation Map
850-001-3001(SL3)	Control Mission Safety Hazard

Officer MOS: COM Skill Level: Pre-Commissioned

Individual Task(s)	
01-9001.19-0002	Take Charge of a Company, Staff Section, or Equivalent Sized Organization
01-9007.01-0130	Write to Persuade a Decision Maker to Choose a Course of Action
01-9007.01-0250	Brief to Inform, Persuade, or Direct
01-9017.02-0002	Conduct a Battle Analysis
03-9001.10-0004	Apply the Ethical Decision-Making Process as a Commander or Staff Officer
03-9001.12-0003	Communicate Effectively as a Commander or Staff Officer
03-9001.13-0001	Solve Problems Using the Military Problem Solving Process
03-9003.02-0001	Manage Accident Risk in Unit Operations

34-6-2032 Conduct Intelligence Functions for Deployment (BDE)

Officer MOS: COM Skill Level: Pre-Commissioned

Individual Task(s)	
01-9001.19-0002	Take Charge of a Company, Staff Section, or Equivalent Sized Organization
01-9007.01-0130	Write to Persuade a Decision Maker to Choose a Course of Action
01-9007.01-0250	Brief to Inform, Persuade, or Direct
01-9017.02-0002	Conduct a Battle Analysis
03-9001.10-0004	Apply the Ethical Decision-Making Process as a Commander or Staff Officer
03-9001.12-0003	Communicate Effectively as a Commander or Staff Officer
03-9001.13-0001	Solve Problems Using the Military Problem Solving Process
03-9003.02-0001	Manage Accident Risk in Unit Operations

43-2-C336.34-0001Conduct Company-Level Maintenance Operations [For Unit without a Maintenance Element]

Enlisted MOS: COM Skill Level: 2

Individual Task(s)

091-CLT-4029(SL2) Supervise Preventive Maintenance Checks and Services (PMCS) 850-001-2000(SL2) Employ Accident Prevention Measures and Risk Mgt Process

Enlisted MOS: COM Skill Level: 3

Individual Task(s)

850-001-3001(SL3) Control Mission Safety Hazard

Enlisted MOS: COM Skill Level: 4

Individual Task(s)

091-CLT-3009(SL4)	Supervise Maintenance Operations
850-001-4001(SL4)	Integrate Risk Mgt Into Platoon

Officer MOS: COM Skill Level: Pre-Commissioned

Individual Task(s)	
01-4965.90-0001	Supervise Unit Maintenance Operations
03-4651.90-0001	Supervise Training and Licensing of Unit Equipment Operators
03-4966.90-0010	Supervise Preventive Maintenance Checks and Services
03-4976.90-0501	Prepare a Materiel Condition Status Report
03-4995.90-0010	Direct Vehicle and Equipment Recovery Operations
03-9003.02-0001	Manage Accident Risk in Unit Operations
03-9003.03-0001	Supervise the Management of Accident Risk in Unit Operations

44-3-C220.34-0001Use Passive Air Defense Measures

Enlisted MOS: COM Skill Level: 1

Individual Task(s)	
052-191-1361(SL1)	CAMOUFLAGE YOURSELF AND YOUR INDIVIDUAL EQUIPMENT
052-191-1362(SL1)	CAMOUFLAGE EQUIPMENT
071-326-5703(SL1)	Construct Individual Fighting Positions
071-331-0804(SL1)	Perform Surveillance Without the Aid of Electronic Devices
071-331-0815(SL1)	Practice Noise, Light, and Litter Discipline
113-637-2001(SL1)	Communicate via a Tactical Radio

Enlisted MOS: COM Skill Level: 2

Individual Task(s)	
071-326-5704(SL2)	Supervise Construction of a Fighting Position
071-326-5705(SL2)	Establish an Observation Post
850-001-2000(SL2)	Employ Accident Prevention Measures and Risk Mgt Process

Enlisted MOS: COM Skill Level: 3

Individual Task(s)	
071-326-3013(SL3)	CONDUCT A TACTICAL ROAD MARCH
850-001-3001(SL3)	Control Mission Safety Hazard

Enlisted MOS: COM Skill Level: 4

Individual Task(s)	
850-001-4001(SL4)	Integrate Risk Mgt Into Platoon

Officer MOS: COM Skill Level: Pre-Commissioned

Take Charge of a Platoon or Equivalent Organization
Manage Accident Risk in Unit Operations
Supervise the Management of Accident Risk in Unit Operations
Prepare Platoon or Company Combat Orders

44-3-C221.34-0001Take Active Combined Arms Air Defense Measures Against Hostile Aerial Platforms

Enlisted MOS: COM Skill Level: 1

Individual Task(s)	
071-008-0007(SL1)	Engage Targets with an M16A1 or M16A2 Rifle Using an AN/PAS-13 Series Thermal Sight
071-010-0006(SL1)	Engage Targets with an M249 Machine Gun
071-022-0003(SL1)	Load a Caliber .50 M2 Machine Gun
071-100-0003(SL1)	Engage Targets with an M4 or M4A1 Carbine
071-100-0006(SL1)	Load an M4 or M4A1 Carbine
071-312-4027(SL1)	Load an M249 Machine Gun
071-313-3454(SL1)	Engage Targets with a Caliber .50 M2 Machine Gun
071-315-2308(SL1)	Engage Targets with an M16A1 or M16A2 Rifle Using a Night Vision Sight AN/PVS-4
071-326-0513(SL1)	Select Temporary Fighting Positions
071-331-0804(SL1)	Perform Surveillance Without the Aid of Electronic Devices
113-637-2001(SL1)	Communicate via a Tactical Radio

Enlisted MOS: COM Skill Level: 2

441-091-2000(SL2) Defend Against Air Attack (Active)

805C-PAD-2060(SL2 Report Casualties

850-001-2000(SL2) Employ Accident Prevention Measures and Risk Mgt Process

Enlisted MOS: COM Skill Level: 3

Individual Task(s)

071-326-3013(SL3) CONDUCT A TACTICAL ROAD MARCH

071-410-0019(SL3) Control Organic Fires

850-001-3001(SL3) Control Mission Safety Hazard

Enlisted MOS: COM Skill Level: 4

Individual Task(s)

850-001-4001(SL4) Integrate Risk Mgt Into Platoon

Officer MOS: COM Skill Level: Pre-Commissioned

Individual	Task(s)
------------	---------

01-9001.19-0001 Take Charge of a Platoon or Equivalent Organization

03-9003.02-0001 Manage Accident Risk in Unit Operations

03-9003.03-0001 Supervise the Management of Accident Risk in Unit Operations

04-3303.02-0014 Prepare Platoon or Company Combat Orders

55-2-C324.34-0001Conduct a Convoy

Individual Task(s)	
071-329-1030(SL1)	Navigate from One Point on the Ground to Another Point While Mounted
071-710-0006(SL1)	Plan Use of Night Vision Devices
113-637-2001(SL1)	Communicate via a Tactical Radio
551-88M-0005(SL1)	Operate a Vehicle in a Convoy

Inc	dividual Task(s)	
03	31-503-3008(SL2)	IMPLEMENT MISSION-ORIENTED PROTECTIVE POSTURE
07	1-326-5502(SL2)	Issue a Fragmentary Order
07	1-326-5503(SL2)	Issue a Warning Order
07	1-326-5505(SL2)	Issue an Oral Operation Order
09	1-CLT-4029(SL2)	Supervise Preventive Maintenance Checks and Services (PMCS)
850	0-001-2000(SL2)	Employ Accident Prevention Measures and Risk Mgt Process

Enlisted MOS: COM Skill Level: 3

Individual Task(s)	
071-326-5805(SL3)	Conduct a Route Reconnaissance Mission
441-091-3000(SL3)	Supervise the Implementation of Air Defense Measures
551-88M-0001(SL3)	Lead a Convoy Serial/March Unit
850-001-3001(SL3)	Control Mission Safety Hazard

Enlisted MOS: COM Skill Level: 4

Individual Task(s)	
151-357-0001(SL4)	Supervise CSS Functions During Platoon Operations
551-721-4326(SL4)	PERFORM DUTIES AS CONVOY COMMANDER
850-001-4001(SL4)	Integrate Risk Mgt Into Platoon

Officer MOS: COM Skill Level: Pre-Commissioned

Individual Task(s)	
01-7200.75-0100	Conduct Convoy Operations
01-7300.75-0500	Plan Convoy Operations
01-9001.19-0002	Take Charge of a Company, Staff Section, or Equivalent Sized Organization
03-4651.90-0001	Supervise Training and Licensing of Unit Equipment Operators
03-4966.90-0010	Supervise Preventive Maintenance Checks and Services
03-4995.90-0010	Direct Vehicle and Equipment Recovery Operations
03-9003.02-0001	Manage Accident Risk in Unit Operations
03-9003.03-0001	Supervise the Management of Accident Risk in Unit Operations
04-5030.00-2013	Implement Mission-Oriented Protective Posture Based on Threat or Direction
O4-3303.02-0040	Navigate with a Compass and Map

55-2-C325.34-0001Receive External Sling Load Resupply

Individual Task(s)	
850-001-2000(SL2)	Employ Accident Prevention Measures and Risk Mgt Process

Individual Task(s)

101-92Y-0002(SL3) Plan Tactical Re-Supply Operations 850-001-3001(SL3) Control Mission Safety Hazard

Enlisted MOS: COM Skill Level: 4

Individual Task(s)

101-92Y-0001(SL4) Supervise Supply Activities

151-357-0001(SL4) Supervise CSS Functions During Platoon Operations

850-001-4001(SL4) Integrate Risk Mgt Into Platoon

Officer MOS: COM Skill Level: Pre-Commissioned

Individual Task(s)

01-9001.19-0002 Take Charge of a Company, Staff Section, or Equivalent Sized Organization

03-9003.02-0001 Manage Accident Risk in Unit Operations

03-9003.03-0001 Supervise the Management of Accident Risk in Unit Operations

63-2-8002.34-0001 Perform Personnel and Administrative Predeployment Activities

Enlisted MOS: COM Skill Level: 2

Individual Task(s)

850-001-2000(SL2) Employ Accident Prevention Measures and Risk Mgt Process

Enlisted MOS: COM Skill Level: 3

Individual Task(s)

850-001-3001(SL3) Control Mission Safety Hazard

Enlisted MOS: COM Skill Level: 4

Individual Task(s)

805C-PAD-1245(SL4 Support Unit And Family Readiness Through The Army Family Team Building (AFTB)

Program

805C-PAD-4357(SL4 Manage Subordinate Soldier's Deployment Requirements

850-001-4001(SL4) Integrate Risk Mgt Into Platoon

63-2-8003.34-0001 Perform Predeployment Training Activities

Enlisted MOS: COM Skill Level: 2

Individual Task(s)

850-001-2000(SL2) Employ Accident Prevention Measures and Risk Mgt Process

Individual Task(s)

850-001-3001(SL3) Control Mission Safety Hazard

Enlisted MOS: COM Skill Level: 4

Individual Task(s)

850-001-4001(SL4) Integrate Risk Mgt Into Platoon

63-2-8004.34-0001 Perform Predeployment Supply Activities

Enlisted MOS: COM Skill Level: 2

Individual Task(s)

850-001-2000(SL2) Employ Accident Prevention Measures and Risk Mgt Process

Enlisted MOS: COM Skill Level: 3

Individual Task(s)

850-001-3001(SL3) Control Mission Safety Hazard

Enlisted MOS: COM Skill Level: 4

Individual Task(s)

850-001-4001(SL4) Integrate Risk Mgt Into Platoon

63-2-8005.34-0001 Perform Predeployment Maintenance Activities

Enlisted MOS: COM Skill Level: 2

Individual Task(s)

091-CLT-4029(SL2) Supervise Preventive Maintenance Checks and Services (PMCS) 850-001-2000(SL2) Employ Accident Prevention Measures and Risk Mgt Process

Enlisted MOS: COM Skill Level: 3

Individual Task(s)

850-001-3001(SL3) Control Mission Safety Hazard

Enlisted MOS: COM Skill Level: 4

Individual Task(s)

091-CLT-3009(SL4) Supervise Maintenance Operations 850-001-4001(SL4) Integrate Risk Mgt Into Platoon

63-2-8006.34-0001 Prepare Vehicles and Equipment for Deployment

Enlisted MOS: COM Skill Level: 2

Individual Task(s)

ARTEP 34-393-30-MTP

551-88N-0002(SL2) Prepare for Unit Movement

850-001-2000(SL2) Employ Accident Prevention Measures and Risk Mgt Process

Enlisted MOS: COM Skill Level: 3

Individual Task(s)

551-88N-0004(SL3) Coordinate Unit Movement 850-001-3001(SL3) Control Mission Safety Hazard

Enlisted MOS: COM Skill Level: 4

Individual Task(s)

551-88N-0003(SL4) Plan Unit Move

850-001-4001(SL4) Integrate Risk Mgt Into Platoon

63-2-8007.34-0001 Prepare Unit for Nontactical Move

Enlisted MOS: COM Skill Level: 1

Individual Task(s)

071-329-1030(SL1) Navigate from One Point on the Ground to Another Point While Mounted

551-88M-0005(SL1) Operate a Vehicle in a Convoy

Enlisted MOS: COM Skill Level: 2

Individual Task(s)

091-CLT-4029(SL2) Supervise Preventive Maintenance Checks and Services (PMCS) 101-92Y-0006(SL2) Inspect equipment for accountability, cleanliness, and serviceability PLAN CONVOY SECURITY OPERATIONS 191-379-4407(SL2) PLAN STRAGGLER CONTROL OPERATIONS 191-379-4412(SL2) 551-88N-0002(SL2) Prepare for Unit Movement

850-001-2000(SL2) Employ Accident Prevention Measures and Risk Mgt Process

Enlisted MOS: COM Skill Level: 3

Individual Task(s)

551-88M-0001(SL3) Lead a Convoy Serial/March Unit 551-88N-0004(SL3) Coordinate Unit Movement Control Mission Safety Hazard 850-001-3001(SL3)

Enlisted MOS: COM Skill Level: 4

Individual Task(s)

091-CLT-3009(SL4) Supervise Maintenance Operations

PERFORM DUTIES AS CONVOY COMMANDER 551-721-4326(SL4)

551-88N-0003(SL4) Plan Unit Move

850-001-4001(SL4) Integrate Risk Mgt Into Platoon

63-2-8008.34-0001 Conduct Nontactical Road March

Individual Task(s)

071-329-1030(SL1) Navigate from One Point on the Ground to Another Point While Mounted

113-637-2001(SL1) Communicate via a Tactical Radio 551-88M-0005(SL1) Operate a Vehicle in a Convoy

Enlisted MOS: COM Skill Level: 2

Individual Task(s)

091-CLT-4029(SL2) Supervise Preventive Maintenance Checks and Services (PMCS)

191-376-4110(SL2) Provide In-Transit Security

191-379-4407(SL2) PLAN CONVOY SECURITY OPERATIONS

191-379-4412(SL2) PLAN STRAGGLER CONTROL OPERATIONS

850-001-2000(SL2) Employ Accident Prevention Measures and Risk Mgt Process

Enlisted MOS: COM Skill Level: 3

Individual Task(s)

551-88M-0001(SL3) Lead a Convoy Serial/March Unit 850-001-3001(SL3) Control Mission Safety Hazard

Enlisted MOS: COM Skill Level: 4

Individual Task(s)

091-CLT-3009(SL4) Supervise Maintenance Operations

551-721-4326(SL4) PERFORM DUTIES AS CONVOY COMMANDER

850-001-4001(SL4) Integrate Risk Mgt Into Platoon

63-2-8009.34-0001 Perform Sea Port of Embarkation Activities for Deployment

Enlisted MOS: COM Skill Level: 2

Individual Task(s)

101-92Y-0006(SL2) Inspect equipment for accountability, cleanliness, and serviceability

551-88N-0002(SL2) Prepare for Unit Movement

850-001-2000(SL2) Employ Accident Prevention Measures and Risk Mgt Process

Enlisted MOS: COM Skill Level: 3

Individual Task(s)

551-88N-0004(SL3) Coordinate Unit Movement 850-001-3001(SL3) Control Mission Safety Hazard

Enlisted MOS: COM Skill Level: 4

Individual Task(s)

850-001-4001(SL4) Integrate Risk Mgt Into Platoon

63-2-8010.34-0001 Perform Aerial Port of Embarkation Activities for Deployment

Individual Task(s)

101-92Y-0006(SL2) Inspect equipment for accountability, cleanliness, and serviceability

551-88N-0002(SL2) Prepare for Unit Movement

850-001-2000(SL2) Employ Accident Prevention Measures and Risk Mgt Process

Enlisted MOS: COM Skill Level: 3

Individual Task(s)

551-88N-0004(SL3) Coordinate Unit Movement 850-001-3001(SL3) Control Mission Safety Hazard

Enlisted MOS: COM Skill Level: 4

Individual Task(s)

551-88N-0003(SL4) Plan Unit Move

850-001-4001(SL4) Integrate Risk Mgt Into Platoon

63-2-8011.34-0001 Perform Aerial Port of Debarkation Activities for Deployment

Enlisted MOS: COM Skill Level: 2

Individual Task(s)

101-92Y-0006(SL2) Inspect equipment for accountability, cleanliness, and serviceability

551-88N-0002(SL2) Prepare for Unit Movement

850-001-2000(SL2) Employ Accident Prevention Measures and Risk Mgt Process

Enlisted MOS: COM Skill Level: 3

Individual Task(s)

551-88N-0004(SL3) Coordinate Unit Movement 850-001-3001(SL3) Control Mission Safety Hazard

Enlisted MOS: COM Skill Level: 4

Individual Task(s)

850-001-4001(SL4) Integrate Risk Mgt Into Platoon

63-2-8013.34-0001 Prepare Equipment Reception Team for Tactical Road March

Enlisted MOS: COM Skill Level: 2

Individual Task(s)

551-88N-0002(SL2) Prepare for Unit Movement

850-001-2000(SL2) Employ Accident Prevention Measures and Risk Mgt Process

Individual Task(s)

551-88N-0004(SL3) Coordinate Unit Movement

63-2-8015.34-0001 Perform Redeployment Training Activities

Enlisted MOS: COM Skill Level: 2

Individual Task(s)

805C-PAD-2461(SL2 Maintain Accountability of Personnel (Status Report)

Enlisted MOS: COM Skill Level: 4

Individual Task(s)

805C-PAD-1245(SL4 Support Unit And Family Readiness Through The Army Family Team Building (AFTB)

Program

63-2-8017.34-0001 Perform Redeployment Maintenance Activities

Enlisted MOS: COM Skill Level: 2

Individual Task(s)

091-CLT-4029(SL2) Supervise Preventive Maintenance Checks and Services (PMCS) 850-001-2000(SL2) Employ Accident Prevention Measures and Risk Mgt Process

Enlisted MOS: COM Skill Level: 4

Individual Task(s)

091-CLT-3009(SL4) Supervise Maintenance Operations

63-2-8019.34-0001 Perform Sea Port of Embarkation Activities for Redeployment

Enlisted MOS: COM Skill Level: 2

Individual Task(s)

091-CLT-4029(SL2) Supervise Preventive Maintenance Checks and Services (PMCS)

101-92Y-0004(SL2) Enforce Property Accountability Policies

101-92Y-0005(SL2) Enforce Compliance with Property Accountability Policies

101-92Y-0006(SL2) Inspect equipment for accountability, cleanliness, and serviceability

850-001-2000(SL2) Employ Accident Prevention Measures and Risk Mgt Process

Enlisted MOS: COM Skill Level: 3

Individual Task(s)

850-001-3001(SL3) Control Mission Safety Hazard

Enlisted MOS: COM Skill Level: 4

Individual Task(s)

091-CLT-3009(SL4) Supervise Maintenance Operations

850-001-4001(SL4) Integrate Risk Mgt Into Platoon

63-2-8021.34-0001 Perform Aerial Port of Debarkation Activities for Redeployment

Enlisted MOS: COM Skill Level: 2

Individual Task(s)

101-92Y-0006(SL2) Inspect equipment for accountability, cleanliness, and serviceability

551-88N-0002(SL2) Prepare for Unit Movement

850-001-2000(SL2) Employ Accident Prevention Measures and Risk Mgt Process

Enlisted MOS: COM Skill Level: 3

Individual Task(s)

551-88N-0004(SL3) Coordinate Unit Movement 850-001-3001(SL3) Control Mission Safety Hazard

Enlisted MOS: COM Skill Level: 4

Individual Task(s)

850-001-4001(SL4) Integrate Risk Mgt Into Platoon

63-2-8023.34-0001 Perform Sea Port of Debarkation Activities for Redeployment

Enlisted MOS: COM Skill Level: 2

Individual Task(s)

101-92Y-0006(SL2) Inspect equipment for accountability, cleanliness, and serviceability

551-88N-0002(SL2) Prepare for Unit Movement

850-001-2000(SL2) Employ Accident Prevention Measures and Risk Mgt Process

Enlisted MOS: COM Skill Level: 3

Individual Task(s)

551-88N-0004(SL3) Coordinate Unit Movement 850-001-3001(SL3) Control Mission Safety Hazard

Enlisted MOS: COM Skill Level: 4

Individual Task(s)

850-001-4001(SL4) Integrate Risk Mgt Into Platoon

63-2-8024.34-0001 Perform Demobilization Station Activities

Enlisted MOS: COM Skill Level: 2

Individual Task(s)

101-92Y-0004(SL2) Enforce Property Accountability Policies

101-92Y-0006(SL2) Inspect equipment for accountability, cleanliness, and serviceability

551-88N-0002(SL2) Prepare for Unit Movement

805C-PAD-2461(SL2 Maintain Accountability of Personnel (Status Report)

Enlisted MOS: COM Skill Level: 3

Individual Task(s)

551-88N-0004(SL3) Coordinate Unit Movement

Enlisted MOS: COM Skill Level: 4

Individual Task(s)

551-88N-0003(SL4) Plan Unit Move

63-2-8025.34-0001 Conduct Integration Activities

Enlisted MOS: COM Skill Level: 1

Individual Task(s)

113-637-2001(SL1) Communicate via a Tactical Radio

Enlisted MOS: COM Skill Level: 2

Individual Task(s)

805C-PAD-2461(SL2 Maintain Accountability of Personnel (Status Report)

Enlisted MOS: COM Skill Level: 4

Individual Task(s)

151-357-0002(SL4) Coordinate Combat Service Support (CSS) Operations 159-200-2020(SL4) Integrate threat capabilities into mission planning.

63-2-8026.34-0001 Conduct Staging Activities

Enlisted MOS: COM Skill Level: 1

Individual Task(s)

071-331-0815(SL1) Practice Noise, Light, and Litter Discipline

Enlisted MOS: COM Skill Level: 2

Individual Task(s)

805C-PAD-2461(SL2 Maintain Accountability of Personnel (Status Report)

63-2-8027.34-0001 Plan Unit Mobilization in a Peacetime Environment

Enlisted MOS: COM Skill Level: 2

Individual Task(s)

551-88N-0002(SL2) Prepare for Unit Movement

ARTEP 34-393-30-MTP

850-001-2000(SL2) Employ Accident Prevention Measures and Risk Mgt Process

Enlisted MOS: COM Skill Level: 3

Individual Task(s)

551-88N-0004(SL3) Coordinate Unit Movement

Enlisted MOS: COM Skill Level: 4

Individual Task(s)

551-88N-0003(SL4) Plan Unit Move

850-001-4001(SL4) Integrate Risk Mgt Into Platoon

63-2-8028.34-0001 Plan Unit Deployment Activities Upon Receipt of a Warning Order

Enlisted MOS: COM Skill Level: 2

Individual Task(s)

101-92Y-0006(SL2) Inspect equipment for accountability, cleanliness, and serviceability

551-88N-0002(SL2) Prepare for Unit Movement

850-001-2000(SL2) Employ Accident Prevention Measures and Risk Mgt Process

Enlisted MOS: COM Skill Level: 3

Individual Task(s)

551-88N-0004(SL3) Coordinate Unit Movement

Enlisted MOS: COM Skill Level: 4

Individual Task(s)

101-92Y-0001(SL4) Supervise Supply Activities

551-88N-0003(SL4) Plan Unit Move

850-001-4001(SL4) Integrate Risk Mgt Into Platoon

63-2-8029.34-0001 Plan Unit Redeployment

Enlisted MOS: COM Skill Level: 2

Individual Task(s)

850-001-2000(SL2) Employ Accident Prevention Measures and Risk Mgt Process

Enlisted MOS: COM Skill Level: 3

Individual Task(s)

551-88N-0004(SL3) Coordinate Unit Movement 850-001-3001(SL3) Control Mission Safety Hazard

Enlisted MOS: COM Skill Level: 4

Individual Task(s)

551-88N-0003(SL4) Plan Unit Move

850-001-4001(SL4) Integrate Risk Mgt Into Platoon

71-3-C231.34-0001Perform Risk Management Procedures

Enlisted MOS: COM Skill Level: 2

Individual Task(s)

850-001-2000(SL2) Employ Accident Prevention Measures and Risk Mgt Process

Enlisted MOS: COM Skill Level: 3

Individual Task(s)

850-001-3001(SL3) Control Mission Safety Hazard

Enlisted MOS: COM Skill Level: 4

Individual Task(s)

850-001-4001(SL4) Integrate Risk Mgt Into Platoon

71-3-C232.34-0001Maintain Operations Security

Enlisted MOS: COM Skill Level: 1

Individual Task(s)	
052-191-1361(SL1)	CAMOUFLAGE YOURSELF AND YOUR INDIVIDUAL EQUIPMENT
052-191-1362(SL1)	CAMOUFLAGE EQUIPMENT
071-331-0815(SL1)	Practice Noise, Light, and Litter Discipline
113-637-2001(SL1)	Communicate via a Tactical Radio
301-371-1050(SL1)	IMPLEMENT OPERATIONS SECURITY (OPSEC) MEASURES

Enlisted MOS: COM Skill Level: 3

Individual Task(s)

052-195-3066(SL3) DIRECT CONSTRUCTION OF NONEXPLOSIVE OBSTACLES

551-88M-0001(SL3) Lead a Convoy Serial/March Unit

Enlisted MOS: COM Skill Level: 4

Individual Task(s)

551-721-4326(SL4) PERFORM DUTIES AS CONVOY COMMANDER

Figure 2-4. Individual Task to Collective Task.

CHAPTER 3

Mission Outlines / Training Plans

- 3-1. <u>General.</u> The mission outline illustrates the relationships between the missions and their supporting tasks. The outline provides the trainer a diagram of the unit mission, example FTX and STXs, and the collective tasks that comprise them.
- 3-2. <u>Long-range planning.</u> Long-range planning allows commanders to provide timely input to the Army's various training resource systems and to provide a general direction for the training programs. The long-range plan consists of a calendar covering the planning period and the commander's formal guidance. To develop a long-range plan, the commander must first develop the unit's METL and conduct a training assessment. These two actions are the two principal inputs at the beginning of the planning process. FM 25-100 and other FM 25-Series manuals provide guidance on developing a unit's METL.
- a. Develop Unit METL. The first step in developing a METL is analyzing all specified and implied missions and other guidance. Next, the unit's wartime mission is restated. After analyzing the unit's missions and external directives, a list of tasks is identified that must be accomplished if the unit is to successfully accomplish its wartime mission. Subordinate commanders and key NCOs participate in selecting the tasks. The task list is developed using the missions contained in Chapter 2 of the MTP; missions assigned to the battalion by contingency plans; and missions directed by higher headquarters' guidance. The commander reviews the task list and selects tasks essential to the unit's wartime mission. The selected tasks are forwarded to the next higher headquarters for approval. The tasks selected are the unit's METL, Figure 3-1.

(1) INT	ELLIGENCE.
	Develop intelligence estimates.
	NEUVER.
1.	Perform advance and quartering party activities.
2.	Establish company command post.
3.	Coordinate movement of subordinate elements.
4.	Supervise establishment of subordinate elements and company headquarters.
	Establish logistics operations centers and administrative areas.
(3) MOI	BILITY AND SURVIVABILITY.
1.	Supervise operations security program.
2.	Supervise nuclear, biological, and chemical defense operations.
(4) CON	MBAT SERVICE SUPPORT.
1.	Coordinate internal logistics.
2.	Combat battlefield stress.
	Perform risk management procedures.
	Provide personnel service support.
	Provide administrative service support.
	Conduct command religious support program.
(5) COM	IMAND AND CONTROL.
1.	Conduct mission analysis.
2.	Conduct intelligence preparation of the battlefield.
3.	Formulate feasible courses of action (S2/S3 Section).
4.	Provide intelligence support (S2/S3 Section).
5.	Develop personnel estimate (S1 Section).
6.	Develop logistics estimate.
7.	Develop support operations estimate.
8.	Develop supporting commander's operations estimate. Conduct hasty risk management
	(General assessment to support estimate).
9.	Prepare OPLAN/OPORD and annexes. Conduct deliberate risk management (detailed
	assessment to support OPLAN/OPORD).
	Develop road movement order.
	Develop occupation plan.
	Plan battalion area tactical operations.
	Plan rear area operations.
	Establish communications.
	Maintain communications.
	Provide command and control.
	Operate base cluster operations.
	Direct response to threat actions.
19.	Direct area damage control operations.

Figure 3-1. Example Battalion METL.

- b. Establish Training Objectives. After the METL is identified, the commander establishes training objectives. The training objectives are conditions and standards that describe the situation or environment and ultimate outcome criteria the unit must meet to successfully perform the tasks. Training objectives and standards for METL can be obtained from the MTP, STP, higher headquarters command guidance, and local SOP.
- c. Conduct Training Assessment. The training assessment is the commander's continuous comparison of the unit's current proficiency with the proficiency required to fight and win on the battlefield. The commander, his staff, and subordinate commanders assess the organization's current proficiency on mission essential tasks against the

required standard. The commander then indicates the current proficiency by rating each task as "T" (Trained), "P" (Practice Needed), "U" (Untrained), or "?" (Unknown). The outcome of the training assessment identifies the unit's training requirements, Figure 3-2.

		CURRENT TRAINING STATUS BATTLEFIELD OPERATING SYSTEMS				TRAINING STRATEGY			
	Intel	Maneuver	Fire Support	Mob & Surv	Air Defense	CSS	C2	Overall	
Mission Essential Tasks									
Supervise operations security program	P	Т	P	P	T	U	U	P	
Coordinate internal logistics	P	Т	Т	P	U	Т	Т	Т	
Conduct mission analysis	U	P	T	T	T	P	T	T	
Conduct intelligence preparation of the battlefield	?	U	?	?	?	?	?	?	
Legend: T	- Trained	l P - Practi	ce Needed	U - Un	trained	? - Statu	s Unkı	nown	

Figure 3-2. Sample Commander's Training Assessment.

- d. Develop Training Strategy and Commander's Guidance. The training strategy is developed using the outcome from the training assessment. With the training strategy, the commander and his staff establish training priorities by determining the minimum frequency each mission essential task will be trained during the upcoming planning period. It includes the commander's guidance that incorporates the commander's training vision. To develop unit goals, the commander must:
 - (1) Review higher commander's goals.
- (2) Spell out in real-world terms what his unit will do to comply with the goals of higher commanders.
- (3) List in broad terms his own goals for the unit. Figure 3-3 provides a sample of battalion goals.

Attain and sustain proficiency in all MTP missions.

Maintain a 90 percent OR rate.

Attain and sustain a 100 percent crew qualification.

Figure 3-3. Example Battalion Goals.

e. Establish Training Priorities. Priorities are established for training METL tasks by basing the priorities on training status, the criticality of the task and the relative training emphasis the task should receive. Figure 3-4 provides a sample training priority list.

TASK	SOURCE	TRAINING PRIORITY
Conduct Mission Analysis	MTP	2
Formulate Feasible Courses of Action	MTP	3
Develop Intelligence Estimate	MTP	4
Develop Personnel Estimate	MTP	5
Command and Control	MTP	1

Figure 3-4. Example Training Priority

- f. Prepare long-range Planning Calendar. The long-range planning calendar is the coordinating tool for long-range planning. It is structured by long-range training events to identify time periods available for training mission essential tasks. The long-range planning calendar projects training events and activities of the unit for the upcoming 12 to 18 months. To prepare a long-range calendar, follow the steps outlined below:
- (1) Select training events and activities to train the missions. At battalion level, the commander must project events that will enable him to achieve his goals.
- (2) Assign time for subordinate units to train. Subordinate leaders must be allowed to develop their training programs in support of the battalion-training program.
- (3) Examine various training alternatives to make optimum use of the training support available to the unit. Available training resources must be compared against higher headquarters directed training, battalion directed training events, and subordinate level projected training events.
- (4) Obtain approval of long-range plans from higher headquarters for logistical support.
- (5) Issue guidance. Training guidance is issued to the staff and subordinate units with the long-range training calendar. This training guidance supplements the long-range training calendar and generally includes:
 - (a) Training policies.
 - (b) Types of mandatory training.
 - (c) Training resource guidance.

- (d) Quotas for centralized training (schools).
- (e) Training goals.
- 3-3. Short-range planning. A short-range plan is prepared to address the immediate future (3 months). Short-range planning develops specific training objectives based on the goals and guidance prepared during long-range planning. The short-range plan adds more detail and may modify the long-range plan based on current assessments. Prepare the short-range plan as described below:
- a. Review the training program, current unit proficiency, resources, and training environment.
- (1) Review the training program described in the long-range planning process. This review determines if assessments made during long-range planning are still valid.
- (2) Review previous short-range planning calendars for training accomplished, training preempted and lessons learned.
 - (3) Review current unit proficiency to update priorities.
- (4) Review resources to determine if it is still possible to execute the program described on the long-range planning calendar.
- (5) Review training environment again in this phase of planning because it takes on added importance as training events and activities approach. Factors that affect the training environment and that collectively impact on the training program are:
 - (a) Personnel assigned.
 - (b) Personnel turbulence.
 - (c) Morale.
 - (d) Education programs.
 - (e) Mandatory training.
 - (f) Visits, inspections, and tests.
 - (g) Supplies and equipment.
 - (h) Non-mission related activities.
 - (i) Other programs.

- b. Develop a detailed plan of action for short-range training plans. Prepare the detailed plan of action as described below:
- (1) Examine events scheduled on the long-range training plan to determine if they are still valid.
 - (2) Transfer valid events to a short-range training-planning calendar.
 - (3) Determine desired outcomes for scheduled events.
 - (4) Analyze missions to determine related individual, leader, and collective tasks.
- (5) Determine if there are any weaknesses. Select tasks to correct these identified weaknesses and to sustain selected individual, leader and unit strengths, as necessary.
- (6) Select the specific training objectives for missions and tasks to be trained. The T&EOs in Chapter 5 provide the commander with the training objectives.
- (7) Prepare a short-range training planning calendar or 3 monthly schedules. The short-range training-planning calendar provides a detailed plan of action for the specified period.
 - (8) Review short-range plans with higher HQ.
- (9) Issue guidance. This guidance specifically addresses how training will be accomplished.
- 3-4. <u>Near-term planning.</u> The final phase of planning is the execution of training. Using the short-range plan, prepare weekly training schedules.
- a. Review the training program, unit proficiency, resources, and training environment. As in long-range and short-range planning, this review determines if previous assessments are still valid.
- b. Finalize plans based upon the review of the training program. Determine the best sequence for training tasks, and complete the final coordination of the training events and activities.
- c. Prepare trainers, O/Cs, OPFOR, and support personnel to know what is being trained, why it is being trained, and what their role in the training will be.
- 3-5. <u>Developing training exercises.</u> This section provides general procedures for the battalion staff to use for FTX preparation and for the battalion supporting STXs.

Exercise plans are normally prepared during preparation of the short-range plan. Prepare the exercises as described below:

- a. Selection of Missions and Tasks for Training. This was accomplished during the development of the long-range plan and refined during the development of the short-range plan.
 - b. Site Selection. Confirm selection of a training area.
- c. Scenario Development. After missions and tasks are selected, prepare a detailed scenario for the exercise.
- (1) List the missions, tasks, and events in the preferred sequence of occurrence.
- (2) Identify events necessary for the control of the exercise. These events would normally include issuance of orders, AARs, and any other administrative or logistics action necessary to conduct the exercise.
- (3) Prepare the exercise overlays that show the sequence of actions and terrain to be used for each event.
- (4) Determine the estimated time for each event using the overlay and scenario. The total time is determined to ensure that the scenario can be completed in the time allocated for the exercise.
- d. Selection of O/Cs and OPFOR. O/Cs and OPFOR are normally required for every FTX and STX when MILES is used. It is difficult for a battalion to provide these from its own resources. When O/Cs and OPFOR must be provided from within the battalion, unit leaders may have to serve as the O/Cs for their units and the OPFOR may be selected from personnel or units not essential for attainment of the exercise objectives. Ideally, the higher headquarters should provide O/Cs and OPFOR.
- e. Preparation of the Control Plan. Control plans are developed to coordinate the actions of the training units, OPFOR, and O/Cs. The scenario is used and a detailed control plan is prepared. The control plan consist of:
 - (1) Detailed schedules of OPFOR actions.
 - (2) Detailed instructions for the OPFOR.
 - (3) Detailed schedule of activities for units.
- (4) OPORDs and FRAGOs for friendly units. Normally, friendly unit actions are controlled through the issuance of OPORDs and FRAGOs.

- f. Preparation of the Evaluation Plan. All training is evaluated, either internally or externally. The evaluation plan identifies the tasks to be evaluated, by whom, and at what time. The evaluation will consist of:
 - (1) Specific instructions for the O/Cs.
 - (2) A sequential list of T&EOs to be evaluated by each O/C.
 - (3) Detailed time schedules for evaluation and AARs.
- 3-6. <u>Mission Outline</u>. Since unit training is mission oriented, the mission outline shows how task training contributes to the ability of the unit to perform its missions. The mission outline, Figure 3-5, provides the commander with a visual outline of a unit mission in the format that facilitates the planning and management of training.

MILITARY INTELLIGENCE COMPANY SEP BDE (ENHANCED) MISSION OUTLINE PROVIDE INTELLIGENCE SUPPORT

FTX CONDUCT COMPANY OPERATIONS 34-2-E0001

STX PROVIDE INTELLIGENCE 34-1-E0009	STX <u>DEPLOY/REDEPLOY</u> 34-1-E0010	STX PROTECT THE FORCE 34-1-E0011
Process Captured Documents and Equipment 19-3-3105.34-0001	Prepare the All Source Analysis System (ASAS) for Redeployment 34-4-0600	Conduct a Chemical Survey 03-2-C310.34-0001
Execute MI Company (ENHANCED BDE) Operations 34-2-9014	Plan Unit Redeployment 63-2-8029.34-0001	Conduct Thorough Decontamination Operations 03-2-C312.34-0001
Prepare Sensors Anti-Intrusion DT-561/GSQ, DT-562/GSQ, and DT 565-GSQ for Operation 34-4-0005	Deploy Counterintelligence Team 34-5-0914	Use Passive Air Defense Measures 44-3-C220.34-0001
Employ Remotely Monitored Battlefield Sensor System (REMBASS) 34-4-0007	Redeploy Counterintelligence Team 34-5-0916	Conduct Operational Decontamination 03-3-C224.34-0001
Figure 3-5. F	Provide Intelligence Support Mission	Outline Part I

Emplace Antenna Group OE-239 34-4-0008	Plan Unit Deployment Activities Upon Receipt of a Warning Order 63-2-8028.34-0001	Prepare For Operations Under NBC Conditions 03-3-C201.34-0001	
Prepare the Repeater for Operation 34-4-0009	Perform Personnel and Administrative Predeployment Activities 63-2-8002.34-0001	Prepare For a Chemical Attack 03-3-C202.34-0001	
Emplace the Repeater for Operation 34-4-0010	Perform Predeployment Training Activities 63-2-8003.34-0001	Take Active Combined Arms Air Defense Measures Against Hostile Aerial Platforms 44-3-C221.34-0001	
Recover the Repeater 34-4-0011	Prepare Vehicles and Equipment for Deployment 63-2-8006.34-0001	Prepare For a Nuclear Attack 03-3-C206.34-0001	
Operate the Portable Monitoring Set R-2016 34-4-0012	Prepare Unit for Nontactical Move 63-2-8007.34-0001	Respond To a Chemical Attack 03-3-C203.34-0001	
Operate Code Programmer, C- 10434/GSQ 34-4-0013	Perform Aerial Port of Embarkation Activities for Deployment 63-2-8010.34-0001	Prepare For a Friendly Nuclear Strike 03-3-C205.34-0001	
Conduct All Source Analysis System (ASAS) Operations 34-4-0602	Perform Sea Port of Embarkation Activities for Deployment 63-2-8009.34-0001	Cross a Radiologically Contaminated Area 03-3-C208.34-0001	
Establish the Radar Site (GSR) 34-5-0003	Conduct Nontactical Road March 63-2-8008.34-0001	React to Smoke Operations 03-3-C209.34-0001	
Conduct Search with Radar 34-5-0004	Perform Aerial Port of Debarkation Activities for Deployment 63-2-8011.34-0001	Respond to the Initial Effects of a Nuclear Attack 03-3-C223.34-0001	
Employ the Anti-Intrusion DT- 561/GSQ, DT-562/GSQ, and DT- 565/GSQ Sensors 34-4-0006	Plan Unit Mobilization in a Peacetime Environment 63-2-8027.34-0001	Respond to the Residual Effects of a Nuclear Attack 03-3-C222.34-0001	
Recover the Sensors (Remotely Monitored Battlefield Sensor System [REMBASS]) 34-4-0014	Prepare Equipment Reception Team for Tactical Road March 63-2-8013.34-0001	Cross a Chemically Contaminated Area 03-3-C226.34-0001	
Figure 3-5. Provide Intelligence Support Mission Outline Part I (continued)			

Conduct Mobile Integrated Tactical Terminal (MITT) Operations Within the Ace 34-4-1700	Perform Aerial Port of Debarkation Activities for Redeployment 63-2-8021.34-0001	Construct Wire Entanglements 05-3-0301.34-0001
Establish Interrogation Site 34-5-0205	Conduct Staging Activities 63-2-8026.34-0001	Conduct Chemical Reconnaissance 03-3-C225.34-0001
Conduct Interrogation Support Operations 34-5-0214	Perform Redeployment Maintenance Activities 63-2-8017.34-0001	Camouflage Vehicles and Equipment 05-2-C301.34-0001
Use a Linguist While Conducting an Interrogation 34-5-0917	Perform Sea Port of Embarkation Activities for Redeployment 63-2-8019.34-0001	Disable Critical Equipment/Material 05-3-0210.34-0001
Prepare for Counterintelligence Operations 34-5-0913	Perform Demobilization Station Activities 63-2-8024.34-0001	Construct a Protective Obstacle 05-3-C230.34-0001
Perform Counterintelligence Operations 34-5-0915	Perform Sea Port of Debarkation Activities for Redeployment 63-2-8023.34-0001	Prepare Crew Served Weapons Fighting Positions 05-5-0302.34-0001
Conduct Intelligence Preparation of the Battlefield (IPB) (BDE) 34-6-2003	Conduct Integration Activities 63-2-8025.34-0001	
Produce Intelligence Products (BDE) 34-6-2004		
Disseminate Combat Information and Intelligence (BDE) 34-6-2005		
Direct Intelligence Operations (BDE) 34-6-2009		
Maintain the Current Enemy Situation (BDE) 34-6-2010		
Supervise Intelligence Operations (BDE) 34-6-2012		
Process Specific Information Requirements (SIR) Data (BDE) 34-6-2013		
Figure 3-5. Provide	e Intelligence Support Mission Outlin	e Part I (continued)

Provide Intelligence Support to Targeting (BDE) 34-6-2015		
Emplace the Analysis and Control Team (ACT) 34-6-2019		
Produce a Reconnaissance, Intelligence, Surveillance and Target Acquisition (RISTA) Plan (BDE) 34-6-2020		
Emplace the Mobile Integrated Tactical Terminal (MITT) Within the Ace 34-4-1701		
Displace the Mobile Integrated Tactical Terminal (MITT) 34-4-1702		
Employ Security Measures (BDE) 34-6-0405		
Displace the Analysis and Control Team (ACT) 34-6-2018		
Figure 3-5. Provide	e Intelligence Support Mission Outlin	e Part I (continued)

STX COMMUNICATE 34-1-E0012	STX <u>MOVE</u> 34-1-E0013	STX SUSTAIN/MAINTAIN/ RESUPPLY 34-1-E0014		
Install/Operate/Maintain Frequency Modulated Radio Retransmission Station 11-5-0104.34-0001	Perform a Tactical Road March 07-3-C227.34-0001	Perform Field Sanitation Functions 08-2-R315.34-0001		
Establish the Trojan Spirit Operational Site 34-4-1201	Perform Passage of Lines 07-3-C229.34-0001	Perform Unit Graves Registration (GRREG) Operations 10-2-C318.34-0001		
Establish and Operate a Single- Channel Voice Radio Net 11-3-C302.34-0001	Move Tactically 07-3-C211.34-0001	Receive Airdrop ReSupply 10-2-C319.34-0001		
Figure 3-5. Provide Intelligence Support Mission Outline Part II				

Install/Operate/Maintain a Single-	Occupy Assembly Area	Provide Company Supply	
Channel Voice Radio Station 11-5-0102.34-0001	07-3-C228.34-0001	Support 10-2-C320.34-0001	
Establish an Operational All Source Analysis System	Prepare the AN/TSQ-190 (V) Trojan Spirit for Deployment	Maintain Company Strength	
34-4-0601	34-4-1200	12-2-C321.34-0001	
Install/Operate/Maintain a Single Channel Ground and Airborne Radio System (SINCGARS) Frequency Hopping (FH) Net 11-3-1102.34-0001	Conduct a Convoy 55-2-C324.34-0001	Maintain Troop Morale and Combat Capability 12-2-338.34-0001	
Emplace Antenna Group OE-239 34-4-0008		Maintain Platoon Strength 12-3-C216.34-0001	
Prepare the AN/TSQ-190 (V) for		Perform Risk Management	
Trojan Spirit Operation 34-4-1202		Procedures 71-3-C231.34-0001	
Operate/Maintain/ Troubleshoot Platform with		Perform Predeployment Supply Activities	
Appliqué, Precision Light 11-5-0201.34-0001		63-2-8004.34-0001	
Operate/Maintain/ Troubleshoot Platform with		Perform Predeployment Maintenance Activities	
Appliqué, EPLRS, Precision Light 11-5-0202.34-0001		63-2-8005.34-0001	
Emplace the Analysis and		Treat Casualties	
Control Team (ACT) 34-6-2019		08-2-0003.34-0001	
		Transport Casualties 08-2-C316.34-0001	
		Conduct Company-Level Maintenance Operations [For	
		Unit without a Maintenance	
		Element 43-2-C336.34-0001	
		Receive External Sling Load ReSupply 55-2-C325.34-0001	
Eiguro 2.5 Duovido	Intelligence Support Mission Outlin		
Figure 3-5. Provide Intelligence Support Mission Outline Part II (continued)			

	Conduct Battlefield Stress Reduction and Prevention Procedures 08-2-R303.34-0001
	Combat Battlefield Stress 12-3-C215.34-0001
	Rearm/Resupply 17-3-1030.34-0001
	Handle Enemy Prisoners of War 19-3-3106.34-0001
Figure 3-5. Provide	Intelligence Support Mission Outline Part II (continued)

STX COMMAND AND CONTROL 34-1-E0015		
Conduct Troop-Leading Procedures 17-3-0065.34-0001		
108Establish Company Defensive Position 07-2-C314.34-0001		
Defend Unit Position 07-3-C212.34-0001		
Establish Unit Defense 07-3-C219.34-0001		
Operate the Company Command Post 17-2-3808.34-0002		
Perform Redeployment Training Activities 63-2-8015.34-0001		
Conduct Intelligence Functions for Deployment (BDE) 34-6-2032		
Maintain Operations Security 71-3-C232.34-0001		
Figure 3-5. Pr	ovide Intelligence Support Mission C	Outline Part III

CHAPTER 4

Training Exercise

4-1. <u>General</u>. Training exercises are used to train and practice the performance of collective tasks. This MTP contains a sample Situational Training Exercise (STX). It is designed to assist in developing, sustaining, and evaluating the unit's mission proficiency. Table 4-1 lists an example STX by title, exercise number, and page number.

TITLE	EXERCISE NUMBER	PAGE
Move	STX 34-3-E0013	4-1

Table 4-1. Situational Training Exercise

- 4-2. <u>Situational Training Exercise</u>. STXs are short, scenario driven, mission-oriented, tactical exercises that train a group of closely related collective tasks. The STX provides the information for training the tasks that make up the critical wartime mission. The STX does the following important functions:
 - a. Provides repetitive training on the missions.
 - b. Allows training to focus on identified weaknesses.
- c. Allows the unit to practice the collective tasks before conducting a higher echelon FTX.
- d. Saves time by providing a majority of the information needed to develop a vehicle for training.

Military Intelligence Platoon STX 34-3-E0013 Move

- 1. Objective. This example STX trains individual, collective, and leader tasks in the unit. It is used for internal and external evaluations.
- 2. Interface. This STX supports the company FTX 34-2-E0001, Conduct Company Operations
- 3. Training.

- a. Guidance. The Trainer should review the individual, collective, and leader tasks performed during the STX. Then determine which tasks may require initial or refresher training.
- (1) Individual training. Individual training should be soldier's manual tasks required to support this STX. The Individual-to-Collective Task Matrix in Chapter 2 should be used as a source for these individual tasks. Training should be hands-on and performance-oriented. During training, leaders assess soldiers' proficiency by evaluating task performance against the soldiers' manual standards, and provide feedback to the soldier. The individual training and evaluation program includes things such as common task tests and commander's evaluations
- (2) Collective training. Collective training should be on the collective tasks required for the STX. Battle/crew drills and STXs are key tools for squad and platoon collective training. As with individual tasks, drills should be trained to standard with feedback provided as required. Collective tasks that could support this STX and mission, as well as other missions, are in the Mission-to-Collective Tasks Matrix in Chapter 2 and the Move outline in Chapter 3.
- (3) Leader training. Leader training should be on the leader tasks required for the exercise as well as the individual tasks. Leader tasks are trained in the same manner as stated in paragraph 3(1) or by one or all of the following methods:
- (a) Classroom discussion on how to plan the exercise and implement unit SOPs. (FM 25-4, Chapter 2)
- (b) Map reconnaissance that assists in terrain analysis and war-gaming. (Use map of the area where the STX will be conducted.)
- (c) Terrain board or sand table exercises that permit simulations or miniatures to be used to gain three-dimensional perspective in war-gaming and/or rehearsing the exercise. (Model the terrain board or sand table to match the terrain where the exercise will be conducted).
- (d) Tactical exercises without troops allow leaders to train on the ground, practicing land navigation movement, reporting, and other leader actions. (FM 25-4, pages 40 through 44).
- (e) Simulations and war-gaming teach leaders as part of a continuing officer and noncommissioned officer development program.
- (f) Training extension courses present information and demonstrate how tasks are performed to standard using audiovisual equipment. (DA Pam 350-100)
- b. Training tips. Tips for training and general instructions on how to prepare and accomplish the STX are:

- (1) Know the requirements for infiltration (FM 7-70, paragraph 3-5), tactical movement (FM 7-70, paragraph 3-2), and consolidation and reorganization (FM 7-70, paragraphs 5-10 and 8-14).
- (2) Conduct a leader's reconnaissance of the training area with squad leaders to ensure that you do not make time consuming mistakes.
 - (3) Review the standards for the T&EOs that support this exercise
- (4) The exercise may be conducted with blank ammunition, without ammunition, or live fire. The use of ammunition is encouraged to add more realism to the exercise.
- (5) The exercise may be conducted with or without Multiple Integrated Laser Engagement Systems (MILES). MILES provides better feedback and should be used if available.
- (6) The exercise can be conducted under all environmental conditions, both day and night, with or without NBC. This scenario involves an active NBC environment.

4. General Situation.

- a. Contact with the enemy has been reestablished. Initial reports indicate that he is at 65 to 70 percent strength and has not been reinforced. His defensive positions are not well established. He has the capability for indirect fire and CAS. The enemy has used chemicals and will probably do so again. A move is ordered to assist elsewhere. The unit is acting as part of a larger force and has indirect fire available. Figure 4-1 illustrates the graphic scenario of task performance in this exercise.
- b. This exercise begins with the receipt of a company FRAGO and ends after consolidation and reorganization. An After Action Review (AAR) should be held after completing the reorganization. A final AAR should be conducted once all evaluation notes are compiled. If necessary, run portions of the exercise again until you are satisfied with your unit's performance. Table 4-2 provides a recommended sequence of T&EOs and time for each portion of the STX.

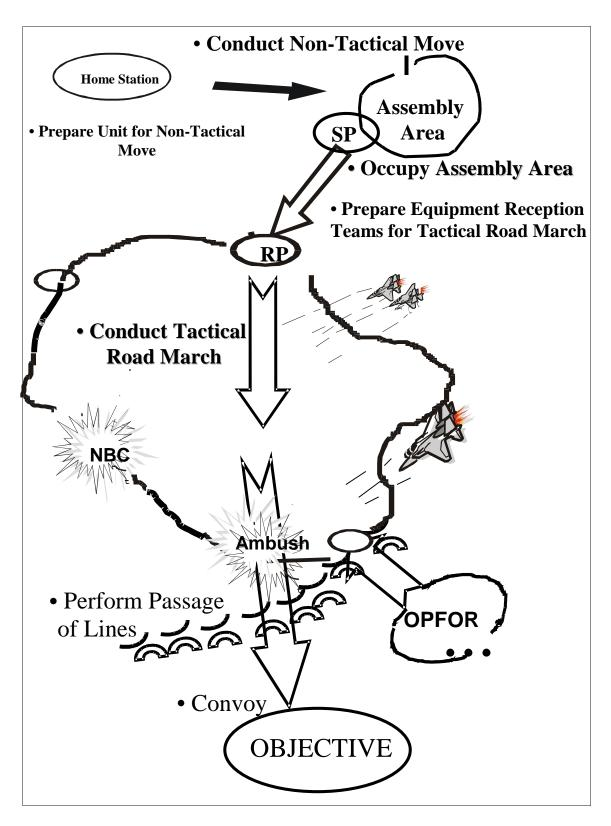


Figure 4-1. General FTX Scenario

SEQUENCE	EVENT	ESTIMATED TIME
1	Administrative Preparations	Pre FTX
2	Perform Risk Management	24 hrs.
3	Receive FRAGO	30 min
4	Conduct Mission Analysis	30 min.
5	Prepare Equipment	1 hr.
6	Occupy Assembly Area	30 min.
7	Issue Movement Order	20 min.
8	Intermediate AAR	30 min.
9	Conduct Non-Tactical Move	1 hr.
10	Intermediate AAR	1 hr.
11	Conduct Tactical Move	1 hr.
*12	React to Ambush	1 hr.
13	Final AAR	2 hrs.

^{*}Indicates these tasks are performed simultaneously with other tasks.

<u>NOTES</u>: Events are trained to standards, not time limitations. The time required to train an event varies based on METT-TC factors and the proficiency of the platoon. Additional time is required if large portions of the exercise are conducted at night, under limited visibility, or under MOPP conditions.

Table 4-2. Sequence of Events and Time for STX

5. Instructions for this STX are as follows:

- a. This STX should be initially trained and rehearsed slowly, on open terrain, during good visibility, and with frequent explanations and critiques by leaders. This simple execution, combined with a thorough prebrief and chalk talks, constitutes the "crawl" stage of STX training. The "walk" phase of this STX entails conducting the training at closer to normal rates, on more difficult terrain, and with stops for explanation and critiques only when problems occur (except for planned AARs). The STX is executed under conditions as close to those expected in combat as possible for the "run" phase. The run phase used should be full operational security, camouflage, realistic time frames, distances, challenging terrain, an aggressive OPFOR, NBC environment, and movement distances. This exercise is conducted at full speed after conducting building block training (individual training, drills) to reach the run level of execution.
- b. The T&EO standards for this exercise are in Chapter 5. These standards must be met to obtain the maximum benefits from the training.
- c. This exercise should be conducted on a recurring basis to sustain proficiency. However, since many of the T&EOs in this STX will be trained in other STXs, practice may occur through integration rather than retraining the STX.

6. Support Requirements.

- a. Ideally, the OPFOR replicates enemy forces in size and strength to realistically portray threat activities. (See Chapter 6).
- b. At least one evaluator should be assigned to control OPFOR activities. The evaluator evaluates OPFOR actions, ensures realism, stresses safety, and assesses loss and damage.
- c. OPFOR units should look and fight like the potential enemy. This assists soldiers in understanding threat tactics, doctrine, and weapons systems. (See Chapter 6)
- d. Minimum trainers/observer controllers: The company commander or platoon leader, who will be the trainer and primary evaluator, can conduct this exercise. At least one other observer controller is required with the OPFOR. Another platoon being trained or evaluated should be used as the platoon making the main attacks. This platoon will need an additional trainer or observer controller.

CHAPTER 5

Training and Evaluation Outlines

- 5-1. <u>Introduction</u>. This chapter contains the training and evaluation outlines for the unit. T&EOs are the foundation of the MTP and the collective training of the units. T&EOs are training objectives (task, conditions, and standards) for the collective tasks that support critical wartime operations. The unit must master designated collective tasks to perform its critical wartime operations. T&EOs may be trained separately, in an STX, in an FTX, or in live-fire exercises. For collective live-fire standards, the trainer needs to refer to the applicable gunnery manual for the appropriate course of fire. Those standards and courses of fire need to be integrated into the training exercise.
- 5-2. <u>Structure</u>. The T&EOs in this chapter are listed in Table 5-1. The Mission-to-Collective Task Matrix in Chapter 2 lists the T&EOs required to train the critical wartime missions according to their specific BOS.
- 5-3. <u>Format</u>. The T&EOs are prepared for every collective task that supports critical wartime operation accomplishment. Each T&EO contains the following items:
 - a. Element. This identifies the unit or unit element(s) that performs the task.
- b. Task. This is a description of the action to be performed by the unit, and provides the task number.
- c. References. These are in parenthesis following the task number. The reference which contains the most information (primary reference) about the task is listed first and underlined. If there is only one reference do not underline the reference.
- d. Iteration. Used to identify how many times the task is performed and evaluated during training. The "M" identifies when the task is performed in MOPP4.
- e. Commander/Leader Assessment. This is used by the unit leadership to assess the proficiency of the unit in performing the task to standard. Assessments are subjective in nature and use all available evaluation data and submit leader input to develop an assessment of the organization's overall capability to accomplish the task. Use the following ratings:
- (1) T Trained. The unit is trained and has demonstrated its proficiency in accomplishing the task to wartime standards.
- (2) P Needs practice. The unit needs to practice the task. Performance has demonstrated that the unit does not achieve standard without some difficulty or has failed to perform some task steps to standard.
- (3) U Untrained. The unit cannot demonstrate an ability to achieve wartime proficiency.

f. Condition. A statement of the situation or environment in which the unit is to do the collective task.

g. Task standard.

- (1) The task standard states the performance criteria that a unit must achieve to successfully execute the task. This overall standard should be the focus of training. It should be understood by every soldier.
- (2) The trainer or evaluator determines the unit's training status using performance observation measurements (where applicable) and his judgment. The unit must be evaluated in the context of the METT-T conditions. These conditions should be as similar as possible for all evaluated elements. This will establish a common base line for unit performance.
- h. Task Steps and Performance Measures. This is a listing of actions that is required to complete the task. These actions are stated in terms of observable performance for evaluating training proficiency. The task steps are arranged sequentially along with supporting individual tasks and their reference. Leader tasks within each T&EO are indicated by an asterisk (*). Under each task step are listed the performance measures that must be accomplished to correctly perform the task step. If the unit fails to correctly perform one of these task steps to standard, it has failed to achieve the overall task standard.
- i. GO/NO-GO column. This column is provided for annotating the platoon's performance of the task steps. Evaluate each performance measure for a task step and place an "X" in the appropriate column. A major portion of the performance measures must be marked a "GO" for the task step to be successfully performed.
- j. Task performance/evaluation summary block. This block provides the trainer a means of recording the total number of task steps and performance measures evaluated and those evaluated as "GO". It also provides the evaluator a means to rate the units demonstrated performance as a "GO" or "NO-GO". It also provides the leader with a historical record for five training iterations.
- k. Supporting Individual Tasks. This is a listing of all supporting individual tasks required to correctly perform the task. Listed are the reference, tasks number, and task title.
- I. OPFOR standards. These standards specify overall OPFOR performance for each collective task. These standards ensure that OPFOR soldiers accomplish meaningful training and force the training unit to perform its task to standard or "lose" to the OPFOR. The OPFOR standards specify
 what must be accomplished -- not
 how it must be accomplished.">https://www.how.nust.be//>
 how it must be accomplished. The OPFOR must always attain its task standards, using tactics consistent with the type of enemy they are portraying.

5-4. <u>Use</u>. The T&EOs can be used to train or evaluate a single task. Several T&EOs can be used to train or evaluate a group of tasks such as an STX or FTX.

Develop Intelligence	
Execute MI Company (ENHANCED BDE) Operations (34-2-9014)	5-6
Employ Security Measures (BDE) (34-6-0405)	5-12
Direct Intelligence Operations (BDE) (34-6-2009)	5-15
Prepare Sensors Anti-Intrusion DT-561/GSQ, DT-562/GSQ, and DT-565/GSQ for Operation	
(34-4-0005)	5-17
Employ the Anti-Intrusion DT-561/GSQ, DT-562/GSQ, and DT-565/GSQ Sensors (34-4-	
0006)	5-20
Employ Remotely Monitored Battlefield Sensor System (REMBASS) (34-4-0007)	5-24
Emplace Antenna Group OE-239 (34-4-0008)	5-29
Prepare the Repeater for Operation (34-4-0009)	
Emplace the Repeater for Operation (34-4-0010)	
Recover the Repeater (34-4-0011)	
Operate the Portable Monitoring Set R-2016 (34-4-0012)	
Operate Code Programmer, C-10434/GSQ (34-4-0013)	
Recover the Sensors (Remotely Monitored Battlefield Sensor System (REMBASS)) (34-4-	
0014)	5-48
Establish the Radar Site (GSR) (34-5-0003)	5-51
Conduct Search with Radar (34-5-0004)	5-54
Prepare the All Source Analysis System (ASAS) for Redeployment (34-4-0600)	
Establish an Operational All Source Analysis System (ASAS) After a Move (34-4-0601)	
Conduct All Source Analysis System (ASAS) Operations (34-4-0602)	
Produce Intelligence Products (BDE) (34-6-2004)	
Conduct Intelligence Preparation of the Battlefield (IPB) (BDE) (34-6-2003)	
Disseminate Combat Information and Intelligence (BDE) (34-6-2005)	
Maintain the Current Enemy Situation (BDE) (34-6-2010)	
Supervise Intelligence Operations (BDE) (34-6-2012)	
Process Specific Information Requirements (SIR) Data (BDE) (34-6-2013)	
Provide Intelligence Support to Targeting (BDE) (34-6-2015)	
Produce a Reconnaissance, Intelligence, Surveillance and Target Acquisition (RISTA) Plan	0 00
(BDE) (34-6-2020)	5-03
Conduct Mobile Integrated Tactical Terminal (MITT) Operations Within the ACE (34-4-1700)	
Emplace the Mobile Integrated Tactical Terminal (MITT) Within the ACE (34-4-1701)	
Displace the Mobile Integrated Tactical Terminal (MITT) (34-4-1702)	
Prepare the AN/TSQ-190 (V) Trojan Spirit for Deployment (34-4-1200)	
Establish the Operational Site (Trojan Spirit) (34-4-1201)	
Prepare the AN/TSQ-190 (V) for Operation (Trojan Spirit) (34-4-1202)	
Establish Interrogation Site (34-5-0205)	
Conduct Interrogation Support Operations (34-5-0214)	5-120
Perform Counterintelligence Operations (34-5-0915)	5-127
Use a Linguist While Conducting an Interrogation (34-5-0917)	
Displace the Analysis and Control Team (ACT) (34-6-2018)	
Emplace the Analysis and Control Team (ACT) (34-6-2019)	
Emplace the Analysis and Control Team (ACT) (34-0-2019)	3-141
Deploy/Conduct Maneuver	
Move Tactically (Dismounted) (07-5-1107.34-0001)	5-144
Cross Danger Area (07-5-1108.34-0001)	5-150
Cross Water Obstacle (07-5-1109.34-0001)	
Establish Surveillance Site (Dismounted) (07-5-1111.34-0001)	
Execute Actions on Contact (17-3-1021.34-0001)	5-163

Conduct a Chemical Survey (03-2-C310.34-0001) 5-268 Conduct Thorough Decontamination Operations (03-2-C312.34-0001) 5-272 Prepare for Operations Under Nuclear, Biological, and Chemical Conditions (03-3-C201.34-0001) 5-278 Prepare for a Chemical Attack (03-3-C202.34-0001) 5-282 Respond to a Chemical Attack (03-3-C203.34-0001) 5-285 Prepare for a Friendly Nuclear Strike (03-3-C205.34-0001) 5-289 Prepare for Nuclear Attack (03-3-C206.34-0001) 5-292 Cross a Radiologically Contaminated Area (03-3-C208.34-0001) 5-295 React to Smoke Operations (03-3-C209.34-0001) 5-298 Respond to the Residual Effects of a Nuclear Attack (03-3-C222.34-0001) 5-302 Respond to the Initial Effects of a Nuclear Attack (03-3-C223.34-0001) 5-305 Conduct Operational Decontamination (03-3-C224.34-0001) 5-305 Conduct Chemical Reconnaissance (03-3-C226.34-0001) 5-314 Cross a Chemically Contaminated Area (03-3-C226.34-0001) 5-318 Camouflage Vehicles and Equipment (05-2-C301.34-0001) 5-326 Constr	Break Contact (34-5-1117)	5-168
Occupy Assembly Area (07-3-C228,34-0001) 5-183 Perform Passage of Lines (07-3-C229,34-0001) 5-187 Prepare for Counterintelligence Operations (34-5-0913) 5-192 Deploy Counterintelligence Team (34-5-0914) 5-188 Redeploy Counterintelligence Team (34-5-0916) 5-188 Perform Personnel and Administrative Predeployment Activities (63-2-8002, 34-0001) 5-201 Perform Predeployment Training Activities (63-2-8003, 34-0001) 5-204 Perform Predeployment Maintenance Activities (63-2-8004, 34-0001) 5-204 Perform Predeployment Maintenance Activities (63-2-8004, 34-0001) 5-21 Prepare Unit for Nontactical Move (63-2-8003, 34-0001) 5-218 Conduct Nontactical Road March (63-2-8008, 34-0001) 5-218 Perform Sea Port of Embarkation Activities for Deployment (63-2-8003, 34-0001) 5-228 Perform Aerial Port of Embarkation Activities for Deployment (63-2-8011, 34-0001) 5-228 Perform Redeployment Training Activities (63-2-8015, 34-0001) 5-23 Perform Redeployment Training Activities (63-2-8015, 34-0001) 5-23 Perform Redeployment Training Activities (63-2-8015, 34-0001) 5-23 Perform Redeployment Training Activities (63-2-8013, 34-0001) 5-23	Move Tactically (07-3-C211.34-0001)	5-172
Perform Passage of Lines (07-3-C229,34-0001)		
Prepare for Counterintelligence Operations (34-5-0913)		
Deploy Counterintelligence Team (34-5-0914)		
Redeploy Counterintelligence Team (34-5-0916). 5-188 Perform Personnel and Administrative Predeployment Activities (63-2-8002.34-0001). 5-201 Perform Predeployment Training Activities (63-2-8003.34-0001). 5-204 Perform Predeployment Supply Activities (63-2-8004.34-0001). 5-206 Perform Predeployment Maintenance Activities (63-2-8005.34-0001). 5-208 Prepare Vehicles and Equipment for Deployment (63-2-8006.34-0001). 5-211 Prepare Unit for Nontactical Move (63-2-8007.34-0001). 5-212 Perform Sea Port of Embarkation Activities for Deployment (63-2-8009.34-0001). 5-218 Perform Sea Port of Embarkation Activities for Deployment (63-2-8009.34-0001). 5-225 Perform Aerial Port of Embarkation Activities for Deployment (63-2-8011.34-0001). 5-225 Perform Redeployment Training Activities (63-2-8015.34-0001). 5-228 Perform Redeployment Training Activities (63-2-8015.34-0001). 5-234 Perform Redeployment Training Activities (63-2-8015.34-0001). 5-239 Perform Redeployment Maintenance Activities (63-2-8017.34-0001). 5-239 Perform Sea Port of Embarkation Activities for Redeployment (63-2-8013.34-0001). 5-239 Perform Sea Port of Debarkation Activities for Redeployment (63-2-8013.34-0001). 5-239 Perform Aerial Port of Debarkation Activities for Redeployment (63-2-8013.34-0001). 5-236 Conduct Integration Activities (63-2-8024.34-0001). 5-255 Conduct Integration Activities (63-2-8025.34-0001). 5-255 Conduct Staging Activities (63-2-8025.34-0001). 5-255 Plan Unit Mobilization in a Peacetime Environment (63-2-8027.34-0001). 5-258 Plan Unit Deployment Activities (63-2-8026.34-0001). 5-258 Protect the Force Conduct a Chemical Survey (03-2-C310.34-0001). 5-282 Respond to a Chemical Attack (03-3-C203.34-0001). 5-282 Respond to the Initial Effects of a Nuclear, Biological, and Chemical Conditions (03-3-C201.34-0001). 5-282 Respond to the Initial Effects of a Nuclear Attack (03-3-C223.34-0001). 5-282 Respond to the Residual Effects of a Nuclear Attack (03-3-C223.34-0001). 5-282 Respond to the Initial Effects of a Nuclear Attack (03-3-C223.34-00		
Perform Personnel and Administrative Predeployment Activities (63-2-8002.34-0001)	Deploy Counterintelligence Team (34-5-0914)	5-195
Perform Predeployment Training Activities (63-2-8003.34-0001)	Redeploy Counterintelligence Team (34-5-0916)	5-198
Perform Predeployment Supply Activities (63-2-8004, 34-0001). 5-206 Perform Predeployment Maintenance Activities (63-2-8005, 34-0001). 5-208 Prepare Vehicles and Equipment for Deployment (63-2-8006, 34-0001). 5-211 Prepare Unit for Nontactical Move (63-2-8007, 34-0001). 5-218 Conduct Nontactical Road March (63-2-8008, 34-0001). 5-218 Perform Sea Port of Embarkation Activities for Deployment (63-2-8009, 34-0001). 5-221 Perform Aerial Port of Embarkation Activities for Deployment (63-2-8011, 34-0001). 5-225 Perform Aerial Port of Debarkation Activities for Deployment (63-2-8011, 34-0001). 5-228 Prepare Equipment Reception Team for Tactical Road March (63-2-8013, 34-0001). 5-238 Perform Redeployment Maintenance Activities (63-2-8015, 34-0001). 5-236 Perform Redeployment Maintenance Activities (63-2-8015, 34-0001). 5-236 Perform Sea Port of Embarkation Activities for Redeployment (63-2-8013, 34-0001). 5-236 Perform Sea Port of Debarkation Activities for Redeployment (63-2-8021, 34-0001). 5-240 Perform Demobilization Station Activities for Redeployment (63-2-8023, 34-0001). 5-255 Conduct Integration Activities (63-2-8026, 34-0001). 5-255 Conduct Repare Activities (63-2-8026, 34-0001). 5-255		
Perform Predeployment Maintenance Activities (63-2-8006.34-0001). 5-208 Prepare Vehicles and Equipment for Deployment (63-2-8006.34-0001). 5-211 Prepare Unit for Nontactical Move (63-2-8007.34-0001). 5-215 Conduct Nontactical Road March (63-2-8008.34-0001). 5-218 Perform Sea Port of Embarkation Activities for Deployment (63-2-8009.34-0001). 5-221 Perform Aerial Port of Embarkation Activities for Deployment (63-2-8011.34-0001). 5-225 Perform Aerial Port of Debarkation Activities for Deployment (63-2-8013.34-0001). 5-234 Perform Redeployment Training Activities (63-2-8017.34-0001). 5-234 Perform Redeployment Maintenance Activities (63-2-8017.34-0001). 5-238 Perform Sea Port of Embarkation Activities for Redeployment (63-2-8021.34-0001). 5-239 Perform Sea Port of Debarkation Activities for Redeployment (63-2-8021.34-0001). 5-244 Perform Demobilization Station Activities for Redeployment (63-2-8023.34-0001). 5-250 Conduct Integration Activities (63-2-8025.34-0001). 5-253 Conduct Staging Activities (63-2-8025.34-0001). 5-253 Plan Unit Mobilization in a Peacetime Environment (63-2-8027.34-0001). 5-265 Protect the Force Conduct Thorough Decontamination Operations (03-2-C312.34-0001). <t< td=""><td></td><td></td></t<>		
Prepare Vehicles and Equipment for Deployment (63-2-8006.34-0001)		
Prepare Unit for Nontactical Move (63-2-8007.34-0001)	Perform Predeployment Maintenance Activities (63-2-8005.34-0001)	5-208
Conduct Nontactical Road March (63-2-8008.34-0001)		
Perform Sea Port of Embarkation Activities for Deployment (63-2-8003,34-0001) 5-221		
Perform Aerial Port of Embarkation Activities for Deployment (63-2-8011.34-0001) 5-228 Perform Aerial Port of Debarkation Activities for Deployment (63-2-8011.34-0001) 5-228 Prepare Equipment Reception Team for Tactical Road March (63-2-8013.34-0001) 5-231 Perform Redeployment Training Activities (63-2-8015.34-0001) 5-234 Perform Sea Port of Embarkation Activities for Redeployment (63-2-8019.34-0001) 5-239 Perform Sea Port of Debarkation Activities for Redeployment (63-2-8019.34-0001) 5-230 Perform Demobilization Station Activities (63-2-8024.34-0001) 5-240 Perform Demobilization Activities (63-2-8025.34-0001) 5-253 Conduct Integration Activities (63-2-8026.34-0001) 5-253 Conduct Staging Activities (63-2-8026.34-0001) 5-258 Plan Unit Deployment Activities Upon Receipt of a Warning Order (63-2-8028.34-0001) 5-258 Protect the Force Conduct Thorough Decontamination Operations (03-2-C312.34-0001) 5-268 Protect the Force Conduct Thorough Decontamination Operations (03-2-C312.34-0001) 5-272 Prepare for a Chemical Attack (03-3-C203.34-0001) 5-278 Prepare for a Friendly Nuclear Strike (03-3-C208.34-0001) 5-278 Prepare for Nuclear Attack (03-3-C209.34-0001) 5-289	Conduct Nontactical Road March (63-2-8008.34-0001)	5-218
Perform Aerial Port of Debarkation Activities for Deployment (63-2-8013.34-0001) 5-228 Prepare Equipment Reception Team for Tactical Road March (63-2-8013.34-0001) 5-231 Perform Redeployment Training Activities (63-2-8015.34-0001) 5-234 Perform Redeployment Maintenance Activities (63-2-8017.34-0001) 5-236 Perform Sea Port of Embarkation Activities for Redeployment (63-2-8021.34-0001) 5-239 Perform Sea Port of Debarkation Activities for Redeployment (63-2-8023.34-0001) 5-244 Perform Demobilization Station Activities (63-2-8024.34-0001) 5-250 Conduct Integration Activities (63-2-8025.34-0001) 5-255 Conduct Staging Activities (63-2-8026.34-0001) 5-255 Plan Unit Mobilization in a Peacetime Environment (63-2-8027.34-0001) 5-255 Plan Unit Redeployment (63-2-8029.34-0001) 5-258 Protect the Force Conduct a Chemical Survey (03-2-C310.34-0001) 5-265 Conduct a Chemical Survey (03-2-C310.34-0001) 5-268 Conduct Thorough Decontamination Operations (03-2-C312.34-0001) 5-278 Prepare for Operations Under Nuclear, Biological, and Chemical Conditions (03-3-C201.34-0001) 5-282 Prepare for a Chemical Attack (03-3-C203.34-0001) 5-282 Prepare for Nuclear Attack (
Prepare Equipment Reception Team for Tactical Road March (63-2-8013.34-0001) 5-231 Perform Redeployment Training Activities (63-2-8015.34-0001) 5-234 Perform Redeployment Maintenance Activities (63-2-8017.34-0001) 5-236 Perform Sea Port of Embarkation Activities for Redeployment (63-2-8019.34-0001) 5-239 Perform Aerial Port of Debarkation Activities for Redeployment (63-2-8021.34-0001) 5-244 Perform Sea Port of Debarkation Activities for Redeployment (63-2-8023.34-0001) 5-247 Perform Demobilization Station Activities (63-2-8024.34-0001) 5-250 Conduct Integration Activities (63-2-8025.34-0001) 5-253 Conduct Staging Activities (63-2-8026.34-0001) 5-253 Plan Unit Mobilization in a Peacetime Environment (63-2-8027.34-0001) 5-258 Plan Unit Redeployment Activities Upon Receipt of a Warning Order (63-2-8028.34-0001) 5-268 Protect the Force Conduct a Chemical Survey (03-2-C310.34-0001) 5-268 Conduct Thorough Decontamination Operations (03-2-C312.34-0001) 5-268 Conduct Thorough Decontamination Operations (03-2-C312.34-0001) 5-278 Prepare for Operations Under Nuclear, Biological, and Chemical Conditions (03-3-C201.34-0001) 5-278 Prepare for a Chemical Attack (03-3-C203.34-0001) 5-282 </td <td></td> <td></td>		
Perform Redeployment Training Activities (63-2-8015.34-0001) 5-234 Perform Redeployment Maintenance Activities (63-2-8017.34-0001) 5-239 Perform Sea Port of Embarkation Activities for Redeployment (63-2-8021.34-0001) 5-239 Perform Sea Port of Debarkation Activities for Redeployment (63-2-8023.34-0001) 5-244 Perform Demobilization Station Activities (63-2-8024.34-0001) 5-250 Conduct Integration Activities (63-2-8025.34-0001) 5-253 Conduct Staging Activities (63-2-8026.34-0001) 5-253 Conduct Staging Activities (63-2-8026.34-0001) 5-253 Plan Unit Mobilization in a Peacetime Environment (63-2-8027.34-0001) 5-258 Plan Unit Redeployment (63-2-8029.34-0001) 5-268 Protect the Force Conduct Thorough Decontamination Operations (03-2-C312.34-0001) 5-268 Conduct Thorough Decontamination Operations (03-2-C312.34-0001) 5-272 Prepare for Operations Under Nuclear, Biological, and Chemical Conditions (03-3-C201.34-0001) 5-282 Respond to a Chemical Attack (03-3-C202.34-0001) 5-282 Prepare for a Friendly Nuclear Strike (03-3-C205.34-0001) 5-282 Prepare for Nuclear Attack (03-3-C206.34-0001) 5-289 Prepare for Duclear Attack (03-3-C206.34-0001) <td< td=""><td></td><td></td></td<>		
Perform Redeployment Maintenance Activities (63-2-8017.34-0001) 5-236 Perform Sea Port of Embarkation Activities for Redeployment (63-2-8019.34-0001) 5-239 Perform Aerial Port of Debarkation Activities for Redeployment (63-2-8023.34-0001) 5-244 Perform Sea Port of Debarkation Activities for Redeployment (63-2-8023.34-0001) 5-247 Perform Demobilization Station Activities (63-2-8025.34-0001) 5-250 Conduct Integration Activities (63-2-8025.34-0001) 5-253 Conduct Staging Activities (63-2-8026.34-0001) 5-258 Plan Unit Mobilization in a Peacetime Environment (63-2-8027.34-0001) 5-258 Plan Unit Redeployment Activities Upon Receipt of a Warning Order (63-2-8028.34-0001) 5-268 Protect the Force Conduct Thorough Decontamination Operations (03-2-C312.34-0001) 5-272 Prepare for Operations Under Nuclear, Biological, and Chemical Conditions (03-3-C201.34-001) 5-272 Prepare for a Chemical Attack (03-3-C202.34-0001) 5-282 Respond to a Chemical Attack (03-3-C202.34-0001) 5-282 Prepare for Nuclear Attack (03-3-C203.34-0001) 5-289 Prepare for Nuclear Attack (03-3-C203.34-0001) 5-289 Prepare for Nuclear Attack (03-3-C203.34-0001) 5-295 React to Smoke Operation		
Perform Sea Port of Embarkation Activities for Redeployment (63-2-8019.34-0001) 5-239 Perform Aerial Port of Debarkation Activities for Redeployment (63-2-8021.34-0001) 5-247 Perform Sea Port of Debarkation Activities for Redeployment (63-2-8021.34-0001) 5-247 Perform Demobilization Station Activities (63-2-8024.34-0001) 5-250 Conduct Integration Activities (63-2-8025.34-0001) 5-253 Conduct Staging Activities (63-2-8026.34-0001) 5-255 Plan Unit Mobilization in a Peacetime Environment (63-2-8027.34-0001) 5-258 Plan Unit Beelolyment Activities Upon Receipt of a Warning Order (63-2-8028.34-0001) 5-262 Protect the Force Conduct Thorough Decontamination Operations (03-2-C312.34-0001) 5-268 Propare for Operations Under Nuclear, Biological, and Chemical Conditions (03-3-C201.34-0001) 5-278 Prepare for a Chemical Attack (03-3-C202.34-0001) 5-285 Prepare for a Chemical Attack (03-3-C203.34-0001) 5-285 Prepare for a Friendly Nuclear Strike (03-3-C205.34-0001) 5-285 Prepare for Nuclear Attack (03-3-C206.34-0001) 5-295 Respond to the Residual Effects of a Nuclear Attack (03-3-C228.34-0001) 5-295 Respond to the Residual Effects of a Nuclear Attack (03-3-C222.34-0001) 5-302		
Perform Aerial Port of Debarkation Activities for Redeployment (63-2-8021.34-0001)		
Perform Sea Port of Debarkation Activities for Redeployment (63-2-8023.34-0001) .5-247 Perform Demobilization Station Activities (63-2-8024.34-0001) .5-250 Conduct Integration Activities (63-2-8025.34-0001) .5-253 Conduct Staging Activities (63-2-8026.34-0001) .5-255 Plan Unit Mobilization in a Peacetime Environment (63-2-8027.34-0001) .5-258 Plan Unit Deployment Activities Upon Receipt of a Warning Order (63-2-8028.34-0001) .5-262 Plan Unit Redeployment (63-2-8029.34-0001) .5-265 Protect the Force Conduct a Chemical Survey (03-2-C310.34-0001) .5-268 Conduct Thorough Decontamination Operations (03-2-C312.34-0001) .5-272 Prepare for Operations Under Nuclear, Biological, and Chemical Conditions (03-3-C201.34-0001) .5-278 Prepare for a Chemical Attack (03-3-C202.34-0001) .5-282 Respond to a Chemical Attack (03-3-C203.34-0001) .5-285 Prepare for A Strick (03-3-C206.34-0001) .5-285 Prepare for Nuclear Attack (03-3-C206.34-0001) .5-285 Prepare for Nuclear Attack (03-3-C208.34-0001) .5-285 Prepare for Nuclear Attack (03-3-C209.34-0001) .5-295 Respond to the Residual Effects of a Nuclear Attack (03-3-C223.34-0001) .5-295 <		
Perform Demobilization Station Activities (63-2-8024.34-0001) 5-250 Conduct Integration Activities (63-2-8025.34-0001) 5-253 Conduct Staging Activities (63-2-8026.34-0001) 5-255 Plan Unit Mobilization in a Peacetime Environment (63-2-8027.34-0001) 5-258 Plan Unit Deployment Activities Upon Receipt of a Warning Order (63-2-8028.34-0001) 5-262 Plan Unit Redeployment (63-2-8029.34-0001) 5-262 Protect the Force Conduct a Chemical Survey (03-2-C310.34-0001) 5-268 Conduct Thorough Decontamination Operations (03-2-C312.34-0001) 5-272 Prepare for Operations Under Nuclear, Biological, and Chemical Conditions (03-3-C201.34-0001) 5-278 Prepare for a Chemical Attack (03-3-C202.34-0001) 5-282 Respond to a Chemical Attack (03-3-C203.34-0001) 5-289 Prepare for a Friendly Nuclear Strike (03-3-C205.34-0001) 5-289 Prepare for Nuclear Attack (03-3-C206.34-0001) 5-292 Cross a Radiologically Contaminated Area (03-3-C208.34-0001) 5-292 Respond to the Residual Effects of a Nuclear Attack (03-3-C222.34-0001) 5-298 Respond to the Initial Effects of a Nuclear Attack (03-3-C222.34-0001) 5-308 Conduct Operational Decontamination (03-3-C225.34-0001) 5-		
Conduct Integration Activities (63-2-8025.34-0001)		
Conduct Staging Activities (63-2-8026.34-0001)		
Plan Unit Mobilization in a Peacetime Environment (63-2-8027.34-0001) 5-258 Plan Unit Deployment Activities Upon Receipt of a Warning Order (63-2-8028.34-0001) 5-262 Plan Unit Redeployment (63-2-8029.34-0001) 5-265 Protect the Force Conduct a Chemical Survey (03-2-C310.34-0001) 5-268 Conduct Thorough Decontamination Operations (03-2-C312.34-0001) 5-272 Prepare for Operations Under Nuclear, Biological, and Chemical Conditions (03-3-C201.34-0001) 5-278 Prepare for a Chemical Attack (03-3-C202.34-0001) 5-282 Respond to a Chemical Attack (03-3-C203.34-0001) 5-285 Prepare for a Friendly Nuclear Strike (03-3-C205.34-0001) 5-289 Prepare for Nuclear Attack (03-3-C206.34-0001) 5-295 React to Smoke Operations (03-3-C209.34-0001) 5-295 React to Smoke Operations (03-3-C209.34-0001) 5-298 Respond to the Residual Effects of a Nuclear Attack (03-3-C222.34-0001) 5-302 Respond to Operational Decontamination (03-3-C224.34-0001) 5-302 Conduct Operational Decontamination (03-3-C226.34-0001) 5-302 Conduct Chemical Reconnaissance (03-3-C226.34-0001) 5-314 Cross a Chemically Contaminated Area (03-3-C226.34-0001) 5-318		
Plan Unit Deployment Activities Upon Receipt of a Warning Order (63-2-8028.34-0001) 5-262 Plan Unit Redeployment (63-2-8029.34-0001) 5-265 Protect the Force Conduct a Chemical Survey (03-2-C310.34-0001) 5-268 Conduct Thorough Decontamination Operations (03-2-C312.34-0001) 5-272 Prepare for Operations Under Nuclear, Biological, and Chemical Conditions (03-3-C201.34-0001) 5-278 Prepare for a Chemical Attack (03-3-C202.34-0001) 5-285 Prepare for a Friendly Nuclear Strike (03-3-C203.34-0001) 5-289 Prepare for Nuclear Attack (03-3-C206.34-0001) 5-292 Cross a Radiologically Contaminated Area (03-3-C208.34-0001) 5-295 React to Smoke Operations (03-3-C209.34-0001) 5-298 Respond to the Residual Effects of a Nuclear Attack (03-3-C222.34-0001) 5-302 Respond to the Initial Effects of a Nuclear Attack (03-3-C222.34-0001) 5-302 Conduct Operational Decontamination (03-3-C224.34-0001) 5-308 Conduct Chemical Reconnaissance (03-3-C225.34-0001) 5-314 Cross a Chemically Contaminated Area (03-3-C226.34-0001) 5-318 Camouflage Vehicles and Equipment (05-2-C301.34-0001) 5-322 Disable Critical Equipment/Material (05-3-0210.34-0001) 5-326 <		
Plan Unit Redeployment (63-2-8029.34-0001)		
Conduct a Chemical Survey (03-2-C310.34-0001) 5-268 Conduct Thorough Decontamination Operations (03-2-C312.34-0001) 5-272 Prepare for Operations Under Nuclear, Biological, and Chemical Conditions (03-3-C201.34-0001) 5-278 Prepare for a Chemical Attack (03-3-C202.34-0001) 5-282 Respond to a Chemical Attack (03-3-C203.34-0001) 5-285 Prepare for a Friendly Nuclear Strike (03-3-C205.34-0001) 5-289 Prepare for Nuclear Attack (03-3-C206.34-0001) 5-292 Cross a Radiologically Contaminated Area (03-3-C208.34-0001) 5-295 React to Smoke Operations (03-3-C209.34-0001) 5-298 Respond to the Residual Effects of a Nuclear Attack (03-3-C222.34-0001) 5-302 Respond to the Initial Effects of a Nuclear Attack (03-3-C223.34-0001) 5-305 Conduct Operational Decontamination (03-3-C224.34-0001) 5-305 Conduct Chemical Reconnaissance (03-3-C226.34-0001) 5-314 Cross a Chemically Contaminated Area (03-3-C226.34-0001) 5-318 Camouflage Vehicles and Equipment (05-2-C301.34-0001) 5-326 Constr		
Conduct Thorough Decontamination Operations (03-2-C312.34-0001) 5-272 Prepare for Operations Under Nuclear, Biological, and Chemical Conditions (03-3-C201.34-0001) 5-278 Prepare for a Chemical Attack (03-3-C202.34-0001) 5-282 Respond to a Chemical Attack (03-3-C203.34-0001) 5-285 Prepare for a Friendly Nuclear Strike (03-3-C205.34-0001) 5-289 Prepare for Nuclear Attack (03-3-C206.34-0001) 5-292 Cross a Radiologically Contaminated Area (03-3-C208.34-0001) 5-295 React to Smoke Operations (03-3-C209.34-0001) 5-298 Respond to the Residual Effects of a Nuclear Attack (03-3-C222.34-0001) 5-302 Respond to the Initial Effects of a Nuclear Attack (03-3-C223.34-0001) 5-305 Conduct Operational Decontamination (03-3-C224.34-0001) 5-305 Conduct Chemical Reconnaissance (03-3-C225.34-0001) 5-314 Cross a Chemically Contaminated Area (03-3-C226.34-0001) 5-314 Cross a Chemically Contaminated Area (03-3-C226.34-0001) 5-312 Disable Critical Equipment/Material (05-3-0210.34-0001) 5-322 Disable Critical Equipments (05-3-0301.34-0001) 5-333 Prepare Crew Served Weapons Fighting Positions (05-5-0302.34-0001) 5-337 Establish Compa	Protect the Force	
Conduct Thorough Decontamination Operations (03-2-C312.34-0001) 5-272 Prepare for Operations Under Nuclear, Biological, and Chemical Conditions (03-3-C201.34-0001) 5-278 Prepare for a Chemical Attack (03-3-C202.34-0001) 5-282 Respond to a Chemical Attack (03-3-C203.34-0001) 5-285 Prepare for a Friendly Nuclear Strike (03-3-C205.34-0001) 5-289 Prepare for Nuclear Attack (03-3-C206.34-0001) 5-292 Cross a Radiologically Contaminated Area (03-3-C208.34-0001) 5-295 React to Smoke Operations (03-3-C209.34-0001) 5-298 Respond to the Residual Effects of a Nuclear Attack (03-3-C222.34-0001) 5-302 Respond to the Initial Effects of a Nuclear Attack (03-3-C223.34-0001) 5-305 Conduct Operational Decontamination (03-3-C224.34-0001) 5-305 Conduct Chemical Reconnaissance (03-3-C225.34-0001) 5-314 Cross a Chemically Contaminated Area (03-3-C226.34-0001) 5-314 Cross a Chemically Contaminated Area (03-3-C226.34-0001) 5-312 Disable Critical Equipment/Material (05-3-0210.34-0001) 5-322 Disable Critical Equipments (05-3-0301.34-0001) 5-333 Prepare Crew Served Weapons Fighting Positions (05-5-0302.34-0001) 5-337 Establish Compa	Conduct a Chemical Survey (03-2-C310.34-0001)	5-268
0001) 5-278 Prepare for a Chemical Attack (03-3-C202.34-0001) 5-282 Respond to a Chemical Attack (03-3-C203.34-0001) 5-285 Prepare for a Friendly Nuclear Strike (03-3-C205.34-0001) 5-289 Prepare for Nuclear Attack (03-3-C206.34-0001) 5-292 Cross a Radiologically Contaminated Area (03-3-C208.34-0001) 5-295 React to Smoke Operations (03-3-C209.34-0001) 5-298 Respond to the Residual Effects of a Nuclear Attack (03-3-C222.34-0001) 5-302 Respond to the Initial Effects of a Nuclear Attack (03-3-C223.34-0001) 5-305 Conduct Operational Decontamination (03-3-C224.34-0001) 5-305 Conduct Chemical Reconnaissance (03-3-C225.34-0001) 5-308 Conduct Chemically Contaminated Area (03-3-C225.34-0001) 5-314 Cross a Chemically Contaminated Area (03-3-C226.34-0001) 5-318 Camouflage Vehicles and Equipment (05-2-C301.34-0001) 5-322 Disable Critical Equipment/Material (05-3-0210.34-0001) 5-326 Construct Wire Entanglements (05-3-0301.34-0001) 5-333 Prepare Crew Served Weapons Fighting Positions (05-5-0302.34-0001) 5-337 Establish Company Defensive Position (07-2-C314.34-0001) 5-341		
Prepare for a Chemical Attack (03-3-C202.34-0001) 5-282 Respond to a Chemical Attack (03-3-C203.34-0001) 5-285 Prepare for a Friendly Nuclear Strike (03-3-C205.34-0001) 5-289 Prepare for Nuclear Attack (03-3-C206.34-0001) 5-292 Cross a Radiologically Contaminated Area (03-3-C208.34-0001) 5-295 React to Smoke Operations (03-3-C209.34-0001) 5-298 Respond to the Residual Effects of a Nuclear Attack (03-3-C222.34-0001) 5-302 Respond to the Initial Effects of a Nuclear Attack (03-3-C223.34-0001) 5-305 Conduct Operational Decontamination (03-3-C224.34-0001) 5-305 Conduct Chemical Reconnaissance (03-3-C225.34-0001) 5-314 Cross a Chemically Contaminated Area (03-3-C226.34-0001) 5-318 Camouflage Vehicles and Equipment (05-2-C301.34-0001) 5-322 Disable Critical Equipment/Material (05-3-0210.34-0001) 5-326 Construct Wire Entanglements (05-3-0230.34-0001) 5-333 Prepare Crew Served Weapons Fighting Positions (05-5-0302.34-0001) 5-337 Establish Company Defensive Position (07-2-C314.34-0001) 5-341		
Respond to a Chemical Attack (03-3-C203.34-0001) 5-285 Prepare for a Friendly Nuclear Strike (03-3-C205.34-0001) 5-289 Prepare for Nuclear Attack (03-3-C206.34-0001) 5-292 Cross a Radiologically Contaminated Area (03-3-C208.34-0001) 5-295 React to Smoke Operations (03-3-C209.34-0001) 5-298 Respond to the Residual Effects of a Nuclear Attack (03-3-C222.34-0001) 5-302 Respond to the Initial Effects of a Nuclear Attack (03-3-C223.34-0001) 5-305 Conduct Operational Decontamination (03-3-C224.34-0001) 5-305 Conduct Chemical Reconnaissance (03-3-C225.34-0001) 5-314 Cross a Chemically Contaminated Area (03-3-C225.34-0001) 5-314 Camouflage Vehicles and Equipment (05-2-C301.34-0001) 5-322 Disable Critical Equipment/Material (05-3-0210.34-0001) 5-326 Construct Wire Entanglements (05-3-0301.34-0001) 5-329 Construct a Protective Obstacle (05-3-C230.34-0001) 5-333 Prepare Crew Served Weapons Fighting Positions (05-5-0302.34-0001) 5-337 Establish Company Defensive Position (07-2-C314.34-0001) 5-341		
Prepare for a Friendly Nuclear Strike (03-3-C205.34-0001) 5-289 Prepare for Nuclear Attack (03-3-C206.34-0001) 5-292 Cross a Radiologically Contaminated Area (03-3-C208.34-0001) 5-295 React to Smoke Operations (03-3-C209.34-0001) 5-298 Respond to the Residual Effects of a Nuclear Attack (03-3-C222.34-0001) 5-302 Respond to the Initial Effects of a Nuclear Attack (03-3-C223.34-0001) 5-305 Conduct Operational Decontamination (03-3-C224.34-0001) 5-305 Conduct Chemical Reconnaissance (03-3-C225.34-0001) 5-314 Cross a Chemically Contaminated Area (03-3-C226.34-0001) 5-314 Cross a Chemically Contaminated Area (05-2-C301.34-0001) 5-322 Disable Critical Equipment/Material (05-3-0210.34-0001) 5-322 Construct Wire Entanglements (05-3-0301.34-0001) 5-329 Construct a Protective Obstacle (05-3-C230.34-0001) 5-333 Prepare Crew Served Weapons Fighting Positions (05-5-0302.34-0001) 5-337 Establish Company Defensive Position (07-2-C314.34-0001) 5-341		
Prepare for Nuclear Attack (03-3-C206.34-0001) 5-292 Cross a Radiologically Contaminated Area (03-3-C208.34-0001) 5-295 React to Smoke Operations (03-3-C209.34-0001) 5-298 Respond to the Residual Effects of a Nuclear Attack (03-3-C222.34-0001) 5-302 Respond to the Initial Effects of a Nuclear Attack (03-3-C223.34-0001) 5-305 Conduct Operational Decontamination (03-3-C224.34-0001) 5-308 Conduct Chemical Reconnaissance (03-3-C225.34-0001) 5-314 Cross a Chemically Contaminated Area (03-3-C226.34-0001) 5-318 Camouflage Vehicles and Equipment (05-2-C301.34-0001) 5-322 Disable Critical Equipment/Material (05-3-0210.34-0001) 5-326 Construct Wire Entanglements (05-3-0301.34-0001) 5-329 Construct a Protective Obstacle (05-3-C230.34-0001) 5-333 Prepare Crew Served Weapons Fighting Positions (05-5-0302.34-0001) 5-337 Establish Company Defensive Position (07-2-C314.34-0001) 5-341		
Cross a Radiologically Contaminated Area (03-3-C208.34-0001) 5-295 React to Smoke Operations (03-3-C209.34-0001) 5-298 Respond to the Residual Effects of a Nuclear Attack (03-3-C222.34-0001) 5-302 Respond to the Initial Effects of a Nuclear Attack (03-3-C223.34-0001) 5-305 Conduct Operational Decontamination (03-3-C224.34-0001) 5-308 Conduct Chemical Reconnaissance (03-3-C225.34-0001) 5-314 Cross a Chemically Contaminated Area (03-3-C226.34-0001) 5-318 Camouflage Vehicles and Equipment (05-2-C301.34-0001) 5-322 Disable Critical Equipment/Material (05-3-0210.34-0001) 5-326 Construct Wire Entanglements (05-3-0301.34-0001) 5-329 Construct a Protective Obstacle (05-3-C230.34-0001) 5-333 Prepare Crew Served Weapons Fighting Positions (05-5-0302.34-0001) 5-337 Establish Company Defensive Position (07-2-C314.34-0001) 5-341		
React to Smoke Operations (03-3-C209.34-0001) 5-298 Respond to the Residual Effects of a Nuclear Attack (03-3-C222.34-0001) 5-302 Respond to the Initial Effects of a Nuclear Attack (03-3-C223.34-0001) 5-305 Conduct Operational Decontamination (03-3-C224.34-0001) 5-308 Conduct Chemical Reconnaissance (03-3-C225.34-0001) 5-314 Cross a Chemically Contaminated Area (03-3-C226.34-0001) 5-318 Camouflage Vehicles and Equipment (05-2-C301.34-0001) 5-322 Disable Critical Equipment/Material (05-3-0210.34-0001) 5-326 Construct Wire Entanglements (05-3-0301.34-0001) 5-329 Construct a Protective Obstacle (05-3-C230.34-0001) 5-333 Prepare Crew Served Weapons Fighting Positions (05-5-0302.34-0001) 5-337 Establish Company Defensive Position (07-2-C314.34-0001) 5-341	Prepare for Nuclear Attack (03-3-C206.34-0001)	5-292
Respond to the Residual Effects of a Nuclear Attack (03-3-C222.34-0001) 5-302 Respond to the Initial Effects of a Nuclear Attack (03-3-C223.34-0001) 5-305 Conduct Operational Decontamination (03-3-C224.34-0001) 5-308 Conduct Chemical Reconnaissance (03-3-C225.34-0001) 5-314 Cross a Chemically Contaminated Area (03-3-C226.34-0001) 5-318 Camouflage Vehicles and Equipment (05-2-C301.34-0001) 5-322 Disable Critical Equipment/Material (05-3-0210.34-0001) 5-326 Construct Wire Entanglements (05-3-0301.34-0001) 5-329 Construct a Protective Obstacle (05-3-C230.34-0001) 5-333 Prepare Crew Served Weapons Fighting Positions (05-5-0302.34-0001) 5-337 Establish Company Defensive Position (07-2-C314.34-0001) 5-341		
Respond to the Initial Effects of a Nuclear Attack (03-3-C223.34-0001) 5-305 Conduct Operational Decontamination (03-3-C224.34-0001) 5-308 Conduct Chemical Reconnaissance (03-3-C225.34-0001) 5-314 Cross a Chemically Contaminated Area (03-3-C226.34-0001) 5-318 Camouflage Vehicles and Equipment (05-2-C301.34-0001) 5-322 Disable Critical Equipment/Material (05-3-0210.34-0001) 5-326 Construct Wire Entanglements (05-3-0301.34-0001) 5-329 Construct a Protective Obstacle (05-3-C230.34-0001) 5-333 Prepare Crew Served Weapons Fighting Positions (05-5-0302.34-0001) 5-337 Establish Company Defensive Position (07-2-C314.34-0001) 5-341	React to Smoke Operations (03-3-C209.34-0001)	5-298
Conduct Operational Decontamination (03-3-C224.34-0001) 5-308 Conduct Chemical Reconnaissance (03-3-C225.34-0001) 5-314 Cross a Chemically Contaminated Area (03-3-C226.34-0001) 5-318 Camouflage Vehicles and Equipment (05-2-C301.34-0001) 5-322 Disable Critical Equipment/Material (05-3-0210.34-0001) 5-326 Construct Wire Entanglements (05-3-0301.34-0001) 5-329 Construct a Protective Obstacle (05-3-C230.34-0001) 5-333 Prepare Crew Served Weapons Fighting Positions (05-5-0302.34-0001) 5-337 Establish Company Defensive Position (07-2-C314.34-0001) 5-341		
Conduct Chemical Reconnaissance (03-3-C225.34-0001) 5-314 Cross a Chemically Contaminated Area (03-3-C226.34-0001) 5-318 Camouflage Vehicles and Equipment (05-2-C301.34-0001) 5-322 Disable Critical Equipment/Material (05-3-0210.34-0001) 5-326 Construct Wire Entanglements (05-3-0301.34-0001) 5-329 Construct a Protective Obstacle (05-3-C230.34-0001) 5-333 Prepare Crew Served Weapons Fighting Positions (05-5-0302.34-0001) 5-337 Establish Company Defensive Position (07-2-C314.34-0001) 5-341		
Cross a Chemically Contaminated Area (03-3-C226.34-0001) 5-318 Camouflage Vehicles and Equipment (05-2-C301.34-0001) 5-322 Disable Critical Equipment/Material (05-3-0210.34-0001) 5-326 Construct Wire Entanglements (05-3-0301.34-0001) 5-329 Construct a Protective Obstacle (05-3-C230.34-0001) 5-333 Prepare Crew Served Weapons Fighting Positions (05-5-0302.34-0001) 5-337 Establish Company Defensive Position (07-2-C314.34-0001) 5-341		
Camouflage Vehicles and Equipment (05-2-C301.34-0001) 5-322 Disable Critical Equipment/Material (05-3-0210.34-0001) 5-326 Construct Wire Entanglements (05-3-0301.34-0001) 5-329 Construct a Protective Obstacle (05-3-C230.34-0001) 5-333 Prepare Crew Served Weapons Fighting Positions (05-5-0302.34-0001) 5-337 Establish Company Defensive Position (07-2-C314.34-0001) 5-341		
Disable Critical Equipment/Material (05-3-0210.34-0001) 5-326 Construct Wire Entanglements (05-3-0301.34-0001) 5-329 Construct a Protective Obstacle (05-3-C230.34-0001) 5-333 Prepare Crew Served Weapons Fighting Positions (05-5-0302.34-0001) 5-337 Establish Company Defensive Position (07-2-C314.34-0001) 5-341		
Construct Wire Entanglements (05-3-0301.34-0001) 5-329 Construct a Protective Obstacle (05-3-C230.34-0001) 5-333 Prepare Crew Served Weapons Fighting Positions (05-5-0302.34-0001) 5-337 Establish Company Defensive Position (07-2-C314.34-0001) 5-341		
Construct a Protective Obstacle (05-3-C230.34-0001)		
Prepare Crew Served Weapons Fighting Positions (05-5-0302.34-0001)5-337 Establish Company Defensive Position (07-2-C314.34-0001)5-341		
Establish Company Defensive Position (07-2-C314.34-0001)5-341	Prepare Crew Served Weapons Fighting Positions (05-5-0302 34-0001)	J-333 5-337
DETEND ON FOSHION 107-0-0717 04-00011	Defend Unit Position (07-3-C212.34-0001)	
Establish Unit Defense (07-3-C219.34-0001)		
Install/Operate/Maintain Frequency Modulated Radio Retransmission Station (11-5-		002

0104.34-0001)	5-358
Operate/Maintain/Troubleshoot Platform with Applique, Precision Lightweight GPS Receiver	
(PLGR) and SINCGARS System Improvement Program (SIP) (11-5-0201.34-0001)	5-362
Operate/Maintain/Troubleshoot Platform with Applique, EPLRS, Precision Lightweight (GPS)	
Receiver (PLGR, and SINCGARS System Improvement Program (SIP) (11-5-0202.34-	
0001)	
Process Captured Documents and Equipment (19-3-3105.34-0001)	
Handle Enemy Prisoners of War (19-3-3106.34-0001)	
Use Passive Air Defense Measures (44-3-C220.34-0001)	5-375
Take Active Combined Arms Air Defense Measures Against Hostile Aerial Platforms (44-3-	
C221.34-0001)	5-379
Perform CSS and Sustainment	
Conduct Assembly Area Activities (17-2-2000.34-0001)	5-384
Treat Casualties (08-2-0003.34-0001)	
Transport Casualties (08-2-C316.34-0001)	
Conduct Battlefield Stress Reduction and Prevention Procedures (08-2-R303.34-0001)	
Perform Field Sanitation Functions (08-2-R315.34-0001)	
Perform Unit Graves Registration (GRREG) Operations (10-2-C318.34-0001)	
Receive Airdrop Resupply (10-2-C319.34-0001)	
Provide Company Supply Support (10-2-C320.34-0001)	
Maintain Company Strength (12-2-C321.34-0001)	
Maintain Troop Morale and Combat Capability (12-2-C338.34-0001)	5-421
Combat Battlefield Stress (12-3-C215.34-0001)	
Maintain Platoon Strength (12-3-C216.34-0001)	
Rearm/Resupply (17-3-1030.34-0001)	
Conduct Company-Level Maintenance Operations [For Unit without a Maintenance Element]	0 101
(43-2-C336.34-0001)	5-435
Receive External Sling Load Resupply (55-2-C325.34-0001)	
Perform Risk Management Procedures (71-3-C231.34-0001)	
	0 112
Exercise Command and Control	
Establish and Operate a Single Channel Voice Radio Net with Single Channel Ground and	
Airborne Radio System (SINCGARS) System Implementation Program (SIP) (11-2-	
C302.34-0001)	5-444
Install/Operate/Maintain a Single Channel Ground and Airborne Radio System (SINCGARS)	
Frequency Hopping (FH) Net (11-3-1102.34-0001)	5-447
Establish and Operate a Single Channel Voice Radio Net (11-3-C302.34-0001)	5-452
Install/Operate/Maintain a Single Channel Voice Radio Station (FM) (11-5-0102.34-0001)	
Operate the Company Command Post (17-2-3808.34-0002)	
Conduct Troop-Leading Procedures (17-3-0065.34-0001)	
Conduct Intelligence Functions for Deployment (BDE) (34-6-2032)	
Conduct a Convoy (55-2-C324.34-0001)	5-475
Maintain Operations Security (71-3-C232.34-0001)	5-482

Figure 5-1. List of T&EO's

ELEMENT: COMPANY HEADQUARTERS

TASK: Execute MI Company (ENHANCED BDE) Operations (34-2-9014)

(FM 34-80) (FM 3-0) (FM 34-60)

(FM 34-8)

ITERATION: 1 2 3 4 5 M (Circle)

COMMANDER/LEADER ASSESSMENT: T P U (Circle)

CONDITIONS: Given a deployed military intelligence company as part of an enhanced brigade supporting a division or corps in a theater of operations. Direct coordination for intelligence gathering missions has been effected with the brigade staff. Coordination for administrative and logistical support has been effected with appropriate brigade staff elements in the brigade support area. Some iterations of this task should be performed in MOPP4.

TASK STANDARDS: The military intelligence company successfully deployed its' assets and provided timely intelligence, electronic warfare and human intelligence support to the enhanced brigade for the duration of the tactical mission and/or deployment.

TASK STEPS AND PERFORMANCE MEASURES	GO	NO-GO
Employ military intelligence company assets with the enhanced brigade		
2. Deploy the analysis and control team with the brigade tactical operations center.		
3. Ensure common ground station communications are established.		
4. Deploy the analysis and control element with the brigade tactical operations		
center. a. Ensure all-source enclave is established, to include communications and local area network.		
 b. Ensure single-source enclave is established, to include communications and local area network. 		
c. Establish connectivity between the single and all-source systems.d. Coordinate for contractor support, as necessary, to sustain connectivity.		
* 5. Supervise counterintelligence support to the brigade.		
* 6. Supervise Interrogator support to the brigade.		
* 7. Supervise ground surveillance radar support to the brigade.		
* 8. Coordinate intelligence and electronic warfare support to the brigade.		
* 9. Commander ensures coordination is conducted with other friendly forces for intelligence and electronic warfare site selection in the brigade area of operations.		
10. Monitor company operational status.		

TASK PERFORMANCE / EVALUATION SUMMARY BLOCK							
ITERATION	1	2	3	4	5	M	TOTAL
TOTAL TASK STEPS EVALUATED							
TOTAL TASK STEPS "GO"							
TRAINING STATUS "GO"/"NO-GO"							

[&]quot;*" indicates a leader task step.

Task Number	Task Title	References
01-0401.20-0001	Direct Unit Air Defense	STP 21-II-MQS
		STP 21-I-MQS
01-1940.00-1001	Supervise Construction of Obstacles	STP 21-II-MQS
		STP 21-I-MQS
01-3301.02-0011	Defend a Company Position	STP 21-II-MQS
		STP 21-I-MQS
01-4965.90-0001	Supervise Unit Maintenance Operations	STP 21-II-MQS
		STP 21-I-MQS
01-9001.17-0003	Build a Cohesive Unit or Organization	STP 21-II-MQS
04 0004 40 0000	Tall - Ol (- O Otal(O)	STP 21-I-MQS
01-9001.19-0002	Take Charge of a Company, Staff Section, or Equivalent Sized Organization	STP 21-II-MQS
		STP 21-I-MQS
01-9007.01-0250	Brief to Inform, Persuade, or Direct	STP 21-II-MQS
		STP 21-I-MQS
01-9017.02-0002	Conduct a Battle Analysis	STP 21-II-MQS
00 0470 04 4005	Denferme Mentione Other attle Assessment as at their	STP 21-I-MQS
03-0170.01-1005	Perform Wartime Strength Accounting at Unit Level	STP 21-II-MQS
		STP 21-I-MQS
03-4995.90-0010	Direct Vehicle and Equipment Recovery Operations	STP 21-II-MQS
		STP 21-I-MQS
03-5105.00-0002	Direct Field Feeding Operations	STP 21-II-MQS
		STP 21-I-MQS
03-8310.00-9000	Supervise Unit Preventive Medicine and Field Sanitation Procedures	STP 21-II-MQS
		STP 21-I-MQS
03-9001.10-0004	Apply the Ethical Decision-Making Process as a Commander or Staff Officer	STP 21-II-MQS
		STP 21-I-MQS
03-9001.11-0002	Establish a Positive Command Climate	STP 21-II-MQS
		STP 21-I-MQS
03-9001.12-0003	Communicate Effectively as a Commander or Staff Officer	STP 21-II-MQS
		STP 21-I-MQS
03-9001.13-0001	Solve Problems Using the Military Problem Solving Process	STP 21-II-MQS
	-	STP 21-I-MQS
03-9001.14-0002	Motivate Subordinates to Accomplish Unit Missions	STP 21-II-MQS
		STP 21-I-MQS
03-9003.02-0001	Manage Accident Risk in Unit Operations	STP 21-II-MQS

Task Number	Task Title	References
		STP 21-I-MQS
03-9003.03-0001	Supervise the Management of Accident Risk in Unit Operations	STP 21-II-MQS
		STP 21-I-MQS
04-3303.02-0014	Prepare Platoon or Company Combat Orders	STP 21-II-MQS
0.0000.0= 00	repairs random or dompany domain dradic	STP 21-I-MQS
04-3303.02-0037	Navigate While Mounted	STP 21-II-MQS
04 0000.02 0007	ravigate willie woulde	STP 21-I-MQS
04-5030.00-2013	Implement Mission-Oriented Protective	STP 21-II-MQS
04-3030.00-2013	Posture Based on Threat or Direction	STF ZT-II-WQS
	Posture based on Threat or Direction	STD 24 LMOS
074 220 5502(01.2)	lacus a Franciscostani Ordan	STP 21-I-MQS
071-326-5502(SL2)	Issue a Fragmentary Order	STP 21-24-SMCT
071-326-5503(SL2)	Issue a Warning Order	STP 21-24-SMCT
071-326-5505(SL2)	Issue an Oral Operation Order	STP 21-24-SMCT
071-326-5705(SL2)	Establish an Observation Post	STP 21-24-SMCT
071-329-1019(SL2)	Use a Map Overlay	STP 21-24-SMCT
071-332-5000(SL3)	Prepare an Operation Overlay	STP 21-24-SMCT
071-332-5021(SL3)	Prepare a Situation Map	STP 21-24-SMCT
071-410-0012(SL3)	Conduct Occupation of an Assembly Area	STP 21-24-SMCT
081-831-1047(SL4)	SUPERVISE THE IMPLEMENTATION OF PREVENTIVE MEDICINE POLICIES	STP 21-24-SMCT
091-CLT-3009(SL4)	Supervise Maintenance Operations	STP 21-24-SMCT
101-92Y-0001(SL4)	Supervise Supply Activities	STP 21-24-SMCT
101-92Y-0002(SL3)	Plan Tactical Re-Supply Operations	STP 21-24-SMCT
101-CLT-0198(SL4)	Supervise Tactical Feeding Operation	STP 21-24-SMCT
113-637-2001(SL1)	Communicate via a Tactical Radio	STP 21-1-SMCT
151-357-0002(SL4)	Coordinate Combat Service Support (CSS)	STP 21-24-SMCT
	Operations	
159-200-2020(SL4)	Integrate threat capabilities into mission planning.	STP 21-24-SMCT
181-105-2002(SL2)	Conduct Combat Operations According to the Law of War	STP 21-24-SMCT
301-371-1000(SL1)	REPORT INTELLIGENCE INFORMATION	STP 21-1-SMCT
301-371-1052(SL1)	PROTECT CLASSIFIED INFORMATION AND MATERIAL	STP 21-1-SMCT
301-371-1150(SL3)	IDENTIFY INTELLIGENCE AND	STP 21-24-SMCT
301 371 1130(023)	ELECTRONIC WARFARE (IEW) ASSETS	011 21 24 GWO1
301-371-1200(SL2)	PROCESS CAPTURED MATERIEL	STP 21-24-SMCT
441-091-3000(SL3)	Supervise the Implementation of Air Defense	STP 21-24-SMCT
,	Measures	
805C-PAD-2461(SL2	Maintain Accountability of Personnel (Status Report)	STP 21-24-SMCT
805C-PAD-4595(SL4	Supervise Cross-leveling of Personnel	STP 21-24-SMCT
850-001-2000(SL2)	Employ Accident Prevention Measures and Risk Mgt Process	STP 21-24-SMCT
850-001-3001(SL3)	Control Mission Safety Hazard	STP 21-24-SMCT
850-001-4001(SL4)	Integrate Risk Mgt Into Platoon	STP 21-24-SMCT
S1-9011.07-0001	Describe the Brigade Fight	STP 21-II-MQS
31-3011.0 <i>1</i> -0001	Describe the Drigade Fight	STP 21-II-MQS
S2 0001 19 0002	Minimize Combat Stress	
S3-9001.18-0002	wiii iii ii ize Combat Suess	STP 21-II-MQS
S2 0060 00 1000	Conduct Small Unit Combat Charations	STP 21-I-MQS
S3-9060.00-1000	Conduct Small Unit Combat Operations According to the Law of War	STP 21-II-MQS

Task NumberTask TitleReferencesSTP 21-I-MQS

SUPPORTING COLLECTIVE TASKS

	SUPPORTING COLLECTIVE TASK	3
Task Number	Task Title	References
34-3-0100	Displace the General Support Operations Center (GSOC)	ARTEP 34-388-30-MTP
34-3-0101	Emplace the General Support Operations Center (GSOC)	ARTEP 34-388-30-MTP
34-5-0214	Conduct Interrogation Support Operations	ARTEP 34-113-11-MTP ARTEP 34-114-30-MTP ARTEP 34-144-30-MTP ARTEP 34-353-30-MTP ARTEP 34-355-MTP ARTEP 34-357-30-MTP ARTEP 34-388-30-MTP ARTEP 34-393-30-MTP
		ARTEP 34-397-30-MTP
34-5-0215	Conduct Tactical Interrogation Operations (IBCT)	ARTEP 34-397-32-MTP ARTEP 34-143-30-MTP
	(IDC1)	ADTED 04 440 04 MTD
0.4.0.0.400	E 0 ': 14 (10P)	ARTEP 34-143-31-MTP
34-6-0430	Employ Security Measures (ACR)	ARTEP 34-113-12-MTP
34-6-0431	Employ Security Measures (IBCT)	ARTEP 34-143-30-MTP
		ARTEP 34-143-31-MTP
34-6-2021	Conduct Intelligence Preparation of the Battlefield (IPB) (ACR)	ARTEP 34-113-12-MTP
		ARTEP 34-114-30-MTP
34-6-2022	Produce Intelligence Products (ACR)	ARTEP 34-113-12-MTP
		ARTEP 34-114-30-MTP
34-6-2023	Disseminate Combat Information and Intelligence (ACR)	ARTEP 34-113-12-MTP
		ARTEP 34-114-30-MTP
34-6-2024	Direct Intelligence Operations (ACR)	ARTEP 34-113-12-MTP
		ARTEP 34-114-30-MTP
34-6-2025	Maintain the Current Enemy Situation (ACR)	ARTEP 34-113-12-MTP
		ARTEP 34-114-30-MTP
34-6-2026	Supervise Intelligence Operations (ACR)	ARTEP 34-113-12-MTP
		ARTEP 34-114-30-MTP
34-6-2027	Process Specific Information Requirements (SIR) Data (ACR)	ARTEP 34-113-12-MTP
		ARTEP 34-114-30-MTP
34-6-2028	Provide Intelligence Support to Targeting (ACR)	ARTEP 34-113-12-MTP
		ARTEP 34-114-30-MTP
34-6-2029	Produce a Reconnaissance, Intelligence, Surveillance and Target Acquisition (RISTA) Plan (ACR)	ARTEP 34-113-12-MTP
		ARTEP 34-114-30-MTP
34-6-2030	Displace the Analysis and Control Element (ACE) (ACR)	ARTEP 34-113-12-MTP

SUPPORTING COLLECTIVE TASKS

Task Number	Task Title	References
		ARTEP 34-114-30-MTP
34-6-2031	Emplace the Analysis and Control Element (ACE) (ACR)	ARTEP 34-113-12-MTP
	· · · · ·	ARTEP 34-114-30-MTP

OPFOR TASKS AND STANDARDS

TASK: Disrupt Enemy Movement and Operations Using Tactical Nuclear Weapons (34-OPFOR-1002)

CONDITION: Orders have been received to use tactical nuclear weapons in the enemy's rear. Key locations have been identified.

STANDARD: Tactical nuclear missiles were delivered on target. Movement of equipment and supplies was disrupted or delayed to forward areas. Enemy equipment and supplies were destroyed. A high rate of nuclear casualties was inflicted among enemy troops.

TASK: Conduct Air Attacks (34-OPFOR-1006)

CONDITION: OPFOR elements in the rear area have forwarded the coordinates of enemy facilities/elements. OPFOR aircraft have been dispatched to attack enemy installations or convoys.

STANDARD: Support sites, command and control facilities, and/or convoys were located. Attack runs on designated targets were conducted. Enemy equipment, supplies, and vehicles were destroyed and enemy personnel were killed.

TASK: Disrupt Enemy Movement and Operations Using Persistent and Non-Persistent Chemical Weapons (34-OPFOR-1001)

CONDITION: Conventional artillery weapons or aircraft are available to deliver chemical weapons. Routes and key bases in the rear area have been selected.

STANDARD: Chemical agents were delivered into targeted areas. The movement of enemy supplies and equipment to forward areas was delayed by disrupting command and control systems. Enemy movement was successfully channeled into predesignated ambush areas. Enemy supplies and equipment were contaminated. A high rate of casualties was inflicted on enemy forces.

TASK: Conduct Aerial Reconnaissance (34-OPFOR-1007)

CONDITION: OPFOR HQ requires intelligence on the location and identification of enemy elements. Aircraft is dispatched to take photographs and conduct a visual inspection of enemy area.

STANDARD: Located and photographed enemy positions in assigned sectors, to include: support and storage bases and command and control facilities. Visual checks were conducted when possible. The enemy was not engaged. Priority Intelligence Requests and other Information Requirements were reported to OPFOR HQ.

TASK: Attack (34-OPFOR-1010)

CONDITION: Enemy rear area support base has been located. PIR's and other intelligence requirements have been obtained by OPFOR patrols. Element has automatic and anti-armor weapons, and light mortars. Element is approximately the size of two platoons.

STANDARD: An attack plan was developed. An attack was initiated using a scheme of maneuver that exploited enemy flanks, gaps, and weaknesses. Covered and concealed routes were used to approach enemy areas. Employed indirect fire to support attack. Penetrated enemy defenses. Destroyed equipment and supplies, inflicted casualties, isolated the support base, and blocked reinforcements. The enemy unit was forced to displace.

TASK: Maintain Contact (34-OPFOR-1011)

CONDITION: OPFOR element is tactically engaged with enemy base defense forces. Enemy forces are withdrawing under pressure.

STANDARD: The enemy forces were engaged decisively. As the enemy withdrew, the unit or force advanced maintaining contact.

TASK: Conduct Electronic Warfare (34-OPFOR-1012)

CONDITION: OPFOR employs collection and direction finding assets (ground and air), to monitor and locate enemy forces.

STANDARD: The positions of enemy command, intelligence, and logistics units were located. The locations of the positions were forwarded to OPFOR headquarters. Jamming signals were used against enemy radio receivers. Enemy radio nets were monitored and all information of intelligence value was reported to OPFOR HQ.

TASK: Conduct Raid (34-OPFOR-1009)

CONDITION: OPFOR element has occupied an objective rally point and has orders to conduct a raid on a rear area base.

STANDARD: Enemy forces were surprised. Assaulted enemy support base and accomplished assigned tasks. Specified equipment and supplies were destroyed. Decisive engagement was avoided. All personnel were withdrawn from the area within the prescribed time. The collected intelligence data satisfied the Priority Intelligence Requirements.

ELEMENT: COMPANY HEADQUARTERS

TASK: Employ Security Measures (BDE) (34-6-0405)

(<u>FM 19-30</u>) (AR 380-5) (FM 34-1)

(FM 34-80)

ITERATION: 1 2 3 4 5 M (Circle)

COMMANDER/LEADER ASSESSMENT: T P U (Circle)

CONDITIONS: Classified reports and information from higher, lower, and adjacent units have been received. The materials are stored and used in the brigade S2 section and the analysis and control team. An emergency evacuation and destruction plan has been prepared. Some iterations of this task should be performed in MOPP4.

TASK STANDARDS: Denied unauthorized access to classified information.

TASK STEPS AND PERFORMANCE MEASURES	GO	NO-GO
 * 1. Coordinate the personnel security clearance program. a. Coordinate with the S1 and S3 to determine the degree of security clearance required for each duty position in the headquarters and subordinate units. b. Supervise the submission of appropriate forms, documents, and requests for security clearances. c. Maintain a roster of unit personnel, which indicates their security clearance level. Distribute copies to headquarters and subordinate units, as required. d. Initiate and review security suspension and revocation. 		
 2. Administer the information security program. a. Ensure the classification of documents is monitored. b. Ensure access, dissemination, and accounting procedures for classified documents are established for the headquarters. Ensure these procedures are monitored in subordinate units. c. Supervise and monitor the storage and safekeeping of classified information in the headquarters and subordinate units. d. Submit reports of loss or compromise of classified information. e. Ensure the transfer and transmission of classified information in the headquarters and subordinate units are supervised and monitored. f. Establish classified information destruction and disposal procedures for the headquarters and supervise and monitor these procedures in subordinate units. g. Coordinate with direct support military intelligence company counterintelligence, or supporting CI if not organic to the direct support military intelligence company, to assist the brigade S3 operations security officer in the plan to monitor security in the brigade area of operations. 		
 3. Administer the sensitive compartmented information security program. Note: If the brigade does not have sensitive compartmented information material to protect, sub-tasks 3a 3d. Still apply for the administration of the brigade's physical security plan. a. Prepare, along with the headquarters commander, a physical security plan for inside the battalion tactical operations center. b. Establish a program to control access to facilities. c. Advise the headquarters commander on the threat to ensure an adequate security force is provided to the tactical operations center. 		

TASK STEPS AND PERFORMANCE MEASURES	GO	NO-GO
 d. Supervise security procedures for communications electronic facilities. e. Supervise the tactical sensitive compartmented information facility. f. Ensure battalion sensitive compartmented information management, handling, production, and dissemination are consistent with national-level regulations and local procedures established by the division or corps special security officer. 		
 4. Support force protection operations. a. Coordinate with the force protection officer for named area of interest development based upon threat and friendly capabilities. b. Maintain an incident log to track possible terrorist threat activities. c. Coordinate for recurring force protection threat updates with higher and adjacent units. 		

TASK PERFORMANCE / EVALUATION SUMMARY BLOCK							
ITERATION	1	2	3	4	5	M	TOTAL
TOTAL TASK STEPS EVALUATED							
TOTAL TASK STEPS "GO"							
TRAINING STATUS "GO"/"NO-GO"							

[&]quot;*" indicates a leader task step.

Task Number	Task Title	References
301-371-1050(SL1)	IMPLEMENT OPERATIONS SECURITY	STP 21-1-SMCT
	(OPSEC) MEASURES	
301-371-1051	ENFORCE PERSONNEL SECURITY	STP 21-II-MQS
	POLICIES	
		STP 21-I-MQS
301-371-1052(SL1)	PROTECT CLASSIFIED INFORMATION	STP 21-1-SMCT
	AND MATERIAL	
805C-PAD-3591(SL3	Protect Classified Information and Materials	STP 21-24-SMCT

SUPPORTING COLLECTIVE TASKS: NONE

OPFOR TASKS AND STANDARDS

TASK: Conduct Terrorist and Saboteur Attacks (34-OPFOR-1013)

CONDITION: OPFOR dispatches small team(s) into enemy rear area to disrupt support operations.

STANDARD: Rear support bases and command and control facilities were located. Rear area support operations were delayed and disrupted. Rear area bases were infiltrated to conduct sabotage and terrorist activities. Supplies and equipment were destroyed and casualties were inflicted.

TASK: Conduct Air Attacks (34-OPFOR-1006)

CONDITION: OPFOR elements in the rear area have forwarded the coordinates of enemy facilities/elements. OPFOR aircraft have been dispatched to attack enemy installations or convoys.

STANDARD: Support sites, command and control facilities, and/or convoys were located. Attack runs on designated targets were conducted. Enemy equipment, supplies, and vehicles were destroyed and enemy personnel were killed.

TASK: Disrupt Enemy Movement and Operations Using Tactical Nuclear Weapons (34-OPFOR-1002)

CONDITION: Orders have been received to use tactical nuclear weapons in the enemy's rear. Key locations have been identified.

STANDARD: Tactical nuclear missiles were delivered on target. Movement of equipment and supplies was disrupted or delayed to forward areas. Enemy equipment and supplies were destroyed. A high rate of nuclear casualties was inflicted among enemy troops.

TASK: Attack (34-OPFOR-1010)

CONDITION: Enemy rear area support base has been located. PIR's and other intelligence requirements have been obtained by OPFOR patrols. Element has automatic and anti-armor weapons, and light mortars. Element is approximately the size of two platoons.

STANDARD: An attack plan was developed. An attack was initiated using a scheme of maneuver that exploited enemy flanks, gaps, and weaknesses. Covered and concealed routes were used to approach enemy areas. Employed indirect fire to support attack. Penetrated enemy defenses. Destroyed equipment and supplies, inflicted casualties, isolated the support base, and blocked reinforcements. The enemy unit was forced to displace.

TASK: Conduct Raid (34-OPFOR-1009)

CONDITION: OPFOR element has occupied an objective rally point and has orders to conduct a raid on a rear area base.

STANDARD: Enemy forces were surprised. Assaulted enemy support base and accomplished assigned tasks. Specified equipment and supplies were destroyed. Decisive engagement was avoided. All personnel were withdrawn from the area within the prescribed time. The collected intelligence data satisfied the Priority Intelligence Requirements.

TASK: Maintain Contact (34-OPFOR-1011)

CONDITION: OPFOR element is tactically engaged with enemy base defense forces. Enemy forces are withdrawing under pressure.

STANDARD: The enemy forces were engaged decisively. As the enemy withdrew, the unit or force advanced maintaining contact.

ELEMENT: COMPANY HEADQUARTERS

TASK: Direct Intelligence Operations (BDE) (34-6-2009)

(<u>FM 34-80</u>) (FM 101-5) (FM 34-1)

(FM 34-3) (FM 34-8)

ITERATION: 1 2 3 4 5 M (Circle)

COMMANDER/LEADER ASSESSMENT: T P U (Circle)

CONDITIONS: The brigade is supported by division and other strategic information and intelligence collection assets. The commander has approved the priority intelligence requirements and information requirements and given his concept of operations. Some iterations of this task should be performed in MOPP4.

TASK STANDARDS: Identified and exploited enemy weaknesses to accomplish the assigned mission in accordance with the commander's intent.

TASK STEPS AND PERFORMANCE MEASURES	GO	NO-GO
 * 1. The brigade S2 and analysis and control team review current and future requirements. a. Monitor the current and projected enemy situation and course of action. b. Recommend changes to the priority intelligence requirements. c. Recommend changes to the information requirements. d. Recommend changes to the direct support military intelligence company's organization for combat, as required, in coordination with the S3. 		
 * 2. The S2 supervises the analysis and control team in its intelligence acquisition. a. Supervises execution of intelligence acquisition tasks by supporting military intelligence assets. b. Monitors status of requests for intelligence information. c. Initiates new requests for intelligence information, as required. 		
* 3. The analysis and control team supervises exploitation of captured personnel, documents, and material and forwards intelligence to the brigade S2 in accordance with priority intelligence requirements and information requirements.		
* 4. If applicable, the S2 coordinates the intelligence effort between the main and tactical command post.		
* 5. The S2 supervises the release/dissemination of all intelligence products within the brigade.		
* 6. The S2 recommends changes to the reconnaissance, intelligence, surveillance, and target acquisition plan.		

TASK PERFORMANCE / EVALUATION SUMMARY BLOCK							
ITERATION	1	2	3	4	5	М	TOTAL
TOTAL TASK STEPS EVALUATED							
TOTAL TASK STEPS "GO"							
TRAINING STATUS "GO"/"NO-GO"							

[&]quot;*" indicates a leader task step.

Task Number	Task Title	References
01-9001.19-0002	Take Charge of a Company, Staff Section, or Equivalent Sized Organization	STP 21-II-MQS
	•	STP 21-I-MQS
01-9007.01-0130	Write to Persuade a Decision Maker to Choose a Course of Action	STP 21-II-MQS
		STP 21-I-MQS
01-9007.01-0250	Brief to Inform, Persuade, or Direct	STP 21-II-MQS
		STP 21-I-MQS
01-9017.02-0002	Conduct a Battle Analysis	STP 21-II-MQS
		STP 21-I-MQS
03-9001.10-0004	Apply the Ethical Decision-Making Process as a Commander or Staff Officer	STP 21-II-MQS
		STP 21-I-MQS
03-9001.12-0003	Communicate Effectively as a Commander or Staff Officer	STP 21-II-MQS
		STP 21-I-MQS
03-9001.13-0001	Solve Problems Using the Military Problem Solving Process	STP 21-II-MQS
	_	STP 21-I-MQS
04-9007.01-0220	Write to Inform or Direct	STP 21-II-MQS
		STP 21-I-MQS

SUPPORTING COLLECTIVE TASKS: NONE

OPFOR TASKS AND STANDARDS

TASK: Disrupt Enemy Movement and Operations Using Tactical Nuclear Weapons (34-OPFOR-1002)

CONDITION: Orders have been received to use tactical nuclear weapons in the enemy's rear. Key locations have been identified.

STANDARD: Tactical nuclear missiles were delivered on target. Movement of equipment and supplies was disrupted or delayed to forward areas. Enemy equipment and supplies were destroyed. A high rate of nuclear casualties was inflicted among enemy troops.

TASK: Conduct Electronic Warfare (34-OPFOR-1012)

CONDITION: OPFOR employs collection and direction finding assets (ground and air), to monitor and locate enemy forces.

STANDARD: The positions of enemy command, intelligence, and logistics units were located. The locations of the positions were forwarded to OPFOR headquarters. Jamming signals were used against enemy radio receivers. Enemy radio nets were monitored and all information of intelligence value was reported to OPFOR HQ.

ELEMENT: GSR SQUAD (3 TEAMS)

TASK: Prepare Sensors Anti-Intrusion DT-561/GSQ, DT-562/GSQ, and DT-565/GSQ for Operation (34-4-0005)

(<u>REMBASS</u>) (STP 34-96R14-SM-TG) (TM 11-6350-220-12)

ITERATION: 1 2 3 4 5 M (Circle)

COMMANDER/LEADER ASSESSMENT: T P U (Circle)

CONDITIONS: The remotely monitored battlefield sensor system team has received an operations order requiring the use of all types of sensors. The remotely monitored battlefield sensor system team must prepare and test the sensors using predetermined channels and identification codes. Some iterations of this task should be performed in MOPP4.

TASK STANDARDS: Prepared and tested the DT-561/GSQ, DT-562/GSQ, and DT-565/GSQ sensors for a ground surveillance mission.

TASK STEPS AND PERFORMANCE MEASURES	GO	NO-GO
 * 1. Refer to the preliminary sketch map to determine the following: a. Channels; b. Identification (ID) codes; c. Type of sensor needed; d. Number of sensors needed. 		
Perform pre-mission procedures. a. Ensure all sensor components are complete. b. Test the portable monitoring set.		
 3. Connect the cable to the code programmer. a. Ensure battery is installed. b. Ensure code programmer is off. c. Ensure the sensor is off. d. Connect the cable to the sensor. 		
 4. Program the sensor. a. Turn code programmer on (BIT GO will be displayed). b. Push function (FUNC) button until battery condition (BTY COND) is displayed. NOTE: If you have installed new batteries in the sensor, the batteries must be conditioned by pushing the enter (ENT) button. The display will count off 35 seconds and BTY GO should be displayed. If BTY NO-GO appears, repeat the procedures. If BTY NO-GO still appears, replace the battery. If second battery fails, notify organizational maintenance. c. Push the FUNC button until the appropriate sensor appears (HES seismic acoustic, infrared passive, or magnetic). d. Push ENT for the type of sensor (transmitter (XMTR) will be displayed). e. Enter the three-digit transmit channel (ID 1 will be displayed). NOTE: The magnetic and infrared passive sensors use two ID codes. The first ID is the left and the second ID is the right. The seismic acoustic sensor uses only one ID code. f. Enter the 2 digit (left), ID code (01 through 63). NOTE: If using seismic acoustic sensor, do steps "g" and "h", then proceed to step "k". If using magnetic or infrared passive, perform all of the listed steps. 		

TASK STEPS AND PERFORMANCE MEASURES	GO	NO-GO
h. Push STEP button until desired gain appears (GAIN-HI, GAIN-MED, or		
GAIN-LO will appear).		
i. Push ENT key (ID 2 will be displayed).		
j. Enter the 2-digit (right), ID code (01 through 63).		
k. Push ENT button (BTY LIFE will be displayed).		
I. Push the STEP button until the desired battery operating life appears (7.5		
days, 15 days, 30 days or, end of life (EOL) will be displayed).		
m. Push the ENT button after the correct selection for BTY LIFE is displayed		
(MODE-ARM will be displayed).		
n. Push STEP button until desired mode, ARM or test (TST) is displayed.		
o. Push ENT button after the correct mode appears (LOAD? will be displayed).		
p. Push LOAD (LD) button (LD GO should be displayed). The sensor has		
accepted all programming and is loaded.		
NOTE: If LD NO-GO appears in step "p", repeat programming procedures. IF LD		
NO-GO appears the second time, notify organizational maintenance. q. Turn code programmer OFF.		
r. Disconnect code programmer cable from sensor.		
s. Install transducer and antenna on the sensor.		
3. Install transducer and antenna on the sensor.		
5. Test the sensors.		
a. Turn portable monitoring set to ON.		
b. Select the same channel on the portable monitoring set, as the transmit		
channel for the sensor.		
c. Turn the sensor switch to ON.		
d. Stimulate the sensor's transducer while observing the portable monitoring		
set.		
NOTE: After about five seconds the portable monitoring set should display the ID		
codes for the appropriate sensor. If the portable monitoring set does not display the		
ID code of the sensor, check the connections of the antennas and transducers on the		
sensor. If no display appears the second time, reprogram the sensor. If still no		
display, turn the sensor into organizational maintenance.		
e. Turn sensor and portable monitoring set OFF. f. Disconnect antenna and transducer from the sensor and stow in the		
accessory bag.		

TASK PERFORMANCE / EVALUATION SUMMARY BLOCK							
ITERATION	1	2	3	4	5	М	TOTAL
TOTAL TASK STEPS EVALUATED							
TOTAL TASK STEPS "GO"							
TRAINING STATUS "GO"/"NO-GO"							

[&]quot;*" indicates a leader task step.

Task NumberTask TitleReferences301-341-1704REPLACE BATTERY BA 5598STP 34-96R14-SM-TG
STP 34-96R14-SM-TG-PROPOS

SUPPORTING COLLECTIVE TASKS: NONE

OPFOR TASKS AND STANDARDS

TASK: Disrupt Enemy Movement and Operations Using Tactical Nuclear Weapons (34-OPFOR-1002)

CONDITION: Orders have been received to use tactical nuclear weapons in the enemy's rear. Key locations have been identified.

STANDARD: Tactical nuclear missiles were delivered on target. Movement of equipment and supplies was disrupted or delayed to forward areas. Enemy equipment and supplies were destroyed. A high rate of nuclear casualties was inflicted among enemy troops.

TASK: Conduct Air Attacks (34-OPFOR-1006)

CONDITION: OPFOR elements in the rear area have forwarded the coordinates of enemy facilities/elements. OPFOR aircraft have been dispatched to attack enemy installations or convoys.

STANDARD: Support sites, command and control facilities, and/or convoys were located. Attack runs on designated targets were conducted. Enemy equipment, supplies, and vehicles were destroyed and enemy personnel were killed.

TASK: Conduct Hasty Ambush (34-OPFOR-1003)

CONDITION: OPFOR element is moving in a concealed area when an enemy element is reported moving along an adjacent route.

STANDARD: The ambush site was prepared before the arrival of enemy element. The enemy force was surprised and casualties were inflicted within the designated kill zone. Delayed enemy march element from reaching its specified destination. Withdrew, on order, within two minutes of ambush initiation. Reported results of mission to headquarters.

TASK: Conduct Deliberate Ambush (34-OPFOR-1004)

CONDITION: OPFOR element is operating along an enemy major supply route. Intelligence has reported an enemy convoy approaching the element. Headquarters has ordered complete destruction of the march element. The march element is approximately fifteen minutes from the ambush point. OPFOR element possesses automatic weapons, anti-armor weapons, and command detonated mines.

STANDARD: Prepared ambush site before arrival of enemy convoy. Surprised enemy forces. Forced enemy march element to halt in kill zone. Killed, wounded, or captured enemy personnel and destroyed all vehicles and equipment. Consolidated and withdrew from the area on order. Results of the mission were reported to headquarters.

TASK: Conduct Raid (34-OPFOR-1009)

CONDITION: OPFOR element has occupied an objective rally point and has orders to conduct a raid on a rear area base.

STANDARD: Enemy forces were surprised. Assaulted enemy support base and accomplished assigned tasks. Specified equipment and supplies were destroyed. Decisive engagement was avoided. All personnel were withdrawn from the area within the prescribed time. The collected intelligence data satisfied the Priority Intelligence Requirements.

ELEMENT: GSR SQUAD (3 TEAMS)

TASK: Employ the Anti-Intrusion DT-561/GSQ, DT-562/GSQ, and DT-565/GSQ Sensors (34-4-0006)

(REMBASS) (STP 34-96R14-SM-TG)

ITERATION:12345M(Circle)COMMANDER/LEADER ASSESSMENT:TPU(Circle)

CONDITIONS: The remotely monitored battlefield sensor system team has preprogrammed all required sensors for the surveillance mission. The team has arrived at the designated area to implant the equipment. Certain soil or other environmental conditions may preclude effective use of the sensors or cause the enemy to easily locate sensor positions, requiring leaders to use alternative means of employment. Some iterations of this task should be performed in MOPP4.

TASK STANDARDS: Implanted, tested, and camouflaged anti-intrusion DT-561/GSQ, DT-562/GSQ, and DT-565/GSQ sensors.

TASK STEPS AND PERFORMANCE MEASURES	GO	NO-GO
 Prepare sensors for use. a. Connect the transducer cable to sensors. b. Connect the whip antenna and antenna base to the sensor. Use no more than two antenna cables, if remoting the antenna system. NOTE: To extend the transmission range, use the radials with the whip antenna, elevating the antenna as high as possible (for example, up a tree or pole).		
 2. Perform sensor operational checks. a. Turn the portable monitoring set to TEST. Verify the correct display, and then turn the portable monitoring set to ON. b. Set the frequency select switches to the sensor channel. c. Turn the sensor switch to ON, stimulate the sensor's transducer, and observe the portable monitoring set. d. Verify the correct display on the portable monitoring set. NOTE: If the portable monitoring set display is not activated, reprogram the sensor. If still no activations on the portable monitoring set, replace the battery and reprogram the sensor. If still no display, replace with another sensor and turn the inoperative sensor into maintenance upon completion of the mission. 		
3. Bury sensor case and ensure the following: NOTE: Once sensors have been turned on, if the sensors are programmed in the ARM mode, the following must be completed in five minutes or less to prevent the sensor's anti-tampering device from activating. a. DT-561/GSQ (MAG) - The transducer should be buried near the road or expected path of travel with the arrow perpendicular to the avenue of approach. Avoid placing any equipment directly in the travel lane. Bury the sensor case, transducer, and cable ensuring the wire whip antenna and microphone are completely exposed above the surface of the ground. Pack the soil tightly around the equipment to prevent movement.		

TASK STEPS AND PERFORMANCE MEASURES	GO	NO-GO
 b. DT-562/GSQ (S/A) - The transducer should be buried six to 12 inches deep near the road or expected path of travel. Bury the sensor case, transducer, and cable ensuring the wire whip antenna and microphone are completely exposed above the surface of the ground. Pack the soil tightly around the equipment to prevent movement. c. DT-565/GSQ (IP) - The transducer should be completely exposed above the surface. Ensure the transducer has line of sight to the target area. Use the screw mount to attach the transducer to a fence post, tree trunk, or other stationary object. If you cannot find a natural stationary object, use the tripod. Aim the transducer at a point below the horizon with a stable background. Avoid aiming the transducer into reflective objects (for example, windows or puddles). Bury the sensor case and transducer cable ensuring the wire whip antenna and microphone are completely exposed above the surface of the ground. Pack the soil tightly around the equipment to prevent movement. d. Conceal implant areas using available camouflage. 		
e. Remove all footprints.		
f. Annotate sensor locations, identification, and channel sketch map.		

TASK PERFORMANCE / EVALUATION SUMMARY BLOCK							
ITERATION	1	2	3	4	5	М	TOTAL
TOTAL TASK STEPS EVALUATED							
TOTAL TASK STEPS "GO"							
TRAINING STATUS "GO"/"NO-GO"							

[&]quot;*" indicates a leader task step.

Task Number	Task Title	References
052-191-1362(SL1)	CAMOUFLAGE EQUIPMENT	STP 21-1-SMCT
071-326-0503(SL1)	Move Over, Through, or Around Obstacles (Except Minefields)	STP 21-1-SMCT
071-326-0510(SL1)	React to Indirect Fire While Dismounted	STP 21-1-SMCT
071-326-0511(SL1)	React to Flares	STP 21-1-SMCT
071-326-3002(SL1)	React to Indirect Fire While Mounted	STP 21-1-SMCT
071-329-1006(SL1)	Navigate from One Point on the Ground to Another Point While Dismounted	STP 21-1-SMCT
071-329-1019(SL2)	Use a Map Overlay	STP 21-24-SMCT
071-329-1030(SL1)	Navigate from One Point on the Ground to Another Point While Mounted	STP 21-1-SMCT
071-331-0815(SL1)	Practice Noise, Light, and Litter Discipline	STP 21-1-SMCT
071-410-0002(SL1)	React to Direct Fire While Mounted	STP 21-1-SMCT
101-92Y-0006(SL2)	Inspect equipment for accountability, cleanliness, and serviceability	STP 21-24-SMCT
113-637-2001(SL1)	Communicate via a Tactical Radio	STP 21-1-SMCT
181-105-2002(SL2)	Conduct Combat Operations According to the Law of War	STP 21-24-SMCT
441-091-2000(SL2)	Defend Against Air Attack (Active)	STP 21-24-SMCT
850-001-2000(SL2)	Employ Accident Prevention Measures and Risk Mgt Process	STP 21-24-SMCT
850-001-3001(SL3)	Control Mission Safety Hazard	STP 21-24-SMCT

SUPPORTING COLLECTIVE TASKS: NONE

OPFOR TASKS AND STANDARDS

TASK: Disrupt Enemy Movement and Operations Using Tactical Nuclear Weapons (34-OPFOR-1002)

CONDITION: Orders have been received to use tactical nuclear weapons in the enemy's rear. Key locations have been identified.

STANDARD: Tactical nuclear missiles were delivered on target. Movement of equipment and supplies was disrupted or delayed to forward areas. Enemy equipment and supplies were destroyed. A high rate of nuclear casualties was inflicted among enemy troops.

TASK: Conduct Air Attacks (34-OPFOR-1006)

CONDITION: OPFOR elements in the rear area have forwarded the coordinates of enemy facilities/elements. OPFOR aircraft have been dispatched to attack enemy installations or convoys.

STANDARD: Support sites, command and control facilities, and/or convoys were located. Attack runs on designated targets were conducted. Enemy equipment, supplies, and vehicles were destroyed and enemy personnel were killed.

TASK: Conduct Hasty Ambush (34-OPFOR-1003)

CONDITION: OPFOR element is moving in a concealed area when an enemy element is reported moving along an adjacent route.

STANDARD: The ambush site was prepared before the arrival of enemy element. The enemy force was surprised and casualties were inflicted within the designated kill zone. Delayed enemy march element from reaching its specified destination. Withdrew, on order, within two minutes of ambush initiation. Reported results of mission to headquarters.

TASK: Conduct Deliberate Ambush (34-OPFOR-1004)

CONDITION: OPFOR element is operating along an enemy major supply route. Intelligence has reported an enemy convoy approaching the element. Headquarters has ordered complete destruction of the march element. The march element is approximately fifteen minutes from the ambush point. OPFOR element possesses automatic weapons, anti-armor weapons, and command detonated mines.

STANDARD: Prepared ambush site before arrival of enemy convoy. Surprised enemy forces. Forced enemy march element to halt in kill zone. Killed, wounded, or captured enemy personnel and destroyed all vehicles and equipment. Consolidated and withdrew from the area on order. Results of the mission were reported to headquarters.

TASK: Conduct Raid (34-OPFOR-1009)

CONDITION: OPFOR element has occupied an objective rally point and has orders to conduct a raid on a rear area base.

STANDARD: Enemy forces were surprised. Assaulted enemy support base and accomplished assigned tasks. Specified equipment and supplies were destroyed. Decisive engagement was avoided. All personnel were withdrawn from the area within the prescribed time. The collected intelligence data satisfied the Priority Intelligence Requirements.

ELEMENT: GSR SQUAD (3 TEAMS)

TASK: Employ Remotely Monitored Battlefield Sensor System (REMBASS) (34-4-0007) (REMBASS) (FM 34-10-1) (FM 34-80)

ITERATION: 1 2 3 4 5 M (Circle)

COMMANDER/LEADER ASSESSMENT: T P U (Circle)

CONDITIONS: The remotely monitored battlefield sensor system team has received a mission from the supported maneuver unit commander or S2. Certain soil or other environmental conditions may preclude the effective use of sensors or cause the enemy to easily locate sensor locations, requiring leaders to use alternative means of employment. Some iterations of this task should be performed in MOPP4.

TASK STANDARDS: The remotely monitored battlefield sensor system team employed and monitored remotely monitored battlefield sensor system in the supported unit's area of operation.

TASK STEPS AND PERFORMANCE MEASURES	GO	NO-GO
 * 1. Coordinate with the supported unit commander or S2. a. Become familiar with the mission. b. Become familiar with the friendly and enemy situation. 		
* 2. Coordinate for the following: a. Maps, photographs, and overlays of the area of interest; b. Expected targets by type; c. Required reports to submit; d. Reporting procedures; e. Communications; f. Security; g. Class I through IX supplies; h. Available maintenance support; i. Sensor implant site; j. Monitoring of the site; k. Implant mission security; I. Surveillance areas; m. Operational periods and schedule.		
 3. Review the mission plan. a. Select assets (personnel and equipment) to employ. b. Ensure all equipment is complete and operational. c. Ensure all monitors, sensors, and repeaters are programmed prior to departure. d. Ensure all sensors and repeaters are programmed with proper identification codes and channels. 		
 4. Prepare a preliminary sensor sketch map. a. Record general terrain information. b. Record grid coordinates for each piece of equipment. c. Record specific terrain information. d. Record implant information. e. Record distance between sensors. 		
5. Prepare a terrain profile to determine if the string or target area can be monitored.a. Determine if line of sight exists from the site to the target area.		

TASK STEPS AND PERFORMANCE MEASURES	GO	NO-GO
 b. Determine potential direct fire weapon positions. c. Determine potential locations for defensive positions. d. Select the highest points between the start point and the end point as a monitor site or repeater's location to establish radio line of site. e. Determine the distance capabilities (up to 15 km, ground to ground) to determine the repeater's location or the number of repeaters needed. 		
 6. Navigate to a specific location. a. Secure implant area. b. Ensure equipment is correctly implanted. c. Camouflage equipment. d. Ensure equipment is operational after implant is completed. 		
 * 7. Update the preliminary sensor sketch map. a. Annotate the eight-digit grid coordinates of the first, middle, and last sensor in the string or field. b. Annotate the distance in meters between sensors. c. Record azimuths to or from sensor or repeater locations. d. Record any significant features that could help in the recovery of the sensor string, sensor field, or repeaters. e. Determine and annotate the detection range of the sensors if time and conditions permit. f. Record any information of importance, such as poor road conditions that could cause abnormal rates of speed. g. Use proper symbology for the remotely monitored battlefield sensor system equipment. h. Use proper marginal information. 		
8. Navigate to monitor site.a. Ensure monitor is properly programmed.b. Ensure overlays are completed and given to S2.		
 * 9. Prepare the sensor operation data record. a. Record the string field. b. Record the identification codes of the sensors or repeaters. c. Record the sensor monitoring set channel. d. Record the sensors or repeaters pen number on the sensor monitoring set. e. Record the sensors or repeaters transmitting channel. f. Record the detection range of the seismic acoustic sensors. g. Record the type of sensor (seismic acoustic, infrared passive, or magnetic). h. Record the eight-digit grid coordinate of the first, middle, and last sensor in the field. i. Record the implant date. j. Record the programmed life of battery (7.5 days, 15 days, 30 days, or Endof-Life (EOL)). k. Record any adverse conditions that can assist the operator or S2 during sensor data analysis (muddy roads, snow, ice, frozen rut, or rugged terrain). 		
 10. Analyze sensor data. a. Determine type of target. b. Determine the number of targets by using the appropriate count indicator sensor and counting the activations (magnetic for vehicles, infrared passive for personnel). c. Determine direction of travel. d. Determine the distance in meters from two-count indicator sensors in the string by using the sketch map. 		

TASK STEPS AND PERFORMANCE MEASURES	GO	NO-GO
e. Determine time measure.		
NOTE: To determine time, measure with a ruler from the first activation of the first-		
count sensor indicator to the first activation of the second-count sensor indicator to the		
closest 1/32 of an inch. Convert this measurement to minutes using the chart on the		
sensor monitoring set. The answer is time.		
f. Determine rate of speed by dividing distance by time. The answer gives		
you rate of speed in meters per minute.		
g. Determine total time count indicator.		
NOTE: This is done by measuring with a ruler from the first activation to the last		
activation of the appropriate count indicator sensor to the closest 1/32 of an inch. Convert this measurement to minutes using the chart of the sensor monitoring set.		
h. Determine the length of column by multiplying total time count indicator by		
rate of speed. This is the length of column in meters.		
rate of speed. This is the length of column in meters.		
11. Report all targets using the sensor activation spot report and supported unit		
communication procedures.		
Record the direction of the target's movement.		
b. Record the rate of speed of the target.		
c. Record the length of column of the target.		
d. Record the type of target.		
e. Record the number of targets.		
f. Record the last time observed and last known location of the target.		
g. Identify the sensor field or string monitored.		
h. Record other pertinent information in the remarks section.		
i. Identify the operator and unit.		

TASK PERFORMANCE / EVALUATION SUMMARY BLOCK							
ITERATION	1	2	3	4	5	M	TOTAL
TOTAL TASK STEPS EVALUATED							
TOTAL TASK STEPS "GO"							
TRAINING STATUS "GO"/"NO-GO"							

[&]quot;*" indicates a leader task step.

Task Number	Task Title	References
031-503-3008(SL2)	IMPLEMENT MISSION-ORIENTED	STP 21-24-SMCT
	PROTECTIVE POSTURE	
052-191-1361(SL1)	CAMOUFLAGE YOURSELF AND YOUR	STP 21-1-SMCT
	INDIVIDUAL EQUIPMENT	
052-191-1362(SL1)	CAMOUFLAGE EQUIPMENT	STP 21-1-SMCT
061-283-6003(SL2)	ADJUST INDIRECT FIRE	STP 21-24-SMCT
071-326-0502(SL1)	Move Under Direct Fire	STP 21-1-SMCT
071-326-0503(SL1)	Move Over, Through, or Around Obstacles	STP 21-1-SMCT
	(Except Minefields)	
071-326-0510(SL1)	React to Indirect Fire While Dismounted	STP 21-1-SMCT
071-326-0511(SL1)	React to Flares	STP 21-1-SMCT
071-326-0513(SL1)	Select Temporary Fighting Positions	STP 21-1-SMCT
071-326-3002(SL1)	React to Indirect Fire While Mounted	STP 21-1-SMCT
071-326-5502(SL2)	Issue a Fragmentary Order	STP 21-24-SMCT
071-326-5505(SL2)	Issue an Oral Operation Order	STP 21-24-SMCT

Task Number	Task Title	References
071-326-5705(SL2)	Establish an Observation Post	STP 21-24-SMCT
071-326-5805(SL3)	Conduct a Route Reconnaissance Mission	STP 21-24-SMCT
071-329-1006(SL1)	Navigate from One Point on the Ground to	STP 21-1-SMCT
	Another Point While Dismounted	
071-329-1019(SL2)	Use a Map Overlay	STP 21-24-SMCT
071-329-1030(SL1)	Navigate from One Point on the Ground to Another Point While Mounted	STP 21-1-SMCT
071-331-0815(SL1)	Practice Noise, Light, and Litter Discipline	STP 21-1-SMCT
071-332-5021(SL3)	Prepare a Situation Map	STP 21-24-SMCT
071-410-0002(SL1)	React to Direct Fire While Mounted	STP 21-1-SMCT
071-430-0002(SL2)	Conduct a Defense by a Squad	STP 21-24-SMCT
071-430-0003(SL3)	Consolidate a Squad Following Enemy Contact While in the Defense	STP 21-24-SMCT
071-430-0004(SL3)	Reorganize a Squad Following Enemy Contact While in the Defense	STP 21-24-SMCT
071-710-0006(SL1)	Plan Use of Night Vision Devices	STP 21-1-SMCT
091-CLT-4029(SL2)	Supervise Preventive Maintenance Checks and Services (PMCS)	STP 21-24-SMCT
101-92Y-0006(SL2)	Inspect equipment for accountability, cleanliness, and serviceability	STP 21-24-SMCT
113-637-2001(SL1)	Communicate via a Tactical Radio	STP 21-1-SMCT
181-105-2002(SL2)	Conduct Combat Operations According to the Law of War	STP 21-24-SMCT
301-341-1801	PREPARE A SENSOR ACTIVATION SPOT REPORT	STP 34-96R14-SM-TG
		STP 34-96R14-SM-TG- PROPOS
301-341-1802	PREPARE SENSOR OPERATOR DATA RECORD (SODR)	STP 34-96R14-SM-TG
		STP 34-96R14-SM-TG- PROPOS
301-341-1803	PREPARE A SENSOR SKETCH MAP	STP 34-96R14-SM-TG
		STP 34-96R14-SM-TG- PROPOS
301-341-2342	PREPARE A TERRAIN PROFILE FOR A GROUND SURVEILLANCE MISSION	STP 34-96R14-SM-TG
		STP 34-96R14-SM-TG- PROPOS
301-371-1000(SL1)	REPORT INTELLIGENCE INFORMATION	STP 21-1-SMCT
301-371-1052(SL1)	PROTECT CLASSIFIED INFORMATION AND MATERIAL	STP 21-1-SMCT
441-091-2000(SL2)	Defend Against Air Attack (Active)	STP 21-24-SMCT
850-001-2000(SL2)	Employ Accident Prevention Measures and Risk Mgt Process	STP 21-24-SMCT

SUPPORTING COLLECTIVE TASKS: NONE

OPFOR TASKS AND STANDARDS

TASK: Disrupt Enemy Movement and Operations Using Tactical Nuclear Weapons (34-OPFOR-1002)

CONDITION: Orders have been received to use tactical nuclear weapons in the enemy's rear. Key locations have been identified.

STANDARD: Tactical nuclear missiles were delivered on target. Movement of equipment and supplies was disrupted or delayed to forward areas. Enemy equipment and supplies were destroyed. A high rate of nuclear casualties was inflicted among enemy troops.

TASK: Conduct Air Attacks (34-OPFOR-1006)

CONDITION: OPFOR elements in the rear area have forwarded the coordinates of enemy facilities/elements. OPFOR aircraft have been dispatched to attack enemy installations or convoys.

STANDARD: Support sites, command and control facilities, and/or convoys were located. Attack runs on designated targets were conducted. Enemy equipment, supplies, and vehicles were destroyed and enemy personnel were killed.

TASK: Conduct Hasty Ambush (34-OPFOR-1003)

CONDITION: OPFOR element is moving in a concealed area when an enemy element is reported moving along an adjacent route.

STANDARD: The ambush site was prepared before the arrival of enemy element. The enemy force was surprised and casualties were inflicted within the designated kill zone. Delayed enemy march element from reaching its specified destination. Withdrew, on order, within two minutes of ambush initiation. Reported results of mission to headquarters.

TASK: Conduct Deliberate Ambush (34-OPFOR-1004)

CONDITION: OPFOR element is operating along an enemy major supply route. Intelligence has reported an enemy convoy approaching the element. Headquarters has ordered complete destruction of the march element. The march element is approximately fifteen minutes from the ambush point. OPFOR element possesses automatic weapons, anti-armor weapons, and command detonated mines.

STANDARD: Prepared ambush site before arrival of enemy convoy. Surprised enemy forces. Forced enemy march element to halt in kill zone. Killed, wounded, or captured enemy personnel and destroyed all vehicles and equipment. Consolidated and withdrew from the area on order. Results of the mission were reported to headquarters.

TASK: Conduct Raid (34-OPFOR-1009)

CONDITION: OPFOR element has occupied an objective rally point and has orders to conduct a raid on a rear area base.

STANDARD: Enemy forces were surprised. Assaulted enemy support base and accomplished assigned tasks. Specified equipment and supplies were destroyed. Decisive engagement was avoided. All personnel were withdrawn from the area within the prescribed time. The collected intelligence data satisfied the Priority Intelligence Requirements.

ELEMENT: GSR SQUAD (3 TEAMS)

TASK: Emplace Antenna Group OE-239 (34-4-0008)

(<u>FM 34-10-1</u>) (STP 34-96R14-SM-TG) (TM 11-5820-867-12)

ITERATION: 1 2 3 4 5 M (Circle)

COMMANDER/LEADER ASSESSMENT: T P U (Circle)

CONDITIONS: The remotely monitored battlefield sensor system team has completed programming all sensors, repeaters, and the sensor monitoring set in accordance with the mission plan. Some iterations of this task should be performed in MOPP4.

TASK STANDARDS: Prepared, emplaced, and displaced the OE-239 antenna group in accordance with the monitoring site and mission plan.

TASK STEPS AND PERFORMANCE MEASURES	GO	NO-GO
 Assemble the antenna group on the ground. a. Install battery in the antenna coupler. b. Connect the radio frequency amplifier to the antenna connector. c. Place antenna bracket on mast. d. Connect the 200-foot coaxial cable to the radio frequency amplifier. e. Slide antenna into the antenna bracket. f. Loop the 200-foot coaxial cable through the eye of keeper. 		
 2. Assemble antenna mast. NOTE: Be sure to raise the mast and antenna only in areas free of electrical power lines. a. Locate suitable site; optimum conditions for selecting site are fairly level ground and a clear area of at least 50 ft x 50 ft. b. Drive mast base assembly through plate. c. Anchor plate with stake. d. Install five lower mast sections on the mast base. e. Install five upper mast sections. f. Attach radio frequency amplifier, antenna, and 200 foot coaxial cable assembly to top of mast. g. Place four stakes 25 feet from base assembly. h. Attach free ends of guy assemblies to appropriate stakes. i. Attach remaining guy assemblies at full loose adjustment and begin raising mast by walking it up, top to bottom. j. Drive grounding rod into ground and attach braided grounding cable from 		
grounding rod to sensor monitoring set. k. Connect free end of 200-foot coaxial cable to antenna coupler. l. Attach 20-foot cable from coupler to the sensor monitoring set. 3. Displace antenna group. a. Ensure antenna coupler power switch is OFF. b. Disconnect coaxial cable from antenna coupler and sensor monitoring set. c. Disconnect ground cable and remove grounding rod. d. Install protective caps on all antenna coupler connections. e. Lower antenna group mast by detaching left and right guy assemblies; then with the two remaining guy assemblies, lower mast by walking it down, bottom to top.		
f. Remove 200-foot coaxial cable.g. Remove antenna and radio frequency amplifier from bracket.		

TASK STEPS AND PERFORMANCE MEASURES	GO	NO-GO
 h. Disconnect 200-foot coaxial cable from radio frequency amplifier. i. Disconnect radio frequency amplifier from antenna. j. Disassemble mast and pack in transit bag. 		

TASK PERFORMANCE / EVALUATION SUMMARY BLOCK							
ITERATION	1	2	3	4	5	M	TOTAL
TOTAL TASK STEPS EVALUATED							
TOTAL TASK STEPS "GO"							
TRAINING STATUS "GO"/"NO-GO"							

[&]quot;*" indicates a leader task step.

Task Number	Task Title	References
301-341-1836	EMPLOY ANTENNA GROUP OE-239	STP 34-96R14-SM-TG
		STP 34-96R14-SM-TG-
		PROPOS
850-001-2000(SL2)	Employ Accident Prevention Measures and	STP 21-24-SMCT
	Risk Mgt Process	
850-001-3001(SL3)	Control Mission Safety Hazard	STP 21-24-SMCT

SUPPORTING COLLECTIVE TASKS: NONE

OPFOR TASKS AND STANDARDS

TASK: Disrupt Enemy Movement and Operations Using Persistent and Non-Persistent Chemical Weapons (34-OPFOR-1001)

CONDITION: Conventional artillery weapons or aircraft are available to deliver chemical weapons. Routes and key bases in the rear area have been selected.

STANDARD: Chemical agents were delivered into targeted areas. The movement of enemy supplies and equipment to forward areas was delayed by disrupting command and control systems. Enemy movement was successfully channeled into predesignated ambush areas. Enemy supplies and equipment were contaminated. A high rate of casualties was inflicted on enemy forces.

TASK: Conduct Air Attacks (34-OPFOR-1006)

CONDITION: OPFOR elements in the rear area have forwarded the coordinates of enemy facilities/elements. OPFOR aircraft have been dispatched to attack enemy installations or convoys.

STANDARD: Support sites, command and control facilities, and/or convoys were located. Attack runs on designated targets were conducted. Enemy equipment, supplies, and vehicles were destroyed and enemy personnel were killed.

TASK: Conduct Aerial Reconnaissance (34-OPFOR-1007)

CONDITION: OPFOR HQ requires intelligence on the location and identification of enemy elements. Aircraft is dispatched to take photographs and conduct a visual inspection of enemy area.

STANDARD: Located and photographed enemy positions in assigned sectors, to include: support and storage bases and command and control facilities. Visual checks were conducted when possible. The enemy was not engaged. Priority Intelligence Requests and other Information Requirements were reported to OPFOR HQ.

TASK: Conduct Hasty Ambush (34-OPFOR-1003)

CONDITION: OPFOR element is moving in a concealed area when an enemy element is reported moving along an adjacent route.

STANDARD: The ambush site was prepared before the arrival of enemy element. The enemy force was surprised and casualties were inflicted within the designated kill zone. Delayed enemy march element from reaching its specified destination. Withdrew, on order, within two minutes of ambush initiation. Reported results of mission to headquarters.

TASK: Conduct Deliberate Ambush (34-OPFOR-1004)

CONDITION: OPFOR element is operating along an enemy major supply route. Intelligence has reported an enemy convoy approaching the element. Headquarters has ordered complete destruction of the march element. The march element is approximately fifteen minutes from the ambush point. OPFOR element possesses automatic weapons, anti-armor weapons, and command detonated mines.

STANDARD: Prepared ambush site before arrival of enemy convoy. Surprised enemy forces. Forced enemy march element to halt in kill zone. Killed, wounded, or captured enemy personnel and destroyed all vehicles and equipment. Consolidated and withdrew from the area on order. Results of the mission were reported to headquarters.

TASK: Conduct Raid (34-OPFOR-1009)

CONDITION: OPFOR element has occupied an objective rally point and has orders to conduct a raid on a rear area base.

STANDARD: Enemy forces were surprised. Assaulted enemy support base and accomplished assigned tasks. Specified equipment and supplies were destroyed. Decisive engagement was avoided. All personnel were withdrawn from the area within the prescribed time. The collected intelligence data satisfied the Priority Intelligence Requirements.

ELEMENT: GSR SQUAD (3 TEAMS)

TASK: Prepare the Repeater for Operation (34-4-0009) (REMBASS) (STP 34-96R14-SM-TG)

ITERATION: 1 2 3 4 5 M (Circle)

COMMANDER/LEADER ASSESSMENT: T P U (Circle)

CONDITIONS: The remotely monitored battlefield sensor system team reviews the supported unit mission plan; a terrain profile of the surveillance area is prepared; and there is no radio line of sight from the sensor antennas to the sensor monitoring set or portable monitoring set. Some iterations of this task should be performed in MOPP4.

TASK STANDARDS: The repeater was operational after the batteries were installed, operational codes were set into the programmer, codes were loaded into the repeater, and the repeater was tested for operation.

TASK STEPS AND PERFORMANCE MEASURES	GO	NO-GO
1. Install the battery. a. Set repeater MODE switch to OFF. b. Release four outer case latches. c. Remove repeater cover. d. Release four inner battery compartment cover latches. e. Remove battery compartment cover latches. f. Ensure the alternating current or direct current connector is clean. g. Ensure the battery connector is clean. NOTE: Install the required number of batteries A and B first to ensure battery compartment cover fits properly; then C, D, E, and F, if needed. h. Put battery compartment cover on and latch. i. Put rear cover on and latch.		
 2. Connect the code programmer. a. Set programmer MODE switch to OFF. b. Ensure the repeater MODE switch is OFF. c. Connect cable to code programmer and repeater. 		
 Program and load the repeater. a. Turn programmer MODE switch ON (BIT GO will be displayed). b. Push FUNC button (CHK DSP will be displayed). c. Push FUNC button again (BTY COND will be displayed). NOTE: If you installed new batteries in the repeater, the batteries must be conditioned by pushing the ENT button; the display will count off 35 seconds and BTY GO should be displayed. If you do not want to condition the batteries, push the FUNC button (XMTR will be displayed). If BTY NO-GO appears, repeat procedure. IF BTY NO-GO still appears, replace battery. If batteries fail, refer to organizational maintenance.		
f. Push the number buttons to program the appropriate transmitting channel (3 digits) to be received by the sensor monitoring set, PMS, or another like repeater. Once the appropriate channel is displayed, push the ENT button (RCVR will be displayed).		

TASK STEPS AND PERFORMANCE MEASURES	GO	NO-GO
g. Push the number buttons to program the appropriate receiving channel (3 digits) to be received from the sensors or another like repeater. Once the appropriate channel is displayed, push the ENT button (ARM will be displayed).		
NOTE: The transmitter and receiver channels will never be the same.		
 h. Push ENT to ARM the repeater (anti-tampering device will be activated). BTY LIFE will be displayed OR push STEP to display TEST. Push ENT if 		
you want the repeater in the TEST mode (anti-tampering device will not be activated) (BTY LIFE will be displayed).		
NOTE: The repeaters MODE switch must be set to the appropriate selection		
(ON/TEST or ARM), depending on the program mode. i. To program the BTY LIFE, push the STEP button 1 to 4 times (one of the		
following will be displayed: 7.5 days, 15 days, 30 days or end of life (EOL)		
until the battery has only 10 volts or less). j. Push ENT once the desired BTY LIFE is displayed (LOAD? will be		
displayed). k. Push the LOAD button (LD GO should be displayed).		
NOTE: If LD NO-GO is displayed after pushing the LOAD button, repeat task steps 2		
& 3 above. If LD NO-GO is displayed a second time, replace the batteries and repeat task steps 1-3 above. If LD NO-GO is displayed a third time, turn the repeater into		
higher echelon maintenance for repair.		
 I. Turn the code programmer OFF. m. Disconnect the code programmer cable from the repeater. 		
4. Test the repeater.		
a. Connect the antenna cable to the repeater.		
b. Connect the antenna to the antenna mount on the repeater.		
Perform the self-test and pre-mission test for the portable monitoring set R-2016 to ensure it is operational.		
a. Turn the portable monitoring set MODE switch to ON.		
 Select the same channel on the portable monitoring set as the transmit channel for the repeater. 		
c. Set MODE switch on the repeater to ON/TEST (after about 5 seconds, the		
portable monitoring set should display 64/1). NOTE: 64/1 display verifies the repeater is operational on the transmit channel. The		
repeater will continue to send this message every 84 minutes.		
 d. Turn preprogrammed sensor MODE switch to ON and observe the portable monitoring set display for the sensors ID codes. 		
NOTE: The appropriate ID codes verify the repeater is operational on the receiver		
and transmitting channels. e. Turn the sensor and repeater MODE switches to OFF.		
Prepare equipment to go to the emplacement site.		
a. Disassemble the repeater and sensor and stow all components.b. Replace all protective caps on the sensor and repeater.		
b. Replace all protective caps on the sensor and repeater.		

TASK PERFORMANCE / EVALUATION SUMMARY BLOCK							
ITERATION 1 2 3 4 5 M TOTAL							TOTAL
TOTAL TASK STEPS EVALUATED							
TOTAL TASK STEPS "GO"							
TRAINING STATUS "GO"/"NO-GO"							

[&]quot;*" indicates a leader task step.

Task Number	Task Title	References
091-CLT-4029(SL2)	Supervise Preventive Maintenance Checks and Services (PMCS)	STP 21-24-SMCT
101-92Y-0006(SL2)	Inspect equipment for accountability, cleanliness, and serviceability	STP 21-24-SMCT
301-341-1709	EMPLOY REPEATER RT-1175(*)	STP 34-96R14-SM-TG STP 34-96R14-SM-TG- PROPOS
301-341-1710	REPLACE BATTERY BA 5590/U AND POWER SUPPLY PP 8080	STP 34-96R14-SM-TG
		STP 34-96R14-SM-TG- PROPOS
850-001-2000(SL2)	Employ Accident Prevention Measures and Risk Mgt Process	STP 21-24-SMCT
850-001-3001(SL3)	Control Mission Safety Hazard	STP 21-24-SMCT

SUPPORTING COLLECTIVE TASKS: NONE

OPFOR TASKS AND STANDARDS

TASK: Disrupt Enemy Movement and Operations Using Tactical Nuclear Weapons (34-OPFOR-1002)

CONDITION: Orders have been received to use tactical nuclear weapons in the enemy's rear. Key locations have been identified.

STANDARD: Tactical nuclear missiles were delivered on target. Movement of equipment and supplies was disrupted or delayed to forward areas. Enemy equipment and supplies were destroyed. A high rate of nuclear casualties was inflicted among enemy troops.

TASK: Conduct Air Attacks (34-OPFOR-1006)

CONDITION: OPFOR elements in the rear area have forwarded the coordinates of enemy facilities/elements. OPFOR aircraft have been dispatched to attack enemy installations or convoys.

STANDARD: Support sites, command and control facilities, and/or convoys were located. Attack runs on designated targets were conducted. Enemy equipment, supplies, and vehicles were destroyed and enemy personnel were killed.

TASK: Conduct Aerial Reconnaissance (34-OPFOR-1007)

CONDITION: OPFOR HQ requires intelligence on the location and identification of enemy elements. Aircraft is dispatched to take photographs and conduct a visual inspection of enemy area.

STANDARD: Located and photographed enemy positions in assigned sectors, to include: support and storage bases and command and control facilities. Visual checks were conducted when possible. The enemy was not engaged. Priority Intelligence Requests and other Information Requirements were reported to OPFOR HQ.

TASK: Conduct Hasty Ambush (34-OPFOR-1003)

CONDITION: OPFOR element is moving in a concealed area when an enemy element is reported moving along an adjacent route.

STANDARD: The ambush site was prepared before the arrival of enemy element. The enemy force was surprised and casualties were inflicted within the designated kill zone. Delayed enemy march element from reaching its specified destination. Withdrew, on order, within two minutes of ambush initiation. Reported results of mission to headquarters.

TASK: Conduct Deliberate Ambush (34-OPFOR-1004)

CONDITION: OPFOR element is operating along an enemy major supply route. Intelligence has reported an enemy convoy approaching the element. Headquarters has ordered complete destruction of the march element. The march element is approximately fifteen minutes from the ambush point. OPFOR element possesses automatic weapons, anti-armor weapons, and command detonated mines.

STANDARD: Prepared ambush site before arrival of enemy convoy. Surprised enemy forces. Forced enemy march element to halt in kill zone. Killed, wounded, or captured enemy personnel and destroyed all vehicles and equipment. Consolidated and withdrew from the area on order. Results of the mission were reported to headquarters.

TASK: Conduct Raid (34-OPFOR-1009)

CONDITION: OPFOR element has occupied an objective rally point and has orders to conduct a raid on a rear area base.

STANDARD: Enemy forces were surprised. Assaulted enemy support base and accomplished assigned tasks. Specified equipment and supplies were destroyed. Decisive engagement was avoided. All personnel were withdrawn from the area within the prescribed time. The collected intelligence data satisfied the Priority Intelligence Requirements.

ELEMENT: GSR SQUAD (3 TEAMS)

TASK: Emplace the Repeater for Operation (34-4-0010) (REMBASS) (STP 34-96R14-SM-TG)

ITERATION: 1 2 3 4 5 M (Circle)

COMMANDER/LEADER ASSESSMENT: T P U (Circle)

CONDITIONS: The repeater is emplaced and armed during the time of implant. The remotely monitored battlefield sensor system team has reviewed the supported unit mission plan. A terrain profile determined that radio line of sight could not be established from the sensor string or field to the sensor monitoring set or portable monitoring set monitor site, and a repeater is required. The repeater is preprogrammed and loaded. Certain soil or other environmental conditions may preclude effective use of the sensors or cause the enemy to easily locate sensor positions, requiring leaders to use alternative means of employment. Some iterations of this task should be performed in MOPP4.

TASK STANDARDS: Emplaced and armed the repeater for surveillance operations.

TASK STEPS AND PERFORMANCE MEASURES	GO	NO-GO
 * 1. Select a site to emplace the repeater. a. Ensure the antenna is clear for radio line of sight transmissions and reception. b. Ensure the site is well drained and free of water. c. Ensure the soil is soft enough to bury the repeater, if necessary. d. Avoid buildings or massive objects that may interfere with repeater operations. e. Erect camouflage if required. 		
 2. Use antenna mast method for installing the antenna. a. Ensure the site selected for the tripod is reasonably flat (not more than 10 percent from vertical). b. Ensure the soil is soft enough to drive in the ground stakes. c. Secure the mast with guide wires if necessary (high winds of 70 mph or more). d. Anchor the tripod, mast, or cables with sandbags if necessary. e. Ensure the antenna is free of all other cables and power lines. NOTE: The antenna can also be mounted on the repeater case or remoted to another location (up a tree, on a telephone pole, or in another suitable location). 		
 3. Arm the repeater. a. Turn the repeater MODE switch to ARM. b. Turn the portable monitoring set on, select the appropriate channel, and observe the display for 64/1. NOTE: To avoid a false alarm or disarming of the repeater, complete the next step within five minutes. c. Bury the repeater and antenna cables, packing the soil tightly around the repeater or camouflage as necessary. d. Ensure the antenna is completely exposed above the surface of the ground. e. Annotate the location of the repeater on the sketch map. 		

TASK PERFORMANCE / EVALUATION SUMMARY BLOCK							
ITERATION	1	2	3	4	5	М	TOTAL
TOTAL TASK STEPS EVALUATED							
TOTAL TASK STEPS "GO"							
TRAINING STATUS "GO"/"NO-GO"							

[&]quot;*" indicates a leader task step.

Task Number	Task Title	References
052-191-1362(SL1)	CAMOUFLAGE EQUIPMENT	STP 21-1-SMCT
071-329-1019(SL2)	Use a Map Overlay	STP 21-24-SMCT
091-CLT-4029(SL2)	Supervise Preventive Maintenance Checks and Services (PMCS)	STP 21-24-SMCT
101-92Y-0006(SL2)	Inspect equipment for accountability, cleanliness, and serviceability	STP 21-24-SMCT
301-341-1709	EMPLOY REPEATER RT-1175(*)	STP 34-96R14-SM-TG STP 34-96R14-SM-TG- PROPOS
850-001-2000(SL2)	Employ Accident Prevention Measures and Risk Mgt Process	STP 21-24-SMCT
850-001-3001(SL3)	Control Mission Safety Hazard	STP 21-24-SMCT

SUPPORTING COLLECTIVE TASKS: NONE

OPFOR TASKS AND STANDARDS

TASK: Disrupt Enemy Movement and Operations Using Tactical Nuclear Weapons (34-OPFOR-1002)

CONDITION: Orders have been received to use tactical nuclear weapons in the enemy's rear. Key locations have been identified.

STANDARD: Tactical nuclear missiles were delivered on target. Movement of equipment and supplies was disrupted or delayed to forward areas. Enemy equipment and supplies were destroyed. A high rate of nuclear casualties was inflicted among enemy troops.

TASK: Conduct Air Attacks (34-OPFOR-1006)

CONDITION: OPFOR elements in the rear area have forwarded the coordinates of enemy facilities/elements. OPFOR aircraft have been dispatched to attack enemy installations or convoys.

STANDARD: Support sites, command and control facilities, and/or convoys were located. Attack runs on designated targets were conducted. Enemy equipment, supplies, and vehicles were destroyed and enemy personnel were killed.

TASK: Conduct Aerial Reconnaissance (34-OPFOR-1007)

CONDITION: OPFOR HQ requires intelligence on the location and identification of enemy elements. Aircraft is dispatched to take photographs and conduct a visual inspection of enemy area.

STANDARD: Located and photographed enemy positions in assigned sectors, to include: support and storage bases and command and control facilities. Visual checks were conducted when possible. The enemy was not engaged. Priority Intelligence Requests and other Information Requirements were reported to OPFOR HQ.

TASK: Conduct Hasty Ambush (34-OPFOR-1003)

CONDITION: OPFOR element is moving in a concealed area when an enemy element is reported moving along an adjacent route.

STANDARD: The ambush site was prepared before the arrival of enemy element. The enemy force was surprised and casualties were inflicted within the designated kill zone. Delayed enemy march element from reaching its specified destination. Withdrew, on order, within two minutes of ambush initiation. Reported results of mission to headquarters.

TASK: Conduct Deliberate Ambush (34-OPFOR-1004)

CONDITION: OPFOR element is operating along an enemy major supply route. Intelligence has reported an enemy convoy approaching the element. Headquarters has ordered complete destruction of the march element. The march element is approximately fifteen minutes from the ambush point. OPFOR element possesses automatic weapons, anti-armor weapons, and command detonated mines.

STANDARD: Prepared ambush site before arrival of enemy convoy. Surprised enemy forces. Forced enemy march element to halt in kill zone. Killed, wounded, or captured enemy personnel and destroyed all vehicles and equipment. Consolidated and withdrew from the area on order. Results of the mission were reported to headquarters.

TASK: Conduct Raid (34-OPFOR-1009)

CONDITION: OPFOR element has occupied an objective rally point and has orders to conduct a raid on a rear area base.

ELEMENT: GSR SQUAD (3 TEAMS)

TASK: Recover the Repeater (34-4-0011)

(REMBASS) (STP 34-96R14-SM-TG)

ITERATION: 1 2 3 4 5 M (Circle)

COMMANDER/LEADER ASSESSMENT: T P U (Circle)

CONDITIONS: The remotely monitored battlefield sensor system team has been informed by the supported commander or S2, the string or field is no longer needed for surveillance and the repeater must be recovered for subsequent missions. Some iterations of this task should be performed in MOPP4.

TASK STANDARDS: Recovered and disarmed the repeater. Recorded and reported deficiencies. Ensured equipment was combat ready.

TASK STEPS AND PERFORMANCE MEASURES	GO	NO-GO
 Recover the repeater. a. Refer to the sketch map for the location of the repeater. b. Use a military map to navigate to the location of the repeater. c. Recover the repeater by digging it up or removing the camouflage. d. Turn the repeater MODE switch to OFF. e. Disconnect the antenna cable from the repeater. 		10-00
NOTE: If the antenna mast was used, collapse the mast, disassemble, and stow. f. Fold the repeater antenna and stow. g. Coil all cables and stow. h. Remove batteries and stow. i. Replace protective caps. j. Return to supported unit with all equipment.		
 Perform operator maintenance on equipment. a. Record all deficiencies on DA Form 2404. b. Ensure all deficiencies are reported and repaired to ensure equipment is combat ready for the next mission. 		

TASK PERFORMANCE / EVALUATION SUMMARY BLOCK							
ITERATION 1 2 3 4 5 M TOTAL						TOTAL	
TOTAL TASK STEPS EVALUATED							
TOTAL TASK STEPS "GO"							
TRAINING STATUS "GO"/"NO-GO"							

[&]quot;*" indicates a leader task step.

SUPPORTING INDIVIDUAL TASKS

Task Number	Task Title	References
071-329-1006(SL1)	Navigate from One Point on the Ground to Another Point While Dismounted	STP 21-1-SMCT
071-329-1019(SL2)	Use a Map Overlay	STP 21-24-SMCT
071-329-1030(SL1)	Navigate from One Point on the Ground to Another Point While Mounted	STP 21-1-SMCT
071-331-0815(SL1)	Practice Noise, Light, and Litter Discipline	STP 21-1-SMCT

Task Number	Task Title	References
091-CLT-4029(SL2)	Supervise Preventive Maintenance Checks and Services (PMCS)	STP 21-24-SMCT
101-92Y-0006(SL2)	Inspect equipment for accountability, cleanliness, and serviceability	STP 21-24-SMCT
301-341-1709	EMPLOY REPEATER RT-1175(*)	STP 34-96R14-SM-TG STP 34-96R14-SM-TG- PROPOS
850-001-2000(SL2)	Employ Accident Prevention Measures and Risk Mgt Process	STP 21-24-SMCT
850-001-3001(SL3)	Control Mission Safety Hazard	STP 21-24-SMCT

SUPPORTING COLLECTIVE TASKS: NONE

OPFOR TASKS AND STANDARDS

TASK: Disrupt Enemy Movement and Operations Using Tactical Nuclear Weapons (34-OPFOR-1002)

CONDITION: Orders have been received to use tactical nuclear weapons in the enemy's rear. Key locations have been identified.

STANDARD: Tactical nuclear missiles were delivered on target. Movement of equipment and supplies was disrupted or delayed to forward areas. Enemy equipment and supplies were destroyed. A high rate of nuclear casualties was inflicted among enemy troops.

TASK: Conduct Air Attacks (34-OPFOR-1006)

CONDITION: OPFOR elements in the rear area have forwarded the coordinates of enemy facilities/elements. OPFOR aircraft have been dispatched to attack enemy installations or convoys.

STANDARD: Support sites, command and control facilities, and/or convoys were located. Attack runs on designated targets were conducted. Enemy equipment, supplies, and vehicles were destroyed and enemy personnel were killed.

TASK: Conduct Aerial Reconnaissance (34-OPFOR-1007)

CONDITION: OPFOR HQ requires intelligence on the location and identification of enemy elements. Aircraft is dispatched to take photographs and conduct a visual inspection of enemy area.

STANDARD: Located and photographed enemy positions in assigned sectors, to include: support and storage bases and command and control facilities. Visual checks were conducted when possible. The enemy was not engaged. Priority Intelligence Requests and other Information Requirements were reported to OPFOR HQ.

TASK: Conduct Hasty Ambush (34-OPFOR-1003)

CONDITION: OPFOR element is moving in a concealed area when an enemy element is reported moving along an adjacent route.

STANDARD: The ambush site was prepared before the arrival of enemy element. The enemy force was surprised and casualties were inflicted within the designated kill zone. Delayed enemy march element from reaching its specified destination. Withdrew, on order, within two minutes of ambush initiation. Reported results of mission to headquarters.

TASK: Conduct Deliberate Ambush (34-OPFOR-1004)

CONDITION: OPFOR element is operating along an enemy major supply route. Intelligence has reported an enemy convoy approaching the element. Headquarters has ordered complete destruction of the march element. The march element is approximately fifteen minutes from the ambush point. OPFOR element possesses automatic weapons, anti-armor weapons, and command detonated mines.

STANDARD: Prepared ambush site before arrival of enemy convoy. Surprised enemy forces. Forced enemy march element to halt in kill zone. Killed, wounded, or captured enemy personnel and destroyed all vehicles and equipment. Consolidated and withdrew from the area on order. Results of the mission were reported to headquarters.

TASK: Conduct Raid (34-OPFOR-1009)

CONDITION: OPFOR element has occupied an objective rally point and has orders to conduct a raid on a rear area base.

ELEMENT: GSR SQUAD (3 TEAMS)

TASK: Operate the Portable Monitoring Set R-2016 (34-4-0012)

(<u>REMBASS</u>) (STP 34-96R14-SM-TG) (TM 11-5820-870-12)

ITERATION: 1 2 3 4 5 (Circle)

COMMANDER/LEADER ASSESSMENT: T P U (Circle)

CONDITIONS: The remotely monitored battlefield sensor system team has received its' mission from the supported unit commander or S2, and is preparing their equipment for the mission. This task should not be trained in MOPP4.

TASK STANDARDS: Performed preventive maintenance checks and services, to ensure the portable monitoring set verified that the sensors and repeaters were transmitting correctly when emplaced.

TASK STEPS AND PERFORMANCE MEASURES	GO	NO-GO
* 1. Ensure the portable monitoring set is operational. a. Install the battery. NOTE: If using a new battery in the portable monitoring set, condition the battery in a sensor before installing. b. Perform self-test. (1) Turn MODE switch to TEST. (2) Verify display and listen for the alarm. If necessary, turn alarm volume and display light fully clockwise and listen for the alarm again. NOTE: If alarm does not sound for about 1/2 second every six seconds or if test pattern is not visible on the display, turn the MODE switch to OFF, replace battery. If alarm or display does not activate after second battery, turn-in to organizational maintenance. c. Install the antenna. NOTES: Check to ensure the antenna adapter and portable monitoring set antenna jack mate securely without binding. If antenna or antenna connector is damaged or		
defective, notify organizational maintenance.		
Perform pre-mission test. a. Turn the portable monitoring set MODE switch to OFF. b. Pragram a consert to channel 200.		
 b. Program a sensor to channel 300. c. Turn the code programmer off, disconnect the code programmer cable from the sensor, and connect all sensor components. 		
 d. Set the channel select switch on the portable monitoring set to channel 300 and turn the MODE switch to ON. 		
 e. Turn the sensor MODE switch to ON. f. Stimulate the transducer and observe the portable monitoring set display. g. Verify the correct display (identification code) on the portable monitoring 		
set. h. Turn the sensor MODE switch to OFF and disconnect the transducer.		
 i. Connect the code programmer cable to the sensor. j. Turn the code programmer ON and reprogram the sensor to channel 002 using the same identification code from step 2b. 		
k. Disconnect the code programmer cable from the sensor.l. Connect the transducer to the sensor.		
m. Set the channel select switches on the portable monitoring set to channel 002.n. Turn the sensor MODE switch to ON.		

TASK STEPS AND PERFORMANCE MEASURES	GO	NO-GO
o. Stimulate the transducer and observe the portable monitoring set display.		
 verify the correct display (identification code) on the portable monitoring set. 		
 q. Turn the sensor MODE switch to OFF and disconnect the transducer. 		
r. Connect the code programmer cable to the sensor.		
s. Turn the code programmer ON and reprogram the sensor to channel 598 using the same identification code from step 2b.		
t. Disconnect the code programmer cable from the sensor.		
u. Connect the transducer to the sensor.		
v. Set the channel select switches on the portable monitoring set to channel 598.		
w. Turn the sensor MODE switch to ON.		
x. Stimulate the transducer and observe the portable monitoring set display.		
y. Verify the correct display (identification code) on the portable monitoring set.		
z. Turn the sensor MODE switch to OFF.		
aa. Turn portable monitoring set MODE switch to OFF.		
NOTE: If all the above checks were completed, the portable monitoring set is		
operational and can be used to check sensors and repeaters during the time of		
implant for missions.		
ab. Continue to program and check all other required equipment for the		
mission.		

TASK PERFORMANCE / EVALUATION SUMMARY BLOCK							
						TOTAL	
TOTAL TASK STEPS EVALUATED							
TOTAL TASK STEPS "GO"							
TRAINING STATUS "GO"/"NO-GO"							

[&]quot;*" indicates a leader task step.

Task Number	Task Title	References
091-CLT-4029(SL2)	Supervise Preventive Maintenance Checks and Services (PMCS)	STP 21-24-SMCT
101-92Y-0006(SL2)	Inspect equipment for accountability, cleanliness, and serviceability	STP 21-24-SMCT
850-001-2000(SL2)	Employ Accident Prevention Measures and Risk Mgt Process	STP 21-24-SMCT
850-001-3001(SL3)	Control Mission Safety Hazard	STP 21-24-SMCT

SUPPORTING COLLECTIVE TASKS: NONE

OPFOR TASKS AND STANDARDS

TASK: Disrupt Enemy Movement and Operations Using Tactical Nuclear Weapons (34-OPFOR-1002)

CONDITION: Orders have been received to use tactical nuclear weapons in the enemy's rear. Key locations have been identified.

STANDARD: Tactical nuclear missiles were delivered on target. Movement of equipment and supplies was disrupted or delayed to forward areas. Enemy equipment and supplies were destroyed. A high rate of nuclear casualties was inflicted among enemy troops.

TASK: Conduct Air Attacks (34-OPFOR-1006)

CONDITION: OPFOR elements in the rear area have forwarded the coordinates of enemy facilities/elements. OPFOR aircraft have been dispatched to attack enemy installations or convoys.

STANDARD: Support sites, command and control facilities, and/or convoys were located. Attack runs on designated targets were conducted. Enemy equipment, supplies, and vehicles were destroyed and enemy personnel were killed.

TASK: Conduct Aerial Reconnaissance (34-OPFOR-1007)

CONDITION: OPFOR HQ requires intelligence on the location and identification of enemy elements. Aircraft is dispatched to take photographs and conduct a visual inspection of enemy area.

STANDARD: Located and photographed enemy positions in assigned sectors, to include: support and storage bases and command and control facilities. Visual checks were conducted when possible. The enemy was not engaged. Priority Intelligence Requests and other Information Requirements were reported to OPFOR HQ.

TASK: Conduct Hasty Ambush (34-OPFOR-1003)

CONDITION: OPFOR element is moving in a concealed area when an enemy element is reported moving along an adjacent route.

STANDARD: The ambush site was prepared before the arrival of enemy element. The enemy force was surprised and casualties were inflicted within the designated kill zone. Delayed enemy march element from reaching its specified destination. Withdrew, on order, within two minutes of ambush initiation. Reported results of mission to headquarters.

TASK: Conduct Raid (34-OPFOR-1009)

CONDITION: OPFOR element has occupied an objective rally point and has orders to conduct a raid on a rear area base.

ELEMENT: GSR SQUAD (3 TEAMS)

TASK: Operate Code Programmer, C-10434/GSQ (34-4-0013)

(<u>REMBASS</u>) (STP 34-96R14-SM-TG) (TM 11-6350-288-12)

ITERATION: 1 2 3 4 5 M (Circle)

COMMANDER/LEADER ASSESSMENT: T P U (Circle)

CONDITIONS: The remotely monitored battlefield sensor system team is preparing to conduct a ground surveillance mission that requires multiple sensor strings. Some iterations of this task should be performed in MOPP4.

TASK STANDARDS: Programmed the sensors and repeaters in accordance with the supported unit commander or S2 mission plan.

TASK STEPS AND PERFORMANCE MEASURES	GO	NO-GO
 Prepare the sensors in accordance with the mission plan, using the code programmer. a. Determine type of sensor to be programmed (infrared passive, magnetic, seismic acoustic, or repeater). b. Set the sensor MODE switch to OFF. c. Set the code programmer switch to OFF. d. Connect cable W1 to sensor (infrared passive, magnetic, seismic acoustic, or repeater) jack J1 and to code programmer jack J1. 		
 Program the sensor. a. Turn the code programmer switch to ON and BIT GO will appear. b. Push FUNC key and CHK DSP will appear. c. Push ENT key and verify the display as illustrated in the technical manual. d. Push FUNC key and BTY COND will appear. NOTE: Battery conditioning should be performed on only NEW or LOW batteries. e. Push FUNC key until the type of equipment being programmed appears. f. Push ENT for the desired type of equipment (sensors or repeater). g. Depress ENT key, XMTR appears. NOTE: The following frequencies are not used for transmitting or receiving in the remotely monitored battlefield sensor system: 208, 211, 267, 342, 354, 354; an operator error (OP ERR) message will appear if these codes are entered.		

TASK STEPS AND PERFORMANCE MEASURES	GO	NO-GO
NOTE: Ensure when placing the sensor or repeater in ARM mode, the equipment is		
in the desired location, due to the anti-tamper mechanism.		
 Depress ENT once the desired mode appears. LOAD? will appear. 		
p. Depress LOAD key, LD GO should appear.		
NOTE: If LD NO-GO appears, repeat programming procedures. If LD NO-GO		
appears again, replace the battery. If LD NO-GO reappears after replacing the		
battery, notify organizational maintenance.		

TASK PERFORMANCE / EVALUATION SUMMARY BLOCK							
ITERATION	1	2	3	4	5	M	TOTAL
TOTAL TASK STEPS EVALUATED							
TOTAL TASK STEPS "GO"							
TRAINING STATUS "GO"/"NO-GO"							

[&]quot;*" indicates a leader task step.

Task Number	Task Title	References
091-CLT-4029(SL2)	Supervise Preventive Maintenance Checks and Services (PMCS)	STP 21-24-SMCT
101-92Y-0006(SL2)	Inspect equipment for accountability, cleanliness, and serviceability	STP 21-24-SMCT
850-001-2000(SL2)	Employ Accident Prevention Measures and Risk Mgt Process	STP 21-24-SMCT
850-001-3001(SL3)	Control Mission Safety Hazard	STP 21-24-SMCT

SUPPORTING COLLECTIVE TASKS: NONE

OPFOR TASKS AND STANDARDS

TASK: Disrupt Enemy Movement and Operations Using Tactical Nuclear Weapons (34-OPFOR-1002)

CONDITION: Orders have been received to use tactical nuclear weapons in the enemy's rear. Key locations have been identified.

STANDARD: Tactical nuclear missiles were delivered on target. Movement of equipment and supplies was disrupted or delayed to forward areas. Enemy equipment and supplies were destroyed. A high rate of nuclear casualties was inflicted among enemy troops.

TASK: Conduct Air Attacks (34-OPFOR-1006)

CONDITION: OPFOR elements in the rear area have forwarded the coordinates of enemy facilities/elements. OPFOR aircraft have been dispatched to attack enemy installations or convoys.

STANDARD: Support sites, command and control facilities, and/or convoys were located. Attack runs on designated targets were conducted. Enemy equipment, supplies, and vehicles were destroyed and enemy personnel were killed.

TASK: Conduct Aerial Reconnaissance (34-OPFOR-1007)

CONDITION: OPFOR HQ requires intelligence on the location and identification of enemy elements. Aircraft is dispatched to take photographs and conduct a visual inspection of enemy area.

STANDARD: Located and photographed enemy positions in assigned sectors, to include: support and storage bases and command and control facilities. Visual checks were conducted when possible. The enemy was not engaged. Priority Intelligence Requests and other Information Requirements were reported to OPFOR HQ.

TASK: Conduct Raid (34-OPFOR-1009)

CONDITION: OPFOR element has occupied an objective rally point and has orders to conduct a raid on a rear area base.

ELEMENT: GSR SQUAD (3 TEAMS)

TASK: Recover the Sensors (Remotely Monitored Battlefield Sensor System (REMBASS)) (34-4-0014)

(REMBASS)

ITERATION: 1 2 3 4 5 M (Circle)

COMMANDER/LEADER ASSESSMENT: T P U (Circle)

CONDITIONS: The remotely monitored battlefield sensor system team has been informed by the brigade S2 that anti-intrusion sensors are no longer needed for surveillance and must be recovered for subsequent missions. Some iterations of this task should be performed in MOPP4.

TASK STANDARDS: Recovered and disarmed the anti-intrusion sensors. Recorded and reported deficiencies. Ensured the equipment is combat ready.

TASK STEPS AND PERFORMANCE MEASURES	GO	NO-GO
 Recover the anti-intrusion sensors. a. Refer to the sketch map for the location of the anti-intrusion sensors. b. Use a military map to navigate to the location of the anti-intrusion sensors. c. Recover the anti-intrusion sensors by digging them up or removing the camouflage. d. Turn the anti-intrusion sensors MODE switch to OFF. e. Disconnect the antenna cable from the anti-intrusion sensors. f. Fold the anti-intrusion sensors antenna and stow. g. Coil all cables and stow. h. Remove the batteries and stow. i. Replace the protective caps. j. Return to the supported unit with all equipment. 		
 2. Perform operational maintenance on the equipment. a. Record all deficiencies on the specified department of the army form. b. Ensure all deficiencies are reported and repaired to ensure the equipment is combat ready for the next mission. 		

TASK PERFORMANCE / EVALUATION SUMMARY BLOCK							
ITERATION	1	2	3	4	5	M	TOTAL
TOTAL TASK STEPS EVALUATED							
TOTAL TASK STEPS "GO"							
TRAINING STATUS "GO"/"NO-GO"							

[&]quot;*" indicates a leader task step.

SUPPORTING INDIVIDUAL TASKS

Task Number	Task Title	References
071-329-1006(SL1)	Navigate from One Point on the Ground to	STP 21-1-SMCT
	Another Point While Dismounted	
071-329-1019(SL2)	Use a Map Overlay	STP 21-24-SMCT
071-329-1030(SL1)	Navigate from One Point on the Ground to	STP 21-1-SMCT
, ,	Another Point While Mounted	

Task Number	Task Title	References
091-CLT-4029(SL2)	Supervise Preventive Maintenance Checks and Services (PMCS)	STP 21-24-SMCT
101-92Y-0006(SL2)	Inspect equipment for accountability, cleanliness, and serviceability	STP 21-24-SMCT
850-001-2000(SL2)	Employ Accident Prevention Measures and Risk Mgt Process	STP 21-24-SMCT
850-001-3001(SL3)	Control Mission Safety Hazard	STP 21-24-SMCT

SUPPORTING COLLECTIVE TASKS: NONE

OPFOR TASKS AND STANDARDS

TASK: Disrupt Enemy Movement and Operations Using Tactical Nuclear Weapons (34-OPFOR-1002)

CONDITION: Orders have been received to use tactical nuclear weapons in the enemy's rear. Key locations have been identified.

STANDARD: Tactical nuclear missiles were delivered on target. Movement of equipment and supplies was disrupted or delayed to forward areas. Enemy equipment and supplies were destroyed. A high rate of nuclear casualties was inflicted among enemy troops.

TASK: Conduct Air Attacks (34-OPFOR-1006)

CONDITION: OPFOR elements in the rear area have forwarded the coordinates of enemy facilities/elements. OPFOR aircraft have been dispatched to attack enemy installations or convoys.

STANDARD: Support sites, command and control facilities, and/or convoys were located. Attack runs on designated targets were conducted. Enemy equipment, supplies, and vehicles were destroyed and enemy personnel were killed.

TASK: Conduct Aerial Reconnaissance (34-OPFOR-1007)

CONDITION: OPFOR HQ requires intelligence on the location and identification of enemy elements. Aircraft is dispatched to take photographs and conduct a visual inspection of enemy area.

STANDARD: Located and photographed enemy positions in assigned sectors, to include: support and storage bases and command and control facilities. Visual checks were conducted when possible. The enemy was not engaged. Priority Intelligence Requests and other Information Requirements were reported to OPFOR HQ.

TASK: Conduct Hasty Ambush (34-OPFOR-1003)

CONDITION: OPFOR element is moving in a concealed area when an enemy element is reported moving along an adjacent route.

STANDARD: The ambush site was prepared before the arrival of enemy element. The enemy force was surprised and casualties were inflicted within the designated kill zone. Delayed enemy march element from reaching its specified destination. Withdrew, on order, within two minutes of ambush initiation. Reported results of mission to headquarters.

TASK: Conduct Deliberate Ambush (34-OPFOR-1004)

CONDITION: OPFOR element is operating along an enemy major supply route. Intelligence has reported an enemy convoy approaching the element. Headquarters has ordered complete destruction of the march element. The march element is approximately fifteen minutes from the ambush point. OPFOR element possesses automatic weapons, anti-armor weapons, and command detonated mines.

STANDARD: Prepared ambush site before arrival of enemy convoy. Surprised enemy forces. Forced enemy march element to halt in kill zone. Killed, wounded, or captured enemy personnel and destroyed all vehicles and equipment. Consolidated and withdrew from the area on order. Results of the mission were reported to headquarters.

TASK: Conduct Raid (34-OPFOR-1009)

CONDITION: OPFOR element has occupied an objective rally point and has orders to conduct a raid on a rear area base.

ELEMENT: GSR SQUAD (3 TEAMS)

TASK: Establish the Radar Site (GSR) (34-5-0003)

(FM 34-80)

ITERATION:12345M(Circle)COMMANDER/LEADER ASSESSMENT:TPU(Circle)

CONDITIONS: The ground surveillance radar team has arrived at the general radar site location designated by the supporting unit commander or S2. Some iterations of this task should be performed in MOPP4.

TASK STANDARDS: Prepared the site, enabling ground surveillance radar teams to conduct search with radar over the assigned sector according to the platoon operations order or fragmentary order.

TASK STEPS AND PERFORMANCE MEASURES	GO	NO-GO
 * 1. Conduct map reconnaissance of the area of operation. a. Locate the general site assigned by the supported unit. b. Locate all the target areas. c. Analyze the terrain to determine possible specific site employment. 		
 * 2. Select specific radar site. The team leader selects primary, alternate, and supplementary sites by conducting ground reconnaissance of the general location. Consider the following factors: a. Permit maximum coverage of the target areas. (line of sight to the target areas); b. Permit maximum absorption of radar beams outside of the target areas. (main and side lobes); c. Access to routes for lateral, forward, and rearward movement; d. Lines of communication (for wire or radio) to the supported unit; e. Availability of cover and concealment; f. Coordinate with adjacent units. 		
* 3. Select the specific site that will allow mission requirements to be met.		
4. Establish security and hasty fighting position.		
5. Select where the radar set will be and clear the vegetation from the field of scan.		
Select the remote position (only when control indicator is to be remoted from receiver/transmitter).		
 7. Install AN/PPS-5 or AN/PPS-15 radar set. a. Install the AN/PPS-5 radar set within 10 minutes or the AN/PPS-15 radar set within 5 minutes. b. Orient AN/PPS-5 radar set to within 10 mils or AN/PPS-15 to within 20 mils. 		
8. Perform operator and crew adjustments.		
 9. Complete radar site preparations. a. Prepare accurate surveillance cards and plotter. b. Prepare radar site overlay. c. Continue to improve field fortifications and camouflage. d. Coordinate security and defense plans with controlling and adjacent units. 		

TASK PERFORMANCE / EVALUATION SUMMARY BLOCK							
ITERATION	1	2	3	4	5	M	TOTAL
TOTAL TASK STEPS EVALUATED							
TOTAL TASK STEPS "GO"							
TRAINING STATUS "GO"/"NO-GO"							

[&]quot;*" indicates a leader task step.

Task Number	Task Title	References
052-191-1361(SL1)	CAMOUFLAGE YOURSELF AND YOUR	STP 21-1-SMCT
	INDIVIDUAL EQUIPMENT	
071-326-0513(SL1)	Select Temporary Fighting Positions	STP 21-1-SMCT
071-326-5775(SL4)	Coordinate with an Adjacent Platoon	STP 21-24-SMCT
071-332-5000(SL3)	Prepare an Operation Overlay	STP 21-24-SMCT
071-720-0015(SL3)	Conduct an Area Reconnaissance by a	STP 21-24-SMCT
	Platoon	

SUPPORTING COLLECTIVE TASKS: NONE

OPFOR TASKS AND STANDARDS

TASK: Conduct Air Attacks (34-OPFOR-1006)

CONDITION: OPFOR elements in the rear area have forwarded the coordinates of enemy facilities/elements. OPFOR aircraft have been dispatched to attack enemy installations or convoys.

STANDARD: Support sites, command and control facilities, and/or convoys were located. Attack runs on designated targets were conducted. Enemy equipment, supplies, and vehicles were destroyed and enemy personnel were killed.

TASK: Conduct Aerial Reconnaissance (34-OPFOR-1007)

CONDITION: OPFOR HQ requires intelligence on the location and identification of enemy elements. Aircraft is dispatched to take photographs and conduct a visual inspection of enemy area.

STANDARD: Located and photographed enemy positions in assigned sectors, to include: support and storage bases and command and control facilities. Visual checks were conducted when possible. The enemy was not engaged. Priority Intelligence Requests and other Information Requirements were reported to OPFOR HQ.

TASK: Disrupt Enemy Movement and Operations Using Tactical Nuclear Weapons (34-OPFOR-1002)

CONDITION: Orders have been received to use tactical nuclear weapons in the enemy's rear. Key locations have been identified.

STANDARD: Tactical nuclear missiles were delivered on target. Movement of equipment and supplies was disrupted or delayed to forward areas. Enemy equipment and supplies were destroyed. A high rate of nuclear casualties was inflicted among enemy troops.

TASK: Conduct Hasty Ambush (34-OPFOR-1003)

CONDITION: OPFOR element is moving in a concealed area when an enemy element is reported moving along an adjacent route.

STANDARD: The ambush site was prepared before the arrival of enemy element. The enemy force was surprised and casualties were inflicted within the designated kill zone. Delayed enemy march element from reaching its specified destination. Withdrew, on order, within two minutes of ambush initiation. Reported results of mission to headquarters.

TASK: Conduct Raid (34-OPFOR-1009)

CONDITION: OPFOR element has occupied an objective rally point and has orders to conduct a raid on a rear area base.

STANDARD: Enemy forces were surprised. Assaulted enemy support base and accomplished assigned tasks. Specified equipment and supplies were destroyed. Decisive engagement was avoided. All personnel were withdrawn from the area within the prescribed time. The collected intelligence data satisfied the Priority Intelligence Requirements.

TASK: Conduct Deliberate Ambush (34-OPFOR-1004)

CONDITION: OPFOR element is operating along an enemy major supply route. Intelligence has reported an enemy convoy approaching the element. Headquarters has ordered complete destruction of the march element. The march element is approximately fifteen minutes from the ambush point. OPFOR element possesses automatic weapons, anti-armor weapons, and command detonated mines.

STANDARD: Prepared ambush site before arrival of enemy convoy. Surprised enemy forces. Forced enemy march element to halt in kill zone. Killed, wounded, or captured enemy personnel and destroyed all vehicles and equipment. Consolidated and withdrew from the area on order. Results of the mission were reported to headquarters.

ELEMENT: GSR SQUAD (3 TEAMS)

TASK: Conduct Search with Radar (34-5-0004) (TM 11-5840-298-12) (FM 34-80)

ITERATION: 1 2 3 4 5 M (Circle)

COMMANDER/LEADER ASSESSMENT: T P U (Circle)

CONDITIONS: The radar squad is assigned a sector of scan that covers the assigned area of operations. Some iterations of this task should be performed in MOPP4.

TASK STANDARDS: Located and correctly identified targets.

TASK STEPS AND PERFORMANCE MEASURES	GO	NO-GO
 Search for enemy activity. a. Search for enemy activity on avenues of approach with terrestrial surveillance detecting 80 percent of targets and point monitoring detecting 90 percent of targets. b. Search possible enemy positions. c. Search assembly areas. 		
Observe point targets for enemy movement. a. Observe bridges. b. Observe road junctions. c. Observe defiles. d. Observe other likely targets.		
Scan final protective fire areas of preplanned barrage location to ensure timely firing.		
 4. Confirm targets developed by other surveillance means. a. Confirm targets from remotely monitored battlefield sensor system. b. Confirm operation post reported targets. c. Confirm targets from miscellaneous sources. 		
5. Extend surveillance capabilities of patrol by surveying distant points.		
6. Help in the control of units, especially night operations.a. Locate friendly units.b. Vector patrols.c. Warn units of enemy activity.		
7. Assist in daytime observations when applicable.a. Detect targets in haze or smoke.b. Detect targets masked by bright sun.		
 8. Increase the effectiveness of fire support by accurately locating targets. a. Determine the rate and direction of movement of a target. b. Plot original target location to within 100 meters. c. Plot new target location to within 100 meters. d. Plot direction of movement within 100 mils. 		
9. Survey target areas immediately after friendly fires are lifted. a. Detect any enemy activity. b. Determine effectiveness of fires.		

TASK PERFORMANCE / EVALUATION SUMMARY BLOCK							
ITERATION	1	2	3	4	5	M	TOTAL
TOTAL TASK STEPS EVALUATED							
TOTAL TASK STEPS "GO"							
TRAINING STATUS "GO"/"NO-GO"							

[&]quot;*" indicates a leader task step.

Task Number	Task Title	References
052-191-1361(SL1)	CAMOUFLAGE YOURSELF AND YOUR INDIVIDUAL EQUIPMENT	STP 21-1-SMCT
052-191-1362(SL1)	CAMOUFLAGE EQUIPMENT	STP 21-1-SMCT
071-326-3013(SL3)	CONDUCT A TACTICAL ROAD MARCH	STP 21-24-SMCT
071-326-5805(SL3)	Conduct a Route Reconnaissance Mission	STP 21-24-SMCT
071-329-1006(SL1)	Navigate from One Point on the Ground to Another Point While Dismounted	STP 21-1-SMCT
071-329-1030(SL1)	Navigate from One Point on the Ground to Another Point While Mounted	STP 21-1-SMCT
071-331-0815(SL1)	Practice Noise, Light, and Litter Discipline	STP 21-1-SMCT
071-710-0006(SL1)	Plan Use of Night Vision Devices	STP 21-1-SMCT
071-720-0015(SL3)	Conduct an Area Reconnaissance by a Platoon	STP 21-24-SMCT
181-101-4001(SL4)	Conduct a Search/Seizure	STP 21-24-SMCT
191-380-0109(SL4)	PLAN PATROL ACTIVITIES	STP 21-24-SMCT
301-371-1000(SL1)	REPORT INTELLIGENCE INFORMATION	STP 21-1-SMCT
850-001-2000(SL2)	Employ Accident Prevention Measures and Risk Mgt Process	STP 21-24-SMCT
850-001-3001(SL3)	Control Mission Safety Hazard	STP 21-24-SMCT
850-001-4001(SL4)	Integrate Risk Mgt Into Platoon	STP 21-24-SMCT

SUPPORTING COLLECTIVE TASKS: NONE

OPFOR TASKS AND STANDARDS

TASK: Conduct Electronic Warfare (34-OPFOR-1012)

CONDITION: OPFOR employs collection and direction finding assets (ground and air), to monitor and locate enemy forces.

STANDARD: The positions of enemy command, intelligence, and logistics units were located. The locations of the positions were forwarded to OPFOR headquarters. Jamming signals were used against enemy radio receivers. Enemy radio nets were monitored and all information of intelligence value was reported to OPFOR HQ.

TASK: Disrupt Enemy Movement and Operations Using Persistent and Non-Persistent Chemical Weapons (34-OPFOR-1001)

CONDITION: Conventional artillery weapons or aircraft are available to deliver chemical weapons. Routes and key bases in the rear area have been selected.

STANDARD: Chemical agents were delivered into targeted areas. The movement of enemy supplies and equipment to forward areas was delayed by disrupting command and control systems. Enemy movement was successfully channeled into predesignated ambush areas. Enemy supplies and equipment were contaminated. A high rate of casualties was inflicted on enemy forces.

TASK: Conduct Aerial Reconnaissance (34-OPFOR-1007)

CONDITION: OPFOR HQ requires intelligence on the location and identification of enemy elements. Aircraft is dispatched to take photographs and conduct a visual inspection of enemy area.

STANDARD: Located and photographed enemy positions in assigned sectors, to include: support and storage bases and command and control facilities. Visual checks were conducted when possible. The enemy was not engaged. Priority Intelligence Requests and other Information Requirements were reported to OPFOR HQ.

TASK: Disrupt Enemy Movement and Operations Using Tactical Nuclear Weapons (34-OPFOR-1002)

CONDITION: Orders have been received to use tactical nuclear weapons in the enemy's rear. Key locations have been identified.

STANDARD: Tactical nuclear missiles were delivered on target. Movement of equipment and supplies was disrupted or delayed to forward areas. Enemy equipment and supplies were destroyed. A high rate of nuclear casualties was inflicted among enemy troops.

TASK: Conduct Hasty Ambush (34-OPFOR-1003)

CONDITION: OPFOR element is moving in a concealed area when an enemy element is reported moving along an adjacent route.

STANDARD: The ambush site was prepared before the arrival of enemy element. The enemy force was surprised and casualties were inflicted within the designated kill zone. Delayed enemy march element from reaching its specified destination. Withdrew, on order, within two minutes of ambush initiation. Reported results of mission to headquarters.

ELEMENT: ANAL & CNTRL TM

TASK: Prepare the All Source Analysis System (ASAS) for Redeployment (34-4-0600)

 (FM 34-8)
 (FM 21-26)
 (FM 34-1)

 (FM 34-10)
 (FM 34-2)
 (FM 34-25)

 (FM 34-3)
 (FM 34-35)
 (FM 34-80)

ITERATION: 1 2 3 4 5 M (Circle)

COMMANDER/LEADER ASSESSMENT: T P U (Circle)

CONDITIONS: The division has received the corps operations order. In response, the plans to redeploy the all source analysis system, in conjunction with the remainder of the analysis and control element at the analysis and control element forward/TAC-1 or at the analysis and control team, must be generated. Some iterations of this task should be performed in MOPP4.

TASK STANDARDS: Completeness of planning, for the next tactical move, is rated on a percent of the planning factors in paragraphs 1 through 2g below. These elements comprise 100 percent of the all source analysis system-unique requirements considered. At least seventy (70) percent must have been considered in the first iteration and ninety (90) percent in any follow-on iteration. (Though a planned move of 20-60 km at 20 km per hour may have occurred, conduct of an actual road march was not required since it did not train any unique all source analysis system subtasks or procedures.)

TASK STEPS AND PERFORMANCE MEASURES	GO	NO-GO
 * 1. Plan All Source Analysis System (ASAS) set up in a projected site location. Note: This task applies to all ASAS teams in the analysis and control element found in divisions and armored cavalry regiments as well as in the analysis and control team of the Direct Support (DS) MI Companies. a. Identify projected location on map, considering mission, equipment, terrain, troops - time available and ASAS-unique communications connectivity requirements. b. Plan for operational continuity and recovery procedures for the loss of contact with current operations while ASAS relocates. 		
 * 2. Plan success of the move. (Consider the following in any plan.) a. Deferred maintenance and preventive maintenance. b. Availability of spares and repair parts. c. Inventory of ASAS System. d. Brief personnel on mission and details. e. Load plans vs. march order and emplacement order. f. Requirements for primary and alternate communications paths and associated crypto/keying material to support data exchanges. g. Priority of effort (e.g., power, shelter, communications, etc.). 		
3. Reconfigure ASAS for split-based operations/continuity of operations if applicable. a. Set ASAS tables via SysAd. b. Reconfigure local area network.		
 4. Conduct tear down procedures. a. Backup files and databases prior to redeployment. b. Disconnect ASAS power cords and communications cables. c. Conduct preventive maintenance checks and services on ASAS, uninterrupted power source, peripheral devices, and cables. 		

TASK STEPS AND PERFORMANCE MEASURES		NO-GO
d. Remove HDD from high capacity unit/Ultrahigh Capacity Unit.e. Inventory ASAS components.f. Pack ASAS line replaceable units and cables in transit cases.		

TASK PERFORMANCE / EVALUATION SUMMARY BLOCK						
ITERATION 1 2 3 4 5 M TOTAL					TOTAL	
TOTAL TASK STEPS EVALUATED						
TOTAL TASK STEPS "GO"						
TRAINING STATUS "GO"/"NO-GO"						

[&]quot;*" indicates a leader task step.

Task Number	Task Title	References
071-326-3013(SL3)	CONDUCT A TACTICAL ROAD MARCH	STP 21-24-SMCT
071-326-5502(SL2)	Issue a Fragmentary Order	STP 21-24-SMCT
071-326-5503(SL2)	Issue a Warning Order	STP 21-24-SMCT
071-329-1019(SL2)	Use a Map Overlay	STP 21-24-SMCT
071-329-1030(SL1)	Navigate from One Point on the Ground to Another Point While Mounted	STP 21-1-SMCT
091-CLT-4029(SL2)	Supervise Preventive Maintenance Checks and Services (PMCS)	STP 21-24-SMCT
101-92Y-0006(SL2)	Inspect equipment for accountability, cleanliness, and serviceability	STP 21-24-SMCT
301-371-1052(SL1)	PROTECT CLASSIFIED INFORMATION AND MATERIAL	STP 21-1-SMCT
850-001-2000(SL2)	Employ Accident Prevention Measures and Risk Mgt Process	STP 21-24-SMCT
850-001-3001(SL3)	Control Mission Safety Hazard	STP 21-24-SMCT

SUPPORTING COLLECTIVE TASKS: NONE

OPFOR TASKS AND STANDARDS

TASK: Disrupt Enemy Movement and Operations Using Tactical Nuclear Weapons (34-OPFOR-1002)

CONDITION: Orders have been received to use tactical nuclear weapons in the enemy's rear. Key locations have been identified.

STANDARD: Tactical nuclear missiles were delivered on target. Movement of equipment and supplies was disrupted or delayed to forward areas. Enemy equipment and supplies were destroyed. A high rate of nuclear casualties was inflicted among enemy troops.

TASK: Disrupt Enemy Movement and Operations Using Persistent and Non-Persistent Chemical Weapons (34-OPFOR-1001)

CONDITION: Conventional artillery weapons or aircraft are available to deliver chemical weapons. Routes and key bases in the rear area have been selected.

STANDARD: Chemical agents were delivered into targeted areas. The movement of enemy supplies and equipment to forward areas was delayed by disrupting command and control systems. Enemy movement was successfully channeled into predesignated ambush areas. Enemy supplies and equipment were contaminated. A high rate of casualties was inflicted on enemy forces.

TASK: Conduct Raid (34-OPFOR-1009)

CONDITION: OPFOR element has occupied an objective rally point and has orders to conduct a raid on a rear area base.

ELEMENT: ANAL & CNTRL TM

TASK: Establish an Operational All Source Analysis System (ASAS) After a Move (34-4-0601)

(FM 34-1) (FM 21-26) (FM 34-10) (FM 34-25) (FM 34-35) (FM 34-40-3)

(FM 34-8) (FM 34-80)

ITERATION: 1 2 3 4 5 M (Circle)

COMMANDER/LEADER ASSESSMENT: T P U (Circle)

CONDITIONS: The maneuver unit has received the corps operations order. The G2 main and tactical command post or analysis and control team have moved tactically to the vicinity of the new site, which has been established per the unit standing operating procedures. All source analysis system elements have completed the move safely and within given time limits. All deferred maintenance on automation and communications equipment has been completed. Some iterations of this task should be performed in MOPP4.

TASK STANDARDS: The all source analysis system was unloaded and set up in its operational configuration within four hours. Set up was considered complete when more than one user could sign-on to each local area network cluster and the compartmented all source analysis system message processing system was sufficiently operational to establish and test its minimum essential set of linkages, ensuring connectivity between remote work station and higher/adjacent/lower all source analysis system systems.

TASK STEPS AND PERFORMANCE MEASURES	GO	NO-GO
1. Configure the All Source Analysis System (ASAS) and become operational. Note: This task applies to ASAS personnel working in the G2 Tactical Operations Center (TOC) in a division, regimental S2 Section in an armored cavalry regiment, as well as those operating in the analysis and control team of a Direct Support MI Company. Elements within the G2 section may be configured differently and use different ASAS systems. Communication interfaces between the special compartmented information ASAS in the analysis and control element and the collateral remote workstation in the TOC(s) and the analysis and control team are provided by the communications control set. Both ASAS-RWS, Version 1 and Version 3 may be deployed and the operator should be aware not all these systems may be fully compatible nor possess the same tools. a. Identify the new site on the map and consider mission, equipment, terrain, and troops - time and ASAS-unique communications connectivity requirements. b. Plan for operational continuity and recovery procedures for the loss of contact with current operations when either the analysis and control element or analysis and control team and their supporting ASAS systems are required to move.		
 2. Establish the essential set of tactical communications. a. Analysis and control element to subordinate analysis and control teams. b. G2 to adjacent, higher, or subordinate TOCs and/or army battle command systems subsystems. c. TOC to the battlefield command vehicle. d. Analysis and control team to supported brigade remote work station/TOC local area network or subordinate battalion ASAS subsystems (if applicable). 		
3. Establish remainder of capabilities.		

TASK STEPS AND PERFORMANCE MEASURES	GO	NO-GO
 a. Establish remainder of communications links. b. Prioritize maintenance actions and perform preventive maintenance checks and services. 		

TASK PERFORMANCE / EVALUATION SUMMARY BLOCK						
ITERATION 1 2 3 4 5 M TOTAL					TOTAL	
TOTAL TASK STEPS EVALUATED						
TOTAL TASK STEPS "GO"						
TRAINING STATUS "GO"/"NO-GO"						

[&]quot;*" indicates a leader task step.

Task Number	Task Title	References
071-326-5502(SL2)	Issue a Fragmentary Order	STP 21-24-SMCT
071-326-5503(SL2)	Issue a Warning Order	STP 21-24-SMCT
071-329-1019(SL2)	Use a Map Overlay	STP 21-24-SMCT
071-329-1030(SL1)	Navigate from One Point on the Ground to Another Point While Mounted	STP 21-1-SMCT
091-CLT-4029(SL2)	Supervise Preventive Maintenance Checks and Services (PMCS)	STP 21-24-SMCT
101-92Y-0006(SL2)	Inspect equipment for accountability, cleanliness, and serviceability	STP 21-24-SMCT
113-637-2001(SL1)	Communicate via a Tactical Radio	STP 21-1-SMCT
301-371-1000(SL1)	REPORT INTELLIGENCE INFORMATION	STP 21-1-SMCT
850-001-2000(SL2)	Employ Accident Prevention Measures and Risk Mgt Process	STP 21-24-SMCT
850-001-3001(SL3)	Control Mission Safety Hazard	STP 21-24-SMCT

SUPPORTING COLLECTIVE TASKS

Task Number	Task Title	References
34-4-0600	Prepare the All Source Analysis System (ASAS) for Redeployment	ARTEP 34-113-11-MTP
	. ,	ARTEP 34-114-30-MTP
		ARTEP 34-144-30-MTP
		ARTEP 34-353-30-MTP
		ARTEP 34-355-MTP
		ARTEP 34-357-30-MTP
		ARTEP 34-387-30-MTP
		ARTEP 34-388-30-MTP
		ARTEP 34-393-30-MTP
		ARTEP 34-396-30-MTP
		ARTEP 34-407-30-MTP
34-4-0603	Prepare the All Source Analysis System Remote Workstation (ASAS-RWS) for Redeployment	ARTEP 34-143-30-MTP
	Redeployment	ARTEP 34-143-31-MTP
		ARTEP 34-397-30-MTP
		ARTEP 34-397-32-MTP

OPFOR TASKS AND STANDARDS

TASK: Disrupt Enemy Movement and Operations Using Tactical Nuclear Weapons (34-OPFOR-1002)

CONDITION: Orders have been received to use tactical nuclear weapons in the enemy's rear. Key locations have been identified.

STANDARD: Tactical nuclear missiles were delivered on target. Movement of equipment and supplies was disrupted or delayed to forward areas. Enemy equipment and supplies were destroyed. A high rate of nuclear casualties was inflicted among enemy troops.

TASK: Disrupt Enemy Movement and Operations Using Persistent and Non-Persistent Chemical Weapons (34-OPFOR-1001)

CONDITION: Conventional artillery weapons or aircraft are available to deliver chemical weapons. Routes and key bases in the rear area have been selected.

STANDARD: Chemical agents were delivered into targeted areas. The movement of enemy supplies and equipment to forward areas was delayed by disrupting command and control systems. Enemy movement was successfully channeled into predesignated ambush areas. Enemy supplies and equipment were contaminated. A high rate of casualties was inflicted on enemy forces.

TASK: Conduct Raid (34-OPFOR-1009)

CONDITION: OPFOR element has occupied an objective rally point and has orders to conduct a raid on a rear area base.

ELEMENT: ANAL & CNTRL TM

TASK: Conduct All Source Analysis System (ASAS) Operations (34-4-0602)

(FM 34-130)	(FM 3-0)	(FM 19-30)
(FM 21-26)	(FM 34-1)	(FM 34-10)
(FM 34-2)	(FM 34-25)	(FM 34-3)
(FM 34-35)	(FM 34-40-3)	(FM 34-54)
(FM 34-8)	(FM 34-80)	

ITERATION: 1 2 3 4 5 M (Circle)

COMMANDER/LEADER ASSESSMENT: T P U (Circle)

CONDITIONS: The all source analysis system (single source, all source, and remote work station variants), and its associated communications network is employed and operational in a tactically survivable secure setting. all source analysis system is part of the multi-echelon system of systems used by both higher and subordinate elements. Some iterations of this task should be performed in MOPP4.

TASK STANDARDS: Identified high value targets and high payoff targets and provided lists within required suspense times (see unit tactical standing operating procedures). Generated a report to satisfy each priority intelligence requirements within unit standing operating procedures suspense after event recognition. Reported the enemy disposition, to the greatest degree possible, in an enemy situation report at the end of each 12-hour period.

TASK STEPS AND PERFORMANCE MEASURES	GO	NO-GO
Provide command and control of the G2 tactical operations center or Analysis		
and Control Team (ACT) operations.		
Note: This task will apply to All Source Analysis System (ASAS) teams located in the		
divisional and regimental tactical operations centers or brigade ACTs.		
a. Synchronization.		
(1) Facilitate intra-G2 tactical operations center/ACT communications.		
(2) Set G2 tactical operations center/ACT mission priorities based on the		
commander's guidance.		
(3) Obtain/recommend/synchronize with maneuver priority intelligence		
requirements.		
(4) Estimate time/standards (reports, databases, etc.).		
(5) Ensure communications are established and maintained.		
(6) Review intelligence products for accuracy and timeliness.		
b. Maintain awareness of friendly situation.		
(1) Obtain/maintain/disseminate friendly graphics.		
(2) Communicate intent and impact to the G2/S2.		
(3) Obtain/disseminate the front line trace.		
c. Establish and maintain communications.		
(1) Operate in accordance with the organic standing operating		
procedures. (2) Provide communications/frequency deconfliction and Internet protocol.		
(3) Provide intelligence and electronic warfare communications.		
(4) Track communications status (conduct loop-back testing to determine		
the location of communications failures).		
(5) Work alternate channels as required.		
(6) Run/maintain communications terminals.		
(7) Plan, monitor, and maintain set of "R" routers.		
(8) Work formats (training input).		

TASK STEPS AND PERFORMANCE MEASURES	GO	NO-GO
(9) Track accomplishment of each message (dissemination).	GO	110-00
(10) Prioritize for establishing/degrading operations circuits.		
d. Validate Analysis and Control Element (ACE) requirements.		
(1) Validate non-standing operating procedure requirements.		
(2) Prioritize.		
(3) Track completion of tasks.		
e. Sustainment.		
(1) Maintain priorities.		
(2) Maintain soldier fill priorities.		
(3) Maintain maintenance status.		
(4) Maintain training status (M1/Operator Skills).		
(5) Maintain internal ACE/ACT logistics (Class I, III, V, etc.).		
(6) Coordinate with supported elements for support.		
f. Operations support.		
(1) Maintain security.		
(2) Maintain safety.(3) Provide system configuration.		
(3) Provide system configuration. (4) Provide manning/position priorities.		
(5) Provide command and control of set up/tear down.		
(6) Coordinate with the special security officer for tactical sensitive		
compartmented information facility requirements as needed.		
(7) Establish deployment planning priorities IAW the time-phased force		
and deployment list.		
(8) Provide ACE/supporting military intelligence unit coordination with		
other brigade staff.		
(9) Set message release authority priorities.		
2. Conduct intelligence preparation of the battlefield and provide products to the		
staff and subordinate commands.		
a. Analyze the mission to establish initial database requirements in terms of		
enemy, geographical, and climatological information needs.		
 b. Coordinate with ACE for initial collection requirements to fill database gaps. 		
c. Determine area of interest and area of operations in coordination with the		
G2/S2 & G3/S3 plans.		
(1) Area of operations based on mission, equipment, terrain, troops-time		
and civilian considerations and forward line of troops.		
(2) Area of interest based on mission, equipment, terrain, troops-time and		
civilian considerations and commander's concept of operations.		
(3) Analyze current/future requirements.(4) Area of operations or contingency.		
(4) Area of operations of contingency. (5) Analyze to define/recommend area of interest.		
d. Refine priority intelligence requirements and information requests as		
needed		
e. Describe the battlefield's effects.		
(1) Coordinate with weather/terrain teams.		
(2) Develop terrain sub-factor overlays, combined obstacle overlays, and		
mobility analysis in coordination with the engineer terrain team via the		
digital topographic support system when available.		
(a) Develop the terrain database.		
(b) Analyze the terrain factor overlays.		
(c) Develop the modified combined obstacle overlay (some units may		
use modified combined obstacle overlays developed by the		
engineer terrain team).		
(d) Identify avenues of approach. (e) Analyze avenues of approach.		
(e) Analyze avenues of approach.	I	I

TASK STEPS AND PERFORMANCE MEASURES	GO	NO-GO
 (f) Develop avenues of approach overlays. (3) Analyze weather factors and develop weather overlays in coordination with the Air Force weather team via the integrated meteorological system when available. (a) Develop weather factor analysis. (b) Develop weather critical values. (c) Develop the weather database. (d) Develop weather factor overlays. (e) Determine the impact of weather on terrain operations. (5) Perform the intelligence preparation of the battlefield process using the products issued by the terrain team which include identified avenues of approach, mobility corridors, target areas of interest, named areas of interest, battle positions, and others. (6) Determine other characteristics of the battlefield that could effect operations through the identification of: (a) Demographic, political, and socioeconomic factors; (b) Infrastructures (transportation, telecommunications, etc.). f. Evaluate the threat. (1) Review existing doctrine and order of battle. (2) Produce doctrinal templates. (3) Identify unknowns. (4) Request information from higher level to satisfy unknowns. (5) Input to high value targets and high payoff targets. g. Determine threat courses of action. (1) Determine threat courses of action to blue operations. (2) Input to the intelligence and electronic warfare synchronization matrix. (3) Include all enemy battlefield operating systems. (4) Develop multi-source indicators (current/future). h. Reporting. (1) Pass to the S2 Section for dissemination. (2) Pass to analysis. 		
 Perform analysis (ASAS). Identify gaps/requirements. Identify key priority intelligence requirements/high payoff targets resolutions. (a) Priority intelligence requirements resolution should include the specific requirement and latest time information is of value. (b) High payoff targets resolution should be tied to the target selection standards and attack guidance matrix. (2) Notify the ACE/ACT chief (develop specifics). (3) Perform manual correlation. (4) Build event alarms to include both single source and multi-source alarms. (5) Respond to priority intelligence requirements and requests for information. (6) Identify unit, activity, and equipment. (7) Provide data for force protection to include the integration of HUMINT sources. (8) Provide predictive intelligence based on current situation. (9) Provide longer-term battle damage assessment that indicates remaining threat capabilities and current or emerging threat vulnerabilities. (10) Provide reportable information to the G2/S2 and fire support officer. 		

TASK STEPS AND PERFORMANCE MEASURES	GO	NO-GO
(11) Build databases. Assist ACT in deconflicting ACE/ACT database		
holdings.		
b. Situation development.		
(1) Template/develop enemy courses of action.		
(2) Maintain the situation map.		
(3) Maintain adjacent and higher friendly operations.		
(4) Produce indicators/event templates.		
(a) Include predicted threat decision points.		
(b) Include all threat actions relative to friendly decision points,		
priority intelligence requirements and high payoff targets. (5) Participate in war gaming/planning.		
(6) Maintain enemy courses of action.		
(a) Maintain current enemy courses of action.		
(b) Develop possible future enemy courses of action .		
c. Perform database management.		
(1) Load initial database information.		
(2) Define the area of operations.		
(3) Set alarms/queries.		
(4) Update/edit/purge (as required).		
d. Provide intelligence support to force protection.		
(1) Provide threat collection capabilities in intelligence preparation of the		
battlefield (current/future).		
(2) Identify friendly weaknesses and vulnerabilities.		
(3) Recommend counter-reconnaissance, intelligence, surveillance, target		
acquisition actions.		
(a) Counter-reconnaissance, intelligence, surveillance, target		
acquisition actions plan must be based upon threat signatures		
and friendly capabilities.		
(b) Identify requirements requiring external or higher assistance.(c) Determine the impact of failure to counter threat capabilities.		
(4) Provide intelligence support to electronic attack and electronic		
protection.		
e. Reporting.		
(1) Respond to requests for information.		
(2) Provide input to high value targets and high payoff targets.		
(3) Provide input to battle damage assessment.		
(4) Provide situation report to subordinate/higher.		
(5) Provide tactical warnings.		
(6) Execute message release authority as required/authorized.		
(7) Base reporting on prioritized requirements.		
Provide support to collection management (The mission management and asset		
management (technical control) portions of collection management will be		
performed by the echelon ACE).		
a. Develop, coordinate, and recommend priority intelligence		
requirements/information requirements in consonance with the commander		
and G3 in support of preparation of the collection plan.		
b. Perform the requirements management portion of the collection		
management process with the S2 Section.		
(1) Participate in war games.		
(2) Disseminate information requirements.		
(3) Assist collection manager in processing requirements from		
higher/adjacent/subordinate units. Include validation, also implies		
structured query language/query development.		

TASK STEPS AND PERFORMANCE MEASURES	GO	NO-GO
 (4) Receive, modify, and coordinate/exchange the intelligence and electronic warfare collection plan developed by the ACE collection management section. This includes the capability to coordinate collection requirements with other staff elements and update as appropriate. c. Support to mission management. (1) Forward unit capabilities status, to include maneuver units, non-military intelligence collection systems, etc. to collection manager. (2) Assist in developing the intelligence synchronization matrix and friendly scheme of maneuver. Receive, update, and coordinate/exchange an automated intelligence and electronic warfare synchronization matrix developed by the ACE collection management section. This includes the capability to coordinate/merge the intelligence and electronic warfare battlefield forward area collection activities with the maneuver battlefield forward area concept of operations. (3) Forward subordinate priority intelligence requirements to collection manager. 		
5. Provide support to targeting. Receive, store, create, edit, and exchange the following targeting information/products to perform its overall target development/coordination functions: a. Protected target list; b. Taboo, restricted, and guarded frequency Lists; c. High value targets/high payoff targets lists; d. Target selection standards; e. Attack guidance matrix; f. Target spread sheets; g. Target sheets; h. Fire support, electronic warfare, information operations, and intelligence annexes of the operations order.		
 6. Dissemination. a. Identify/track required reports. (1) Outgoing: log acknowledgments/non-acknowledgments. (2) Identify primary, secondary, and tertiary communications for each type of product (standard). (3) Monitor status of collateral-level intelligence related communications. (4) Build data authentication groups, address indicator groups, plain language address databases, routers, and message profiles. (Communications address groups) b. Quality control/format. (1) Check classification and structure of each message. (2) Input training shortcomings. c. Maintain incoming/outgoing message journal. d. Identify and track internal/external distribution/routing. (1) Set tables. (2) Track distribution/routing. e. Execute message release authority. (1) Coordinate with ACE main. (2) Execute release priorities. f. Identify and track nonstandard distribution. 		
 Execute interface between ASAS-RWS-ACE, ASAS-RWS/army battle command system and other ASAS-RWS terminals. 		

TASK STEPS AND PERFORMANCE MEASURES	GO	NO-GO
a. Conduct external database coordination with ASAS-RWS and the ACE all		
source element.		
(1) Identify external user requirements.		
(2) Establish external database coordination criteria.		
(3) Perform manual Message release authority operations.		
b. Perform ASAS army battle command system automated message function.		
c. Generate and respond to requests for information as needed.		

TASK PERFORMANCE / EVALUATION SUMMARY BLOCK							
ITERATION	1	2	3	4	5	М	TOTAL
TOTAL TASK STEPS EVALUATED							
TOTAL TASK STEPS "GO"							
TRAINING STATUS "GO"/"NO-GO"							

[&]quot;*" indicates a leader task step.

Task Number	Task Title	References
113-600-2001(SL1)	Communicate Via a Tactical Telephone	STP 21-1-SMCT
113-637-2001(SL1)	Communicate via a Tactical Radio	STP 21-1-SMCT
301-371-1000(SL1)	REPORT INTELLIGENCE INFORMATION	STP 21-1-SMCT
850-001-2000(SL2)	Employ Accident Prevention Measures and	STP 21-24-SMCT
	Risk Mgt Process	
850-001-3001(SL3)	Control Mission Safety Hazard	STP 21-24-SMCT

SUPPORTING COLLECTIVE TASKS

Task Number 34-4-0600	Task Title Prepare the All Source Analysis System (ASAS) for Redeployment	References ARTEP 34-113-11-MTP
	(10.10,101.1010)	ARTEP 34-114-30-MTP ARTEP 34-144-30-MTP
		ARTEP 34-353-30-MTP ARTEP 34-355-MTP
		ARTEP 34-357-30-MTP ARTEP 34-387-30-MTP
		ARTEP 34-388-30-MTP ARTEP 34-393-30-MTP
		ARTEP 34-396-30-MTP
34-4-0603	Prepare the All Source Analysis System Remote Workstation (ASAS-RWS) for Redeployment	ARTEP 34-407-30-MTP ARTEP 34-143-30-MTP
	. ,	ARTEP 34-143-31-MTP ARTEP 34-397-30-MTP ARTEP 34-397-32-MTP

OPFOR TASKS AND STANDARDS

TASK: Disrupt Enemy Movement and Operations Using Persistent and Non-Persistent Chemical Weapons (34-OPFOR-1001)

CONDITION: Conventional artillery weapons or aircraft are available to deliver chemical weapons. Routes and key bases in the rear area have been selected.

STANDARD: Chemical agents were delivered into targeted areas. The movement of enemy supplies and equipment to forward areas was delayed by disrupting command and control systems. Enemy movement was successfully channeled into predesignated ambush areas. Enemy supplies and equipment were contaminated. A high rate of casualties was inflicted on enemy forces.

TASK: Conduct Electronic Warfare (34-OPFOR-1012)

CONDITION: OPFOR employs collection and direction finding assets (ground and air), to monitor and locate enemy forces.

STANDARD: The positions of enemy command, intelligence, and logistics units were located. The locations of the positions were forwarded to OPFOR headquarters. Jamming signals were used against enemy radio receivers. Enemy radio nets were monitored and all information of intelligence value was reported to OPFOR HQ.

TASK: Disrupt Enemy Movement and Operations Using Tactical Nuclear Weapons (34-OPFOR-1002)

CONDITION: Orders have been received to use tactical nuclear weapons in the enemy's rear. Key locations have been identified.

STANDARD: Tactical nuclear missiles were delivered on target. Movement of equipment and supplies was disrupted or delayed to forward areas. Enemy equipment and supplies were destroyed. A high rate of nuclear casualties was inflicted among enemy troops.

TASK: Conduct Raid (34-OPFOR-1009)

CONDITION: OPFOR element has occupied an objective rally point and has orders to conduct a raid on a rear area base.

ELEMENTS: COMPANY HEADQUARTERS

ANAL & CNTRL TM

TASK: Produce Intelligence Products (BDE) (34-6-2004)

(<u>FM 34-3</u>) (FM 101-5) (FM 101-5-1) (FM 34-1) (FM 34-130) (FM 34-8)

(FM 34-80)

ITERATION: 1 2 3 4 5 M (Circle)

COMMANDER/LEADER ASSESSMENT: T P U (Circle)

CONDITIONS: Given the brigade is supported by division intelligence collection assets and an initial entry intelligence package (in either digital or hard copy format). The all source analysis system-remote workstation is loaded with current intelligence databases. Some iterations of this task should be performed in MOPP4.

TASK STANDARDS: The brigade S2/analysis and control team produced intelligence products that provided weather and terrain data, enemy order of battle, and enemy capabilities and vulnerabilities, that accurately portrayed potential enemy courses of action.

TASK STEPS AND PERFORMANCE MEASURES	GO	NO-GO
* 1. Record incoming information and intelligence. a. Maintain an intelligence journal per Tactical Standing Operating Procedures (TSOP). At a minimum it should reflect: (1) An accurate and concise statement of the message, report, or event; (2) A notation as to the sender or individual making the report; (3) The time of receipt or dispatch and method of transmission; (4) Action actually taken (not intended). Note: Databases will be maintained on the all source analysis system-remote workstation. It is recommended periodic printouts be made in the event of a system failure or power outage. The same should be done for all estimates, annexes, and summaries. b. Fuse existing database information with incoming intelligence. c. Update intelligence databases. d. Deconflict analysis and control team all source-collated database with inbound analysis and control element data. e. Use incoming reports to help identify gaps in intelligence coverage. f. Use the high payoff target list and priority intelligence requirements to identify combat information for immediate dissemination. g. Synthesize intelligence to confirm or deny possible enemy courses of action. h. Evaluate the current enemy situation. i. Develop an estimate of the current enemy situation and the most likely and dangerous enemy courses of action. j. Answer the brigade commander's priority intelligence requirements.		
 Provide timely intelligence support to targeting. Receive, store, create, edit, and exchange the following targeting information/products to perform overall target development/coordination functions: a. Protected target list; b. Taboo, restricted, and guarded frequency lists; c. High value target/high payoff target lists; d. Target criteria list; e. Attack guidance matrix; 		

f. Target spread sheets; g. Target sheets; h. Fire support, electronic warfare, and intelligence annexes of the OPORD. 3. Dynamically establish and terminate sensor-to-shooter links prior to expected high payoff target events. 4. Produce the intelligence annex to the brigade OPORD in accordance with FM 101-5 to include the following:
 h. Fire support, electronic warfare, and intelligence annexes of the OPORD. 3. Dynamically establish and terminate sensor-to-shooter links prior to expected high payoff target events. 4. Produce the intelligence annex to the brigade OPORD in accordance with FM 101-5 to include the following:
 3. Dynamically establish and terminate sensor-to-shooter links prior to expected high payoff target events. 4. Produce the intelligence annex to the brigade OPORD in accordance with FM 101-5 to include the following:
high payoff target events. 4. Produce the intelligence annex to the brigade OPORD in accordance with FM 101-5 to include the following:
Produce the intelligence annex to the brigade OPORD in accordance with FM 101-5 to include the following:
101-5 to include the following:
a Cummany of the anomy cityation
a. Summary of the enemy situation.
b. Intelligence acquisition tasks.
(1) Orders to attached and subordinate units.(2) Requests to higher and adjacent units.
c. Measures for handling personnel, documents, and material.
(1) Enemy prisoners of war, deserters, repatriates, inhabitants, and other
persons.
(2) Captured documents.
(3) Captured material and equipment.
d. Counterintelligence.
e. Miscellaneous instructions (if required). f. Documents or equipment required.
Note: This paragraph is covered largely by the brigade TSOP. Many special
operational instructions having counterintelligence aspects are listed in the OPORD or
in other annexes. Certain instructions and procedures on the conduct of special
personnel in the operation may require limited distribution on a need-to-know basis;
therefore, it may be necessary to prepare a special appendix for a limited and
specified number of addressees. g. Reports and distribution.
(1) Period to be covered by routine reports and distribution.
(2) Routine and special reports whose production differs from that of the
TSOP.
(3) Periodic or special conferences of intelligence officers.
(4) Distribution of special intelligence studies, such as defense overprints,
imagery intelligence reports and electronic order of battle overlays. (5) Special intelligence liaison, when indicated.
h. Process and disseminate the intelligence annex.
(1) Process input received from the tasked elements.
(2) Review input and make appropriate changes.
(3) Submit the intelligence annex to the S3 for incorporation into the
OPORD. (4) Ensure intelligence acquisition tasks to answer the commander's
priority intelligence requirements/information requirements are placed
in "tasks to units" in the base order.
5. Produce the Intelligence Summary (INTSUM), which is prepared to answer the
commander's priority intelligence requirements/information requirements. The
INTSUM will address the following areas:
Note: FM 34-2 and FM 34-8 have changed INTSUM production from time to event
driven. This may affect the brigade TSOP. Additionally, the graphic INTSUM may
replace the current hard copy INTSUM.
a. Issuing unit;
b. Time and date of issue;c. Summary of enemy activity for the period;
(1) Enemy ground activity.
(2) Trace of forward enemy elements.

TASK STEPS AND PERFORMANCE MEASURES	GO	NO-GO
(3) Potential targets for nuclear weapons.		
(4) Enemy nuclear, biological, and chemical activity.		
(5) Enemy air activity.		
(6) Other enemy activity (new tactics, counterintelligence, etc.).		
d. Enemy personnel and equipment losses;		
(1) Personnel killed in action.		
(2) Enemy prisoners of war.		
(3) Equipment destroyed or captured.		
e. New enemy obstacles or barriers;		
f. Enemy administrative activities;		
g. Identification of new enemy units, equipment, or personalities;		
h. Enemy movements;		
 i. Estimated number and type of enemy vehicles; 		
j. Current and projected weather and terrain conditions;		
k. Brief discussion of enemy capabilities and vulnerabilities;		
I. Conclusions.		
(1) Most likely enemy courses of action for selected future periods or		
events (i.e. 6, 12, 24 hours).		
(2) New effects of terrain, weather, or other factors on friendly operations.		
(3) Current and emerging enemy vulnerabilities.		

TASK PERFOR	MANCE	/ EVALU	ATION SU	JMMARY	BLOCK		
ITERATION	1	2	3	4	5	M	TOTAL
TOTAL TASK STEPS EVALUATED							
TOTAL TASK STEPS "GO"							
TRAINING STATUS "GO"/"NO-GO"							

[&]quot;*" indicates a leader task step.

Task Number	Task Title	References
01-9001.19-0002	Take Charge of a Company, Staff Section, or Equivalent Sized Organization	STP 21-II-MQS
		STP 21-I-MQS
01-9007.01-0130	Write to Persuade a Decision Maker to Choose a Course of Action	STP 21-II-MQS
		STP 21-I-MQS
01-9007.01-0250	Brief to Inform, Persuade, or Direct	STP 21-II-MQS
		STP 21-I-MQS
01-9017.02-0002	Conduct a Battle Analysis	STP 21-II-MQS
		STP 21-I-MQS
03-9001.10-0004	Apply the Ethical Decision-Making Process as a Commander or Staff Officer	STP 21-II-MQS
		STP 21-I-MQS
03-9001.12-0003	Communicate Effectively as a Commander or Staff Officer	STP 21-II-MQS
		STP 21-I-MQS
03-9001.13-0001	Solve Problems Using the Military Problem Solving Process	STP 21-II-MQS
		STP 21-I-MQS
04-9007.01-0220	Write to Inform or Direct	STP 21-II-MQS

Task Number Task Title References
STP 21-I-MQS

SUPPORTING COLLECTIVE TASKS: NONE

OPFOR TASKS AND STANDARDS

TASK: Disrupt Enemy Movement and Operations Using Tactical Nuclear Weapons (34-OPFOR-1002)

CONDITION: Orders have been received to use tactical nuclear weapons in the enemy's rear. Key locations have been identified.

STANDARD: Tactical nuclear missiles were delivered on target. Movement of equipment and supplies was disrupted or delayed to forward areas. Enemy equipment and supplies were destroyed. A high rate of nuclear casualties was inflicted among enemy troops.

TASK: Disrupt Enemy Movement and Operations Using Persistent and Non-Persistent Chemical Weapons (34-OPFOR-1001)

CONDITION: Conventional artillery weapons or aircraft are available to deliver chemical weapons. Routes and key bases in the rear area have been selected.

ELEMENT: ANAL & CNTRL TM

TASK: Conduct Intelligence Preparation of the Battlefield (IPB) (BDE) (34-6-2003) (FM 34-130) (FM 101-5) (FM 34-1) (FM 34-8) (FM 34-80)

ITERATION: 1 2 3 4 5 M (Circle)

COMMANDER/LEADER ASSESSMENT: T P U (Circle)

CONDITIONS: Given a deployed brigade S2/analysis and control team; incoming all source intelligence and information from higher, adjacent, and subordinate elements; enemy order of battle; knowledge of threat doctrine; commander's initial planning guidance; refined data from the division's terrain team and staff weather officer; a personal computer based tactical local area network and the all source analysis system-remote workstation. Some iterations of this task should be performed in MOPP4.

TASK STANDARDS: Conducted intelligence preparation of the battlefield that accurately defined the battlefield area, described the effects of weather and terrain on the battlefield, and evaluated the threat. Provided supporting templates and reports that assisted the staff in determining courses of action and mission planning.

TASK STEPS AND PERFORMANCE MEASURES	GO	NO-GO
* 1. Establish coordination with other staff elements in accordance with the unit tactical standing operating procedures.		
2. Define the battlefield area.		
 a. Coordinate with the division terrain team or attached engineer unit for engineer terrain analysis of the battlefield. 		
b. Identify the amount of detail required and feasibility in the time available.		
c. Identify the limits of the brigade's Area of Operations (AO) and battle space.d. Establish the limits of the brigade's Area of Interest (AI).		
e. Evaluate existing databases to identify gaps in intelligence.		
f. Collect the required intelligence.		
g. Identify significant characteristics of the AO and AI.		
3. Analyze and describe terrain and weather effects on friendly and enemy Courses		
of Action (COAs). Coordinate with the analysis and control element for initial collection requirements to fill database gaps.		
a. Conduct terrain analysis of the battlefield area and identify military aspects		
of the terrain.		
(1) Determine observation and fields of fire in the AO and AI.(2) Identify areas of cover and concealment.		
(3) Identify aleas of cover and conceannent.		
(4) Identify key terrain.		
(5) Identify and analyze enemy avenues of approach and mobility corridors in the AO and AI. (Attack/counterattack forces should be		
tailored to a specific unit type, i.e. heavy, light, airborne forces, etc.)		
NOTE: In some units, the assistant brigade engineer briefs terrain, while the S2		
focuses on the effects of terrain on the enemy.		
b. Determine the military aspects of weather on military operations.		
(1) Coordinate with the staff weather officer.(2) Evaluate the effects of visibility within the AO and AI.		
(3) Evaluate the effects of visibility within the AO and Ai.		
(4) Evaluate the effects of precipitation.		
(5) Evaluate the effects of cloud cover.		

TASK STEPS AND PERFORMANCE MEASURES	GO	NO-GO
 (6) Evaluate the effects of temperature and humidity. c. Determine other characteristics of the battlefield that could effect operations. This can be accomplished through identification of: (1) Demographic, political, and socioeconomic factors; (2) Infrastructures (transportation and telecommunications, etc.). 		
 Prepare a modified combined obstacle overlay (If not already prepared by the engineer terrain team). 		
 5. Create or update threat doctrine or patterns of operation to doctrinal templates. a. The analysis and control team describes threat tactics and options. b. The analysis and control team identifies those high value targets critical to the completion of the threat commander's mission. c. The analysis and control team identifies threat capabilities, vulnerabilities, COAs, supporting missions, and other actions that can influence friendly operations. d. Develop situation templates in accordance with FM 34-130 that graphically depict doctrinal threat dispositions given terrain constraints in the AO and AI should the threat adopt a particular COA. e. Develop event templates in accordance with FM 34-130, which depict where and when to collect information that will indicate which COA the threat has adopted. (1) Develop new named areas of interest at specific points, routes, or areas within the AO and AI that can match natural terrain features, arbitrary features such as time phase lines, or engagement areas. Also include collection targets that exist in the electromagnetic spectrum. (2) Develop an event matrix that provides details on the type of threat activity expected in each named area of interest, when the named area of interest is expected to be active, and its relationship to other battlefield events. 		
 Identify the threat's likely objectives and desired end state beginning with the threat command one level above and repeating the process through two levels below. Identify and analyzes the full set of COAs available to the threat in accordance with FM 34-130. Analyzes the feasibility of each threat COA in terms of time, space, resources, and the force ratios required to accomplish its objective(s). Identifies the uniqueness and suitability of each threat COA. Determines the acceptability of risk to threat forces for each COA. Determines whether the COAs are consistent with threat doctrine. Determines if the threat COA effectively supports the perceived objective and task/purpose of its higher echelons, two echelons up if possible (i.e., Will a regiment's COA support its division and army's objectives?). Develop each COA in the amount of detail time allows. Evaluate and prioritize each COA. Determine the most dangerous threat COA. Determine the most likely threat COA. 		
 Assist the battle staff in the production of the decision support template through the war-gaming process and other intelligence preparation of the battlefield products already developed. 		

TASK STEPS AND PERFORMANCE MEASURES	GO	NO-GO
Confirm or deny the existing estimate of the enemy's COA and update the estimate based on current intelligence, weather, and terrain data.		
Recommend changes to priority intelligence requests and high payoff targets based on the most current assessment of threat.		

TASK PERFORMANCE / EVALUATION SUMMARY BLOCK							
ITERATION	1	2	3	4	5	М	TOTAL
TOTAL TASK STEPS EVALUATED							
TOTAL TASK STEPS "GO"							
TRAINING STATUS "GO"/"NO-GO"							

[&]quot;*" indicates a leader task step.

Task Number	Task Title	References
01-9001.19-0002	Take Charge of a Company, Staff Section, or Equivalent Sized Organization	STP 21-II-MQS
		STP 21-I-MQS
01-9007.01-0130	Write to Persuade a Decision Maker to Choose a Course of Action	STP 21-II-MQS
		STP 21-I-MQS
01-9007.01-0250	Brief to Inform, Persuade, or Direct	STP 21-II-MQS
		STP 21-I-MQS
01-9017.02-0002	Conduct a Battle Analysis	STP 21-II-MQS
		STP 21-I-MQS
03-9001.10-0004	Apply the Ethical Decision-Making Process as a Commander or Staff Officer	STP 21-II-MQS
		STP 21-I-MQS
03-9001.12-0003	Communicate Effectively as a Commander or Staff Officer	STP 21-II-MQS
		STP 21-I-MQS
03-9001.13-0001	Solve Problems Using the Military Problem Solving Process	STP 21-II-MQS
		STP 21-I-MQS
071-332-5000(SL3)	Prepare an Operation Overlay	STP 21-24-SMCT
071-332-5021(SL3)	Prepare a Situation Map	STP 21-24-SMCT
301-371-1000(SL1)	REPORT INTELLIGENCE INFORMATION	STP 21-1-SMCT
301-371-1052(SL1)	PROTECT CLASSIFIED INFORMATION AND MATERIAL	STP 21-1-SMCT

SUPPORTING COLLECTIVE TASKS: NONE

OPFOR TASKS AND STANDARDS

TASK: Conduct Air Attacks (34-OPFOR-1006)

CONDITION: OPFOR elements in the rear area have forwarded the coordinates of enemy facilities/elements. OPFOR aircraft have been dispatched to attack enemy installations or convoys.

STANDARD: Support sites, command and control facilities, and/or convoys were located. Attack runs on designated targets were conducted. Enemy equipment, supplies, and vehicles were destroyed and enemy personnel were killed.

TASK: Conduct Aerial Reconnaissance (34-OPFOR-1007)

CONDITION: OPFOR HQ requires intelligence on the location and identification of enemy elements. Aircraft is dispatched to take photographs and conduct a visual inspection of enemy area.

STANDARD: Located and photographed enemy positions in assigned sectors, to include: support and storage bases and command and control facilities. Visual checks were conducted when possible. The enemy was not engaged. Priority Intelligence Requests and other Information Requirements were reported to OPFOR HQ.

TASK: Disrupt Enemy Movement and Operations Using Tactical Nuclear Weapons (34-OPFOR-1002)

CONDITION: Orders have been received to use tactical nuclear weapons in the enemy's rear. Key locations have been identified.

STANDARD: Tactical nuclear missiles were delivered on target. Movement of equipment and supplies was disrupted or delayed to forward areas. Enemy equipment and supplies were destroyed. A high rate of nuclear casualties was inflicted among enemy troops.

TASK: Disrupt Enemy Movement and Operations Using Persistent and Non-Persistent Chemical Weapons (34-OPFOR-1001)

CONDITION: Conventional artillery weapons or aircraft are available to deliver chemical weapons. Routes and key bases in the rear area have been selected.

ELEMENT: ANAL & CNTRL TM

TASK: Disseminate Combat Information and Intelligence (BDE) (34-6-2005)

(<u>FM 34-80</u>) (FM 101-5) (FM 34-1) (FM 34-3) (FM 34-8)

ITERATION: 1 2 3 4 5 M (Circle)

COMMANDER/LEADER ASSESSMENT: T P U (Circle)

CONDITIONS: Given the brigade's tactical standing operating procedures, completed intelligence products, an initial entry intelligence package from higher headquarters in digital or hard copy. Division or other intelligence gathering assets supporting the brigade. Some iterations of this task should be performed in MOPP4.

TASK STANDARDS: The S2/analysis and control team disseminated combat information and intelligence to the appropriate units and staff elements, in accordance with the tactical standing operating procedures that accurately portrayed weather, terrain, the enemy's current and probable future courses of action, capabilities, vulnerabilities, and order of battle. This was accomplished in time for commanders and staff to plan and mass forces at the proper time and place to successfully influence the battle.

TASK STEPS AND PERFORMANCE MEASURES	GO	NO-GO
Determine combat information and intelligence that requires dissemination. The focus is on priority intelligence requirements/information requirements.		
 2. Disseminate combat information to the appropriate addressees listed in the tactical standing operating procedures. a. Use the most expeditious means available to disseminate highly perishable combat information in spot report format immediately after receipt. Use all source analysis system-remote workstation message auto generate/auto fill as required. b. Ensure the commander, subordinate battalion, S3, and other key staff members in the tactical operations center receive combat information based on their needs. 		
 3. Disseminate intelligence to the appropriate addressees listed in the tactical standing operating procedures. a. Disseminate intelligence to the commander, subordinate battalions, S3, and other key staff elements. b. Disseminate intelligence to the G2 and other adjacent friendly units as required. 		
 Disseminate via frequency modulation/mobile subscriber equipment when necessary. 		
5. Confirm the combat information and intelligence passed has been received.		

TASK PERFORMANCE / EVALUATION SUMMARY BLOCK							
ITERATION	1	2	3	4	5	M	TOTAL
TOTAL TASK STEPS EVALUATED							
TOTAL TASK STEPS "GO"							
TRAINING STATUS "GO"/"NO-GO"							

[&]quot;*" indicates a leader task step.

Task Number	Task Title	References
01-9001.19-0002	Take Charge of a Company, Staff Section, or Equivalent Sized Organization	STP 21-II-MQS
	•	STP 21-I-MQS
01-9007.01-0250	Brief to Inform, Persuade, or Direct	STP 21-II-MQS
		STP 21-I-MQS
01-9017.02-0002	Conduct a Battle Analysis	STP 21-II-MQS
		STP 21-I-MQS
03-9001.10-0004	Apply the Ethical Decision-Making Process as a Commander or Staff Officer	STP 21-II-MQS
		STP 21-I-MQS
03-9001.12-0003	Communicate Effectively as a Commander or Staff Officer	STP 21-II-MQS
		STP 21-I-MQS
03-9001.13-0001	Solve Problems Using the Military Problem Solving Process	STP 21-II-MQS
	-	STP 21-I-MQS
04-9007.01-0220	Write to Inform or Direct	STP 21-II-MQS
		STP 21-I-MQS
113-637-2001(SL1)	Communicate via a Tactical Radio	STP 21-1-SMCT
301-336-3106	DISSEMINATE INTELLIGENCE REPORTS	STP 34-96B14-SM-TG STP 34-AS-01TA STP 34-IAS-01 STP 34-RWS-14-V6-SM

SUPPORTING COLLECTIVE TASKS: NONE

OPFOR TASKS AND STANDARDS

TASK: Conduct Electronic Warfare (34-OPFOR-1012)

CONDITION: OPFOR employs collection and direction finding assets (ground and air), to monitor and locate enemy forces.

STANDARD: The positions of enemy command, intelligence, and logistics units were located. The locations of the positions were forwarded to OPFOR headquarters. Jamming signals were used against enemy radio receivers. Enemy radio nets were monitored and all information of intelligence value was reported to OPFOR HQ.

TASK: Conduct Aerial Reconnaissance (34-OPFOR-1007)

CONDITION: OPFOR HQ requires intelligence on the location and identification of enemy elements. Aircraft is dispatched to take photographs and conduct a visual inspection of enemy area.

STANDARD: Located and photographed enemy positions in assigned sectors, to include: support and storage bases and command and control facilities. Visual checks were conducted when possible. The enemy was not engaged. Priority Intelligence Requests and other Information Requirements were reported to OPFOR HQ.

TASK: Disrupt Enemy Movement and Operations Using Tactical Nuclear Weapons (34-OPFOR-1002)

CONDITION: Orders have been received to use tactical nuclear weapons in the enemy's rear. Key locations have been identified.

STANDARD: Tactical nuclear missiles were delivered on target. Movement of equipment and supplies was disrupted or delayed to forward areas. Enemy equipment and supplies were destroyed. A high rate of nuclear casualties was inflicted among enemy troops.

TASK: Disrupt Enemy Movement and Operations Using Persistent and Non-Persistent Chemical Weapons (34-OPFOR-1001)

CONDITION: Conventional artillery weapons or aircraft are available to deliver chemical weapons. Routes and key bases in the rear area have been selected.

ELEMENT: ANAL & CNTRL TM

TASK: Maintain the Current Enemy Situation (BDE) (34-6-2010)

(<u>FM 34-3</u>) (FM 101-5) (FM 34-1) (FM 34-1) (FM 34-8)

(FM 34-80)

ITERATION: 1 2 3 4 5 M (Circle)

COMMANDER/LEADER ASSESSMENT: T P U (Circle)

CONDITIONS: Given the brigade tactical standing operating procedures, combat information and intelligence, the all source analysis system-remote workstation, and echelons above corps, corps, or division intelligence packages in digital or hard copy format. Some iterations of this task should be performed in MOPP4.

TASK STANDARDS: Maintained the all-source enemy order of battle database to reflect unforeseen or newly developing risks or vulnerabilities of the command. Projected future courses of action, through situational and event templating, against which plans for future operations could be developed. The current enemy situation was updated by the S2/analysis and control team. Enemy courses of action were reassessed, confirmed or denied, based upon the latest enemy order of battle, terrain, and weather information.

TASK STEPS AND PERFORMANCE MEASURES	GO	NO-GO
* 1. Receive the commander's priority intelligence requirements and information		
requirements.		
 a. Merge significant aspects of the area of operations and current enemy situation. 		
 Use the priority intelligence requirements and information requirements to drive the analysis of the current enemy situation. 		
 c. Analyze and compare current enemy dispositions and compositions with projected courses of action. 		
d. Confirm or deny courses of action and update enemy situation based on		
current intelligence and intelligence preparation of the battlefield products.		
Track status of latest time information is of value for each priority		
intelligence requirements.		
Provide the commander with the intelligence estimate, as required.		
3. Maintain the situation map, as required by tactical standing operating		
procedures. Focus on priority intelligence requirements and information		
requirements.		
a. Portray the enemy situation and locations.		
b. Include enemy capabilities and vulnerabilities.		
c. Include prioritized course of action and probable future intent.d. Portray front line trace and monitor friendly situation.		
e. List recent significant events and indicators of future events		
f. Communicate intent and impact to the G2/S2.		
Note: If a digitized or conventional enhanced brigade the following may apply:		
Maintain the current situation on the all source analysis system-remote workstation		
and the maneuver control station (Phoenix) to provide the common relevant picture.		

TASK PERFORMANCE / EVALUATION SUMMARY BLOCK							
ITERATION	1	2	3	4	5	М	TOTAL
TOTAL TASK STEPS EVALUATED							
TOTAL TASK STEPS "GO"							
TRAINING STATUS "GO"/"NO-GO"							

[&]quot;*" indicates a leader task step.

Task Number	Task Title	References
01-9001.19-0002	Take Charge of a Company, Staff Section, or Equivalent Sized Organization	STP 21-II-MQS
		STP 21-I-MQS
01-9007.01-0250	Brief to Inform, Persuade, or Direct	STP 21-II-MQS
		STP 21-I-MQS
01-9017.02-0002	Conduct a Battle Analysis	STP 21-II-MQS
		STP 21-I-MQS
03-9001.10-0004	Apply the Ethical Decision-Making Process as a Commander or Staff Officer	STP 21-II-MQS
		STP 21-I-MQS
03-9001.12-0003	Communicate Effectively as a Commander or Staff Officer	STP 21-II-MQS
		STP 21-I-MQS
03-9001.13-0001	Solve Problems Using the Military Problem Solving Process	STP 21-II-MQS
	· ·	STP 21-I-MQS
071-329-1019(SL2)	Use a Map Overlay	STP 21-24-SMCT
071-332-5000(SL3)	Prepare an Operation Overlay	STP 21-24-SMCT
071-332-5021(SL3)	Prepare a Situation Map	STP 21-24-SMCT

SUPPORTING COLLECTIVE TASKS: NONE

OPFOR TASKS AND STANDARDS

TASK: Conduct Aerial Reconnaissance (34-OPFOR-1007)

CONDITION: OPFOR HQ requires intelligence on the location and identification of enemy elements. Aircraft is dispatched to take photographs and conduct a visual inspection of enemy area.

STANDARD: Located and photographed enemy positions in assigned sectors, to include: support and storage bases and command and control facilities. Visual checks were conducted when possible. The enemy was not engaged. Priority Intelligence Requests and other Information Requirements were reported to OPFOR HQ.

TASK: Disrupt Enemy Movement and Operations Using Tactical Nuclear Weapons (34-OPFOR-1002)

CONDITION: Orders have been received to use tactical nuclear weapons in the enemy's rear. Key locations have been identified.

STANDARD: Tactical nuclear missiles were delivered on target. Movement of equipment and supplies was disrupted or delayed to forward areas. Enemy equipment and supplies were destroyed. A high rate of nuclear casualties was inflicted among enemy troops.

TASK: Disrupt Enemy Movement and Operations Using Persistent and Non-Persistent Chemical Weapons (34-OPFOR-1001)

CONDITION: Conventional artillery weapons or aircraft are available to deliver chemical weapons. Routes and key bases in the rear area have been selected.

ELEMENTS: COMPANY HEADQUARTERS

ANAL & CNTRL TM

TASK: Supervise Intelligence Operations (BDE) (34-6-2012)

(<u>FM 34-8</u>) (FM 34-1) (FM 34-80)

ITERATION: 1 2 3 4 5 M (Circle)

COMMANDER/LEADER ASSESSMENT: T P U (Circle)

CONDITIONS: Given the analysis and control team is established at the brigade tactical operations center under supervision of the S2. Communications have been established with higher, adjacent, and subordinate elements. Some iterations of this task should be performed in MOPP4.

TASK STANDARDS: The analysis and control team chief supervised intelligence operations within the analysis and control team in accordance with the S2's guidance, provided intelligence and electronic warfare support to the brigade, and assisted in the implementation of the reconnaissance, intelligence, surveillance and target acquisition plan.

TASK STEPS AND PERFORMANCE MEASURES	GO	NO-GO
* 1. Provide priority intelligence requirements and information requirements to subordinate and attached elements. Check to ensure priority intelligence requirements and information requirements have been received. Note: Supervision of intelligence operations in the analysis and control team is conducted at two levels. First, the S2 has overall supervision of intelligence operations within the brigade and analysis and control team. Second, the analysis and control team chief provides routine supervision of analysis and control team operations, manages assets, and coordinates with the brigade S2.		
 2. Receive tasking from the S2. a. Conduct briefings of assigned elements on the current situation and new taskings. b. Review taskings for clarity and completeness. c. Ensure missions are synchronized with the overall operation. 		
Prioritize taskings and provide support to intelligence and electronic warfare operations.		
 Provide intelligence connectivity to the echelon analysis and control element and provide the conduit for higher echelon and adjacent military intelligence unit collection to the brigade. 		
* 5. The brigade S2 supervises the intelligence preparation of the battlefield process.		
 Orchestrate the development of all military intelligence collection related intelligence products. 		
 Submit intelligence products ready for dissemination to the S2 for review and approval. 		

TASK PERFORMANCE / EVALUATION SUMMARY BLOCK							
ITERATION	1	2	3	4	5	M	TOTAL
TOTAL TASK STEPS EVALUATED							
TOTAL TASK STEPS "GO"							
TRAINING STATUS "GO"/"NO-GO"							

[&]quot;*" indicates a leader task step.

Task Number	Task Title	References
01-9001.19-0002	Take Charge of a Company, Staff Section, or Equivalent Sized Organization	STP 21-II-MQS
	·	STP 21-I-MQS
01-9007.01-0130	Write to Persuade a Decision Maker to Choose a Course of Action	STP 21-II-MQS
		STP 21-I-MQS
01-9007.01-0250	Brief to Inform, Persuade, or Direct	STP 21-II-MQS
		STP 21-I-MQS
01-9017.02-0002	Conduct a Battle Analysis	STP 21-II-MQS
		STP 21-I-MQS
03-9001.10-0004	Apply the Ethical Decision-Making Process as a Commander or Staff Officer	STP 21-II-MQS
		STP 21-I-MQS
03-9001.12-0003	Communicate Effectively as a Commander or Staff Officer	STP 21-II-MQS
		STP 21-I-MQS
03-9001.13-0001	Solve Problems Using the Military Problem Solving Process	STP 21-II-MQS
	3	STP 21-I-MQS
03-9001.14-0002	Motivate Subordinates to Accomplish Unit Missions	STP 21-II-MQS
		STP 21-I-MQS

SUPPORTING COLLECTIVE TASKS: NONE

OPFOR TASKS AND STANDARDS

TASK: Conduct Aerial Reconnaissance (34-OPFOR-1007)

CONDITION: OPFOR HQ requires intelligence on the location and identification of enemy elements. Aircraft is dispatched to take photographs and conduct a visual inspection of enemy area.

STANDARD: Located and photographed enemy positions in assigned sectors, to include: support and storage bases and command and control facilities. Visual checks were conducted when possible. The enemy was not engaged. Priority Intelligence Requests and other Information Requirements were reported to OPFOR HQ.

TASK: Disrupt Enemy Movement and Operations Using Tactical Nuclear Weapons (34-OPFOR-1002)

CONDITION: Orders have been received to use tactical nuclear weapons in the enemy's rear. Key locations have been identified.

STANDARD: Tactical nuclear missiles were delivered on target. Movement of equipment and supplies was disrupted or delayed to forward areas. Enemy equipment and supplies were destroyed. A high rate of nuclear casualties was inflicted among enemy troops.

TASK: Disrupt Enemy Movement and Operations Using Persistent and Non-Persistent Chemical Weapons (34-OPFOR-1001)

CONDITION: Conventional artillery weapons or aircraft are available to deliver chemical weapons. Routes and key bases in the rear area have been selected.

ELEMENT: ANAL & CNTRL TM

TASK: Process Specific Information Requirements (SIR) Data (BDE) (34-6-2013)
(FM 34-1) (FM 101-5-1) (FM 34-130)
(FM 34-2) (FM 34-3) (FM 34-8)
(FM 34-80)

ITERATION: 1 2 3 4 5 M (Circle)

COMMANDER/LEADER ASSESSMENT: T P U (Circle)

CONDITIONS: The brigade S2 section and analysis and control team are located at the brigade tactical operations center. Both elements are operational and intelligence information is being received. Some iterations of this task should be performed in MOPP4.

TASK STANDARDS: Processed intelligence and combat information critical in determining enemy dispositions and intentions was developed by the brigade S2 and analysis and control team in a timely and accurate manner enabling the commander to identify and take appropriate action at a decisive point in the battle.

TASK STEPS AND PERFORMANCE MEASURES	GO	NO-GO
 * 1. The brigade S2 and analysis and control team chief determine Specific Information Requirement (SIR). Focus on responding to Priority Intelligence Requirements/Information Requirements (PIR/IR). a. Identify enemy and characteristics that fulfill IR. b. Write SIR in "question" format. c. Integrate SIR into the reconnaissance, intelligence, surveillance, and target acquisition plan. d. Identify information and intelligence gaps. e. Develop SIRs such as: (1) When will enemy reconnaissance teams move east of PL Ford in TF 1-1 IN sector? (2) Where is more than one platoon of enemy mine clearing units (two or more sapper squads or two or more BAT-Ms) in brigade sector? (3) What is the location, number, and type of enemy artillery batteries that can range the Line of Departure? f. Forward SIR, PIR, and IR to the division G2. g. Roll lower-level PIR/IR into the brigade SIR and reconnaissance, intelligence, surveillance, and target acquisition plan as necessary. 		
2. The analysis and control team processes incoming intelligence data. a. Determines the reliability of the source or agency. b. Determines the credibility of incoming information. c. Compares incoming data with the intelligence estimate. d. Compares incoming data with intelligence products developed during the intelligence preparation of the battlefield process against: (1) List of intelligence indicators; (2) Intelligence workbook; (3) PIR, IR and SIR; (4) Situation Map. Note: The brigade S2 determines the validity of incoming data based on preceding standards. e. Analyzes information and intelligence regarding: (1) Enemy strengths and vulnerabilities; (2) Weather;		

TASK STEPS AND PERFORMANCE MEASURES	GO	NO-GO
(3) Terrain;		
(4) Training;		
(5) Tactics;		
(6) Doctrine;		
(7) Disposition;		
(8) Personalities;		
(9) Indicators.		
f. The brigade S2 and analysis and control team provide the brigade		
chemical officer an estimate of the enemy's ability and likeliness to initiate		
nuclear, biological, and chemical operations.		
g. The analysis and control team provides input to the S2 section to assist in		
the development of:		
Command information analysis for information operations;		
(2) Operations security analysis;		
(3) Electronic warfare analysis;		
(4) Tactical deception plan.		
h. Estimates, with the chemical officer, the effects of enemy smoke munitions		
and nuclear, biological, and chemical weapons on friendly operations.		

TASK PERFORMANCE / EVALUATION SUMMARY BLOCK							
ITERATION	1	2	3	4	5	M	TOTAL
TOTAL TASK STEPS EVALUATED							
TOTAL TASK STEPS "GO"							
TRAINING STATUS "GO"/"NO-GO"							

[&]quot;*" indicates a leader task step.

Task Number	Task Title	References
01-9001.19-0002	Take Charge of a Company, Staff Section, or Equivalent Sized Organization	STP 21-II-MQS
		STP 21-I-MQS
01-9007.01-0130	Write to Persuade a Decision Maker to Choose a Course of Action	STP 21-II-MQS
		STP 21-I-MQS
01-9007.01-0250	Brief to Inform, Persuade, or Direct	STP 21-II-MQS
		STP 21-I-MQS
01-9017.02-0002	Conduct a Battle Analysis	STP 21-II-MQS
	·	STP 21-I-MQS
03-9001.10-0004	Apply the Ethical Decision-Making Process as a Commander or Staff Officer	STP 21-II-MQS
		STP 21-I-MQS
03-9001.12-0003	Communicate Effectively as a Commander or Staff Officer	STP 21-II-MQS
		STP 21-I-MQS
03-9001.13-0001	Solve Problems Using the Military Problem Solving Process	STP 21-II-MQS
	-	STP 21-I-MQS

SUPPORTING COLLECTIVE TASKS: NONE

OPFOR TASKS AND STANDARDS

TASK: Disrupt Enemy Movement and Operations Using Tactical Nuclear Weapons (34-OPFOR-1002)

CONDITION: Orders have been received to use tactical nuclear weapons in the enemy's rear. Key locations have been identified.

STANDARD: Tactical nuclear missiles were delivered on target. Movement of equipment and supplies was disrupted or delayed to forward areas. Enemy equipment and supplies were destroyed. A high rate of nuclear casualties was inflicted among enemy troops.

TASK: Disrupt Enemy Movement and Operations Using Persistent and Non-Persistent Chemical Weapons (34-OPFOR-1001)

CONDITION: Conventional artillery weapons or aircraft are available to deliver chemical weapons. Routes and key bases in the rear area have been selected.

ELEMENT: ANAL & CNTRL TM

TASK: Provide Intelligence Support to Targeting (BDE) (34-6-2015)

 (FM 6-20-10)
 (FM 34-1)
 (FM 34-10)

 (FM 34-3)
 (FM 34-8)
 (FM 34-80)

ITERATION: 1 2 3 4 5 M (Circle)

COMMANDER/LEADER ASSESSMENT: T P U (Circle)

CONDITIONS: Given the brigade operations order, initiation of the staff planning process, and completion of the initial intelligence preparation of the battlefield products. Coordination for nonlethal fires has been effected with the direct support military intelligence company and the division analysis and control element. Some iterations of this task should be performed in MOPP4.

TASK STANDARDS: Provided support by ensuring the information included in the brigade's targeting plan was in accordance with the four-step targeting process (Decide, Detect, Deliver, and Assess).

TASK STEPS AND PERFORMANCE MEASURES	GO	NO-GO
Provide intelligence support to the "Decide" function of targeting. a. Using the target value analysis methodology, provide the Fire Support		
Officer (FSO) the high value target list, including anticipated and target supporting infrastructure, for each course of action.		
 b. Assist, during war-gaming, in developing the high payoff target list for each enemy course of action. 		
c. Assist in developing target selection standards and the target management matrix.		
(1) Determine the S3 and FSO's requirements for timeliness and accuracy in the Reconnaissance, Intelligence, Surveillance, and Target Acquisition (RISTA) effort.		
 (2) Coordinate with the S3 and FSO during the war-gaming process to determine which targets should be the object of coordinated attacks. (3) Ensure the FSO understands the targetable accuracy and reporting 		
timeliness capabilities of MI collection assets available in development of target selection standards.		
 d. Ensure the decision support template includes developed time phase lines. e. Use the situation, event, and decision support template to assist the S3 and FSO in determining whether the target can be attacked given available assets and time constraints. 		
f. Coordinate with the brigade S2 to conduct C2 warfare, specifically electronic attack, effectively.		
g. Assist in developing the attack guidance matrix from the decision support template and time phase line.		
Provide intelligence support to the "Detect" function of targeting. a. Provide the FSO all targetable data received from the intelligence collection effort.		
 b. Continuously refine the RISTA Plan to meet target selection standards, priority intelligence requirements, high payoff target list, and target nomination criteria. 		
 c. Inform the FSO and task force staff of any tactical changes that warrant a change in the high payoff target list. 		
 d. Notify the FSO of any changes to the common relevant picture or situation map that effect the targeting plan and all targets being actively tracked. 		

TASK STEPS AND PERFORMANCE MEASURES	GO	NO-GO
 e. Assist in dynamically updating the decision support template as the tactical situation changes to support the attack guidance matrix. f. As required by the tactical situation, adjust the RISTA Plan to support the targeting effort. 		
 3. Provide intelligence support to the "Deliver" function of targeting. Nominate targets based on the attack guidance matrix. a. Provide the targeting team with final location and targeting data on targets acquired through the RISTA effort or detected by higher collection assets. b. Coordinate to ensure electronic attack and other weapons do not interfere with the use of directed energy weapons. 		
 4. Provide intelligence support to the "Assess" function of targeting. a. Coordinate with the FSO, during the "Decide" phase of targeting, to determine which targets require Battle Damage Assessment (BDA). b. Task appropriate task force assets to collect BDA data as a part of the RISTA Plan. c. Submit requests for BDA results for specific targets to higher headquarters. d. Analyze and horizontally disseminate BDA results as per the task force standing operating procedures. e. Recommend to the brigade staff any changes to the battle plan based on BDA results. f. Assess the effectiveness of electronic attack and directed energy weapons. 		
* 5. Coordinate with the task force staff if supporting extended operations.		

TASK PERFORMANCE / EVALUATION SUMMARY BLOCK							
ITERATION	1	2	3	4	5	М	TOTAL
TOTAL TASK STEPS EVALUATED							
TOTAL TASK STEPS "GO"							
TRAINING STATUS "GO"/"NO-GO"							

[&]quot;*" indicates a leader task step.

Task Number	Task Title	References
01-9001.19-0002	Take Charge of a Company, Staff Section, or Equivalent Sized Organization	STP 21-II-MQS
	-	STP 21-I-MQS
01-9007.01-0130	Write to Persuade a Decision Maker to Choose a Course of Action	STP 21-II-MQS
		STP 21-I-MQS
01-9007.01-0250	Brief to Inform, Persuade, or Direct	STP 21-II-MQS
		STP 21-I-MQS
01-9017.02-0002	Conduct a Battle Analysis	STP 21-II-MQS
		STP 21-I-MQS
03-9001.10-0004	Apply the Ethical Decision-Making Process as a Commander or Staff Officer	STP 21-II-MQS
		STP 21-I-MQS
03-9001.12-0003	Communicate Effectively as a Commander or Staff Officer	STP 21-II-MQS

Task Number	Task Title	References
		STP 21-I-MQS
03-9001.13-0001	Solve Problems Using the Military Problem Solving Process	STP 21-II-MQS
	-	STP 21-I-MQS
071-329-1019(SL2)	Use a Map Overlay	STP 21-24-SMCT
071-332-5021(SL3)	Prepare a Situation Map	STP 21-24-SMCT

SUPPORTING COLLECTIVE TASKS: NONE

OPFOR TASKS AND STANDARDS

TASK: Disrupt Enemy Movement and Operations Using Tactical Nuclear Weapons (34-OPFOR-1002)

CONDITION: Orders have been received to use tactical nuclear weapons in the enemy's rear. Key locations have been identified.

STANDARD: Tactical nuclear missiles were delivered on target. Movement of equipment and supplies was disrupted or delayed to forward areas. Enemy equipment and supplies were destroyed. A high rate of nuclear casualties was inflicted among enemy troops.

TASK: Conduct Electronic Warfare (34-OPFOR-1012)

CONDITION: OPFOR employs collection and direction finding assets (ground and air), to monitor and locate enemy forces.

STANDARD: The positions of enemy command, intelligence, and logistics units were located. The locations of the positions were forwarded to OPFOR headquarters. Jamming signals were used against enemy radio receivers. Enemy radio nets were monitored and all information of intelligence value was reported to OPFOR HQ.

ELEMENTS: ANAL & CNTRL TM

COMPANY HEADQUARTERS

TASK: Produce a Reconnaissance, Intelligence, Surveillance and Target Acquisition (RISTA) Plan

(BDE) (34-6-2020)

 (FM 34-80)
 (FM 34-1)
 (FM 34-130)

 (FM 34-2)
 (FM 34-2-1)
 (FM 34-8)

ITERATION: 1 2 3 4 5 M (Circle)

COMMANDER/LEADER ASSESSMENT: T P U (Circle)

CONDITIONS: Given the division operations order of an upcoming operation, the brigade S2 and analysis and control team have begun the planning process. The all source analysis system-remote workstation may or may not be available. Some iterations of this task should be performed in MOPP4.

TASK STANDARDS: The brigade S2/ analysis and control team developed, in conjunction with the brigade's battle staff, the initial reconnaissance, intelligence, surveillance, and target acquisition plan using organic and attached elements to accomplish the commander's reconnaissance objectives and answer his priority intelligence requirements.

TASK STEPS AND PERFORMANCE MEASURES	GO	NO-GO
* 1. Issue specific guidance on Reconnaissance, Intelligence, Surveillance, and Target Acquisition (RISTA) objectives and priority intelligence requirements.		
Establish limits (areas) of responsibility for subordinate units during the intelligence preparation of the battlefield process and issue the limits to the units as soon as possible.		
 During war gaming, the brigade S2/analysis and control team contacts the division G2 on the operations and intelligence net to confirm order of battle information. 		
Note: This function is performed automatically in the digitized brigade units through the all source analysis system-remote workstation and maneuver control system.		
 Begin developing the initial RISTA plan to support friendly courses of action and the decision support template. 		
Note: RISTA planning is a brigade battle staff function. The S2, S3, S4, fire support officer, and brigade reconnaissance troop all have critical input into the RISTA plan. The brigade S3 is ultimately responsible for the production and issuance of the RISTA		
plan in support of brigade operations. a. Use the commander's RISTA objectives and priority intelligence requirements in conjunction with the situation and event templates and		
associate them with the expected enemy course of action. Ensure the Counter-RISTA plan is included in the overall RISTA plan. b. The brigade S2 will coordinate with other staff sections to identify and list all		
available collection assets.		
Note: This function is performed automatically in the digitized brigade units through the all source analysis system-remote workstation and maneuver control system.		
c. The brigade S2 prepares the intelligence synchronization matrix to answer priority intelligence requirements and targeting requirements that meet the commander's reconnaissance objectives.		
Note: This function is performed automatically in the digitized brigade units through the all source analysis system-remote workstation and maneuver control system.		

TASK STEPS AND PERFORMANCE MEASURES	GO	NO-GO
d. Ensure there is redundancy in the collection effort so combat information and intelligence will not be missed. Coordinate subordinate battalion RISTA plans to meet brigade RISTA requirements and capabilities. e. Ensure there is a mix of assets used to support the collection effort. f. Ensure cueing is used to maximize asset effectiveness. g. Create the RISTA overlay with the RISTA matrix based on addressing who, what, where, when, and how. At a minimum the overlay should include: (1) Routes; (2) Zones and areas of reconnaissance; (3) Limits of responsibilities; (4) Passage points; (5) Control points; (6) Listening post/observation post positions; (7) Ground surveillance system positions (primary, alternate, and supplementary) and scout routes and/or positions; (8) Sectors of scan for sensors; (9) Medical Evacuation locations; (10) Named areas of interest; (11) Friendly boundaries. h. Task appropriate assets to cover specific named areas of interest and answer specific priority intelligence requirements. i. Use Annex L of the operations order to brief the commander, staff, section leaders, battalion S2s, and patrol leaders on the RISTA and Counter-RISTA plans. At a minimum this should include: (1) Who is tasked; (2) What to look for; (3) Why to look; (4) When to look; (5) How long to look for; (6) What they can expect to find or see; (7) How to get to where they are supposed to be; (8) Passage of lines and recognition signals; (9) Friendly assets in the area of operations and locations; (10) Resupply; (11) Obstacles; (12) Medical evacuation;	GO	NO-GO
(11) Obstacles;		
subordinate elements. k. Request reconnaissance support from higher elements if needed. l. Evaluate reports, review requirements, and identify intelligence gaps. m. Analyze reports to confirm or deny your templates and models and tell the commander what they mean.		
n. Update templates as needed. * 5. The S2 recommends changes to the RISTA plan based upon the tactical situation.		

TASK PERFORMANCE / EVALUATION SUMMARY BLOCK							
ITERATION	1	2	3	4	5	M	TOTAL
TOTAL TASK STEPS EVALUATED							
TOTAL TASK STEPS "GO"							
TRAINING STATUS "GO"/"NO-GO"							

[&]quot;*" indicates a leader task step.

Task Number	Task Title	References
01-9001.19-0002	Take Charge of a Company, Staff Section, or Equivalent Sized Organization	STP 21-II-MQS
		STP 21-I-MQS
01-9007.01-0130	Write to Persuade a Decision Maker to Choose a Course of Action	STP 21-II-MQS
		STP 21-I-MQS
01-9007.01-0250	Brief to Inform, Persuade, or Direct	STP 21-II-MQS
		STP 21-I-MQS
01-9017.02-0002	Conduct a Battle Analysis	STP 21-II-MQS
		STP 21-I-MQS
03-9001.10-0004	Apply the Ethical Decision-Making Process as a Commander or Staff Officer	STP 21-II-MQS
		STP 21-I-MQS
03-9001.12-0003	Communicate Effectively as a Commander or Staff Officer	STP 21-II-MQS
		STP 21-I-MQS
03-9001.13-0001	Solve Problems Using the Military Problem Solving Process	STP 21-II-MQS
	•	STP 21-I-MQS
03-9003.02-0001	Manage Accident Risk in Unit Operations	STP 21-II-MQS
		STP 21-I-MQS
071-329-1019(SL2)	Use a Map Overlay	STP 21-24-SMCT
071-332-5000(SL3)	Prepare an Operation Overlay	STP 21-24-SMCT
071-332-5021(SL3)	Prepare a Situation Map	STP 21-24-SMCT
113-637-2001(SL1)	Communicate via a Tactical Radio	STP 21-1-SMCT
850-001-2000(SL2)	Employ Accident Prevention Measures and Risk Mgt Process	STP 21-24-SMCT
850-001-3001(SL3)	Control Mission Safety Hazard	STP 21-24-SMCT

SUPPORTING COLLECTIVE TASKS: NONE

OPFOR TASKS AND STANDARDS

TASK: Conduct Aerial Reconnaissance (34-OPFOR-1007)

CONDITION: OPFOR HQ requires intelligence on the location and identification of enemy elements. Aircraft is dispatched to take photographs and conduct a visual inspection of enemy area.

STANDARD: Located and photographed enemy positions in assigned sectors, to include: support and storage bases and command and control facilities. Visual checks were conducted when possible. The enemy was not engaged. Priority Intelligence Requests and other Information Requirements were reported to OPFOR HQ.

TASK: Disrupt Enemy Movement and Operations Using Tactical Nuclear Weapons (34-OPFOR-1002)

CONDITION: Orders have been received to use tactical nuclear weapons in the enemy's rear. Key locations have been identified.

STANDARD: Tactical nuclear missiles were delivered on target. Movement of equipment and supplies was disrupted or delayed to forward areas. Enemy equipment and supplies were destroyed. A high rate of nuclear casualties was inflicted among enemy troops.

TASK: Conduct Electronic Warfare (34-OPFOR-1012)

CONDITION: OPFOR employs collection and direction finding assets (ground and air), to monitor and locate enemy forces.

STANDARD: The positions of enemy command, intelligence, and logistics units were located. The locations of the positions were forwarded to OPFOR headquarters. Jamming signals were used against enemy radio receivers. Enemy radio nets were monitored and all information of intelligence value was reported to OPFOR HQ.

TASK: Disrupt Enemy Movement and Operations Using Persistent and Non-Persistent Chemical Weapons (34-OPFOR-1001)

CONDITION: Conventional artillery weapons or aircraft are available to deliver chemical weapons. Routes and key bases in the rear area have been selected.

ELEMENT: ELINT/IMAGERY ANAL TM

TASK: Conduct Mobile Integrated Tactical Terminal (MITT) Operations Within the ACE (34-4-1700) (FM 34-10)

ITERATION: 1 2 3 4 5 M (Circle)

COMMANDER/LEADER ASSESSMENT: T P U (Circle)

CONDITIONS: The division is supported by corps and echelons above corps intelligence collection assets. The mobile integrated tactical terminal is employed in a tactical environment and is part of the multi-echelon system of systems used by both higher and subordinate elements. Some iterations of this task should be performed in MOPP4.

TASK STANDARDS: Became operational within two hours and established communications with higher and adjacent organizations.

TASK STEPS AND PERFORMANCE MEASURES	GO	NO-GO
 Prepare the mobile integrated tactical terminal for operation. a. Perform utility functions on the mobile integrated tactical terminal analyst workstation. b. Establish power source (generator or commercial). c. Acquire satellite feed. d. Establish communications with CCS. e. Create operational defaults. 		
 Conduct Electronic Intelligence (ELINT) processing operations. a. Create database characteristics. b. Establish ELINT report disposition rules. c. Target incoming ELINT messages to specified database. d. Map incoming ELINT messages to specified database. e. Enter new ELINT data into existing databases. f. Create an ELINT immediate response filter. g. Prepare an ELINT Query Report for transmission. h. Transmit the ELINT Query Report. i. Generate a digital image on analyst workstation. 		
 3. Conduct Imagery Intelligence (IMINT) processing operations. a. Process request for information messages. b. Establish IMINT report disposition rules. c. Generate an exploitation requirement. d. Correlate IMINT messages into existing databases. e. Enter new IMINT data into existing data files. f. Create an IMINT immediate response filter. g. Prepare an IMINT query report for transmission. h. Transmit the IMINT query report. i. Configure imagery communications parameters to receive imagery files. j. Configure imagery communications parameters to transmit imagery files. k. Perform imagery manipulation operations. l. Generate a video image on the analyst workstation. 		

TASK PERFORMANCE / EVALUATION SUMMARY BLOCK							
ITERATION	1	2	3	4	5	M	TOTAL
TOTAL TASK STEPS EVALUATED							
TOTAL TASK STEPS "GO"							
TRAINING STATUS "GO"/"NO-GO"							

[&]quot;*" indicates a leader task step.

Task Number	Task Title	References
850-001-2000(SL2)	Employ Accident Prevention Measures and	STP 21-24-SMCT
	Risk Mgt Process	
850-001-3001(SL3)	Control Mission Safety Hazard	STP 21-24-SMCT

SUPPORTING COLLECTIVE TASKS: NONE

OPFOR TASKS AND STANDARDS

TASK: Conduct Air Attacks (34-OPFOR-1006)

CONDITION: OPFOR elements in the rear area have forwarded the coordinates of enemy facilities/elements. OPFOR aircraft have been dispatched to attack enemy installations or convoys.

STANDARD: Support sites, command and control facilities, and/or convoys were located. Attack runs on designated targets were conducted. Enemy equipment, supplies, and vehicles were destroyed and enemy personnel were killed.

TASK: Disrupt Enemy Movement and Operations Using Persistent and Non-Persistent Chemical Weapons (34-OPFOR-1001)

CONDITION: Conventional artillery weapons or aircraft are available to deliver chemical weapons. Routes and key bases in the rear area have been selected.

STANDARD: Chemical agents were delivered into targeted areas. The movement of enemy supplies and equipment to forward areas was delayed by disrupting command and control systems. Enemy movement was successfully channeled into predesignated ambush areas. Enemy supplies and equipment were contaminated. A high rate of casualties was inflicted on enemy forces.

TASK: Conduct Aerial Reconnaissance (34-OPFOR-1007)

CONDITION: OPFOR HQ requires intelligence on the location and identification of enemy elements. Aircraft is dispatched to take photographs and conduct a visual inspection of enemy area.

STANDARD: Located and photographed enemy positions in assigned sectors, to include: support and storage bases and command and control facilities. Visual checks were conducted when possible. The enemy was not engaged. Priority Intelligence Requests and other Information Requirements were reported to OPFOR HQ.

TASK: Disrupt Enemy Movement and Operations Using Tactical Nuclear Weapons (34-OPFOR-1002)

CONDITION: Orders have been received to use tactical nuclear weapons in the enemy's rear. Key locations have been identified.

STANDARD: Tactical nuclear missiles were delivered on target. Movement of equipment and supplies was disrupted or delayed to forward areas. Enemy equipment and supplies were destroyed. A high rate of nuclear casualties was inflicted among enemy troops.

TASK: Conduct Electronic Warfare (34-OPFOR-1012)

CONDITION: OPFOR employs collection and direction finding assets (ground and air), to monitor and locate enemy forces.

STANDARD: The positions of enemy command, intelligence, and logistics units were located. The locations of the positions were forwarded to OPFOR headquarters. Jamming signals were used against enemy radio receivers. Enemy radio nets were monitored and all information of intelligence value was reported to OPFOR HQ.

TASK: Conduct Raid (34-OPFOR-1009)

CONDITION: OPFOR element has occupied an objective rally point and has orders to conduct a raid on a rear area base.

STANDARD: Enemy forces were surprised. Assaulted enemy support base and accomplished assigned tasks. Specified equipment and supplies were destroyed. Decisive engagement was avoided. All personnel were withdrawn from the area within the prescribed time. The collected intelligence data satisfied the Priority Intelligence Requirements.

ELEMENT: ELINT/IMAGERY ANAL TM

TASK: Emplace the Mobile Integrated Tactical Terminal (MITT) Within the ACE (34-4-1701)

(<u>FM 34-10</u>)

ITERATION:12345M(Circle)COMMANDER/LEADER ASSESSMENT:TPU(Circle)

CONDITIONS: Given the corps and division operation or fragmentation order, approved plans to redeploy the analysis and control element and its supporting mobile integrated tactical terminal, and a selected site, tactically redeploy to the new division main command post and establish the mobile integrated tactical terminal within the analysis and control element. Some iterations of this task should be performed in MOPP4.

TASK STANDARDS: Unloaded and set up the mobile integrated tactical terminal at the new site in its operational configuration in accordance with the unit standing operating procedures. Setup was considered complete when all databases were loaded, communications security equipment was "green", communication links were established, and data transfer was successful.

TASK STEPS AND PERFORMANCE MEASURES	GO	NO-GO
 Ensure the operational continuity and recovery procedures for the loss of contact with current operations while the Mobile Integrated Tactical Terminal (MITT) moves. 		
 Configure the MITT and become operational. Identify projected location on map, considering mission, enemy, terrain, troops - time and MITT-unique communications connectivity requirements. Prepare the communications subsystem processor for operation. Prepare the MITT analyst workstation for operation. Establish interconnectivity between the analyst workstation and the communications subsystem processor. Prepare all communications security equipment for operation (KIV-7, KY-68, and KGR-96). Prepare the synthesized ultra high frequency computer controlled equipment subsystem for operation. Initialize communications with the enhanced tactical user's terminal and/or advanced electronic intelligence processing data system. Access the global positioning system. Prepare the tactical exploitation of national capabilities guard for operation. Establish interconnectivity between the tactical exploitation of national capabilities guard, analyst workstation, Trojan Spirit II (for joint worldwide information communications system connectivity) and/or the multiple subscriber equipment/tactical packet network. Prepare the chariot terminal for operation. 		

TASK PERFORMANCE / EVALUATION SUMMARY BLOCK							
ITERATION	1	2	3	4	5	M	TOTAL
TOTAL TASK STEPS EVALUATED							
TOTAL TASK STEPS "GO"							
TRAINING STATUS "GO"/"NO-GO"							

[&]quot;*" indicates a leader task step.

Task Number	Task Title	References
071-326-3013(SL3)	CONDUCT A TACTICAL ROAD MARCH	STP 21-24-SMCT
071-329-1019(SL2)	Use a Map Overlay	STP 21-24-SMCT
071-329-1030(SL1)	Navigate from One Point on the Ground to Another Point While Mounted	STP 21-1-SMCT
091-CLT-4029(SL2)	Supervise Preventive Maintenance Checks and Services (PMCS)	STP 21-24-SMCT
101-92Y-0006(SL2)	Inspect equipment for accountability, cleanliness, and serviceability	STP 21-24-SMCT
113-637-2001(SL1)	Communicate via a Tactical Radio	STP 21-1-SMCT
850-001-2000(SL2)	Employ Accident Prevention Measures and Risk Mgt Process	STP 21-24-SMCT
850-001-3001(SL3)	Control Mission Safety Hazard	STP 21-24-SMCT

SUPPORTING COLLECTIVE TASKS: NONE

OPFOR TASKS AND STANDARDS

TASK: Conduct Air Attacks (34-OPFOR-1006)

CONDITION: OPFOR elements in the rear area have forwarded the coordinates of enemy facilities/elements. OPFOR aircraft have been dispatched to attack enemy installations or convoys.

STANDARD: Support sites, command and control facilities, and/or convoys were located. Attack runs on designated targets were conducted. Enemy equipment, supplies, and vehicles were destroyed and enemy personnel were killed.

TASK: Disrupt Enemy Movement and Operations Using Persistent and Non-Persistent Chemical Weapons (34-OPFOR-1001)

CONDITION: Conventional artillery weapons or aircraft are available to deliver chemical weapons. Routes and key bases in the rear area have been selected.

STANDARD: Chemical agents were delivered into targeted areas. The movement of enemy supplies and equipment to forward areas was delayed by disrupting command and control systems. Enemy movement was successfully channeled into predesignated ambush areas. Enemy supplies and equipment were contaminated. A high rate of casualties was inflicted on enemy forces.

TASK: Conduct Aerial Reconnaissance (34-OPFOR-1007)

CONDITION: OPFOR HQ requires intelligence on the location and identification of enemy elements. Aircraft is dispatched to take photographs and conduct a visual inspection of enemy area.

STANDARD: Located and photographed enemy positions in assigned sectors, to include: support and storage bases and command and control facilities. Visual checks were conducted when possible. The enemy was not engaged. Priority Intelligence Requests and other Information Requirements were reported to OPFOR HQ.

TASK: Disrupt Enemy Movement and Operations Using Tactical Nuclear Weapons (34-OPFOR-1002)

CONDITION: Orders have been received to use tactical nuclear weapons in the enemy's rear. Key locations have been identified.

STANDARD: Tactical nuclear missiles were delivered on target. Movement of equipment and supplies was disrupted or delayed to forward areas. Enemy equipment and supplies were destroyed. A high rate of nuclear casualties was inflicted among enemy troops.

TASK: Conduct Electronic Warfare (34-OPFOR-1012)

CONDITION: OPFOR employs collection and direction finding assets (ground and air), to monitor and locate enemy forces.

STANDARD: The positions of enemy command, intelligence, and logistics units were located. The locations of the positions were forwarded to OPFOR headquarters. Jamming signals were used against enemy radio receivers. Enemy radio nets were monitored and all information of intelligence value was reported to OPFOR HQ.

TASK: Conduct Hasty Ambush (34-OPFOR-1003)

CONDITION: OPFOR element is moving in a concealed area when an enemy element is reported moving along an adjacent route.

STANDARD: The ambush site was prepared before the arrival of enemy element. The enemy force was surprised and casualties were inflicted within the designated kill zone. Delayed enemy march element from reaching its specified destination. Withdrew, on order, within two minutes of ambush initiation. Reported results of mission to headquarters.

TASK: Conduct Raid (34-OPFOR-1009)

CONDITION: OPFOR element has occupied an objective rally point and has orders to conduct a raid on a rear area base.

STANDARD: Enemy forces were surprised. Assaulted enemy support base and accomplished assigned tasks. Specified equipment and supplies were destroyed. Decisive engagement was avoided. All personnel were withdrawn from the area within the prescribed time. The collected intelligence data satisfied the Priority Intelligence Requirements.

TASK: Conduct Deliberate Ambush (34-OPFOR-1004)

CONDITION: OPFOR element is operating along an enemy major supply route. Intelligence has reported an enemy convoy approaching the element. Headquarters has ordered complete destruction of the march element. The march element is approximately fifteen minutes from the ambush point. OPFOR element possesses automatic weapons, anti-armor weapons, and command detonated mines.

STANDARD: Prepared ambush site before arrival of enemy convoy. Surprised enemy forces. Forced enemy march element to halt in kill zone. Killed, wounded, or captured enemy personnel and destroyed all vehicles and equipment. Consolidated and withdrew from the area on order. Results of the mission were reported to headquarters.

ELEMENT: ELINT/IMAGERY ANAL TM

TASK: Displace the Mobile Integrated Tactical Terminal (MITT) (34-4-1702)

(FM 34-10)

ITERATION: 1 2 3 4 5 M (Circle)

COMMANDER/LEADER ASSESSMENT: T P U (Circle)

CONDITIONS: Given the corps operation or fragmentation order, appropriate tools, and load plans, displace the mobile integrated tactical terminal in conjunction with the remainder of the division main command post. Displace the mobile integrated tactical terminal with one of two separate elements of the analysis and control element to maintain mission continuity. Some iterations of this task should be performed in MOPP4.

TASK STANDARDS: Loaded and moved the mobile integrated tactical terminal in accordance with the division analysis and control element standing operating procedure, the division load plan, and the unit standing operating instructions. Half the analysis and control element remained stationary continuing operations, while the other half was displaced. When the displaced half was operational, the stationary half moved to the new site.

TASK STEPS AND PERFORMANCE MEASURES	GO	NO-GO
 * 1. Plan Mobile Integrated Tactical Terminal (MITT) displacement. a. Disconnect the communications security equipment (KIV-7 and KGR-96). b. Terminate the communications subsystem processor. c. Terminate MITT analyst workstation operations. d. Terminate MITT analyst workstation file server operations. e. Shutdown and disconnect the synthesized ultra high frequency computer controlled equipment subsystem radio system. f. Terminate tactical exploitation of national capabilities guard operations. g. Notify corps tactical exploitation of national capabilities section and any subscribers. h. Terminate chariot operations. 		
2. Displace the MITT.		
 Conduct MITT on-the-move operations (use of a laptop will allow tactical electronic intelligence messages to be read while moving). 		

TASK PERFORMANCE / EVALUATION SUMMARY BLOCK							
ITERATION	1	2	3	4	5	M	TOTAL
TOTAL TASK STEPS EVALUATED							
TOTAL TASK STEPS "GO"							
TRAINING STATUS "GO"/"NO-GO"							

[&]quot;*" indicates a leader task step.

Task Number	Task Title	References
301-371-1050(SL1)	IMPLEMENT OPERATIONS SECURITY	STP 21-1-SMCT
	(OPSEC) MEASURES	
301-371-1052(SL1)	PROTECT CLASSIFIED INFORMATION	STP 21-1-SMCT
	AND MATERIAL	
551-88M-0005(SL1)	Operate a Vehicle in a Convoy	STP 21-1-SMCT
850-001-2000(SL2)	Employ Accident Prevention Measures and	STP 21-24-SMCT
	Risk Mgt Process	
850-001-3001(SL3)	Control Mission Safety Hazard	STP 21-24-SMCT
850-001-4001(SL4)	Integrate Risk Mgt Into Platoon	STP 21-24-SMCT

SUPPORTING COLLECTIVE TASKS: NONE

OPFOR TASKS AND STANDARDS

TASK: Conduct Air Attacks (34-OPFOR-1006)

CONDITION: OPFOR elements in the rear area have forwarded the coordinates of enemy facilities/elements. OPFOR aircraft have been dispatched to attack enemy installations or convoys.

STANDARD: Support sites, command and control facilities, and/or convoys were located. Attack runs on designated targets were conducted. Enemy equipment, supplies, and vehicles were destroyed and enemy personnel were killed.

TASK: Disrupt Enemy Movement and Operations Using Persistent and Non-Persistent Chemical Weapons (34-OPFOR-1001)

CONDITION: Conventional artillery weapons or aircraft are available to deliver chemical weapons. Routes and key bases in the rear area have been selected.

STANDARD: Chemical agents were delivered into targeted areas. The movement of enemy supplies and equipment to forward areas was delayed by disrupting command and control systems. Enemy movement was successfully channeled into predesignated ambush areas. Enemy supplies and equipment were contaminated. A high rate of casualties was inflicted on enemy forces.

TASK: Conduct Aerial Reconnaissance (34-OPFOR-1007)

CONDITION: OPFOR HQ requires intelligence on the location and identification of enemy elements. Aircraft is dispatched to take photographs and conduct a visual inspection of enemy area.

STANDARD: Located and photographed enemy positions in assigned sectors, to include: support and storage bases and command and control facilities. Visual checks were conducted when possible. The enemy was not engaged. Priority Intelligence Requests and other Information Requirements were reported to OPFOR HQ.

TASK: Disrupt Enemy Movement and Operations Using Tactical Nuclear Weapons (34-OPFOR-1002)

CONDITION: Orders have been received to use tactical nuclear weapons in the enemy's rear. Key locations have been identified.

STANDARD: Tactical nuclear missiles were delivered on target. Movement of equipment and supplies was disrupted or delayed to forward areas. Enemy equipment and supplies were destroyed. A high rate of nuclear casualties was inflicted among enemy troops.

TASK: Conduct Hasty Ambush (34-OPFOR-1003)

CONDITION: OPFOR element is moving in a concealed area when an enemy element is reported moving along an adjacent route.

STANDARD: The ambush site was prepared before the arrival of enemy element. The enemy force was surprised and casualties were inflicted within the designated kill zone. Delayed enemy march element from reaching its specified destination. Withdrew, on order, within two minutes of ambush initiation. Reported results of mission to headquarters.

TASK: Conduct Raid (34-OPFOR-1009)

CONDITION: OPFOR element has occupied an objective rally point and has orders to conduct a raid on a rear area base.

STANDARD: Enemy forces were surprised. Assaulted enemy support base and accomplished assigned tasks. Specified equipment and supplies were destroyed. Decisive engagement was avoided. All personnel were withdrawn from the area within the prescribed time. The collected intelligence data satisfied the Priority Intelligence Requirements.

TASK: Conduct Deliberate Ambush (34-OPFOR-1004)

CONDITION: OPFOR element is operating along an enemy major supply route. Intelligence has reported an enemy convoy approaching the element. Headquarters has ordered complete destruction of the march element. The march element is approximately fifteen minutes from the ambush point. OPFOR element possesses automatic weapons, anti-armor weapons, and command detonated mines.

STANDARD: Prepared ambush site before arrival of enemy convoy. Surprised enemy forces. Forced enemy march element to halt in kill zone. Killed, wounded, or captured enemy personnel and destroyed all vehicles and equipment. Consolidated and withdrew from the area on order. Results of the mission were reported to headquarters.

ELEMENT: SATELLITE COMMS TEAM

TASK: Prepare the AN/TSQ-190 (V) Trojan Spirit for Deployment (34-4-1200)

(FM 34-10) (FM 34-1)

ITERATION: 1 2 3 4 5 M (Circle)

COMMANDER/LEADER ASSESSMENT: T P U (Circle)

CONDITIONS: The communications central team supporting the analysis and control element, received an operations order, requiring deployment. Hazards such as nuclear, biological, or chemical environment, limited visibility, night, inclement weather and opposing force may exist. Some iterations of this task should be performed in MOPP4.

TASK STANDARDS: Departed with all necessary equipment and supplies as specified by the operations order and the unit tactical standing operating procedures.

TASK STEPS AND PERFORMANCE MEASURES	GO	NO-GO
* 1. Plan for deployment. a. Receive the order to prepare for deployment. b. Sign for communications security equipment. c. Check preventive maintenance checks and services. d. Conduct a final check of the load plan. e. Ensure all sensitive items are secure. f. Receive circuit information.		
 2. Prepare for deployment. a. Perform preventive maintenance checks and services on the AN/TSQ-190 (V) and prime mover. b. Perform preventive maintenance checks on the spare equipment and mobile antenna platform. c. Install all communications security equipment. d. Tighten any loose connectors. e. Load deployable classes of supply and equipment in accordance with standardized load plans. f. Load all camouflage and camouflage support systems (when applicable). g. Load any additional equipment into the support vehicle (when applicable). h. Load the basic issue items kit into the support vehicle. 		
3. Conduct the move to the assembly point.		

TASK PERFORMANCE / EVALUATION SUMMARY BLOCK							
ITERATION	1	2	3	4	5	M	TOTAL
TOTAL TASK STEPS EVALUATED							
TOTAL TASK STEPS "GO"							
TRAINING STATUS "GO"/"NO-GO"							

[&]quot;*" indicates a leader task step.

Task Number	Task Title	References
071-326-3013(SL3)	CONDUCT A TACTICAL ROAD MARCH	STP 21-24-SMCT
071-326-5502(SL2)	Issue a Fragmentary Order	STP 21-24-SMCT
071-326-5503(SL2)	Issue a Warning Order	STP 21-24-SMCT
071-329-1019(SL2)	Use a Map Overlay	STP 21-24-SMCT
071-329-1030(SL1)	Navigate from One Point on the Ground to Another Point While Mounted	STP 21-1-SMCT
071-710-0006(SL1)	Plan Use of Night Vision Devices	STP 21-1-SMCT
091-CLT-4029(SL2)	Supervise Preventive Maintenance Checks and Services (PMCS)	STP 21-24-SMCT
101-92Y-0006(SL2)	Inspect equipment for accountability, cleanliness, and serviceability	STP 21-24-SMCT
113-637-2001(SL1)	Communicate via a Tactical Radio	STP 21-1-SMCT
551-721-1352	PERFORM VEHICLE PREVENTIVE MAINTENANCE CHECKS AND SERVICES (PMCS)	STP 21-1-SMCT
850-001-2000(SL2)	Employ Accident Prevention Measures and Risk Mgt Process	STP 21-24-SMCT
850-001-3001(SL3)	Control Mission Safety Hazard	STP 21-24-SMCT

SUPPORTING COLLECTIVE TASKS: NONE

OPFOR TASKS AND STANDARDS

TASK: Conduct Air Attacks (34-OPFOR-1006)

CONDITION: OPFOR elements in the rear area have forwarded the coordinates of enemy facilities/elements. OPFOR aircraft have been dispatched to attack enemy installations or convoys.

STANDARD: Support sites, command and control facilities, and/or convoys were located. Attack runs on designated targets were conducted. Enemy equipment, supplies, and vehicles were destroyed and enemy personnel were killed.

TASK: Disrupt Enemy Movement and Operations Using Persistent and Non-Persistent Chemical Weapons (34-OPFOR-1001)

CONDITION: Conventional artillery weapons or aircraft are available to deliver chemical weapons. Routes and key bases in the rear area have been selected.

STANDARD: Chemical agents were delivered into targeted areas. The movement of enemy supplies and equipment to forward areas was delayed by disrupting command and control systems. Enemy movement was successfully channeled into predesignated ambush areas. Enemy supplies and equipment were contaminated. A high rate of casualties was inflicted on enemy forces.

TASK: Disrupt Enemy Movement and Operations Using Tactical Nuclear Weapons (34-OPFOR-1002)

CONDITION: Orders have been received to use tactical nuclear weapons in the enemy's rear. Key locations have been identified.

STANDARD: Tactical nuclear missiles were delivered on target. Movement of equipment and supplies was disrupted or delayed to forward areas. Enemy equipment and supplies were destroyed. A high rate of nuclear casualties was inflicted among enemy troops.

TASK: Conduct Hasty Ambush (34-OPFOR-1003)

CONDITION: OPFOR element is moving in a concealed area when an enemy element is reported moving along an adjacent route.

STANDARD: The ambush site was prepared before the arrival of enemy element. The enemy force was surprised and casualties were inflicted within the designated kill zone. Delayed enemy march element from reaching its specified destination. Withdrew, on order, within two minutes of ambush initiation. Reported results of mission to headquarters.

TASK: Conduct Raid (34-OPFOR-1009)

CONDITION: OPFOR element has occupied an objective rally point and has orders to conduct a raid on a rear area base.

STANDARD: Enemy forces were surprised. Assaulted enemy support base and accomplished assigned tasks. Specified equipment and supplies were destroyed. Decisive engagement was avoided. All personnel were withdrawn from the area within the prescribed time. The collected intelligence data satisfied the Priority Intelligence Requirements.

ELEMENT: SATELLITE COMMS TEAM

TASK: Establish the Operational Site (Trojan Spirit) (34-4-1201)

(FM 34-10) (FM 34-1)

ITERATION: 1 2 3 4 5 M (Circle)

COMMANDER/LEADER ASSESSMENT: T P U (Circle)

CONDITIONS: The communications central team supporting the analysis and control element will set up their equipment. Hazards such as a nuclear, biological, or chemical environment, limited visibility, night, inclement weather and opposing force may exist. Some iterations of this task should be performed in MOPP4.

TASK STANDARDS: The communications central team arrived at the operational location by the time specified in the operations order and was operational within 30 minutes without use of camouflage.

TASK STEPS AND PERFORMANCE MEASURES	GO	NO-GO
 * 1. Select the specific communications central team site. The site will: a. Be relatively level and allow for vehicle movement; b. Have no overhead obstructions; c. Consist of at least a 10 x 10 meter area; d. Be able to support the weight of two vehicles, Mobile Antenna Platform (MAP), and allow proper grounding (address soil classification); e. Permit line of sight communications with other deployed elements; f. Have at least two routes of egress from opposing force elements. 		
* 2. Confirm site location through the on-board global positioning system.		
Position the support vehicle within 10 meters of the communications central team set-up.		
 4. Prepare AN/TSQ 190 (V) for operations. a. Level MAP while observing indicators on stabilizer arms. b. Install MAP. c. Ground all equipment and primary heavy shelter. d. Connect electrical cables to MAP. e. Connect signal cables to MAP. f. Power up the tunnel generator. g. Verify main circuit breaker, on primary heavy shelter power entry panel, is in the tunnel generator position. h. Verify the tunnel generator indicates 60 degrees. i. Ensure the voltage indicates 115 volts. j. Ensure amperes indicate 60 (Sixty). k. Set MAIN circuit breaker to ON. l. Verify primary heavy shelter power entry panel green OK indicator is illuminated. Red VOLT, PHASE, and FREQUENCY indicators are off. m. (AT MAP) Set circuits to ON in sequences; MAIN, CONVENIENCE, LNA/WG, SSPA?LIGHT> n. Position antenna dish at initial 5 degrees. o. Pull pin set in engage position, set to approximate position of satellite. 		
 Conduct preparations of the primary heavy shelter for operations. Emplace ladder to rear of shelter. Turn on MAIN POWER, and TECH POWER. 		

TASK STEPS AND PERFORMANCE MEASURES	GO	NO-GO
 c. Monitor voltage, current, and frequency being supplied to the system. d. Turn on the global positioning system. e. Remove green U link patch from patch. f. Turn on equipment in sequence. 		
6. Power up analyst workstation.		
7. Power up equipment in the red process racks.		
 8. Configure primary heavy shelter auxiliary. a. Install the dome antenna. b. Install the commander's tactical terminal hybrid receive only line of sight antenna. c. Configure the digital subscriber voice terminal. d. Configure and load KY-68. e. Configure 3251 modems (if applicable). f. Configure 2510 modems (if applicable). g. Configure DNE 9030T printer. h. Configure CPC 5000 Notebook. 		
 Set up the red processing equipment. a. Program DPMUX 2048AT 16 Multiplexer. b. Load and configure the KIV-7. c. Program the TSP 9100A Fax. d. Configure KY 68 (digital subscriber voice terminal). 		
 10. Set up the radio frequency/satellite communications. a. Configure the HP-8562A spectrum analyzer. b. Configure up/down converters. c. Set up and configure satellite communications modem. d. Configure the antenna control unit. 		

TASK PERFORMANCE / EVALUATION SUMMARY BLOCK							
ITERATION	1	2	3	4	5	M	TOTAL
TOTAL TASK STEPS EVALUATED							
TOTAL TASK STEPS "GO"							
TRAINING STATUS "GO"/"NO-GO"							

[&]quot;*" indicates a leader task step.

Task Number	Task Title	References
052-191-1362(SL1)	CAMOUFLAGE EQUIPMENT	STP 21-1-SMCT
071-326-3013(SL3)	CONDUCT A TACTICAL ROAD MARCH	STP 21-24-SMCT
071-329-1019(SL2)	Use a Map Overlay	STP 21-24-SMCT
071-329-1030(SL1)	Navigate from One Point on the Ground to Another Point While Mounted	STP 21-1-SMCT
091-CLT-4029(SL2)	Supervise Preventive Maintenance Checks and Services (PMCS)	STP 21-24-SMCT
101-92Y-0006(SL2)	Inspect equipment for accountability, cleanliness, and serviceability	STP 21-24-SMCT
850-001-2000(SL2)	Employ Accident Prevention Measures and Risk Mgt Process	STP 21-24-SMCT

Task NumberTask TitleReferences850-001-3001(SL3)Control Mission Safety HazardSTP 21-24-SMCT

SUPPORTING COLLECTIVE TASKS: NONE

OPFOR TASKS AND STANDARDS

TASK: Disrupt Enemy Movement and Operations Using Persistent and Non-Persistent Chemical Weapons (34-OPFOR-1001)

CONDITION: Conventional artillery weapons or aircraft are available to deliver chemical weapons. Routes and key bases in the rear area have been selected.

STANDARD: Chemical agents were delivered into targeted areas. The movement of enemy supplies and equipment to forward areas was delayed by disrupting command and control systems. Enemy movement was successfully channeled into predesignated ambush areas. Enemy supplies and equipment were contaminated. A high rate of casualties was inflicted on enemy forces.

TASK: Conduct Air Attacks (34-OPFOR-1006)

CONDITION: OPFOR elements in the rear area have forwarded the coordinates of enemy facilities/elements. OPFOR aircraft have been dispatched to attack enemy installations or convoys.

STANDARD: Support sites, command and control facilities, and/or convoys were located. Attack runs on designated targets were conducted. Enemy equipment, supplies, and vehicles were destroyed and enemy personnel were killed.

TASK: Conduct Terrorist and Saboteur Attacks (34-OPFOR-1013)

CONDITION: OPFOR dispatches small team(s) into enemy rear area to disrupt support operations.

STANDARD: Rear support bases and command and control facilities were located. Rear area support operations were delayed and disrupted. Rear area bases were infiltrated to conduct sabotage and terrorist activities. Supplies and equipment were destroyed and casualties were inflicted.

TASK: Conduct Aerial Reconnaissance (34-OPFOR-1007)

CONDITION: OPFOR HQ requires intelligence on the location and identification of enemy elements. Aircraft is dispatched to take photographs and conduct a visual inspection of enemy area.

STANDARD: Located and photographed enemy positions in assigned sectors, to include: support and storage bases and command and control facilities. Visual checks were conducted when possible. The enemy was not engaged. Priority Intelligence Requests and other Information Requirements were reported to OPFOR HQ.

TASK: Disrupt Enemy Movement and Operations Using Tactical Nuclear Weapons (34-OPFOR-1002)

CONDITION: Orders have been received to use tactical nuclear weapons in the enemy's rear. Key locations have been identified.

STANDARD: Tactical nuclear missiles were delivered on target. Movement of equipment and supplies was disrupted or delayed to forward areas. Enemy equipment and supplies were destroyed. A high rate of nuclear casualties was inflicted among enemy troops.

TASK: Conduct Hasty Ambush (34-OPFOR-1003)

CONDITION: OPFOR element is moving in a concealed area when an enemy element is reported moving along an adjacent route.

STANDARD: The ambush site was prepared before the arrival of enemy element. The enemy force was surprised and casualties were inflicted within the designated kill zone. Delayed enemy march element from reaching its specified destination. Withdrew, on order, within two minutes of ambush initiation. Reported results of mission to headquarters.

TASK: Conduct Raid (34-OPFOR-1009)

CONDITION: OPFOR element has occupied an objective rally point and has orders to conduct a raid on a rear area base.

STANDARD: Enemy forces were surprised. Assaulted enemy support base and accomplished assigned tasks. Specified equipment and supplies were destroyed. Decisive engagement was avoided. All personnel were withdrawn from the area within the prescribed time. The collected intelligence data satisfied the Priority Intelligence Requirements.

TASK: Conduct Deliberate Ambush (34-OPFOR-1004)

CONDITION: OPFOR element is operating along an enemy major supply route. Intelligence has reported an enemy convoy approaching the element. Headquarters has ordered complete destruction of the march element. The march element is approximately fifteen minutes from the ambush point. OPFOR element possesses automatic weapons, anti-armor weapons, and command detonated mines.

STANDARD: Prepared ambush site before arrival of enemy convoy. Surprised enemy forces. Forced enemy march element to halt in kill zone. Killed, wounded, or captured enemy personnel and destroyed all vehicles and equipment. Consolidated and withdrew from the area on order. Results of the mission were reported to headquarters.

ELEMENT: SATELLITE COMMS TEAM

TASK: Prepare the AN/TSQ-190 (V) for Operation (Trojan Spirit) (34-4-1202)

(FM 34-10) (FM 34-1)

ITERATION: 1 2 3 4 5 M (Circle)

COMMANDER/LEADER ASSESSMENT: T P U (Circle)

CONDITIONS: The communications central team, supporting the analysis and control element, has established an operational site. Hazards such as a nuclear, biological, or chemical environment, night and limited visibility problems, inclement weather, and opposing force may exist. Some iterations of this task should be performed in MOPP4.

TASK STANDARDS: Prepared all equipment and became operational within 30 minutes.

TASK STEPS AND PERFORMANCE MEASURES	GO	NO-GO
Prepare the AN/TSQ-190(V) for operation. a. Acquire the satellite. b. Communicate with SPACENET and fine tune signal. c. Communicate with Ft. Belvoir for crypto link. d. Monitor the mobile antenna platform/satellite tracking equipment. e. Monitor the transmit/receive carrier signal level.		
 Prepare the primary heavy shelter equipment for operation. a. Operate the UNIX workstation. b. Operate the digital voice compression telephone. c. Operate the 9100A facsimile. d. Operate the HP 1200/PS printer. 		
 3. Connect external connections. a. Configure the remote workstation. b. Configure the remote notebook computer. c. Configure the red sensitive compartmented information external subscriber. d. Configure the black external subscriber. e. Configure the red collateral external subscriber. f. Configure the black collateral subscriber. g. Configure the ultra high frequency satellite communications system. 		

TASK PERFORMANCE / EVALUATION SUMMARY BLOCK							
ITERATION	1	2	3	4	5	M	TOTAL
TOTAL TASK STEPS EVALUATED							
TOTAL TASK STEPS "GO"							
TRAINING STATUS "GO"/"NO-GO"							

[&]quot;*" indicates a leader task step.

SUPPORTING INDIVIDUAL TASKS

Task NumberTask TitleReferences850-001-2000(SL2)Employ Accident Prevention Measures and
Risk Mgt ProcessSTP 21-24-SMCT

Task NumberTask TitleReferences850-001-3001(SL3)Control Mission Safety HazardSTP 21-24-SMCT

SUPPORTING COLLECTIVE TASKS: NONE

OPFOR TASKS AND STANDARDS

TASK: Conduct Air Attacks (34-OPFOR-1006)

CONDITION: OPFOR elements in the rear area have forwarded the coordinates of enemy facilities/elements. OPFOR aircraft have been dispatched to attack enemy installations or convoys.

STANDARD: Support sites, command and control facilities, and/or convoys were located. Attack runs on designated targets were conducted. Enemy equipment, supplies, and vehicles were destroyed and enemy personnel were killed.

TASK: Disrupt Enemy Movement and Operations Using Persistent and Non-Persistent Chemical Weapons (34-OPFOR-1001)

CONDITION: Conventional artillery weapons or aircraft are available to deliver chemical weapons. Routes and key bases in the rear area have been selected.

STANDARD: Chemical agents were delivered into targeted areas. The movement of enemy supplies and equipment to forward areas was delayed by disrupting command and control systems. Enemy movement was successfully channeled into predesignated ambush areas. Enemy supplies and equipment were contaminated. A high rate of casualties was inflicted on enemy forces.

TASK: Conduct Aerial Reconnaissance (34-OPFOR-1007)

CONDITION: OPFOR HQ requires intelligence on the location and identification of enemy elements. Aircraft is dispatched to take photographs and conduct a visual inspection of enemy area.

STANDARD: Located and photographed enemy positions in assigned sectors, to include: support and storage bases and command and control facilities. Visual checks were conducted when possible. The enemy was not engaged. Priority Intelligence Requests and other Information Requirements were reported to OPFOR HQ.

TASK: Disrupt Enemy Movement and Operations Using Tactical Nuclear Weapons (34-OPFOR-1002)

CONDITION: Orders have been received to use tactical nuclear weapons in the enemy's rear. Key locations have been identified.

STANDARD: Tactical nuclear missiles were delivered on target. Movement of equipment and supplies was disrupted or delayed to forward areas. Enemy equipment and supplies were destroyed. A high rate of nuclear casualties was inflicted among enemy troops.

TASK: Conduct Hasty Ambush (34-OPFOR-1003)

CONDITION: OPFOR element is moving in a concealed area when an enemy element is reported moving along an adjacent route.

STANDARD: The ambush site was prepared before the arrival of enemy element. The enemy force was surprised and casualties were inflicted within the designated kill zone. Delayed enemy march element from reaching its specified destination. Withdrew, on order, within two minutes of ambush initiation. Reported results of mission to headquarters.

TASK: Conduct Raid (34-OPFOR-1009)

CONDITION: OPFOR element has occupied an objective rally point and has orders to conduct a raid on a rear area base.

STANDARD: Enemy forces were surprised. Assaulted enemy support base and accomplished assigned tasks. Specified equipment and supplies were destroyed. Decisive engagement was avoided. All personnel were withdrawn from the area within the prescribed time. The collected intelligence data satisfied the Priority Intelligence Requirements.

ELEMENT: INTERROGATION TM

TASK: Establish Interrogation Site (34-5-0205)

(FM 34-52)

ITERATION: 1 2 3 4 5 M (Circle)

COMMANDER/LEADER ASSESSMENT: T P U (Circle)

CONDITIONS: Human intelligence collection team (interrogators) have been tasked to establish an enemy prisoner of war (EPW)/detainee interrogation site within a facility. The facility is already constructed at a location determined by the commander. A unit standing operating procedures (SOP), and logistical and personnel support are available. Some iterations of this task should be performed in MOPP4.

TASK STANDARDS: The interrogation site was established within the facility and coordination for logistical and personnel support was accomplished IAW commander's guidance and the SOP.

TASK STEPS AND PERFORMANCE MEASURES	GO	NO-GO
 * 1. Team leader receives a briefing from higher headquarters and briefs the team. Note: The interrogation facility is normally collocated with a holding area. The actual construction of the interrogation facility and holding area is the responsibility of the engineers. Security of the facility and handling of EPW/detainees is the responsibility of the military police. a. Brief the team on number of EPW/detainees, the desired goals of the interrogation, and the concept of operation. b. Brief the team on procedures to obtain fuel, repair parts, various classes of supplies, transportation, engineering and military police support as needed to sustain and maintain interrogation operations. 		
 Team establishes areas within the interrogation facility. a. Establish the following: (1) Team operations area. (2) Screening area. (3) Document exploitation area. (4) Interrogation area (in booths or rooms if available). 		
* 3. Develop a diagram of the interrogation site indicating location of key areas and other information.		
 * 4. Team chief coordinates with holding area OIC. a. Coordinate for guards to accompany EPW or detainees throughout the screening and interrogation. b. Coordinate the routes and procedures to be used when moving EPWs/detainees between the latrine, holding area, screening area, and the interrogation area. c. Maintain a log of coordination actions taken to date. 		
 * 5. Team chief coordinates moral, welfare, and recreation support for soldiers. a. Coordinate preventive and routine medical care. b. Arrange distribution and collection of personal mail. c. Coordinate hot "A" rations in the ration cycle. d. Make provisions and time for personal hygiene and showers. e. Conduct physical conditioning program. f. Coordinate fuel, prescribed load list, and maintenance requirements. 		

TASK STEPS AND PERFORMANCE MEASURES	GO	NO-GO
 * 6. Team chief reports when team is ready to begin operations. a. Meet with team members to ensure site is set up as directed. b. Inform higher headquarters and holding area OIC the site is established and interrogation operations can begin. c. Request from the supported unit or higher headquarters any additional support required. 		

TASK PERFORMANCE / EVALUATION SUMMARY BLOCK							
ITERATION	1	2	3	4	5	М	TOTAL
TOTAL TASK STEPS EVALUATED							
TOTAL TASK STEPS "GO"							
TRAINING STATUS "GO"/"NO-GO"							

[&]quot;*" indicates a leader task step.

Task NumberTask TitleReferences191-376-4100(SL2)Perform EPW/CI Security and Control
Activities at an EPW/CI CAMPSTP 21-24-SMCT

SUPPORTING COLLECTIVE TASKS: NONE

OPFOR TASKS AND STANDARDS

TASK: Disrupt Enemy Movement and Operations Using Persistent and Non-Persistent Chemical Weapons (34-OPFOR-1001)

CONDITION: Conventional artillery weapons or aircraft are available to deliver chemical weapons. Routes and key bases in the rear area have been selected.

STANDARD: Chemical agents were delivered into targeted areas. The movement of enemy supplies and equipment to forward areas was delayed by disrupting command and control systems. Enemy movement was successfully channeled into predesignated ambush areas. Enemy supplies and equipment were contaminated. A high rate of casualties was inflicted on enemy forces.

TASK: Conduct Aerial Reconnaissance (34-OPFOR-1007)

CONDITION: OPFOR HQ requires intelligence on the location and identification of enemy elements. Aircraft is dispatched to take photographs and conduct a visual inspection of enemy area.

STANDARD: Located and photographed enemy positions in assigned sectors, to include: support and storage bases and command and control facilities. Visual checks were conducted when possible. The enemy was not engaged. Priority Intelligence Requests and other Information Requirements were reported to OPFOR HQ.

TASK: Disrupt Enemy Movement and Operations Using Tactical Nuclear Weapons (34-OPFOR-1002)

CONDITION: Orders have been received to use tactical nuclear weapons in the enemy's rear. Key locations have been identified.

STANDARD: Tactical nuclear missiles were delivered on target. Movement of equipment and supplies was disrupted or delayed to forward areas. Enemy equipment and supplies were destroyed. A high rate of nuclear casualties was inflicted among enemy troops.

TASK: Disrupt Friendly Defensive Operations (34-OPFOR-1014)

CONDITION: Friendly forces are establishing local defensive positions and obstacles. OPFOR element receives orders to harass and disrupt these efforts. OPFOR has offensive air support and NBC weapons available.

STANDARD: OPFOR element located and penetrated friendly positions and caused a halt or disruption in work being completed on defenses.

TASK: Conduct Terrorist and Saboteur Attacks (34-OPFOR-1013)

CONDITION: OPFOR dispatches small team(s) into enemy rear area to disrupt support operations.

STANDARD: Rear support bases and command and control facilities were located. Rear area support operations were delayed and disrupted. Rear area bases were infiltrated to conduct sabotage and terrorist activities. Supplies and equipment were destroyed and casualties were inflicted.

TASK: Conduct Hasty Ambush (34-OPFOR-1003)

CONDITION: OPFOR element is moving in a concealed area when an enemy element is reported moving along an adjacent route.

STANDARD: The ambush site was prepared before the arrival of enemy element. The enemy force was surprised and casualties were inflicted within the designated kill zone. Delayed enemy march element from reaching its specified destination. Withdrew, on order, within two minutes of ambush initiation. Reported results of mission to headquarters.

TASK: Conduct Raid (34-OPFOR-1009)

CONDITION: OPFOR element has occupied an objective rally point and has orders to conduct a raid on a rear area base.

STANDARD: Enemy forces were surprised. Assaulted enemy support base and accomplished assigned tasks. Specified equipment and supplies were destroyed. Decisive engagement was avoided. All personnel were withdrawn from the area within the prescribed time. The collected intelligence data satisfied the Priority Intelligence Requirements.

TASK: Conduct Deliberate Ambush (34-OPFOR-1004)

CONDITION: OPFOR element is operating along an enemy major supply route. Intelligence has reported an enemy convoy approaching the element. Headquarters has ordered complete destruction of the march element. The march element is approximately fifteen minutes from the ambush point. OPFOR element possesses automatic weapons, anti-armor weapons, and command detonated mines.

STANDARD: Prepared ambush site before arrival of enemy convoy. Surprised enemy forces. Forced enemy march element to halt in kill zone. Killed, wounded, or captured enemy personnel and destroyed all vehicles and equipment. Consolidated and withdrew from the area on order. Results of the mission were reported to headquarters.

ELEMENT: INTERROGATION TM

TASK: Conduct Interrogation Support Operations (34-5-0214)

(FM 34-52)

ITERATION: 1 2 3 4 5 M (Circle)

COMMANDER/LEADER ASSESSMENT: T P U (Circle)

CONDITIONS: The interrogation team is established at the brigade support area (BSA). The interrogation team will provide HUMINT collection support at the BSA and be prepared to provide direct support to deployed battalions. Communications have been established using the Counterintelligence/Human intelligence Automated Tool Set (CHATS) and FM radio. The commander's Priority Intelligence Request (PIR) are known and a unit standing operating procedure (SOP) is available. Some iterations of this task should be performed in MOPP4.

TASK STANDARDS: Performed screening, interrogation, and document exploitation IAW the commander's guidance and the unit SOP. Maintain records and files IAW unit SOP and commander's guidance.

TASK STEPS AND PERFORMANCE MEASURES	GO	NO-GO
 * 1. Team leader supervises the interrogation team. a. Provide Priority Intelligence Requirements (PIR) to all team members. b. Conduct regular checks with the brigade S2 to ensure latest PIR have been received. c. Conduct mission planning. 		
 Conduct EPW/detainee screening operations. Use CHATS database and digital camera to assist in screening process. Screen EPW/detainees as they arrive at the brigade collection point. Use linguists as needed to assist with screening. Identify high priority EPW/detainees to interrogate using PIR and team leader's guidance. 		
 Conduct interrogation operations. See FM 34-52 for detailed steps on approach, map tracking, questioning techniques, and termination of an interrogation. a. Interrogate EPW/detainees first that have the highest priority. b. Determine the language and fluency required for interrogation and use a linguist as necessary. c. Identify the best approach to use. d. Obtain background information and physical condition of the EPW/detainee. e. Interrogate, conduct map tracking, and terminate the interrogation. f. Gather all information obtained during the interrogation and write reports. 		
 * 4. Team chief monitors conduct of interrogations. a. Ensure Enemy Prisoners of war (EPW)/detainees are treated IAW the Geneva Conventions. b. Report violations through the chain of command. 		
 * 5. Team chief reports the status of interrogations to higher headquarters. a. Determine frequency, method, and format for reporting. b. Consolidate and forward all reports to higher headquarters or the supported unit using CHATS or FM radio. c. Immediately report loss of personnel or major end items. 		

TASK STEPS AND PERFORMANCE MEASURES	GO	NO-GO
d. Coordinate with supported unit for vehicle maintenance support, when		
required.		
Screen, categorize, exploit, and evacuate Captured Enemy Documents (CED). a. Inventory all incoming CED.		
 b. Compare incoming CEDs with the document transmittal forms and document tags that accompanied them. 		
 c. Identify all CEDs listed on the document transmittal forms but not on hand. 		
 d. Identify all CEDs with incomplete or missing document transmittal forms or document tags. 		
e. Initiate trace action on all missing CEDs.		
f. Document effort to trace missing CEDs.		
g. Scan each CED to determine its content.		
h. Extract and translate pertinent information from CEDs.		
i. Identify as category A all CEDs containing time-sensitive information that		
pertain to the team's PIR/IR. Electronically scan and transmit highly		
perishable documents and associated analytic notations to higher headquarters using CHATS.		
j. Identify as category B all CEDs that are encrypted, contain cryptographic		
information, or contain information relating to the enemy's communications systems.		
 k. Identify as category C all CEDs containing information, which is not time- sensitive and does not pertain to the team's PIR/IR. 		
 Identify as category D all CEDs that do not appear to contain any information of intelligence value. 		
m. Identify as Technical Documents (TECHDOC) all CEDs containing technical information associated with specific items of enemy equipment. In order to expedite their evacuation and exploitation, TECHDOC CEDs will receive the same processing priority as Category A CEDs.		
n. Report all PIR information to higher headquarters as soon as it is identified.		
 Group CEDs, prepare transmittal forms in order of priority, and evacuate to the next higher echelon. 		
7. Document interrogation activities.		
a. Establish records and files of interrogations, CED exploitation, and other		
interrogation operations IAW unit SOP and team leader's guidance.		
b. Record all events, which impact on the team's operations.		
c. Use CHATS to establish and maintain files where feasible.		

TASK PERFORMANCE / EVALUATION SUMMARY BLOCK							
ITERATION	1	2	3	4	5	M	TOTAL
TOTAL TASK STEPS EVALUATED							
TOTAL TASK STEPS "GO"							
TRAINING STATUS "GO"/"NO-GO"							

[&]quot;*" indicates a leader task step.

Task NumberTask TitleReferences113-637-2001(SL1)Communicate via a Tactical RadioSTP 21-1-SMCT121-004-1227ESTABLISH FILESSTP 34-97E1-SM

Task Number	Task Title	References
181-105-1001(SL1)	Comply with the Law of War and the Geneva and Hague Conventions	STP 21-1-SMCT
181-105-2001(SL2)	Enforce the Law of War and the Geneva and Hague Conventions	STP 21-24-SMCT
191-376-4101(SL2)	Process EPW/CI at Collecting Point or	STP 21-24-SMCT
301-337-3305	Holding Area. SELECT SOURCES AND ASSIGN PRIORITY OF INTERROGATION	STP 34-97E24-SM-TG
301-337-3308	ASSIGN INTERROGATION	STP 34-97E24-SM-TG
301-371-1000(SL1)	REPORT INTELLIGENCE INFORMATION	STP 34-97 E24-SW-TG
301-371-1000(SL1)	PROCESS CAPTURED MATERIEL	STP 21-1-SMCT
301-97E-1321	ACCOUNT FOR CAPTURED ENEMY	STP 34-97E1-SM
301-97E-1321	DOCUMENTS AND EQUIPMENT	31F 34-97 E1-3W
301-97E-1322	SCREEN CAPTURED ENEMY DOCUMENTS AND EQUIPMENT	STP 34-97E1-SM
301-97E-1323	TRANSLATE DOCUMENTS	STP 34-97E1-SM
301-97E-1324	EVACUATE CAPTURED ENEMY	STP 34-97E1-SM
	DOCUMENTS AND EQUIPMENT	
301-97E-1325	DETERMINE DISPOSITION OF	STP 34-97E1-SM
	DOCUMENTS CAPTURED WITH	
	EPW/DETAINEES	
301-97E-1400	PROCESS DOCUMENTS	STP 34-97E1-SM
301-97E-1401	SCREEN DOCUMENTS FOR	STP 34-97E1-SM
	INTELLIGENCE VALUE	
301-97E-1402	DETERMINE DISPOSITION OF SOURCE	STP 34-97E1-SM
	RELATED DOCUMENTS	
301-97E-1403	EXPLOIT DOCUMENTS	STP 34-97E1-SM
301-97E-1450	EXPLOIT OPEN SOURCE MATERIAL	STP 34-97E1-SM
301-97E-1451	CONDUCT AN INTERROGATION USING AN INTERPRETER	STP 34-97E1-SM
301-97E-1500	PREPARE A TACTICAL TRANSLATION REPORT	STP 34-97E1-SM
301-97E-1501	PREPARE A SPOT REPORT (IN SALUTE	STP 34-97E1-SM
301-97E-1502	FORMAT) PREPARE A TACTICAL INTERROGATION	STP 34-97E1-SM
	REPORT (TIR)	
301-97E-3309	ASSIGN DOCUMENT TRANSLATORS	STP 34-97E24-SM-TG
301-97E-3310	ASSIGN INTERPRETERS	STP 34-97E24-SM-TG
301-97E-4307	SUPERVISE INTERROGATION ACTIVITIES	STP 34-97E24-SM-TG
301-97E-4309	SUPERVISE INTERPRETATION ACTIVITIES	STP 34-97E24-SM-TG

SUPPORTING COLLECTIVE TASKS: NONE

OPFOR TASKS AND STANDARDS

TASK: Surrender to Capturing Unit on the Battlefield (34-OPFOR-1017)

CONDITION: Friendly forces capture OPFOR element in whole or in part during operations. OPFOR soldiers have documents/equipment of tactical value with them when captured.

STANDARD: OPFOR soldiers prevented capture of documents/equipment and consistently hindered efforts of friendly forces to search, segregate, and secure them.

TASK: Disrupt Enemy Movement and Operations Using Persistent and Non-Persistent Chemical Weapons (34-OPFOR-1001)

CONDITION: Conventional artillery weapons or aircraft are available to deliver chemical weapons. Routes and key bases in the rear area have been selected.

STANDARD: Chemical agents were delivered into targeted areas. The movement of enemy supplies and equipment to forward areas was delayed by disrupting command and control systems. Enemy movement was successfully channeled into predesignated ambush areas. Enemy supplies and equipment were contaminated. A high rate of casualties was inflicted on enemy forces.

TASK: Disrupt Enemy Movement and Operations Using Tactical Nuclear Weapons (34-OPFOR-1002)

CONDITION: Orders have been received to use tactical nuclear weapons in the enemy's rear. Key locations have been identified.

STANDARD: Tactical nuclear missiles were delivered on target. Movement of equipment and supplies was disrupted or delayed to forward areas. Enemy equipment and supplies were destroyed. A high rate of nuclear casualties was inflicted among enemy troops.

TASK: Gather Intelligence (34-OPFOR-1008)

CONDITION: OPFOR elements, operating in the rear area, are planning attacks on enemy bases. Information is needed before plans are finalized.

STANDARD: All Priority Intelligence Requests and other intelligence requirements were identified. Passed through any outpost, defensive wire, or warning device undetected. Moved to an observation point that offered cover and concealment and was close enough to gather required information. Gathered data, which answered intelligence requirements. Withdrew from area undetected. All information of value was reported to OPFOR headquarters.

TASK: Conduct Terrorist and Saboteur Attacks (34-OPFOR-1013)

CONDITION: OPFOR dispatches small team(s) into enemy rear area to disrupt support operations.

STANDARD: Rear support bases and command and control facilities were located. Rear area support operations were delayed and disrupted. Rear area bases were infiltrated to conduct sabotage and terrorist activities. Supplies and equipment were destroyed and casualties were inflicted.

TASK: Perform as a Paramilitary Official (34-OPFOR-1018)

CONDITION: The role player is familiar with the HUMINT mission and scenario.

STANDARD: The role player provides the unit with information, support, or authorization/approval to conduct operations. He/she acts IAW cultural norms established for the scenario. They behave IAW the personality developed for them in support of the scenario. The role player supports actions that do not conflict with his/her national or bureaucratic interests, personality, personal interests, or cultural norms. They also incorporate guidance given to them by the civil affairs planner. He/she stays in character at all times in the presence of BLUFOR.

TASK: Perform as a Government Official (34-OPFOR-1019)

CONDITION: The role player is familiar with the HUMINT mission and scenario.

STANDARD: The role player provides the unit with information, support, or authorization/approval to conduct operations. He/she acts IAW the cultural norms established for the scenario. They behave IAW the personality developed for them in support of the scenario. The role players support actions that do not conflict with his/her national or bureaucratic interests, personality, personal interests, or cultural norms. They also incorporate guidance given to them by the civil affairs planner. He/she stays in character at all times in the presence of BLUFOR.

TASK: Perform as a U.S. Government Official (34-OPFOR-1020)

CONDITION: The role player is familiar with the HUMINT mission and scenario.

STANDARD: The role player provides the unit with information, support, or authorization/approval to conduct operations. He/she acts IAW the cultural norms. They behave IAW the personality developed for them in support of the scenario. The role player supports actions that do not conflict with U.S. national or agency-specific bureaucratic interests, his/her personality or personal interests, cultural norms, or U.S. public opinion. They also incorporate guidance given to them by the civil affairs planner. He/she stays in character at all times in the presence of BLUFOR.

TASK: Perform as a Nongovernmental Organization (NGO) Representative (34-OPFOR-1021)

CONDITION: The role player is familiar with the HUMINT mission and scenario.

STANDARD: The role player provides the unit with information, support, or authorization/approval to conduct operations. He/she behaves IAW the personality developed for them in support of the scenario. They support actions that do not conflict with his/her organizational or bureaucratic interests, personality or personal interests, or international law. They also incorporate guidance given to them by the civil affairs planner. He/she stays in character at all times in the presence of BLUFOR.

TASK: Perform as a Civilian at Stage 1 (Pro Govt, Pro BLUFOR) (34-OPFOR-1022)

CONDITION: The role player is familiar wit the HUMINT mission and scenario.

STANDARD: The role player is extremely cooperative with BLUFOR. He/she is nonaggressive towards BLUFOR. They are fully compliant to BLUFOR commands, actively seeks out BLUFOR assistance and informs BLUFOR of all known OPFOR activities. The role player informs on suspected CLF operations, won't willingly assist OPFOR in any way unless placed in jeopardy of life. He/she is willing to overlook minor violations of ROE/Law of War. They act IAW the cultural norms established for the scenario. The role player behaves IAW the personality developed for them and stays in character at all times in the presence of the BLUFOR. He/she incorporates guidance given to him by COB site managers. They are fearful of a pointed weapon.

TASK: Perform as a Civilian at Stage 2 (Pro Govt to Neutral) (34-OPFOR-1023)

CONDITION: The role player is familiar the HUMINT mission and scenario.

STANDARD: The role player is cooperative with BLUFOR but tries to maintain a neutral facade. He/she is compliant with BLUFOR demands, but complains if BLUFOR violates ROE/Law of War. They only offer BLUFOR use of facilities if an emergency is present. They may pass information about OPFOR to BLUFOR if scripted, or if BLUFOR asks a relevant question. The role player accepts BLUFOR assistance. They won't allow OPFOR assistance or use of facilities unless threatened by force. They are fearful of pointed weapons. He/she acts IAW the cultural norms and behaves IAW the personality developed for them in support of the scenario. They incorporate guidance given to them by COB site managers. He/she stays in character at all times in the presence of BLUFOR.

TASK: Perform as a Civilian at Stage 3 (Neutral) (34-OPFOR-1024)

CONDITION: The role player is familiar with the HUMINT mission and scenario.

STANDARD: The role player is equally cooperative with BLUFOR and OPFOR. He/she will not give information openly to either BLUFOR and OPFOR unless event is directed by COB staff. They report violations of ROE/Law of Land Warfare to civil officials/role play press. He/she openly accepts support from either side. They avoid being overly friendly the BLUFOR and comply with BLUFOR demands, but does so grudgingly. They allow either BLUFOR or OPFOR to temporarily use facilities. He/she is fearful of pointed weapons. The role player acts IAW the cultural norms and behaves IAW the personality developed for them in support of the scenario. They incorporate guidance given to him by COB site managers. They stay in character at all times in the presence of BLUFOR.

TASK: Perform as a Civilian at Stage 4 (Neutral to Anti-government) (34-OPFOR-1025)

CONDITION: The role player is familiar with the HUMINT mission and scenario.

STANDARD: The role player is less cooperative with BLUFOR and is friendly to OPFOR. They will give information to OPFOR when approved by COB site manager. They also will give information to BLUFOR when approved by COB site manager. He/she actively reports any ROE violation in an agitated, boisterous manner. They are reluctantly compliant of BLUFOR demands. They give OPFOR any logistic support available in village. He/she is fearful but belligerent if weapons are pointed at them. He/she acts IAW the cultural norms and behaves IAW the personality developed for them in support of the scenario. They incorporate guidance given by COB site managers. They stay in character at all times in the presence of BLUFOR.

TASK: Perform as a Civilian at Stage 5 (Anti-government/Anti-BLUFOR) (34-OPFOR-1026)

CONDITION: The role player is familiar with the HUMINT mission and scenario.

STANDARD: The role player openly supports OPFOR and is anti-government and anti-BLUFOR. They actively work to frustrate BLUFOR goals. He/she is politically active and seeks to incite others. They give BLUFOR data to OPFOR and allow OPFOR to occupy facilities. They also support terrorist operations but do not actively participate. They will turn in to OPFOR who are pro-BLUFOR and refuses to let BLUFOR use facilities. They are non compliant to BLUFOR demands and is openly disobedient and protests BLUFOR activities. He/she is defiant towards pointed weapons. The role player acts IAW the cultural norms and behaves IAW the personality developed for them in support of the scenario. They incorporate guidance given by COB site managers. They stay in character at all times in the presence of BLUFOR.

TASK: Perform as a Dislocated Civilian (34-OPFOR-1027)

CONDITION: The role player is familiar with the HUMINT mission and scenario.

STANDARD: The role player provides BLUFOR with information and acts IAW the cultural norms established for the scenario. They behave IAW the personality developed for them in support of the scenario. He/she exhibits a strong desire to flee the area by the easiest, most direct route. Without positive control measures by BLUFOR, the role player moves onto MSRs and interferes with tactical operations. He/she will comply with BLUFOR guidance to move through area. However, they become frightened to the point of hysteria if BLUFOR insists on no passage through area or insists on travel through area role player knows is mined or held by OPFOR. They will, on direction of COB site manager, try to bypass or flee through BLUFOR traffic control measures. He/she flees at sound of warning shots and is prone to panic. They beg for mercy when confronted with pointed weapon and become hysterical if threatened. They stay in character at all times in the presence of BLUFOR.

TASK: Conduct Raid (34-OPFOR-1009)

CONDITION: OPFOR element has occupied an objective rally point and has orders to conduct a raid on a rear area base.

STANDARD: Enemy forces were surprised. Assaulted enemy support base and accomplished assigned tasks. Specified equipment and supplies were destroyed. Decisive engagement was avoided. All personnel were withdrawn from the area within the prescribed time. The collected intelligence data satisfied the Priority Intelligence Requirements.

ELEMENT: CITM

TASK: Perform Counterintelligence Operations (34-5-0915)

(<u>FM 34-60</u>) (AR 380-19) (AR 380-67) (AR 381-10) (FM 19-30) (FM 34-7-1)

ITERATION: 1 2 3 4 5 M (Circle)

COMMANDER/LEADER ASSESSMENT: T P U (Circle)

CONDITIONS: The counterintelligence team is supporting a tactical unit and is deployed in response to a mission tasking. Priority Intelligence Requirements (PIRs) and Specific Information Requirements (SIRs) are known. Sources to interview, incidents to investigate, automated information equipment (CHATS, Individual Tactical Reporting Tool, etc.) and standing operating procedures are available. Some iterations of this task should be performed in MOPP4.

TASK STANDARDS: Interviews were conducted, databases were updated, information was analyzed, assessments were conducted, and reports and products were created and disseminated in accordance with the standing operating procedures and higher headquarters guidance.

TASK STEPS AND PERFORMANCE MEASURES	GO	NO-GO
 Investigate events of CI interest in support of PIRs and SIRs. Coordinate with control element for guidance. Investigates the site of the terrorism, SAEDA, force protection, or sabotage (only if foreign directed) event. Establish rapport, interview subjects and witnesses as applicable. Determine possible follow-up interviews and intent to recontact if necessary Prepare and disseminate initial report and Force Protection Information Report (FPIR). Update databases. Conduct follow-up interviews and actions as necessary or directed by higher headquarters. 		
 Conduct screening and debriefing at an enemy prisoner of war site or a refugee checkpoint. a. Coordinate with military police and HUMINT collectors for location of area of operation. b. Interview prisoners or detainees.		
 3. Conduct liaison operations with host nation agencies and allied forces. a. Develop questions using PIRs and SIRs to ask prior to conducting liaison. b. Establish contact and build rapport. c. Use a linguist if necessary. d. Establish a shared work relationship. e. Assess the reliability of information gathered. f. Produce a Liaison Contact Report and forward to higher headquarters. 		

TASK STEPS AND PERFORMANCE MEASURES	GO	NO-GO
 4. Conduct Counterintelligence Force protection Source Operations (CFSO). a. Conduct spotting and assessing of potential sources. b. Interview potential lead. c. Requests source operation authority based on reliability, placement, and access of the contact. d. Develop security techniques and measures. e. Develop a communications plan. f. Prepare operational, coordination, and administrative reports. 		
 5. Conduct vulnerability assessment. a. Determine and assess the enemy HUMINT, IMINT, and SIGINT threat capabilities. b. Analyze friendly vulnerabilities against the enemy threat. c. Recommend countermeasures and deception to the threat. 		
 6. Conduct product development and CI analysis. a. Prepare CI reports (Contact Report, FPIR, Intelligence Information Report, CI Spot Report, etc.). b. Research information obtained and compare it against PIRs, SIRs, and current CI events. c. Analyze data for accuracy and timeliness. d. Create link diagrams, time event charts, association matrixes, and activity matrixes as appropriate. e. Prepare any additional graphic products or reports based upon requirement. f. Disseminate reports and developed products. g. Update products as necessary. 		
 7. Conduct database maintenance. a. Update database with current report information. b. Scrub database for duplicate records and information no longer required. c. Maintain CI maps and overlays with current information. d. Create backups of data tables and other important information. * Note: Team leader should conduct quality control of all reports and products produced by the team and conduct mission planning for all types of CI operations. 		

TASK PERFORMANCE / EVALUATION SUMMARY BLOCK							
ITERATION	1	2	3	4	5	М	TOTAL
TOTAL TASK STEPS EVALUATED							
TOTAL TASK STEPS "GO"							
TRAINING STATUS "GO"/"NO-GO"							

[&]quot;*" indicates a leader task step.

Task Number	Task Title	References
071-329-1019(SL2)	Use a Map Overlay	STP 21-24-SMCT
071-332-5000(SL3)	Prepare an Operation Overlay	STP 21-24-SMCT
071-332-5021(SL3)	Prepare a Situation Map	STP 21-24-SMCT
159-200-2020(SL4)	Integrate threat capabilities into mission planning.	STP 21-24-SMCT
301-371-1000(SL1)	REPORT INTELLIGENCE INFORMATION	STP 21-1-SMCT

Task NumberTask TitleReferences301-371-1050(SL1)IMPLEMENT OPERATIONS SECURITYSTP 21-1-SMCT

(OPSEC) MEASURES

SUPPORTING COLLECTIVE TASKS: NONE

OPFOR TASKS AND STANDARDS

TASK: Conduct Air Attacks (34-OPFOR-1006)

CONDITION: OPFOR elements in the rear area have forwarded the coordinates of enemy facilities/elements. OPFOR aircraft have been dispatched to attack enemy installations or convoys.

STANDARD: Support sites, command and control facilities, and/or convoys were located. Attack runs on designated targets were conducted. Enemy equipment, supplies, and vehicles were destroyed and enemy personnel were killed.

TASK: Conduct Aerial Reconnaissance (34-OPFOR-1007)

CONDITION: OPFOR HQ requires intelligence on the location and identification of enemy elements. Aircraft is dispatched to take photographs and conduct a visual inspection of enemy area.

STANDARD: Located and photographed enemy positions in assigned sectors, to include: support and storage bases and command and control facilities. Visual checks were conducted when possible. The enemy was not engaged. Priority Intelligence Requests and other Information Requirements were reported to OPFOR HQ.

TASK: Disrupt Enemy Movement and Operations Using Tactical Nuclear Weapons (34-OPFOR-1002)

CONDITION: Orders have been received to use tactical nuclear weapons in the enemy's rear. Key locations have been identified.

STANDARD: Tactical nuclear missiles were delivered on target. Movement of equipment and supplies was disrupted or delayed to forward areas. Enemy equipment and supplies were destroyed. A high rate of nuclear casualties was inflicted among enemy troops.

TASK: Conduct Sniper Operations (34-OPFOR-1005)

CONDITION: OPFOR element has received a sniper mission from headquarters. Snipers are assigned missions in the enemy rear area along major supply routes and near support sites.

STANDARD: Infiltrated enemy area of operations and set up a well-concealed location. Vehicle drivers or personnel on foot were engaged with short bursts of semiautomatic fire. Selected targets were killed or wounded. Prevented position from being discovered and evacuated the area without being detected. Results of the operation were reported to OPFOR headquarters.

TASK: Conduct Electronic Warfare (34-OPFOR-1012)

CONDITION: OPFOR employs collection and direction finding assets (ground and air), to monitor and locate enemy forces.

STANDARD: The positions of enemy command, intelligence, and logistics units were located. The locations of the positions were forwarded to OPFOR headquarters. Jamming signals were used against enemy radio receivers. Enemy radio nets were monitored and all information of intelligence value was reported to OPFOR HQ.

TASK: Surrender to Capturing Unit on the Battlefield (34-OPFOR-1017)

CONDITION: Friendly forces capture OPFOR element in whole or in part during operations. OPFOR soldiers have documents/equipment of tactical value with them when captured.

STANDARD: OPFOR soldiers prevented capture of documents/equipment and consistently hindered efforts of friendly forces to search, segregate, and secure them.

TASK: Perform as a Paramilitary Official (34-OPFOR-1018)

CONDITION: The role player is familiar with the HUMINT mission and scenario.

STANDARD: The role player provides the unit with information, support, or authorization/approval to conduct operations. He/she acts IAW cultural norms established for the scenario. They behave IAW the personality developed for them in support of the scenario. The role player supports actions that do not conflict with his/her national or bureaucratic interests, personality, personal interests, or cultural norms. They also incorporate guidance given to them by the civil affairs planner. He/she stays in character at all times in the presence of BLUFOR.

TASK: Perform as a Government Official (34-OPFOR-1019)

CONDITION: The role player is familiar with the HUMINT mission and scenario.

STANDARD: The role player provides the unit with information, support, or authorization/approval to conduct operations. He/she acts IAW the cultural norms established for the scenario. They behave IAW the personality developed for them in support of the scenario. The role players support actions that do not conflict with his/her national or bureaucratic interests, personality, personal interests, or cultural norms. They also incorporate guidance given to them by the civil affairs planner. He/she stays in character at all times in the presence of BLUFOR.

TASK: Perform as a U.S. Government Official (34-OPFOR-1020)

CONDITION: The role player is familiar with the HUMINT mission and scenario.

STANDARD: The role player provides the unit with information, support, or authorization/approval to conduct operations. He/she acts IAW the cultural norms. They behave IAW the personality developed for them in support of the scenario. The role player supports actions that do not conflict with U.S. national or agency-specific bureaucratic interests, his/her personality or personal interests, cultural norms, or U.S. public opinion. They also incorporate guidance given to them by the civil affairs planner. He/she stays in character at all times in the presence of BLUFOR.

TASK: Perform as a Nongovernmental Organization (NGO) Representative (34-OPFOR-1021)

CONDITION: The role player is familiar with the HUMINT mission and scenario.

STANDARD: The role player provides the unit with information, support, or authorization/approval to conduct operations. He/she behaves IAW the personality developed for them in support of the scenario. They support actions that do not conflict with his/her organizational or bureaucratic interests, personality or personal interests, or international law. They also incorporate guidance given to them by the civil affairs planner. He/she stays in character at all times in the presence of BLUFOR.

TASK: Perform as a Civilian at Stage 1 (Pro Govt, Pro BLUFOR) (34-OPFOR-1022)

CONDITION: The role player is familiar wit the HUMINT mission and scenario.

STANDARD: The role player is extremely cooperative with BLUFOR. He/she is nonaggressive towards BLUFOR. They are fully compliant to BLUFOR commands, actively seeks out BLUFOR assistance and informs BLUFOR of all known OPFOR activities. The role player informs on suspected CLF operations, won't willingly assist OPFOR in any way unless placed in jeopardy of life. He/she is willing to overlook minor violations of ROE/Law of War. They act IAW the cultural norms established for the scenario. The role player behaves IAW the personality developed for them and stays in character at all times in the presence of the BLUFOR. He/she incorporates guidance given to him by COB site managers. They are fearful of a pointed weapon.

TASK: Perform as a Civilian at Stage 2 (Pro Govt to Neutral) (34-OPFOR-1023)

CONDITION: The role player is familiar the HUMINT mission and scenario.

STANDARD: The role player is cooperative with BLUFOR but tries to maintain a neutral facade. He/she is compliant with BLUFOR demands, but complains if BLUFOR violates ROE/Law of War. They only offer BLUFOR use of facilities if an emergency is present. They may pass information about OPFOR to BLUFOR if scripted, or if BLUFOR asks a relevant question. The role player accepts BLUFOR assistance. They won't allow OPFOR assistance or use of facilities unless threatened by force. They are fearful of pointed weapons. He/she acts IAW the cultural norms and behaves IAW the personality developed for them in support of the scenario. They incorporate guidance given to them by COB site managers. He/she stays in character at all times in the presence of BLUFOR.

TASK: Perform as a Civilian at Stage 3 (Neutral) (34-OPFOR-1024)

CONDITION: The role player is familiar with the HUMINT mission and scenario.

STANDARD: The role player is equally cooperative with BLUFOR and OPFOR. He/she will not give information openly to either BLUFOR and OPFOR unless event is directed by COB staff. They report violations of ROE/Law of Land Warfare to civil officials/role play press. He/she openly accepts support from either side. They avoid being overly friendly the BLUFOR and comply with BLUFOR demands, but does so grudgingly. They allow either BLUFOR or OPFOR to temporarily use facilities. He/she is fearful of pointed weapons. The role player acts IAW the cultural norms and behaves IAW the personality developed for them in support of the scenario. They incorporate guidance given to him by COB site managers. They stay in character at all times in the presence of BLUFOR.

TASK: Perform as a Civilian at Stage 4 (Neutral to Anti-government) (34-OPFOR-1025)

CONDITION: The role player is familiar with the HUMINT mission and scenario.

STANDARD: The role player is less cooperative with BLUFOR and is friendly to OPFOR. They will give information to OPFOR when approved by COB site manager. They also will give information to BLUFOR when approved by COB site manager. He/she actively reports any ROE violation in an agitated, boisterous manner. They are reluctantly compliant of BLUFOR demands. They give OPFOR any logistic support available in village. He/she is fearful but belligerent if weapons are pointed at them. He/she acts IAW the cultural norms and behaves IAW the personality developed for them in support of the scenario. They incorporate guidance given by COB site managers. They stay in character at all times in the presence of BLUFOR.

TASK: Perform as a Civilian at Stage 5 (Anti-government/Anti-BLUFOR) (34-OPFOR-1026)

CONDITION: The role player is familiar with the HUMINT mission and scenario.

STANDARD: The role player openly supports OPFOR and is anti-government and anti-BLUFOR. They actively work to frustrate BLUFOR goals. He/she is politically active and seeks to incite others. They give BLUFOR data to OPFOR and allow OPFOR to occupy facilities. They also support terrorist operations but does not actively participate. They will turn in to OPFOR who are pro-BLUFOR and refuses to let BLUFOR use facilities. They are non compliant to BLUFOR demands and is openly disobedient and protests BLUFOR activities. He/she is defiant towards pointed weapons. The role player acts IAW the cultural norms and behaves IAW the personality developed for them in support of the scenario. They incorporate guidance given by COB site managers. They stay in character at all times in the presence of BLUFOR.

TASK: Perform as a Dislocated Civilian (34-OPFOR-1027)

CONDITION: The role player is familiar with the HUMINT mission and scenario.

STANDARD: The role player provides BLUFOR with information and acts IAW the cultural norms established for the scenario. They behave IAW the personality developed for them in support of the scenario. He/she exhibits a strong desire to flee the area by the easiest, most direct route. Without positive control measures by BLUFOR, the role player moves onto MSRs and interferes with tactical operations. He/she will comply with BLUFOR guidance to move through area. However, they become frightened to the point of hysteria if BLUFOR insists on no passage through area or insists on travel through area role player knows is mined or held by OPFOR. They will, on direction of COB site manager, try to bypass or flee through BLUFOR traffic control measures. He/she flees at sound of warning shots and is prone to panic. They beg for mercy when confronted with pointed weapon and becomes hysterical if threatened. They stay in character at all times in the presence of BLUFOR.

TASK: Conduct Raid (34-OPFOR-1009)

CONDITION: OPFOR element has occupied an objective rally point and has orders to conduct a raid on a rear area base.

STANDARD: Enemy forces were surprised. Assaulted enemy support base and accomplished assigned tasks. Specified equipment and supplies were destroyed. Decisive engagement was avoided. All personnel were withdrawn from the area within the prescribed time. The collected intelligence data satisfied the Priority Intelligence Requirements.

TASK: Disrupt Enemy Movement and Operations Using Persistent and Non-Persistent Chemical Weapons (34-OPFOR-1001)

CONDITION: Conventional artillery weapons or aircraft are available to deliver chemical weapons. Routes and key bases in the rear area have been selected.

STANDARD: Chemical agents were delivered into targeted areas. The movement of enemy supplies and equipment to forward areas was delayed by disrupting command and control systems. Enemy movement was successfully channeled into predesignated ambush areas. Enemy supplies and equipment were contaminated. A high rate of casualties was inflicted on enemy forces.

ELEMENT: INTERROGATION TM

TASK: Use a Linguist While Conducting an Interrogation (34-5-0917)

(<u>FM 34-52</u>) (AR 611-6)

ITERATION: 1 2 3 4 5 (Circle)

COMMANDER/LEADER ASSESSMENT: T P U (Circle)

CONDITIONS: Enemy prisoners of war (EPWs) or detainees, who require the use of a linguist to interrogate, are at a site and have knowledge of immediate tactical value. A HUMINT collector, a linguist, and a unit standing operating procedures (SOP) are available. This task should not be performed in MOPP. This task should not be trained in MOPP4.

TASK STANDARDS: The HUMINT collector used a linguist to interrogate the EPW/detainee. Information of immediate tactical value was obtained. The linguist was utilized IAW FM 34-52 and the unit SOP. The interrogation was evaluated and corrections to any deficiencies were recommended.

TASK STEPS AND PERFORMANCE MEASURES	GO	NO-GO
 Prepare a plan with the linguist. Inform the linguist of the current situation, the objectives of the interrogation, and the need to imitate attitude and tone of voice, so translations carry the same meaning and intent. Determine the type of approach and method (simultaneous or alternate) of translation to use. Inform the linguist of any information known about the EPW/detainee. If time permits, develop prepared questions to ask during the interrogation. Inform the linguist of the requirement to assist in the preparation of any report produced. 		
 2. Use the linguist during interrogation. a. Position the linguist and the EPW/detainee according to the approach used, fluency of the linguist, and cultural norms. See FM 34-52 for details on conducting an interrogation, approaches, positioning, and termination. b. Have the linguist tell the EPW/detainee to maintain eye contact with you and speak directly to you rather than to the linguist. c. Speak directly to the EPW/detainee as if you can speak the foreign language while the linguist translates your words using one of the two methods mentioned above. d. Both the interrogator and linguist make notes of the information being provided working as a team. e. Use a tape recorder to record the interrogation if available. Note: A video camera can also be used for recording but is considered more intrusive. It could cause the EPW/detainee to not provide information. It should be used dependent upon the importance of the information and situation. f. Have the linguist clarify anything not understood or conflicting before terminating the interrogation. g. Terminate the interrogation and compare notes with the linguist afterwards. 		
 * 3. Team leader evaluates the interrogation. a. Inform the interrogator and linguist what was performed correctly and incorrectly during the interrogation. b. If a recording of the interrogation was made, use it to illustrate any positive or negative comments. c. Make recommendations for correcting mistakes while using the linguist. 		

TASK PERFORMANCE / EVALUATION SUMMARY BLOCK							
						TOTAL	
TOTAL TASK STEPS EVALUATED							
TOTAL TASK STEPS "GO"							
TRAINING STATUS "GO"/"NO-GO"							

[&]quot;*" indicates a leader task step.

Task Number	Task Title	References
181-105-1001(SL1)	Comply with the Law of War and the Geneva and Hague Conventions	STP 21-1-SMCT
181-105-2001(SL2)	Enforce the Law of War and the Geneva and Hague Conventions	STP 21-24-SMCT
301-371-1000(SL1)	REPORT INTELLIGENCE INFORMATION	STP 21-1-SMCT
301-371-1050(SL1)	IMPLEMENT OPERATIONS SECURITY (OPSEC) MEASURES	STP 21-1-SMCT

SUPPORTING COLLECTIVE TASKS: NONE

OPFOR TASKS AND STANDARDS

TASK: Conduct Aerial Reconnaissance (34-OPFOR-1007)

CONDITION: OPFOR HQ requires intelligence on the location and identification of enemy elements. Aircraft is dispatched to take photographs and conduct a visual inspection of enemy area.

STANDARD: Located and photographed enemy positions in assigned sectors, to include: support and storage bases and command and control facilities. Visual checks were conducted when possible. The enemy was not engaged. Priority Intelligence Requests and other Information Requirements were reported to OPFOR HQ.

TASK: Disrupt Enemy Movement and Operations Using Tactical Nuclear Weapons (34-OPFOR-1002)

CONDITION: Orders have been received to use tactical nuclear weapons in the enemy's rear. Key locations have been identified.

STANDARD: Tactical nuclear missiles were delivered on target. Movement of equipment and supplies was disrupted or delayed to forward areas. Enemy equipment and supplies were destroyed. A high rate of nuclear casualties was inflicted among enemy troops.

TASK: Perform as a Paramilitary Official (34-OPFOR-1018)

CONDITION: The role player is familiar with the HUMINT mission and scenario.

STANDARD: The role player provides the unit with information, support, or authorization/approval to conduct operations. He/she acts IAW cultural norms established for the scenario. They behave IAW the personality developed for them in support of the scenario. The role player supports actions that do not conflict with his/her national or bureaucratic interests, personality, personal interests, or cultural norms. They also incorporate guidance given to them by the civil affairs planner. He/she stays in character at all times in the presence of BLUFOR.

TASK: Perform as a Government Official (34-OPFOR-1019)

CONDITION: The role player is familiar with the HUMINT mission and scenario.

STANDARD: The role player provides the unit with information, support, or authorization/approval to conduct operations. He/she acts IAW the cultural norms established for the scenario. They behave IAW the personality developed for them in support of the scenario. The role players support actions that do not conflict with his/her national or bureaucratic interests, personality, personal interests, or cultural norms. They also incorporate guidance given to them by the civil affairs planner. He/she stays in character at all times in the presence of BLUFOR.

TASK: Perform as a U.S. Government Official (34-OPFOR-1020)

CONDITION: The role player is familiar with the HUMINT mission and scenario.

STANDARD: The role player provides the unit with information, support, or authorization/approval to conduct operations. He/she acts IAW the cultural norms. They behave IAW the personality developed for them in support of the scenario. The role player supports actions that do not conflict with U.S. national or agency-specific bureaucratic interests, his/her personality or personal interests, cultural norms, or U.S. public opinion. They also incorporate guidance given to them by the civil affairs planner. He/she stays in character at all times in the presence of BLUFOR.

TASK: Perform as a Nongovernmental Organization (NGO) Representative (34-OPFOR-1021)

CONDITION: The role player is familiar with the HUMINT mission and scenario.

STANDARD: The role player provides the unit with information, support, or authorization/approval to conduct operations. He/she behaves IAW the personality developed for them in support of the scenario. They support actions that do not conflict with his/her organizational or bureaucratic interests, personality or personal interests, or international law. They also incorporate guidance given to them by the civil affairs planner. He/she stays in character at all times in the presence of BLUFOR.

TASK: Perform as a Civilian at Stage 1 (Pro Govt, Pro BLUFOR) (34-OPFOR-1022)

CONDITION: The role player is familiar wit the HUMINT mission and scenario.

STANDARD: The role player is extremely cooperative with BLUFOR. He/she is nonaggressive towards BLUFOR. They are fully compliant to BLUFOR commands, actively seeks out BLUFOR assistance and informs BLUFOR of all known OPFOR activities. The role player informs on suspected CLF operations, won't willingly assist OPFOR in any way unless placed in jeopardy of life. He/she is willing to overlook minor violations of ROE/Law of War. They act IAW the cultural norms established for the scenario. The role player behaves IAW the personality developed for them and stays in character at all times in the presence of the BLUFOR. He/she incorporates guidance given to him by COB site managers. They are fearful of a pointed weapon.

TASK: Perform as a Civilian at Stage 2 (Pro Govt to Neutral) (34-OPFOR-1023)

CONDITION: The role player is familiar the HUMINT mission and scenario.

STANDARD: The role player is cooperative with BLUFOR but tries to maintain a neutral facade. He/she is compliant with BLUFOR demands, but complains if BLUFOR violates ROE/Law of War. They only offer BLUFOR use of facilities if an emergency is present. They may pass information about OPFOR to BLUFOR if scripted, or if BLUFOR asks a relevant question. The role player accepts BLUFOR assistance. They won't allow OPFOR assistance or use of facilities unless threatened by force. They are fearful of pointed weapons. He/she acts IAW the cultural norms and behaves IAW the personality developed for them in support of the scenario. They incorporate guidance given to them by COB site managers. He/she stays in character at all times in the presence of BLUFOR.

TASK: Perform as a Civilian at Stage 3 (Neutral) (34-OPFOR-1024)

CONDITION: The role player is familiar with the HUMINT mission and scenario.

STANDARD: The role player is equally cooperative with BLUFOR and OPFOR. He/she will not give information openly to either BLUFOR or OPFOR unless event is directed by COB staff. They report violations of ROE/Law of Land Warfare to civil officials/role play press. He/she openly accepts support from either side. They avoid being overly friendly the BLUFOR and comply with BLUFOR demands, but does so grudgingly. They allow either BLUFOR or OPFOR to temporarily use facilities. He/she is fearful of pointed weapons. The role player acts IAW the cultural norms and behaves IAW the personality developed for them in support of the scenario. They incorporate guidance given to him by COB site managers. They stay in character at all times in the presence of BLUFOR.

TASK: Perform as a Civilian at Stage 4 (Neutral to Anti-government) (34-OPFOR-1025)

CONDITION: The role player is familiar with the HUMINT mission and scenario.

STANDARD: The role player is less cooperative with BLUFOR and is friendly to OPFOR. They will give information to OPFOR when approved by COB site manager. They also will give information to BLUFOR when approved by COB site manager. He/she actively reports any ROE violation in an agitated, boisterous manner. They are reluctantly compliant of BLUFOR demands. They give OPFOR any logistic support available in village. He/she is fearful but belligerent if weapons are pointed at them. He/she acts IAW the cultural norms and behaves IAW the personality developed for them in support of the scenario. They incorporate guidance given by COB site managers. They stay in character at all times in the presence of BLUFOR.

TASK: Perform as a Civilian at Stage 5 (Anti-government/Anti-BLUFOR) (34-OPFOR-1026)

CONDITION: The role player is familiar with the HUMINT mission and scenario.

STANDARD: The role player openly supports OPFOR and is anti-government and anti-BLUFOR. They actively work to frustrate BLUFOR goals. He/she is politically active and seeks to incite others. They give BLUFOR data to OPFOR and allow OPFOR to occupy facilities. They also support terrorist operations but does not actively participate. They will turn in to OPFOR who are pro-BLUFOR and refuses to let BLUFOR use facilities. They are non compliant to BLUFOR demands and is openly disobedient and protests BLUFOR activities. He/she is defiant towards pointed weapons. The role player acts IAW the cultural norms and behaves IAW the personality developed for them in support of the scenario. They incorporate guidance given by COB site managers. They stay in character at all times in the presence of BLUFOR.

TASK: Perform as a Dislocated Civilian (34-OPFOR-1027)

CONDITION: The role player is familiar with the HUMINT mission and scenario.

STANDARD: The role player provides BLUFOR with information and acts IAW the cultural norms established for the scenario. They behave IAW the personality developed for them in support of the scenario. He/she exhibits a strong desire to flee the area by the easiest, most direct route. Without positive control measures by BLUFOR, the role player moves onto MSRs and interferes with tactical operations. He/she will comply with BLUFOR guidance to move through area. However, they become frightened to the point of hysteria if BLUFOR insists on no passage through area or insists on travel through area role player knows is mined or held by OPFOR. They will, on direction of COB site manager, try to bypass or flee through BLUFOR traffic control measures. He/she flees at sound of warning shots and is prone to panic. They beg for mercy when confronted with pointed weapon and becomes hysterical if threatened. They stay in character at all times in the presence of BLUFOR.

ELEMENT: ANAL & CNTRL TM

TASK: Displace the Analysis and Control Team (ACT) (34-6-2018)

(<u>FM 34-80</u>) (FM 34-1) (FM 34-8)

ITERATION: 1 2 3 4 5 M (Circle)

COMMANDER/LEADER ASSESSMENT: T P U (Circle)

CONDITIONS: Given the brigade's operation or fragmentation order, the analysis and control team is deployed tactically in support of a brigade combat team, and load plans are on hand. There has been a change of mission resulting in a requirement to displace. Displacement must be in conjunction with the remainder of the brigade command post. Some iterations of this task should be performed in MOPP4.

TASK STANDARDS: Planned the setup and the move of the analysis and control team, reconnoitered the new site, prepared for movement, and conducted the move with the brigade command post at the appointed start point time in accordance with the tactical standing operating procedures.

TASK STEPS AND PERFORMANCE MEASURES	GO	NO-GO
 * 1. Plan the Analysis and Control Team (ACT) setup at the projected site location. a. Identify the projected ACT site on the map, considering mission, equipment, terrain, troops - time and civilian considerations and ACT-unique communications and connectivity requirements. b. Coordinate site location and availability with brigade S2, and headquarters company commander. c. Coordinate logistical support for the ACT with the brigade XO. d. Plan for operational continuity and recovery procedures in the event of the loss of contact with current operations while the ACT moves. (1) Coordinate for replacements and augmentees with the brigade and military intelligence battalion S1. (2) Coordinate for needed classes of supplies. 		
 * 2. Plan the move. Consider the following in any plan. a. Deferred maintenance and preventive maintenance checks and services. b. Deploying the primary load list. c. Briefing personnel on mission and details. d. Load plans. 		
The quartering party reconnoiters the new site in accordance with the S2, brigade quartering party plan, or standing operating procedures.		
 4. Prepare for deployment. a. Identify mission, threat, and area-specific requirements. b. Determine the readiness level/deployment status of available equipment and personnel. c. Upload in accordance with land, sea, rail, air, or convoy upload plans. 		
5. Conduct railhead, seaport, airhead, or convoy operations, as required.		

TASK PERFORMANCE / EVALUATION SUMMARY BLOCK							
ITERATION	1	2	3	4	5	M	TOTAL
TOTAL TASK STEPS EVALUATED							
TOTAL TASK STEPS "GO"							
TRAINING STATUS "GO"/"NO-GO"							

[&]quot;*" indicates a leader task step.

Task Number	Task Title	References
03-9003.03-0001	Supervise the Management of Accident Risk in Unit Operations	STP 21-II-MQS
		STP 21-I-MQS
04-3303.02-0037	Navigate While Mounted	STP 21-II-MQS
		STP 21-I-MQS
071-326-3002(SL1)	React to Indirect Fire While Mounted	STP 21-1-SMCT
071-326-3013(SL3)	CONDUCT A TACTICAL ROAD MARCH	STP 21-24-SMCT
071-326-5805(SL3)	Conduct a Route Reconnaissance Mission	STP 21-24-SMCT
071-329-1019(SL2)	Use a Map Overlay	STP 21-24-SMCT
071-329-1030(SL1)	Navigate from One Point on the Ground to Another Point While Mounted	STP 21-1-SMCT
071-410-0002(SL1)	React to Direct Fire While Mounted	STP 21-1-SMCT
071-410-0012(SL3)	Conduct Occupation of an Assembly Area	STP 21-24-SMCT
071-710-0006(SL1)	Plan Use of Night Vision Devices	STP 21-1-SMCT
091-CLT-4029(SL2)	Supervise Preventive Maintenance Checks and Services (PMCS)	STP 21-24-SMCT
113-637-2001(SL1)	Communicate via a Tactical Radio	STP 21-1-SMCT
551-88M-0001(SL3)	Lead a Convoy Serial/March Unit	STP 21-24-SMCT
551-88M-0005(SL1)	Operate a Vehicle in a Convoy	STP 21-1-SMCT
850-001-2000(SL2)	Employ Accident Prevention Measures and Risk Mgt Process	STP 21-24-SMCT
850-001-3001(SL3)	Control Mission Safety Hazard	STP 21-24-SMCT

SUPPORTING COLLECTIVE TASKS: NONE

OPFOR TASKS AND STANDARDS

TASK: Maintain Contact (34-OPFOR-1011)

CONDITION: OPFOR element is tactically engaged with enemy base defense forces. Enemy forces are withdrawing under pressure.

STANDARD: The enemy forces were engaged decisively. As the enemy withdrew, the unit or force advanced maintaining contact.

TASK: Conduct Air Attacks (34-OPFOR-1006)

CONDITION: OPFOR elements in the rear area have forwarded the coordinates of enemy facilities/elements. OPFOR aircraft have been dispatched to attack enemy installations or convoys.

STANDARD: Support sites, command and control facilities, and/or convoys were located. Attack runs on designated targets were conducted. Enemy equipment, supplies, and vehicles were destroyed and enemy personnel were killed.

TASK: Conduct Aerial Reconnaissance (34-OPFOR-1007)

CONDITION: OPFOR HQ requires intelligence on the location and identification of enemy elements. Aircraft is dispatched to take photographs and conduct a visual inspection of enemy area.

STANDARD: Located and photographed enemy positions in assigned sectors, to include: support and storage bases and command and control facilities. Visual checks were conducted when possible. The enemy was not engaged. Priority Intelligence Requests and other Information Requirements were reported to OPFOR HQ.

TASK: Disrupt Enemy Movement and Operations Using Tactical Nuclear Weapons (34-OPFOR-1002)

CONDITION: Orders have been received to use tactical nuclear weapons in the enemy's rear. Key locations have been identified.

STANDARD: Tactical nuclear missiles were delivered on target. Movement of equipment and supplies was disrupted or delayed to forward areas. Enemy equipment and supplies were destroyed. A high rate of nuclear casualties was inflicted among enemy troops.

TASK: Conduct Hasty Ambush (34-OPFOR-1003)

CONDITION: OPFOR element is moving in a concealed area when an enemy element is reported moving along an adjacent route.

STANDARD: The ambush site was prepared before the arrival of enemy element. The enemy force was surprised and casualties were inflicted within the designated kill zone. Delayed enemy march element from reaching its specified destination. Withdrew, on order, within two minutes of ambush initiation. Reported results of mission to headquarters.

TASK: Conduct Raid (34-OPFOR-1009)

CONDITION: OPFOR element has occupied an objective rally point and has orders to conduct a raid on a rear area base.

STANDARD: Enemy forces were surprised. Assaulted enemy support base and accomplished assigned tasks. Specified equipment and supplies were destroyed. Decisive engagement was avoided. All personnel were withdrawn from the area within the prescribed time. The collected intelligence data satisfied the Priority Intelligence Requirements.

TASK: Disrupt Enemy Movement and Operations Using Persistent and Non-Persistent Chemical Weapons (34-OPFOR-1001)

CONDITION: Conventional artillery weapons or aircraft are available to deliver chemical weapons. Routes and key bases in the rear area have been selected.

STANDARD: Chemical agents were delivered into targeted areas. The movement of enemy supplies and equipment to forward areas was delayed by disrupting command and control systems. Enemy movement was successfully channeled into predesignated ambush areas. Enemy supplies and equipment were contaminated. A high rate of casualties was inflicted on enemy forces.

ELEMENT: ANAL & CNTRL TM

TASK: Emplace the Analysis and Control Team (ACT) (34-6-2019)

(<u>FM 34-80</u>) (FM 34-1) (FM 34-8)

ITERATION: 1 2 3 4 5 M (Circle)

COMMANDER/LEADER ASSESSMENT: T P U (Circle)

CONDITIONS: Given an operational communications control set and an all source analysis system-remote workstation, the analysis and control team is tactically deployed in a theater of operations in support of a brigade combat team. The analysis and control team has been prepared for displacement and a new site has been selected and approved. Some iterations of this task should be performed in MOPP4.

TASK STANDARDS: The analysis and control team was operational in four hours and communications were established with the general support company operations center and/or division/brigade analysis and control element (As applicable).

TASK STEPS AND PERFORMANCE MEASURES	GO	NO-GO
Emplace the analysis and control team at the approved site by setting up all shelters, processors, and support equipment, and ensuring they are operational.		
 2. Establish internal analysis and control team communications. a. "Talk" Mode all source analysis system-remote workstation to all source analysis system-remote workstation. b. Use the communications control set to establish the interface between dissimilar systems, i.e., all source analysis system-remote workstation, all source terminal, single source terminal, mobile subscriber equipment/tactical packet network. 		
 * 3. Coordinate with the brigade signal officer to establish external communications on the mobile subscriber equipment link. a. Establish the telephone switchboard (SB-3614A) (optional). b. Establish intra-enclave communications via analyst mail over the local area network. c. Establish extra-enclave communications via all source terminal/single source terminal communications control set using the generic gateway protocol (if appropriate). d. Establish very high frequency communications via the: (1) Single channel ground and airborne radio system; (2) Digital communications terminal (AN/PSC-2). e. Establish ultra high frequency communications with forward sensors to include the: (1) ARC-164 Radio; (2) Tactical intelligence generation and evaluation relay; (3) Mobile integrated tactical terminal; (4) GOLDWING or Improved high frequency radio (if available); (5) Synthesized ultra high frequency computer controlled equipment sub system radio (a tactical exploitation of national capabilities radio which may not be available). 		
4. Analysis and control team establishes satellite communications links with authorized organizations and agencies. Systems supporting this effort include the:		

TASK STEPS AND PERFORMANCE MEASURES	GO	NO-GO
 a. TROJAN SPIRIT (joint worldwide information communications system or the warfighter's associate workstation); b. Mobile integrated tactical terminal (if deployed); c. Single channel tactical satellite radio. NOTE: Some units may deploy these assets, normally deployed with the analysis and control element, with the direct support military intelligence company in support of brigade operations. 		
 Analysis and control team establishes the joint tactical terminal using the QUICKFIX and/or guardrail common sensor for interconnectivity with the corps' intermediate processing facility (other systems may be substituted as required). 		
 Establish the common ground station, ground station module for interface with the joint surveillance target attack radar system and unmanned aerial vehicles (other systems may be substituted as required). 		

TASK PERFORMANCE / EVALUATION SUMMARY BLOCK								
ITERATION	1	2	3	4	5	М	TOTAL	
TOTAL TASK STEPS EVALUATED								
TOTAL TASK STEPS "GO"								
TRAINING STATUS "GO"/"NO-GO"								

[&]quot;*" indicates a leader task step.

Task Number	Task Title	References
052-191-1362(SL1)	CAMOUFLAGE EQUIPMENT	STP 21-1-SMCT
113-573-8006	USE AN AUTOMATED SIGNAL OPERATION INSTRUCTION (SOI)	STP 21-24-SMCT
113-637-2001(SL1)	Communicate via a Tactical Radio	STP 21-1-SMCT
850-001-2000(SL2)	Employ Accident Prevention Measures and Risk Mgt Process	STP 21-24-SMCT
850-001-3001(SL3)	Control Mission Safety Hazard	STP 21-24-SMCT

SUPPORTING COLLECTIVE TASKS: NONE

OPFOR TASKS AND STANDARDS

TASK: Disrupt Enemy Movement and Operations Using Persistent and Non-Persistent Chemical Weapons (34-OPFOR-1001)

CONDITION: Conventional artillery weapons or aircraft are available to deliver chemical weapons. Routes and key bases in the rear area have been selected.

STANDARD: Chemical agents were delivered into targeted areas. The movement of enemy supplies and equipment to forward areas was delayed by disrupting command and control systems. Enemy movement was successfully channeled into predesignated ambush areas. Enemy supplies and equipment were contaminated. A high rate of casualties was inflicted on enemy forces.

TASK: Conduct Air Attacks (34-OPFOR-1006)

CONDITION: OPFOR elements in the rear area have forwarded the coordinates of enemy facilities/elements. OPFOR aircraft have been dispatched to attack enemy installations or convoys.

STANDARD: Support sites, command and control facilities, and/or convoys were located. Attack runs on designated targets were conducted. Enemy equipment, supplies, and vehicles were destroyed and enemy personnel were killed.

TASK: Conduct Aerial Reconnaissance (34-OPFOR-1007)

CONDITION: OPFOR HQ requires intelligence on the location and identification of enemy elements. Aircraft is dispatched to take photographs and conduct a visual inspection of enemy area.

STANDARD: Located and photographed enemy positions in assigned sectors, to include: support and storage bases and command and control facilities. Visual checks were conducted when possible. The enemy was not engaged. Priority Intelligence Requests and other Information Requirements were reported to OPFOR HQ.

TASK: Disrupt Enemy Movement and Operations Using Tactical Nuclear Weapons (34-OPFOR-1002)

CONDITION: Orders have been received to use tactical nuclear weapons in the enemy's rear. Key locations have been identified.

STANDARD: Tactical nuclear missiles were delivered on target. Movement of equipment and supplies was disrupted or delayed to forward areas. Enemy equipment and supplies were destroyed. A high rate of nuclear casualties was inflicted among enemy troops.

TASK: Conduct Hasty Ambush (34-OPFOR-1003)

CONDITION: OPFOR element is moving in a concealed area when an enemy element is reported moving along an adjacent route.

STANDARD: The ambush site was prepared before the arrival of enemy element. The enemy force was surprised and casualties were inflicted within the designated kill zone. Delayed enemy march element from reaching its specified destination. Withdrew, on order, within two minutes of ambush initiation. Reported results of mission to headquarters.

TASK: Conduct Raid (34-OPFOR-1009)

CONDITION: OPFOR element has occupied an objective rally point and has orders to conduct a raid on a rear area base.

STANDARD: Enemy forces were surprised. Assaulted enemy support base and accomplished assigned tasks. Specified equipment and supplies were destroyed. Decisive engagement was avoided. All personnel were withdrawn from the area within the prescribed time. The collected intelligence data satisfied the Priority Intelligence Requirements.

ELEMENTS: GSR SQUAD (3 TEAMS)

CI TM

INTERROGATION TM

TASK: Move Tactically (Dismounted) (07-5-1107.34-0001)

(FM 90-13) (FM 90-8)

ITERATION: 1 2 3 4 5 M (Circle)

COMMANDER/LEADER ASSESSMENT: T P U (Circle)

CONDITIONS: The team has been inserted into a potentially hostile area of operation. Some iterations of this task should be performed in MOPP4.

TASK STANDARDS: The team moved on foot using the specified route to the objective area and arrived at the time and the destination specified in the order. The team remained undetected and maintained an accurate patrol log.

TASK STEPS AND PERFORMANCE MEASURES	GO	NO-GO
* 1. The team leader moves the team cross country		
1. The team leader moves the team cross-country. a. Studies route on the map before beginning team movement.		
b. Pinpoints present location within 200 meters.		
c. Controls navigation by checking his compass against the soldier's compass;		
and makes necessary corrections.		
d. Follows the planned route or modifies it based on the enemy's situation or		
terrain.		
e. Moves the team on the routes that best conceal movement from ground and		
air observation and provide the best cover from direct fire.		
f. Avoids known or suspected danger areas.		
g. Maintains security and control when crossing danger areas.		
h. Maintains light and noise discipline.		
i. Maintains security at halts.		
j. Arrives at the destination in time to accomplish the mission.		
k. Designates rally points enroute.		
Note: Rally points must be easy to identify and must provide cover and concealment.		
 Accounts for everyone after all halts and after crossing danger areas and 		
obstacles (as a minimum).		
m. Prevents breaks in contact.		
n. Maintains control and rate of movement.		
o. Ensures the team's load is distributed evenly throughout the team.		
 p. Ensures patrol log is maintained throughout the movement. 		
The team employs counter tracking measures.		
* 3. The team leader controls the teams' movement.		
a. Changes formation and movement techniques based on the terrain and the		
enemy situation.		
b. Uses arm-and-hand signals and follows team standing operating		
procedures and battle drills.		
c. If the team makes contact, team members use team standing operating		
procedures and battle drills to break contact with enemy.		

TASK PERFORMANCE / EVALUATION SUMMARY BLOCK							
ITERATION	1	2	3	4	5	M	TOTAL
TOTAL TASK STEPS EVALUATED							
TOTAL TASK STEPS "GO"							
TRAINING STATUS "GO"/"NO-GO"							

[&]quot;*" indicates a leader task step.

Task Number	Task Title	References
031-503-1013(SL1)	DECONTAMINATE YOURSELF AND	STP 21-1-SMCT
	INDIVIDUAL EQUIPMENT USING	
	CHEMICAL DECONTAMINATING KITS	
031-503-1015(SL1)	PROTECT YOURSELF FROM NBC	STP 21-1-SMCT
	INJURY/CONTAMINATION WITH THE	
	APPROPRIATE MISSION-ORIENTED	
	PROTECTIVE POSTURE (MOPP) GEAR	
031-503-1018(SL1)	REACT TO NUCLEAR HAZARD OR ATTACK	STP 21-1-SMCT
031-503-1019(SL1)	REACT TO CHEMICAL OR BIOLOGICAL	STP 21-1-SMCT
004 500 4007(014)	HAZARD OR ATTACK	CTD 04 4 CMCT
031-503-1037(SL1)	DETECT CHEMICAL AGENTS USING M8 OR M9 DETECTOR PAPER	STP 21-1-SMCT
031-503-2001(SL2)	IDENTIFY CHEMICAL AGENTS USING	STP 21-24-SMCT
031-303-2001(3L2)	M256-SERIES CHEMICAL AGENT	31F 21-24-3WC1
	DETECTOR KIT	
031-503-3002(SL2)	CONDUCT UNMASKING PROCEDURES	STP 21-24-SMCT
031-503-3004(SL2)	SUPERVISE THE CROSSING OF A	STP 21-24-SMCT
(02-)	CONTAMINATED AREA	• · · · · · · · · · · · · · · · · · · ·
031-503-3005(SL2)	SUBMIT NBC 1 REPORT	STP 21-24-SMCT
031-503-3008(SL2)	IMPLEMENT MISSION-ORIENTED	STP 21-24-SMCT
, ,	PROTECTIVE POSTURE	
031-503-3010(SL2)	SUPERVISE EMPLOYMENT OF NUCLEAR,	STP 21-24-SMCT
	BIOLOGICAL, OR CHEMICAL MARKERS	
031-506-1053(SL2)	REPORT NBC INFORMATION USING NBC 4	STP 21-24-SMCT
050 404 4004(01.4)	REPORT	OTD 04 4 0140T
052-191-1361(SL1)	CAMOUFLAGE YOURSELF AND YOUR	STP 21-1-SMCT
004 202 0002(51.2)	INDIVIDUAL EQUIPMENT ADJUST INDIRECT FIRE	STP 21-24-SMCT
061-283-6003(SL2) 071-008-0007(SL1)	Engage Targets with an M16A1 or M16A2	STP 21-24-SMCT
071-006-0007(SL1)	Rifle Using an AN/PAS-13 Series Thermal	317 21-1-31/101
	Sight	
071-010-0006(SL1)	Engage Targets with an M249 Machine Gun	STP 21-1-SMCT
071-100-0003(SL1)	Engage Targets with an M4 or M4A1 Carbine	STP 21-1-SMCT
071-311-2130(SL1)	Engage Targets with an M203 Grenade	STP 21-1-SMCT
	Launcher	
071-315-2308(SL1)	Engage Targets with an M16A1 or M16A2	STP 21-1-SMCT
	Rifle Using a Night Vision Sight AN/PVS-4	
071-325-4407(SL1)	Employ Hand Grenades	STP 21-1-SMCT
071-326-0502(SL1)	Move Under Direct Fire	STP 21-1-SMCT
071-326-0503(SL1)	Move Over, Through, or Around Obstacles	STP 21-1-SMCT
074 000 0745/5	(Except Minefields)	OTD 04 4 6:::0=
071-326-0510(SL1)	React to Indirect Fire While Dismounted	STP 21-1-SMCT
071-326-0511(SL1)	React to Flares	STP 21-1-SMCT

Task Number	Task Title	References
071-326-0608(SL2)	Use Visual Signaling Techniques	STP 21-24-SMCT
071-326-5502(SL2)	Issue a Fragmentary Order	STP 21-24-SMCT
071-326-5805(SL3)	Conduct a Route Reconnaissance Mission	STP 21-24-SMCT
071-329-1006(SL1)	Navigate from One Point on the Ground to Another Point While Dismounted	STP 21-1-SMCT
071-329-1019(SL2)	Use a Map Overlay	STP 21-24-SMCT
071-410-0019(SL3)	Control Organic Fires	STP 21-24-SMCT
071-710-0006(SL1)	Plan Use of Night Vision Devices	STP 21-1-SMCT
081-831-0101(SL2)	REQUEST MEDICAL EVACUATION	STP 21-24-SMCT
081-831-1000(SL1)	EVALUATE A CASUALTY	STP 21-1-SMCT
081-831-1003(SL1)	PERFORM FIRST AID TO CLEAR AN OBJECT STUCK IN THE THROAT OF A CONSCIOUS CASUALTY	STP 21-1-SMCT
081-831-1005(SL1)	PERFORM FIRST AID TO PREVENT OR CONTROL SHOCK	STP 21-1-SMCT
081-831-1007(SL1)	PERFORM FIRST AID FOR BURNS	STP 21-1-SMCT
081-831-1008(SL1)	PERFORM FIRST AID FOR HEAT INJURIES	STP 21-1-SMCT
081-831-1025(SL1)	PERFORM FIRST AID FOR AN OPEN ABDOMINAL WOUND	STP 21-1-SMCT
081-831-1026(SL1)	PERFORM FIRST AID FOR AN OPEN CHEST WOUND	STP 21-1-SMCT
081-831-1032(SL1)	PERFORM FIRST AID FOR BLEEDING OF AN EXTREMITY	STP 21-1-SMCT
081-831-1033(SL1)	PERFORM FIRST AID FOR AN OPEN HEAD WOUND	STP 21-1-SMCT
081-831-1034(SL1)	PERFORM FIRST AID FOR A SUSPECTED FRACTURE	STP 21-1-SMCT
081-831-1042(SL1)	PERFORM MOUTH-TO-MOUTH RESUSCITATION	STP 21-1-SMCT
081-831-1044(SL1)	PERFORM FIRST AID FOR NERVE AGENT INJURY	STP 21-1-SMCT
081-831-1045(SL1)	PERFORM FIRST AID FOR COLD INJURIES	STP 21-1-SMCT
081-831-1046(SL1)	TRANSPORT A CASUALTY	STP 21-1-SMCT
081-831-1054(SL2)	EVACUATE CASUALTIES	STP 21-24-SMCT
113-637-2001(SL1)	Communicate via a Tactical Radio	STP 21-1-SMCT
191-380-0109(SL4)	PLAN PATROL ACTIVITIES	STP 21-24-SMCT
441-091-2000(SL2)	Defend Against Air Attack (Active)	STP 21-24-SMCT
441-091-3000(SL3)	Supervise the Implementation of Air Defense Measures	STP 21-24-SMCT
805C-PAD-2060(SL2	Report Casualties	STP 21-24-SMCT
850-001-2000(SL2)	Employ Accident Prevention Measures and Risk Mgt Process	STP 21-24-SMCT
850-001-3001(SL3)	Control Mission Safety Hazard	STP 21-24-SMCT
850-001-4001 (SL4)	Integrate Risk Mgt Into Platoon	STP 21-24-SMCT

SUPPORTING COLLECTIVE TASKS

Task Number	Task Title	References
07-5-1108.34-0001	Cross Danger Area	ARTEP 34-114-30-MTP
	•	ARTEP 34-117-30-MTP
		ARTEP 34-143-30-MTP
		ARTEP 34-144-30-MTP
		ARTEP 34-353-30-MTP

SUPPORTING COLLECTIVE TASKS

 Task Number
 Task Title
 References

 ARTEP 34-355-MTP
 ARTEP 34-357-30-MTP

 ARTEP 34-358-30-MTP
 ARTEP 34-387-30-MTP

 ARTEP 34-393-30-MTP
 ARTEP 34-397-30-MTP

 ARTEP 34-397-30-MTP
 ARTEP 34-397-30-MTP

OPFOR TASKS AND STANDARDS

TASK: Disrupt Enemy Movement and Operations Using Tactical Nuclear Weapons (34-OPFOR-1002)

CONDITION: Orders have been received to use tactical nuclear weapons in the enemy's rear. Key locations have been identified.

STANDARD: Tactical nuclear missiles were delivered on target. Movement of equipment and supplies was disrupted or delayed to forward areas. Enemy equipment and supplies were destroyed. A high rate of nuclear casualties was inflicted among enemy troops.

TASK: Conduct Aerial Reconnaissance (34-OPFOR-1007)

CONDITION: OPFOR HQ requires intelligence on the location and identification of enemy elements. Aircraft is dispatched to take photographs and conduct a visual inspection of enemy area.

STANDARD: Located and photographed enemy positions in assigned sectors, to include: support and storage bases and command and control facilities. Visual checks were conducted when possible. The enemy was not engaged. Priority Intelligence Requests and other Information Requirements were reported to OPFOR HQ.

TASK: Gather Intelligence (34-OPFOR-1008)

CONDITION: OPFOR elements, operating in the rear area, are planning attacks on enemy bases. Information is needed before plans are finalized.

STANDARD: All Priority Intelligence Requests and other intelligence requirements were identified. Passed through any outpost, defensive wire, or warning device undetected. Moved to an observation point that offered cover and concealment and was close enough to gather required information. Gathered data, which answered intelligence requirements. Withdrew from area undetected. All information of value was reported to OPFOR headquarters.

TASK: Conduct Hasty Ambush (34-OPFOR-1003)

CONDITION: OPFOR element is moving in a concealed area when an enemy element is reported moving along an adjacent route.

STANDARD: The ambush site was prepared before the arrival of enemy element. The enemy force was surprised and casualties were inflicted within the designated kill zone. Delayed enemy march element from reaching its specified destination. Withdrew, on order, within two minutes of ambush initiation. Reported results of mission to headquarters.

TASK: Conduct Deliberate Ambush (34-OPFOR-1004)

CONDITION: OPFOR element is operating along an enemy major supply route. Intelligence has reported an enemy convoy approaching the element. Headquarters has ordered complete destruction of the march element. The march element is approximately fifteen minutes from the ambush point. OPFOR element possesses automatic weapons, anti-armor weapons, and command detonated mines.

STANDARD: Prepared ambush site before arrival of enemy convoy. Surprised enemy forces. Forced enemy march element to halt in kill zone. Killed, wounded, or captured enemy personnel and destroyed all vehicles and equipment. Consolidated and withdrew from the area on order. Results of the mission were reported to headquarters.

TASK: Conduct Sniper Operations (34-OPFOR-1005)

CONDITION: OPFOR element has received a sniper mission from headquarters. Snipers are assigned missions in the enemy rear area along major supply routes and near support sites.

STANDARD: Infiltrated enemy area of operations and set up a well-concealed location. Vehicle drivers or personnel on foot were engaged with short bursts of semiautomatic fire. Selected targets were killed or wounded. Prevented position from being discovered and evacuated the area without being detected. Results of the operation were reported to OPFOR headquarters.

TASK: Conduct Air Attacks (34-OPFOR-1006)

CONDITION: OPFOR elements in the rear area have forwarded the coordinates of enemy facilities/elements. OPFOR aircraft have been dispatched to attack enemy installations or convoys.

STANDARD: Support sites, command and control facilities, and/or convoys were located. Attack runs on designated targets were conducted. Enemy equipment, supplies, and vehicles were destroyed and enemy personnel were killed.

TASK: Counter Passage of Lines (34-OPFOR-1016)

CONDITION: Friendly units are in defense positions but are expected to attempt a passage of lines. Friendly forces have close air support and NBC capabilities. The OPFOR element receives orders to disrupt the friendly passage of lines.

STANDARD: The friendly force passage of lines was delayed by the OPFOR element for a minimum of two hours.

TASK: Maintain Contact (34-OPFOR-1011)

CONDITION: OPFOR element is tactically engaged with enemy base defense forces. Enemy forces are withdrawing under pressure.

STANDARD: The enemy forces were engaged decisively. As the enemy withdrew, the unit or force advanced maintaining contact.

TASK: Attack (34-OPFOR-1010)

CONDITION: Enemy rear area support base has been located. PIR's and other intelligence requirements have been obtained by OPFOR patrols. Element has automatic and anti-armor weapons, and light mortars. Element is approximately the size of two platoons.

STANDARD: An attack plan was developed. An attack was initiated using a scheme of maneuver that exploited enemy flanks, gaps, and weaknesses. Covered and concealed routes were used to approach enemy areas. Employed indirect fire to support attack. Penetrated enemy defenses. Destroyed equipment and supplies, inflicted casualties, isolated the support base, and blocked reinforcements. The enemy unit was forced to displace.

TASK: Conduct Electronic Warfare (34-OPFOR-1012)

CONDITION: OPFOR employs collection and direction finding assets (ground and air), to monitor and locate enemy forces.

STANDARD: The positions of enemy command, intelligence, and logistics units were located. The locations of the positions were forwarded to OPFOR headquarters. Jamming signals were used against enemy radio receivers. Enemy radio nets were monitored and all information of intelligence value was reported to OPFOR HQ.

TASK: Conduct Raid (34-OPFOR-1009)

CONDITION: OPFOR element has occupied an objective rally point and has orders to conduct a raid on a rear area base.

STANDARD: Enemy forces were surprised. Assaulted enemy support base and accomplished assigned tasks. Specified equipment and supplies were destroyed. Decisive engagement was avoided. All personnel were withdrawn from the area within the prescribed time. The collected intelligence data satisfied the Priority Intelligence Requirements.

ELEMENTS: GSR SQUAD (3 TEAMS)

CI TM

INTERROGATION TM

TASK: Cross Danger Area (07-5-1108.34-0001)

(FM 7-8)

ITERATION: 1 2 3 4 5 M (Circle)

COMMANDER/LEADER ASSESSMENT: T P U (Circle)

CONDITIONS: The team is moving cross-country and encounters a danger area. Some iterations of this task should be performed in MOPP4.

TASK STANDARDS: The team crossed the danger area only if it could not be bypassed within mission requirements. The team crossed the danger area without being detected and employed counter tracking measures to prevent the threat from determining the size and destination of the element.

TASK STEPS AND PERFORMANCE MEASURES	GO	NO-GO
 * 1. The team encounters a danger area. a. The point soldier signals a danger area (soldiers relay this message throughout the team). b. The team halts well short of the danger area and maintains local security. c. The team leader moves forward and confirms the danger area. 		
 * 2. The team leader reconnoiters the danger area and estimates the situation. a. If the danger area can be bypassed, the team leader directs a route for the team. b. If the danger area cannot be bypassed, the team leader controls the team's movement across the area. c. The team leader designates near-side and far-side rally points. d. The team leader selects the crossing point that provides the best cover and concealment. e. The team leader assigns a far-side clearing/security element. 		
3. The nearside security element provides security.a. Observes to flanks.b. Over watches crossing of far-side security team.		
4. The far-side clearing/security element reconnoiters the far side and establishes security. a. Clears an area large enough for the remaining members of the team. b. Signals team leader the area is clear.		
 5. The team crosses the danger area. a. The remaining team members cross the danger area using a wedge or file formation. b. The nearside security element over watches crossing. c. The team crosses quickly and quietly. d. The team maintains light and noise discipline. e. The nearside security element crosses the danger area and employs counter tracking measures. 		
The team continues the mission. a. Accounts for all members and equipment. b. Resumes tactical movement.		

TASK STEPS AND PERFORMANCE MEASURES	GO	NO-GO
c. Maintains proper formation and personnel intervals.		

TASK PERFORMANCE / EVALUATION SUMMARY BLOCK							
ITERATION	1	2	3	4	5	M	TOTAL
TOTAL TASK STEPS EVALUATED							
TOTAL TASK STEPS "GO"							
TRAINING STATUS "GO"/"NO-GO"							

[&]quot;*" indicates a leader task step.

Task Number	Task Title	References
031-503-1015(SL1)	PROTECT YOURSELF FROM NBC	STP 21-1-SMCT
	INJURY/CONTAMINATION WITH THE	
	APPROPRIATE MISSION-ORIENTED	
	PROTECTIVE POSTURE (MOPP) GEAR	
031-503-1018(SL1)	REACT TO NUCLEAR HAZARD OR ATTACK	STP 21-1-SMCT
031-503-1019(SL1)	REACT TO CHEMICAL OR BIOLOGICAL	STP 21-1-SMCT
	HAZARD OR ATTACK	
031-503-1037(SL1)	DETECT CHEMICAL AGENTS USING M8	STP 21-1-SMCT
	OR M9 DETECTOR PAPER	
031-503-3004(SL2)	SUPERVISE THE CROSSING OF A	STP 21-24-SMCT
	CONTAMINATED AREA	
031-503-3008(SL2)	IMPLEMENT MISSION-ORIENTED	STP 21-24-SMCT
	PROTECTIVE POSTURE	
031-506-1053(SL2)	REPORT NBC INFORMATION USING NBC 4	STP 21-24-SMCT
	REPORT	
052-191-1361(SL1)	CAMOUFLAGE YOURSELF AND YOUR	STP 21-1-SMCT
	INDIVIDUAL EQUIPMENT	
061-283-6003(SL2)	ADJUST INDIRECT FIRE	STP 21-24-SMCT
071-008-0007(SL1)	Engage Targets with an M16A1 or M16A2	STP 21-1-SMCT
	Rifle Using an AN/PAS-13 Series Thermal	
074 040 0000(014)	Sight	OTD 04 4 OMOT
071-010-0006(SL1)	Engage Targets with an M249 Machine Gun	STP 21-1-SMCT
071-100-0003(SL1)	Engage Targets with an M4 or M4A1 Carbine	STP 21-1-SMCT
071-311-2130(SL1)	Engage Targets with an M203 Grenade	STP 21-1-SMCT
074 045 0000(014)	Launcher	CTD 04 4 CMCT
071-315-2308(SL1)	Engage Targets with an M16A1 or M16A2	STP 21-1-SMCT
071-325-4407(SL1)	Rifle Using a Night Vision Sight AN/PVS-4 Employ Hand Grenades	STP 21-1-SMCT
071-325-4407(SL1) 071-326-0502(SL1)	Move Under Direct Fire	STP 21-1-SMCT
071-326-0502(SL1) 071-326-0503(SL1)	Move Over, Through, or Around Obstacles	STP 21-1-SMCT
071-320-0303(3L1)	(Except Minefields)	317 21-1-31/101
071-326-0510(SL1)	React to Indirect Fire While Dismounted	STP 21-1-SMCT
071-326-0511(SL1)	React to Flares	STP 21-1-SMCT
071-326-0513(SL1)	Select Temporary Fighting Positions	STP 21-1-SMCT
071-326-0608(SL2)	Use Visual Signaling Techniques	STP 21-24-SMCT
071-326-5705(SL2)	Establish an Observation Post	STP 21-24-SMCT
071-329-1006(SL1)	Navigate from One Point on the Ground to	STP 21-1-SMCT
, ,	Another Point While Dismounted	
071-329-1019(SL2)	Use a Map Overlay	STP 21-24-SMCT
• •	•	

Task Number	Task Title	References
071-331-0804(SL1)	Perform Surveillance Without the Aid of Electronic Devices	STP 21-1-SMCT
071-410-0019(SL3)	Control Organic Fires	STP 21-24-SMCT
071-710-0006(SL1)	Plan Use of Night Vision Devices	STP 21-1-SMCT
081-831-1000(SL1)	EVALUATE A CASUALTY	STP 21-1-SMCT
081-831-1003(SL1)	PERFORM FIRST AID TO CLEAR AN	STP 21-1-SMCT
	OBJECT STUCK IN THE THROAT OF A CONSCIOUS CASUALTY	
081-831-1005(SL1)	PERFORM FIRST AID TO PREVENT OR	STP 21-1-SMCT
33. 33. 1333(32.)	CONTROL SHOCK	
081-831-1007(SL1)	PERFORM FIRST AID FOR BURNS	STP 21-1-SMCT
081-831-1008(SL1)	PERFORM FIRST AID FOR HEAT INJURIES	STP 21-1-SMCT
081-831-1025(SL1)	PERFORM FIRST AID FOR AN OPEN	STP 21-1-SMCT
,	ABDOMINAL WOUND	
081-831-1026(SL1)	PERFORM FIRST AID FOR AN OPEN	STP 21-1-SMCT
, ,	CHEST WOUND	
081-831-1032(SL1)	PERFORM FIRST AID FOR BLEEDING OF	STP 21-1-SMCT
	AN EXTREMITY	
081-831-1033(SL1)	PERFORM FIRST AID FOR AN OPEN HEAD	STP 21-1-SMCT
	WOUND	
081-831-1034(SL1)	PERFORM FIRST AID FOR A SUSPECTED	STP 21-1-SMCT
004 004 4040(01.4)	FRACTURE	OTD 04 4 0140T
081-831-1042(SL1)	PERFORM MOUTH-TO-MOUTH	STP 21-1-SMCT
004 024 4044(814)	RESUSCITATION PERFORM FIRST AID FOR NERVE AGENT	CTD 04 4 CMCT
081-831-1044(SL1)	INJURY	STP 21-1-SMCT
081-831-1045(SL1)	PERFORM FIRST AID FOR COLD INJURIES	STP 21-1-SMCT
081-831-1046(SL1)	TRANSPORT A CASUALTY	STP 21-1-SMCT
081-831-1054(SL2)	EVACUATE CASUALTIES	STP 21-24-SMCT
113-637-2001(SL1)	Communicate via a Tactical Radio	STP 21-1-SMCT
181-105-2002(SL2)	Conduct Combat Operations According to the	STP 21-24-SMCT
101 100 2002(022)	Law of War	011 21 21 0M01
191-380-0109(SL4)	PLAN PATROL ACTIVITIES	STP 21-24-SMCT
805C-PAD-2060(SL2	Report Casualties	STP 21-24-SMCT
805C-PAD-2461(SL2	Maintain Accountability of Personnel (Status	STP 21-24-SMCT
(-	Report)	
850-001-2000(SL2)	Employ Accident Prevention Measures and	STP 21-24-SMCT
	Risk Mgt Process	
850-001-3001(SL3)	Control Mission Safety Hazard	STP 21-24-SMCT
850-001-4001(SL4)	Integrate Risk Mgt Into Platoon	STP 21-24-SMCT

SUPPORTING COLLECTIVE TASKS

Task Number	Task Title	References
07-5-1107.34-0001	Move Tactically (Dismounted)	ARTEP 34-114-30-MTP
		ARTEP 34-117-30-MTP
		ARTEP 34-143-30-MTP
		ARTEP 34-144-30-MTP
		ARTEP 34-353-30-MTP
		ARTEP 34-355-MTP
		ARTEP 34-357-30-MTP
		ARTEP 34-358-30-MTP
		ARTEP 34-387-30-MTP

SUPPORTING COLLECTIVE TASKS

Task Number
Task Title
References
ARTEP 34-393-30-MTP
ARTEP 34-397-30-MTP
ARTEP 34-399-10-MTP

OPFOR TASKS AND STANDARDS

TASK: Disrupt Enemy Movement and Operations Using Tactical Nuclear Weapons (34-OPFOR-1002)

CONDITION: Orders have been received to use tactical nuclear weapons in the enemy's rear. Key locations have been identified.

STANDARD: Tactical nuclear missiles were delivered on target. Movement of equipment and supplies was disrupted or delayed to forward areas. Enemy equipment and supplies were destroyed. A high rate of nuclear casualties was inflicted among enemy troops.

TASK: Conduct Aerial Reconnaissance (34-OPFOR-1007)

CONDITION: OPFOR HQ requires intelligence on the location and identification of enemy elements. Aircraft is dispatched to take photographs and conduct a visual inspection of enemy area.

STANDARD: Located and photographed enemy positions in assigned sectors, to include: support and storage bases and command and control facilities. Visual checks were conducted when possible. The enemy was not engaged. Priority Intelligence Requests and other Information Requirements were reported to OPFOR HQ.

TASK: Gather Intelligence (34-OPFOR-1008)

CONDITION: OPFOR elements, operating in the rear area, are planning attacks on enemy bases. Information is needed before plans are finalized.

STANDARD: All Priority Intelligence Requests and other intelligence requirements were identified. Passed through any outpost, defensive wire, or warning device undetected. Moved to an observation point that offered cover and concealment and was close enough to gather required information. Gathered data, which answered intelligence requirements. Withdrew from area undetected. All information of value was reported to OPFOR headquarters.

TASK: Conduct Hasty Ambush (34-OPFOR-1003)

CONDITION: OPFOR element is moving in a concealed area when an enemy element is reported moving along an adjacent route.

STANDARD: The ambush site was prepared before the arrival of enemy element. The enemy force was surprised and casualties were inflicted within the designated kill zone. Delayed enemy march element from reaching its specified destination. Withdrew, on order, within two minutes of ambush initiation. Reported results of mission to headquarters.

TASK: DEFEND DANGER AREA (07-OPFOR-1108)

CONDITION: The OPFOR is defending a danger area.

STANDARD: 1. Detect the crossing.2. Surprise the main body.3. Decisively engage the unit.4. Prevent the unit from crossing at its chosen location.5. Inflict at least one casualty on the team.

TASK: Conduct Deliberate Ambush (34-OPFOR-1004)

CONDITION: OPFOR element is operating along an enemy major supply route. Intelligence has reported an enemy convoy approaching the element. Headquarters has ordered complete destruction of the march element. The march element is approximately fifteen minutes from the ambush point. OPFOR element possesses automatic weapons, anti-armor weapons, and command detonated mines.

STANDARD: Prepared ambush site before arrival of enemy convoy. Surprised enemy forces. Forced enemy march element to halt in kill zone. Killed, wounded, or captured enemy personnel and destroyed all vehicles and equipment. Consolidated and withdrew from the area on order. Results of the mission were reported to headquarters.

TASK: Conduct Sniper Operations (34-OPFOR-1005)

CONDITION: OPFOR element has received a sniper mission from headquarters. Snipers are assigned missions in the enemy rear area along major supply routes and near support sites.

STANDARD: Infiltrated enemy area of operations and set up a well-concealed location. Vehicle drivers or personnel on foot were engaged with short bursts of semiautomatic fire. Selected targets were killed or wounded. Prevented position from being discovered and evacuated the area without being detected. Results of the operation were reported to OPFOR headquarters.

TASK: Maintain Contact (34-OPFOR-1011)

CONDITION: OPFOR element is tactically engaged with enemy base defense forces. Enemy forces are withdrawing under pressure.

STANDARD: The enemy forces were engaged decisively. As the enemy withdrew, the unit or force advanced maintaining contact.

TASK: Attack (34-OPFOR-1010)

CONDITION: Enemy rear area support base has been located. PIR's and other intelligence requirements have been obtained by OPFOR patrols. Element has automatic and anti-armor weapons, and light mortars. Element is approximately the size of two platoons.

STANDARD: An attack plan was developed. An attack was initiated using a scheme of maneuver that exploited enemy flanks, gaps, and weaknesses. Covered and concealed routes were used to approach enemy areas. Employed indirect fire to support attack. Penetrated enemy defenses. Destroyed equipment and supplies, inflicted casualties, isolated the support base, and blocked reinforcements. The enemy unit was forced to displace.

TASK: Conduct Air Attacks (34-OPFOR-1006)

CONDITION: OPFOR elements in the rear area have forwarded the coordinates of enemy facilities/elements. OPFOR aircraft have been dispatched to attack enemy installations or convoys.

STANDARD: Support sites, command and control facilities, and/or convoys were located. Attack runs on designated targets were conducted. Enemy equipment, supplies, and vehicles were destroyed and enemy personnel were killed.

ELEMENTS: GSR SQUAD (3 TEAMS)

CI TM

INTERROGATION TM

TASK: Cross Water Obstacle (07-5-1109.34-0001)

(FM 90-13) (FM 90-8)

ITERATION: 1 2 3 4 5 M (Circle)

COMMANDER/LEADER ASSESSMENT: T P U (Circle)

CONDITIONS: The team must cross a water obstacle. Some iterations of this task should be performed in MOPP4.

TASK STANDARDS: The team successfully crossed the water obstacle and assembled on the far side. The team used the proper waterproofing techniques to prevent damage to equipment. The team ensured sufficient mission essential equipment remained intact to successfully accomplish the mission. The team remained undetected.

TASK STEPS AND PERFORMANCE MEASURES	GO	NO-GO
* 1. The team leader selects a crossing site based on mission, enemy, terrain, troops-time and civilian considerations.		
* 2. The team leader emplaces security at the crossing site.		
* 3. The assistant team leader supervises personnel preparation for water crossing.		
* 4. Team members maintain light and noise discipline.		
To prepare for the water crossing, team members waterproof all water-sensitive items, unblouse trousers, and unbuckle chinstraps on helmets.		
6. The team crosses the water obstacle using one of the following techniques: a. One-rope bridge; b. Two-rope bridge; c. Poncho rafts; d. Air mattresses; e. Waterproof bags; f. Empty canteens; g. Water wings (made from extra trousers); h. Boats (military or civilian).		
The far-side security team crosses the water obstacle first, using the selected technique.		
8. A team member sets up far-side security.		
The rest of the team members cross the obstacle, gather equipment, and occupy security positions on the far side.		
10. The team leader accounts for all personnel and equipment.		
11. The team sterilizes the crossing site.		
*12. The team moves out of the area of the water obstacle as soon as possible and continues the mission.		

TASK PERFORMANCE / EVALUATION SUMMARY BLOCK							
ITERATION	1	2	3	4	5	M	TOTAL
TOTAL TASK STEPS EVALUATED							
TOTAL TASK STEPS "GO"							
TRAINING STATUS "GO"/"NO-GO"							

[&]quot;*" indicates a leader task step.

Task Number	Task Title	References
031-503-3004(SL2)	SUPERVISE THE CROSSING OF A CONTAMINATED AREA	STP 21-24-SMCT
071-326-0502(SL1)	Move Under Direct Fire	STP 21-1-SMCT
071-326-0503(SL1)	Move Over, Through, or Around Obstacles (Except Minefields)	STP 21-1-SMCT
071-326-0510(SL1)	React to Indirect Fire While Dismounted	STP 21-1-SMCT
071-326-0511(SL1)	React to Flares	STP 21-1-SMCT
071-326-0608(SL2)	Use Visual Signaling Techniques	STP 21-24-SMCT
071-326-5705(SL2)	Establish an Observation Post	STP 21-24-SMCT
071-329-1006(SL1)	Navigate from One Point on the Ground to Another Point While Dismounted	STP 21-1-SMCT
071-329-1019(SL2)	Use a Map Overlay	STP 21-24-SMCT
071-331-0804(SL1)	Perform Surveillance Without the Aid of Electronic Devices	STP 21-1-SMCT
071-710-0006(SL1)	Plan Use of Night Vision Devices	STP 21-1-SMCT
081-831-1046(SL1)	TRANSPORT A CASUALTY	STP 21-1-SMCT
081-831-1054(SL2)	EVACUATE CASUALTIES	STP 21-24-SMCT
113-637-2001(SL1)	Communicate via a Tactical Radio	STP 21-1-SMCT
181-105-2002(SL2)	Conduct Combat Operations According to the Law of War	STP 21-24-SMCT
191-380-0109(SL4)	PLAN PATROL ACTIVITIES	STP 21-24-SMCT
805C-PAD-2461(SL2	Maintain Accountability of Personnel (Status Report)	STP 21-24-SMCT
850-001-2000(SL2)	Employ Accident Prevention Measures and Risk Mgt Process	STP 21-24-SMCT
850-001-3001(SL3)	Control Mission Safety Hazard	STP 21-24-SMCT
850-001-4001(SL4)	Integrate Risk Mgt Into Platoon	STP 21-24-SMCT

SUPPORTING COLLECTIVE TASKS: NONE

OPFOR TASKS AND STANDARDS

TASK: Conduct Aerial Reconnaissance (34-OPFOR-1007)

CONDITION: OPFOR HQ requires intelligence on the location and identification of enemy elements. Aircraft is dispatched to take photographs and conduct a visual inspection of enemy area.

STANDARD: Located and photographed enemy positions in assigned sectors, to include: support and storage bases and command and control facilities. Visual checks were conducted when possible. The enemy was not engaged. Priority Intelligence Requests and other Information Requirements were reported to OPFOR HQ.

TASK: Gather Intelligence (34-OPFOR-1008)

CONDITION: OPFOR elements, operating in the rear area, are planning attacks on enemy bases. Information is needed before plans are finalized.

STANDARD: All Priority Intelligence Requests and other intelligence requirements were identified. Passed through any outpost, defensive wire, or warning device undetected. Moved to an observation point that offered cover and concealment and was close enough to gather required information. Gathered data, which answered intelligence requirements. Withdrew from area undetected. All information of value was reported to OPFOR headquarters.

TASK: Conduct Hasty Ambush (34-OPFOR-1003)

CONDITION: OPFOR element is moving in a concealed area when an enemy element is reported moving along an adjacent route.

STANDARD: The ambush site was prepared before the arrival of enemy element. The enemy force was surprised and casualties were inflicted within the designated kill zone. Delayed enemy march element from reaching its specified destination. Withdrew, on order, within two minutes of ambush initiation. Reported results of mission to headquarters.

TASK: DEFEND WATER OBSTACLE (07-OPFOR-1109)

CONDITION: The OPFOR is ordered to defend a water obstacle.

STANDARD: 1. Detect the crossing.2. Surprise the main body.3. Fix the unit.4. Prevent the unit from crossing at its chosen location.

TASK: Conduct Sniper Operations (34-OPFOR-1005)

CONDITION: OPFOR element has received a sniper mission from headquarters. Snipers are assigned missions in the enemy rear area along major supply routes and near support sites.

STANDARD: Infiltrated enemy area of operations and set up a well-concealed location. Vehicle drivers or personnel on foot were engaged with short bursts of semiautomatic fire. Selected targets were killed or wounded. Prevented position from being discovered and evacuated the area without being detected. Results of the operation were reported to OPFOR headquarters.

TASK: Conduct Air Attacks (34-OPFOR-1006)

CONDITION: OPFOR elements in the rear area have forwarded the coordinates of enemy facilities/elements. OPFOR aircraft have been dispatched to attack enemy installations or convoys.

STANDARD: Support sites, command and control facilities, and/or convoys were located. Attack runs on designated targets were conducted. Enemy equipment, supplies, and vehicles were destroyed and enemy personnel were killed.

TASK: Conduct Deliberate Ambush (34-OPFOR-1004)

CONDITION: OPFOR element is operating along an enemy major supply route. Intelligence has reported an enemy convoy approaching the element. Headquarters has ordered complete destruction of the march element. The march element is approximately fifteen minutes from the ambush point. OPFOR element possesses automatic weapons, anti-armor weapons, and command detonated mines.

STANDARD: Prepared ambush site before arrival of enemy convoy. Surprised enemy forces. Forced enemy march element to halt in kill zone. Killed, wounded, or captured enemy personnel and destroyed all vehicles and equipment. Consolidated and withdrew from the area on order. Results of the mission were reported to headquarters.

TASK: Attack (34-OPFOR-1010)

CONDITION: Enemy rear area support base has been located. PIR's and other intelligence requirements have been obtained by OPFOR patrols. Element has automatic and anti-armor weapons, and light mortars. Element is approximately the size of two platoons.

STANDARD: An attack plan was developed. An attack was initiated using a scheme of maneuver that exploited enemy flanks, gaps, and weaknesses. Covered and concealed routes were used to approach enemy areas. Employed indirect fire to support attack. Penetrated enemy defenses. Destroyed equipment and supplies, inflicted casualties, isolated the support base, and blocked reinforcements. The enemy unit was forced to displace.

TASK: Conduct Electronic Warfare (34-OPFOR-1012)

CONDITION: OPFOR employs collection and direction finding assets (ground and air), to monitor and locate enemy forces.

STANDARD: The positions of enemy command, intelligence, and logistics units were located. The locations of the positions were forwarded to OPFOR headquarters. Jamming signals were used against enemy radio receivers. Enemy radio nets were monitored and all information of intelligence value was reported to OPFOR HQ.

ELEMENTS: GSR SQUAD (3 TEAMS)

CI TM

INTERROGATION TM

TASK: Establish Surveillance Site (Dismounted) (07-5-1111.34-0001)

(FM 7-93)

ITERATION:12345M(Circle)COMMANDER/LEADER ASSESSMENT:TPU(Circle)

CONDITIONS: The team has occupied an objective rally point and/or is preparing to occupy an intercept/surveillance site while moving dismounted. Some iterations of this task should be performed in MOPP4.

TASK STANDARDS: The team established a site that allows surveillance of the named area of interest or position to conduct voice intercept but cannot be easily detected. The team begins operations in the objective area no later than the time designated in the operations order. The team maintains security throughout the mission, and remains undetected.

TASK STEPS AND PERFORMANCE MEASURES	GO	NO-GO
 * 1. The team leader issues the following to the intercept and/or surveillance site teams before they depart: a. Five-point contingency plan; b. Rendezvous plan; c. Primary and alternate rally points; d. Communications plan. 		
 2. The intercept/surveillance team departs in a controlled and secure manner using the terrain for cover and concealment. a. The team implements counter tracking measures. b. The team periodically performs radio checks with platoon CP during the movement. 		
 3. The intercept/surveillance team approaches the intercept/surveillance site and: a. Uses the fishhook method when the situation allows; b. Conducts a listening halt for 10 to 15 minutes; c. Pinpoints the objective; d. Reconnoiters the alternate intercept/surveillance site; e. Informs the platoon CP of any changes to the plan. 		
4. The team maintains security throughout the operation.		
5. The team keeps equipment not in use packed in rucksacks.		
* 6. The team leader ensures site is camouflaged and complies with mission, enemy, terrain, troops-time and civilian considerations and FM communications are attainable.		
 * 7. The team leader ensures site is functional. a. Ensures site is wide enough and long enough to accommodate personnel. b. Ensures team members camouflage all rucksacks. c. Ensures at least one team member provides security at all times and Claymores are emplaced. d. Ensures the site has overhead concealment and is not easily detectable. 		

TASK STEPS AND PERFORMANCE MEASURES	GO	NO-GO
* 8. The team leader issues the following plans: a. Security plan; b. Alert plan; c. Evacuation plan; d. Rendezvous plan.		
9. Once site is fully established, intercept/surveillance team reports to platoon CP.		
10. The team prepares a withdrawal plan. a. Procedures. b. Routes. c. Sterilization.		

TASK PERFORMANCE / EVALUATION SUMMARY BLOCK							
ITERATION	1	2	3	4	5	М	TOTAL
TOTAL TASK STEPS EVALUATED							
TOTAL TASK STEPS "GO"							
TRAINING STATUS "GO"/"NO-GO"							

[&]quot;*" indicates a leader task step.

Task Number	Task Title	References
031-503-1015(SL1)	PROTECT YOURSELF FROM NBC	STP 21-1-SMCT
	INJURY/CONTAMINATION WITH THE	
	APPROPRIATE MISSION-ORIENTED	
024 502 4022/01 2\	PROTECTIVE POSTURE (MOPP) GEAR	STP 21-24-SMCT
031-503-1023(SL2)	PROTECT YOURSELF FROM NBC INJURY/CONTAMINATION WHEN	STP 21-24-SWICT
	CHANGING MISSION-ORIENTED	
	PROTECTIVE POSTURE (MOPP) GEAR	
052-191-1361(SL1)	CAMOUFLAGE YOURSELF AND YOUR	STP 21-1-SMCT
,	INDIVIDUAL EQUIPMENT	
071-325-4425(SL1)	Employ an M18A1 Claymore Mine	STP 21-1-SMCT
071-326-0510(SL1)	React to Indirect Fire While Dismounted	STP 21-1-SMCT
071-326-0513(SL1)	Select Temporary Fighting Positions	STP 21-1-SMCT
071-326-5705(SL2)	Establish an Observation Post	STP 21-24-SMCT
071-326-5805(SL3)	Conduct a Route Reconnaissance Mission	STP 21-24-SMCT
071-329-1006(SL1)	Navigate from One Point on the Ground to Another Point While Dismounted	STP 21-1-SMCT
071 221 0904/\$1.1\	Perform Surveillance Without the Aid of	STP 21-1-SMCT
071-331-0804(SL1)	Electronic Devices	317 21-1-3WC1
071-331-0815(SL1)	Practice Noise, Light, and Litter Discipline	STP 21-1-SMCT
071-710-0006(SL1)	Plan Use of Night Vision Devices	STP 21-1-SMCT
181-105-2002(SL2)	Conduct Combat Operations According to the	STP 21-24-SMCT
	Law of War	
191-380-0109(SL4)	PLAN PATROL ACTIVITIES	STP 21-24-SMCT
850-001-2000(SL2)	Employ Accident Prevention Measures and	STP 21-24-SMCT
950 001 2001(\$1.2)	Risk Mgt Process	STP 21-24-SMCT
850-001-3001(SL3) 850-001-4001(SL4)	Control Mission Safety Hazard Integrate Risk Mgt Into Platoon	STP 21-24-SMCT
000-001-4001(014)	integrate Mak Mgt Into Flatoon	011 21-24-0IVIO1

SUPPORTING COLLECTIVE TASKS

Task Number Task Title References

07-5-1110 Establish Hide Site

OPFOR TASKS AND STANDARDS

TASK: Conduct Hasty Ambush (34-OPFOR-1003)

CONDITION: OPFOR element is moving in a concealed area when an enemy element is reported moving along an adjacent route.

STANDARD: The ambush site was prepared before the arrival of enemy element. The enemy force was surprised and casualties were inflicted within the designated kill zone. Delayed enemy march element from reaching its specified destination. Withdrew, on order, within two minutes of ambush initiation. Reported results of mission to headquarters.

TASK: Conduct Deliberate Ambush (34-OPFOR-1004)

CONDITION: OPFOR element is operating along an enemy major supply route. Intelligence has reported an enemy convoy approaching the element. Headquarters has ordered complete destruction of the march element. The march element is approximately fifteen minutes from the ambush point. OPFOR element possesses automatic weapons, anti-armor weapons, and command detonated mines.

STANDARD: Prepared ambush site before arrival of enemy convoy. Surprised enemy forces. Forced enemy march element to halt in kill zone. Killed, wounded, or captured enemy personnel and destroyed all vehicles and equipment. Consolidated and withdrew from the area on order. Results of the mission were reported to headquarters.

TASK: Disrupt Enemy Movement and Operations Using Persistent and Non-Persistent Chemical Weapons (34-OPFOR-1001)

CONDITION: Conventional artillery weapons or aircraft are available to deliver chemical weapons. Routes and key bases in the rear area have been selected.

STANDARD: Chemical agents were delivered into targeted areas. The movement of enemy supplies and equipment to forward areas was delayed by disrupting command and control systems. Enemy movement was successfully channeled into predesignated ambush areas. Enemy supplies and equipment were contaminated. A high rate of casualties was inflicted on enemy forces.

TASK: Conduct Sniper Operations (34-OPFOR-1005)

CONDITION: OPFOR element has received a sniper mission from headquarters. Snipers are assigned missions in the enemy rear area along major supply routes and near support sites.

STANDARD: Infiltrated enemy area of operations and set up a well-concealed location. Vehicle drivers or personnel on foot were engaged with short bursts of semiautomatic fire. Selected targets were killed or wounded. Prevented position from being discovered and evacuated the area without being detected. Results of the operation were reported to OPFOR headquarters.

TASK: Conduct Air Attacks (34-OPFOR-1006)

CONDITION: OPFOR elements in the rear area have forwarded the coordinates of enemy facilities/elements. OPFOR aircraft have been dispatched to attack enemy installations or convoys.

STANDARD: Support sites, command and control facilities, and/or convoys were located. Attack runs on designated targets were conducted. Enemy equipment, supplies, and vehicles were destroyed and enemy personnel were killed.

TASK: Conduct Aerial Reconnaissance (34-OPFOR-1007)

CONDITION: OPFOR HQ requires intelligence on the location and identification of enemy elements. Aircraft is dispatched to take photographs and conduct a visual inspection of enemy area.

STANDARD: Located and photographed enemy positions in assigned sectors, to include: support and storage bases and command and control facilities. Visual checks were conducted when possible. The enemy was not engaged. Priority Intelligence Requests and other Information Requirements were reported to OPFOR HQ.

TASK: Attack (34-OPFOR-1010)

CONDITION: Enemy rear area support base has been located. PIR's and other intelligence requirements have been obtained by OPFOR patrols. Element has automatic and anti-armor weapons, and light mortars. Element is approximately the size of two platoons.

STANDARD: An attack plan was developed. An attack was initiated using a scheme of maneuver that exploited enemy flanks, gaps, and weaknesses. Covered and concealed routes were used to approach enemy areas. Employed indirect fire to support attack. Penetrated enemy defenses. Destroyed equipment and supplies, inflicted casualties, isolated the support base, and blocked reinforcements. The enemy unit was forced to displace.

ELEMENTS: COMPANY

COMPANY HEADQUARTERS

TASK: Execute Actions on Contact (17-3-1021.34-0001)

(FM 17-95)

ITERATION: 1 2 3 4 5 M (Circle)

COMMANDER/LEADER ASSESSMENT: T P U (Circle)

CONDITIONS: The platoon is conducting tactical operations as part of a tactical operation. Contact is immediate. Some iterations of this task should be performed in MOPP4.

TASK STANDARDS: The platoon reacted to the contact. The platoon leader reports the contact to higher headquarters. Platoon developed the situation based on the commander's intent while retaining sufficient combat power to continue the mission. The platoon successfully accomplished the course of action directed by the commander. No friendly unit suffered casualties or equipment damage as a result of fratricide.

TASK STEPS AND PERFORMANCE MEASURES	GO	NO-GO
 c. Platoon leader/platoon sergeant directs the actions of elements not in contact in a manner that supports the elements in contact. AND/OR 		
 d. Platoon leader/platoon sergeant directs elements not in contact to continue the mission in accordance with the OPORD/FRAGO. 		
4. Platoon leader/platoon sergeant develop the situation as required. a. Ensure the platoon's actions allow for survivability and mission accomplishment.		
b. Send an updated spot report to the commander.		
 * 5. Platoon leader selects appropriate COA based on the commander's intent, METT-TC, his analysis of the situation, and input from elements in contact. a. Directs platoon to execute original COA (as previously addressed in the OPORD) if it is consistent with the commander's intent/concept and is within the platoon's capability. OR 		
 b. Based on the situation, issues FRAGO to refine the plan, ensuring it supports the commander's intent. OR 		
 c. Directs platoon to establish hasty defense/support by fire position and takes further guidance from the commander. OR 		
d. Chooses alternate COA based on evaluation of the situation.		
* 6. If the situation dictates a change to the original plan, platoon leader recommends alternate COA.		
a. Sends recommendation to the commander.b. Receives orders to execute the COA selected by the commander.		
* 7. Based on the situation and the commander's order, platoon leader directs platoon to execute COA.		
 a. Conducts coordination with other elements as necessary to obtain support. b. Issues order for the COA. (1) Directs platoon to break contact and bypass. 		
OR		
(2) Directs platoon to maintain contact and bypass. OR		
(3) Directs platoon to establish a hasty defense by occupying support by fire positions.		
8. Platoon executes selected or refined COA. a. Platoon leader/platoon sergeant keeps higher headquarters informed at all times throughout the operation.		
 b. Platoon/team leader adjusts COA during execution as situation dictates. c. Continues to execute COA until it accomplishes the original mission, receives FRAGO from the commander, or is ordered to execute consolidation and reorganization on the objective. 		

TASK PERFORMANCE / EVALUATION SUMMARY BLOCK							
ITERATION	1	2	3	4	5	M	TOTAL
TOTAL TASK STEPS EVALUATED							
TOTAL TASK STEPS "GO"							
TRAINING STATUS "GO"/"NO-GO"							

[&]quot;*" indicates a leader task step.

Task Number	Task Title	References
01-9017.02-0002	Conduct a Battle Analysis	STP 21-II-MQS
		STP 21-I-MQS
03-0170.01-1005	Perform Wartime Strength Accounting at Unit Level	STP 21-II-MQS
		STP 21-I-MQS
04-3303.02-0014	Prepare Platoon or Company Combat Orders	STP 21-II-MQS
		STP 21-I-MQS
071-008-0007(SL1)	Engage Targets with an M16A1 or M16A2 Rifle Using an AN/PAS-13 Series Thermal Sight	STP 21-1-SMCT
071-010-0006(SL1)	Engage Targets with an M249 Machine Gun	STP 21-1-SMCT
071-030-0004(SL1)	Engage Targets with an MK19 Machine Gun	STP 21-1-SMCT
071-100-0003(SL1)	Engage Targets with an M4 or M4A1 Carbine	STP 21-1-SMCT
071-311-2130(SL1)	Engage Targets with an M203 Grenade Launcher	STP 21-1-SMCT
071-315-2308(SL1)	Engage Targets with an M16A1 or M16A2 Rifle Using a Night Vision Sight AN/PVS-4	STP 21-1-SMCT
071-325-4407(SL1)	Employ Hand Grenades	STP 21-1-SMCT
071-326-0502(SL1)	Move Under Direct Fire	STP 21-1-SMCT
071-326-0511(SL1)	React to Flares	STP 21-1-SMCT
071-326-0513(SL1)	Select Temporary Fighting Positions	STP 21-1-SMCT
071-326-5502(SL2)	Issue a Fragmentary Order	STP 21-24-SMCT
071-326-5775(SL4)	Coordinate with an Adjacent Platoon	STP 21-24-SMCT
071-329-1006(SL1)	Navigate from One Point on the Ground to Another Point While Dismounted	STP 21-1-SMCT
071-329-1030(SL1)	Navigate from One Point on the Ground to Another Point While Mounted	STP 21-1-SMCT
071-410-0002(SL1)	React to Direct Fire While Mounted	STP 21-1-SMCT
071-410-0019(SL3)	Control Organic Fires	STP 21-24-SMCT
071-430-0002(SL2)	Conduct a Defense by a Squad	STP 21-24-SMCT
071-430-0003(SL3)	Consolidate a Squad Following Enemy Contact While in the Defense	STP 21-24-SMCT
071-430-0004(SL3)	Reorganize a Squad Following Enemy Contact While in the Defense	STP 21-24-SMCT
071-430-0006(SL4)	Conduct a Defense by a Platoon	STP 21-24-SMCT
071-430-0007(SL4)	Consolidate a Platoon Following Enemy Contact While in the Defense	STP 21-24-SMCT
071-430-0008(SL4)	Reorganize a Platoon Following Enemy Contact While in the Defense	STP 21-24-SMCT
071-710-0006(SL1)	Plan Use of Night Vision Devices	STP 21-1-SMCT
071-720-0015(SL3)	Conduct an Area Reconnaissance by a Platoon	STP 21-24-SMCT

Task Number	Task Title	References
850-001-2000(SL2)	Employ Accident Prevention Measures and	STP 21-24-SMCT
	Risk Mgt Process	
850-001-3001(SL3)	Control Mission Safety Hazard	STP 21-24-SMCT
850-001-4001(SL4)	Integrate Risk Mgt Into Platoon	STP 21-24-SMCT

SUPPORTING COLLECTIVE TASKS: NONE

OPFOR TASKS AND STANDARDS

TASK: Conduct Hasty Ambush (34-OPFOR-1003)

CONDITION: OPFOR element is moving in a concealed area when an enemy element is reported moving along an adjacent route.

STANDARD: The ambush site was prepared before the arrival of enemy element. The enemy force was surprised and casualties were inflicted within the designated kill zone. Delayed enemy march element from reaching its specified destination. Withdrew, on order, within two minutes of ambush initiation. Reported results of mission to headquarters.

TASK: Conduct Deliberate Ambush (34-OPFOR-1004)

CONDITION: OPFOR element is operating along an enemy major supply route. Intelligence has reported an enemy convoy approaching the element. Headquarters has ordered complete destruction of the march element. The march element is approximately fifteen minutes from the ambush point. OPFOR element possesses automatic weapons, anti-armor weapons, and command detonated mines.

STANDARD: Prepared ambush site before arrival of enemy convoy. Surprised enemy forces. Forced enemy march element to halt in kill zone. Killed, wounded, or captured enemy personnel and destroyed all vehicles and equipment. Consolidated and withdrew from the area on order. Results of the mission were reported to headquarters.

TASK: Conduct Sniper Operations (34-OPFOR-1005)

CONDITION: OPFOR element has received a sniper mission from headquarters. Snipers are assigned missions in the enemy rear area along major supply routes and near support sites.

STANDARD: Infiltrated enemy area of operations and set up a well concealed location. Vehicle drivers or personnel on foot were engaged with short bursts of semiautomatic fire. Selected targets were killed or wounded. Prevented position from being discovered and evacuated the area without being detected. Results of the operation were reported to OPFOR headquarters.

TASK: Attack (34-OPFOR-1010)

CONDITION: Enemy rear area support base has been located. PIR's and other intelligence requirements have been obtained by OPFOR patrols. Element has automatic and anti-armor weapons, and light mortars. Element is approximately the size of two platoons.

STANDARD: An attack plan was developed. An attack was initiated using a scheme of maneuver that exploited enemy flanks, gaps, and weaknesses. Covered and concealed routes were used to approach enemy areas. Employed indirect fire to support attack. Penetrated enemy defenses. Destroyed equipment and supplies, inflicted casualties, isolated the support base, and blocked reinforcements. The enemy unit was forced to displace.

TASK: Maintain Contact (34-OPFOR-1011)

CONDITION: OPFOR element is tactically engaged with enemy base defense forces. Enemy forces are withdrawing under pressure.

STANDARD: The enemy forces were engaged decisively. As the enemy withdrew, the unit or force advanced maintaining contact.

TASK: Engage with Indirect Fires (34-OPFOR-1033)

CONDITION: OPFOR unit or observation post is deployed observing a likely avenue of approach. Threat forces are conducting tactical movement along the avenue of approach. OPFOR has communications with supporting indirect fire assets.

STANDARD: Threat forces are detected without giving away OPFOR locations. Detected threat forces are engaged with indirect fires resulting in threat losses, suppression, or neutralization.

ELEMENTS: GSR SQUAD (3 TEAMS)

CI TM

INTERROGATION TM

TASK: Break Contact (34-5-1117)

(<u>FM 7-8</u>) (FM 34-2-1) (FM 7-92)

ITERATION: 1 2 3 4 5 M (Circle)

COMMANDER/LEADER ASSESSMENT: T P U (Circle)

CONDITIONS: The team/squad is moving or stationary. The enemy fires on the team/squad. The team/squad leader orders the team/squad to break contact. Rules of engagement have been published. Some iterations of this task should be performed in MOPP4.

TASK STANDARDS: The team/squad moves to where the enemy can not observe or place direct fire on it. The team/squad continues follow-on operations. The US forces comply with the ROE.

TASK STEPS AND PERFORMANCE MEASURES	GO	NO-GO
 * 1. The team/squad leader gives the order to break contact. a. Directs team member(s) in contact to support the disengagement of the remainder of personnel. b. Orders the movement of the remainder of the team/squad to a recognizable terrain feature or to the last rally point to establish a subsequent fire support area. 		
 2. The base-of-fire element continues to suppress the threat. a. Maintains effective direct fire against specified targets. b. Uses indirect fire to suppress the threat and conceal movement. c. Uses smoke to conceal movement of friendly personnel (hand held or M203). 		
The movement element begins its disengagement. a. Uses fragmentation, concussion, and smoke grenades to conceal movement. b. Takes up the designated position and engages the threat position.		
 * 4. The team/squad leader directs the base-of-fire element to move to its next location. a. Uses the appropriate movement technique based on the volume and accuracy of threat fire. b. Takes up the next designated position and engages the threat position. 		
 5. The team/squad continues to bound away from the threat. a. Continues to suppress the threat as it breaks contact. b. Element continues bounding until it breaks contact or passes through a higher level support-by-fire position. c. Changes the direction of movement once contact is broken to reduce the ability of the threat to place effective indirect fire on the unit. d. Moves to the last designated rally point in the absence of a leader's instructions. 		
 * 6. The team/squad leader moves the team/squad to the final rally point. a. Accounts for personnel and equipment. b. Reorganizes as required in accordance with unit's tactical standing operating procedures. 		

TASK STEPS AND PERFORMANCE MEASURES	GO	NO-GO
c. Reports to the platoon leader.		

TASK PERFORMANCE / EVALUATION SUMMARY BLOCK							
ITERATION	1	2	3	4	5	M	TOTAL
TOTAL TASK STEPS EVALUATED							
TOTAL TASK STEPS "GO"							
TRAINING STATUS "GO"/"NO-GO"							

[&]quot;*" indicates a leader task step.

Task Number	Task Title	References
04-3306.01-0001	Control Movement Techniques	STP 21-II-MQS
		STP 21-I-MQS
061-283-6003(SL2)	ADJUST INDIRECT FIRE	STP 21-24-SMCT
071-008-0007(SL1)	Engage Targets with an M16A1 or M16A2	STP 21-1-SMCT
	Rifle Using an AN/PAS-13 Series Thermal Sight	
071-311-2025(SL1)	Maintain an M16A1 or M16A2 Rifle	STP 21-1-SMCT
071-311-2125(SL1)	Maintain an M203 Grenade Launcher	STP 21-1-SMCT
071-311-2127(SL1)	Load an M203 Grenade Launcher	STP 21-1-SMCT
071-311-2128(SL1)	Unload an M203 Grenade Launcher	STP 21-1-SMCT
071-311-2129(SL1)	Correct Malfunctions of an M203 Grenade Launcher	STP 21-1-SMCT
071-311-2130(SL1)	Engage Targets with an M203 Grenade Launcher	STP 21-1-SMCT
071-312-3007(SL1)	Prepare a Range Card for an M60 Machine Gun	STP 21-1-SMCT
071-312-3025(SL1)	Maintain an M60 Machine Gun	STP 21-1-SMCT
071-312-3027(SL1)	Load an M60 Machine Gun	STP 21-1-SMCT
071-312-3028(SL1)	Unload an M60 Machine Gun	STP 21-1-SMCT
071-312-3031(SL1)	Engage Targets with an M60 Machine Gun	STP 21-1-SMCT
071-315-2308(SL1)	Engage Targets with an M16A1 or M16A2 Rifle Using a Night Vision Sight AN/PVS-4	STP 21-1-SMCT
071-325-4401(SL1)	Perform Safety Checks on Hand Grenades	STP 21-1-SMCT
071-325-4407(SL1)	Employ Hand Grenades	STP 21-1-SMCT
071-326-0502(SL1)	Move Under Direct Fire	STP 21-1-SMCT
071-326-0503(SL1)	Move Over, Through, or Around Obstacles (Except Minefields)	STP 21-1-SMCT
071-326-0510(SL1)	React to Indirect Fire While Dismounted	STP 21-1-SMCT
071-326-0513(SL1)	Select Temporary Fighting Positions	STP 21-1-SMCT
071-326-0515	SELECT A MOVEMENT ROUTE USING A MAP	STP 21-24-SMCT
071-326-5775(SL4)	Coordinate with an Adjacent Platoon	STP 21-24-SMCT
071-326-5805(SL3)	Conduct a Route Reconnaissance Mission	STP 21-24-SMCT
071-329-1006(SL1)	Navigate from One Point on the Ground to Another Point While Dismounted	STP 21-1-SMCT
101-92Y-0006(SL2)	Inspect equipment for accountability, cleanliness, and serviceability	STP 21-24-SMCT
181-105-1001(SL1)	Comply with the Law of War and the Geneva and Hague Conventions	STP 21-1-SMCT

Task Number	Task Title	References
181-105-2001(SL2)	Enforce the Law of War and the Geneva and	STP 21-24-SMCT
	Hague Conventions	
181-105-2002(SL2)	Conduct Combat Operations According to the	STP 21-24-SMCT
	Law of War	
805C-PAD-2461(SL2	Maintain Accountability of Personnel (Status	STP 21-24-SMCT
•	Report)	

SUPPORTING COLLECTIVE TASKS: NONE

OPFOR TASKS AND STANDARDS

TASK: Disrupt Enemy Movement and Operations Using Tactical Nuclear Weapons (34-OPFOR-1002)

CONDITION: Orders have been received to use tactical nuclear weapons in the enemy's rear. Key locations have been identified.

STANDARD: Tactical nuclear missiles were delivered on target. Movement of equipment and supplies was disrupted or delayed to forward areas. Enemy equipment and supplies were destroyed. A high rate of nuclear casualties was inflicted among enemy troops.

TASK: Disrupt Enemy Movement and Operations Using Persistent and Non-Persistent Chemical Weapons (34-OPFOR-1001)

CONDITION: Conventional artillery weapons or aircraft are available to deliver chemical weapons. Routes and key bases in the rear area have been selected.

STANDARD: Chemical agents were delivered into targeted areas. The movement of enemy supplies and equipment to forward areas was delayed by disrupting command and control systems. Enemy movement was successfully channeled into predesignated ambush areas. Enemy supplies and equipment were contaminated. A high rate of casualties were inflicted on enemy forces.

TASK: Conduct Deliberate Ambush (34-OPFOR-1004)

CONDITION: OPFOR element is operating along an enemy major supply route. Intelligence has reported an enemy convoy approaching the element. Headquarters has ordered complete destruction of the march element. The march element is approximately fifteen minutes from the ambush point. OPFOR element possesses automatic weapons, anti-armor weapons, and command detonated mines.

STANDARD: Prepared ambush site before arrival of enemy convoy. Surprised enemy forces. Forced enemy march element to halt in kill zone. Killed, wounded, or captured enemy personnel and destroyed all vehicles and equipment. Consolidated and withdrew from the area on order. Results of the mission were reported to headquarters.

TASK: Conduct Hasty Ambush (34-OPFOR-1003)

CONDITION: OPFOR element is moving in a concealed area when an enemy element is reported moving along an adjacent route.

STANDARD: The ambush site was prepared before the arrival of enemy element. The enemy force was surprised and casualties were inflicted within the designated kill zone. Delayed enemy march element from reaching its specified destination. Withdrew, on order, within two minutes of ambush initiation. Reported results of mission to headquarters.

TASK: Conduct Sniper Operations (34-OPFOR-1005)

CONDITION: OPFOR element has received a sniper mission from headquarters. Snipers are assigned missions in the enemy rear area along major supply routes and near support sites.

STANDARD: Infiltrated enemy area of operations and set up a well concealed location. Vehicle drivers or personnel on foot were engaged with short bursts of semiautomatic fire. Selected targets were killed or wounded. Prevented position from being discovered and evacuated the area without being detected. Results of the operation were reported to OPFOR headquarters.

TASK: Conduct Air Attacks (34-OPFOR-1006)

CONDITION: OPFOR elements in the rear area have forwarded the coordinates of enemy facilities/elements. OPFOR aircraft have been dispatched to attack enemy installations or convoys.

STANDARD: Support sites, command and control facilities, and/or convoys were located. Attack runs on designated targets were conducted. Enemy equipment, supplies, and vehicles were destroyed and enemy personnel were killed.

TASK: Attack (34-OPFOR-1010)

CONDITION: Enemy rear area support base has been located. PIR's and other intelligence requirements have been obtained by OPFOR patrols. Element has automatic and anti-armor weapons, and light mortars. Element is approximately the size of two platoons.

STANDARD: An attack plan was developed. An attack was initiated using a scheme of maneuver that exploited enemy flanks, gaps, and weaknesses. Covered and concealed routes were used to approach enemy areas. Employed indirect fire to support attack. Penetrated enemy defenses. Destroyed equipment and supplies, inflicted casualties, isolated the support base, and blocked reinforcements. The enemy unit was forced to displace.

TASK: Maintain Contact (34-OPFOR-1011)

CONDITION: OPFOR element is tactically engaged with enemy base defense forces. Enemy forces are withdrawing under pressure.

STANDARD: The enemy forces were engaged decisively. As the enemy withdrew, the unit or force advanced maintaining contact.

ELEMENTS: COMPANY

COMPANY HEADQUARTERS

ANAL & CNTRL TM ANAL & CNTRL SPT ELE GSR SQUAD (3 TEAMS)

CI TM

INTERROGATION TM

TASK: Move Tactically (07-3-C211.34-0001)

(FM 7-7) (FM 7-10) (FM 7-20)

(STP 7-11B24-SM-TG)

ITERATION: 1 2 3 4 5 M (Circle)

COMMANDER/LEADER ASSESSMENT: T P U (Circle)

CONDITIONS: While conducting tactical operations as part of a task force, the platoon receives an OPFORD/FRAGO directing it to conduct tactical movement. The order includes graphic control measures for movement; it may or may not designate the route or axis of advance. Enemy contact may or may not be expected during the movement. Some iterations of this task should be performed in MOPP4.

TASK STANDARDS: The platoon moves on the route or axis of advance using formations and techniques of movement as specified in the OPORD/FRAGO or as directed by their platoon leader. As necessary, the platoon adjusts the route/axis, formation, and/or movement technique in response to the changing probability of enemy contact and/or changes in the tactical situation. Maintains movement security at all times.

TASK STEPS AND PERFORMANCE MEASURES	GO	NO-GO
 * 1. Platoon leader conducts troop-leading procedures, with emphasis on the following planning considerations: a. Executes the eight troop-leading steps as thoroughly as the tactical situation permits. b. Develops a thorough mission analysis, focusing on the factors of mission, enemy, terrain, troops-time and civilian considerations (METT-TC). Assign all squads an area of responsibility. c. Conducts reconnaissance and develops a movement plan as time permits. Direct squad leaders to assign individual areas of responsibility. d. Plan the use of dismounts when any of the following condition apply: (1) Detailed reconnaissance is required. (2) Stealth is required (3) Enemy contact is expected or visual contact has been made. (4) Vehicle movement is restricted by terrain. (5) Time is not limited (6) Security is the primary concern. e. Initiates movement to designated route or sector as required to support the plan. 		
 * 2. Determine appropriate movement route, technique, and formation based on mission analysis and reconnaissance. a. Select movement route that provides adequate cover and concealment (unless specified in the OPORD/FRAGO). b. Selects technique of movement based on METT-TC (unless specified in the OPORD/FRAGO). 		

TASK STEPS AND PERFORMANCE MEASURES	GO	NO-GO
 (1) Selects traveling technique when speed is necessary and enemy contact is not likely. OR (2) Selects traveling overmatch technique when speed is necessary, but enemy contact is possible. OR (3) Selects bounding overmatch technique when enemy contact is expected or when crossing a danger area. (a) Selects alternate bounding method when a secure, but more rapid, advance is required. (b) Selects successive bounding methods when maximum security and ease of control are required. c. Selects movement formation based on METT-TC (unless specified in the OPORD/FRAGO or unit SOP. (1) Selects column formation when speed is critical, when the platoon is moving through restrictive terrain on a specific route, and/or when enemy contact is not likely. OR (2) Selects staggered column formation when speed is critical, when there is limited area for lateral dispersion, and/or when enemy contact is not likely. OR (3) Selects vee formation when terrain restricts movement or when overmatch within the platoon is required. OR (4) Selects line formation when the commander specifies maximum 	GO	NO-GO
reconnaissance forward and/or multiple separate reconnaissance sources. 3. Employ the selected technique of movement and formation. a. Uses the correct visual signal and/or voice command. OR b. Uses graphic control measures or other cues to initiate the technique of movement.		
 * 4. Designate the movement technique to be used based on METT-TC considerations. a. As ordered, employs traveling techniques of movements. (1) Assumes correct order of march as directed. (2) Moves continuously as one unit, with one element trailing the other. (3) Maintains interval and dispersion between vehicles as terrain and weather permit. (4) Uses terrain driving techniques by individual vehicles to reduce exposure. (5) Maintains visual contact between lead and trail elements. (6) As much as possible, maintains team integrity and organizes the formation for the ease of deployment for the upcoming mission. (7) Maintains areas of responsibility for observation and fire to ensure 360 		
degree security. b. As ordered, employs traveling overmatch technique of movement. (1) Choose the appropriate formation (a) Team vee (b) Team wedge (2) Assumes positions as lead and tail elements as designated. (3) Lead elements moves continuously while the trail element halts periodically at vantage points from which it can provide support/support by fire for the lead elements (4) Uses terrain driving (when mounted) techniques by individual vehicles to reduce exposure. (5) Maintain command and control of platoon/team, using hand-and-arm signals of FM communications as the terrain allows		

TASK STEPS AND PERFORMANCE MEASURES	GO	NO-GO
(6) Maintains 360 degree security.		
(7) Scouts as necessary to maintain security.		
c. As ordered, employs bounding overmatch technique of movement		
(1) Assumes appropriate formation (team vee or team wedge) as		
designated.		
(2) Assumes positions as lead (bounding) and trail (overmatch) elements		
as designated.		
(3) Executes the following actions when using alternate bounds:		
(a) The designated overmatch element (called A team in this		
example; it can also be a single vehicle) occupies firing positions		
that afford optimum fields of observation and fire and provides support/support by fire or the bounding element (team B in this		
example).		
(b) Once team A reports "SET", team B begins its bound past team		
A, taking care not to obstruct the overmatch element's fields of		
observation and fire (IAW METT-TC)		
(c) Team B occupies/SBF position within observation range of team		
A and no more than half the distance of the maximum effective		
range of team A's main weapon system.		
(d) Once team B reports "SET", team A begins its bound in the		
direction of team B's position.		
(e) Team A occupies the position an/SBF position abreast of team B,		
taking care not obstruct fields of observation and fire (IAW METT-		
TC).		
(f) The two elements/vehicles repeat this sequence of bounding until		
the platoon/team halt or the technique of movement is changed.		
(g) Platoon/team dismounts scouts as necessary to provide security.		
5. Platoon/team moves using appropriate formation as directed by the platoon/team		
leader.		
a. Executes column formation.		
(1) Briefs team leaders on the route of march(and specifies use of way		
points		
(2) Position himself where the platoon can most effectively execute the		
formation and where he can best command and control the platoon		
(3) direct teams to move to designated position with in the formation.(4) Ensures proper intervals and speed is maintained.		
(5) Provides 360 degree security.		
b. Executes staggered column formation		
(1) Brief team leaders on the route of march, specifies use of waypoints.		
(2) Positions himself where the platoon can most effectively execute the		
formation and where he can best command and control the platoon		
(3) Directs teams to move into designated positions within the formation,		
with individuals staggered on alternate sides of the prescribe route and		
the trail sections positioned to provide overmatch for the lead section,		
as necessary		
(4) Ensure soldiers maintain proper lateral dispersion, interval and speed.		
(5) Provide 360 degree security.		
c. Execute a vee formation (1) Plateon leader deploys team C. Plateon Sergeant deploys team R.		
(1) Platoon leader deploys team C, Platoon Sergeant deploys team B.(2) A and B teams reconnoiter forward while team C provides		
support/support by fire.		
(3) Ensure soldiers maintain positions so that the trail team can monitoring		
the lead teams' movement.		
(4) Ensures soldiers maintain proper later dispersion, interval and speed.		

TASK STEPS AND PERFORMANCE MEASURES	GO	NO-GO
(5) Provide security to the front and flanks.		
d. Execute a line formation		
(1) Platoon deploys in linear configuration, allowing maximum		
reconnaissance forward.		
(2) Platoon leader deploys team C; Platoon Sergeant should deploy team B.		
(3) Ensure soldiers maintain proper lateral dispersion, interval, and speed.(4) Provide security to the front		
6. Platoon executes herringbone or coil formation when it must establish local		
security during a halt or at the completion of tactical movement.		
a. Executes a herring bone formation when the platoon makes a scheduled or		
unscheduled halt (assume a hasty defense with 360 degree security while		
remaining postured to resume movement in the direction of travel.		
(1) Uses graphic control measures or a cue to initiate the formation change. or		
(2) Uses proper voice command or visual signals.		
(3) Directs soldiers to move into covered and concealed positions on		
alternating sides of the route.		
(4) Directs soldiers to orient outward and maintain proper dispersion.		
(5) Maintain 360 degree security.		
(6) In an unscheduled halt, take the following actions.		
(a) Determine the cause of the halt.		
(b) Inform leaders of the halt and its cause.		
(c) Develop a course of action.		
(d) Resume movement as soon as possible.		
(7) In a scheduled halt, take the following actions.		
(a) Direct platoon to perform maintenance operations.		
(b) Direct platoon to conduct resupply operations if required.		
b. Executes a coil formation when the platoon/team is operating independently		
and must establish 360 degrees of security during extended halts or lulls in		
combat IAW METT-TC factors		
(1) Uses graphic control measures or a cute to initiate the formation		
change. or		
(2) Uses proper voice command or visual signal.		
(3) In a HMMWV, vehicles move into designated positions within the		
formation. These steps apply:		
(a) A Team occupies a cover and concealed position in the direction		
of travel (12 o'clock).		
(b) B Team occupies a covered and concealed position at 3 o'clock.		
(c) C Team occupies a covered and concealed position at 9 o'clock.		
(d) D Team occupies a covered and concealed position at 6 o'clock.		
(e) Headquarters team occupies a covered and concealed position in		
the center of the formation.		
(4) Orient vehicles outward and maintains proper dispersion IAW METT-		
TC and/or OPORD/FRAGO.		
(5) Orient weapons outward to maintain 360 degree security.		

TASK PERFORMANCE / EVALUATION SUMMARY BLOCK							
ITERATION 1 2 3 4 5 M TOTAL						TOTAL	
TOTAL TASK STEPS EVALUATED							
TOTAL TASK STEPS "GO"							
TRAINING STATUS "GO"/"NO-GO"							

[&]quot;*" indicates a leader task step.

Task Number	Task Title	References
04-3306.01-0001	Control Movement Techniques	STP 21-II-MQS
		STP 21-I-MQS
071-326-0502(SL1)	Move Under Direct Fire	STP 21-1-SMCT
071-326-0503(SL1)	Move Over, Through, or Around Obstacles (Except Minefields)	STP 21-1-SMCT
071-326-0510(SL1)	React to Indirect Fire While Dismounted	STP 21-1-SMCT
071-326-0515	SELECT A MOVEMENT ROUTE USING A MAP	STP 21-24-SMCT
071-326-3002(SL1)	React to Indirect Fire While Mounted	STP 21-1-SMCT
071-326-5630	CONDUCT MOVEMENT TECHNIQUES BY A PLATOON	STP 21-24-SMCT
071-329-1006(SL1)	Navigate from One Point on the Ground to Another Point While Dismounted	STP 21-1-SMCT
071-329-1030(SL1)	Navigate from One Point on the Ground to Another Point While Mounted	STP 21-1-SMCT
191-380-0109(SL4)	PLAN PATROL ACTIVITIES	STP 21-24-SMCT
850-001-2000(SL2)	Employ Accident Prevention Measures and Risk Mgt Process	STP 21-24-SMCT
850-001-3001(SL3)	Control Mission Safety Hazard	STP 21-24-SMCT
850-001-4001(SL4)	Integrate Risk Mgt Into Platoon	STP 21-24-SMCT

SUPPORTING COLLECTIVE TASKS: NONE

OPFOR TASKS AND STANDARDS

TASK: Conduct Hasty Ambush (34-OPFOR-1003)

CONDITION: OPFOR element is moving in a concealed area when an enemy element is reported moving along an adjacent route.

STANDARD: The ambush site was prepared before the arrival of enemy element. The enemy force was surprised and casualties were inflicted within the designated kill zone. Delayed enemy march element from reaching its specified destination. Withdrew, on order, within two minutes of ambush initiation. Reported results of mission to headquarters.

TASK: Conduct Air Attacks (34-OPFOR-1006)

CONDITION: OPFOR elements in the rear area have forwarded the coordinates of enemy facilities/elements. OPFOR aircraft have been dispatched to attack enemy installations or convoys.

STANDARD: Support sites, command and control facilities, and/or convoys were located. Attack runs on designated targets were conducted. Enemy equipment, supplies, and vehicles were destroyed and enemy personnel were killed.

TASK: Disrupt Enemy Movement and Operations Using Tactical Nuclear Weapons (34-OPFOR-1002)

CONDITION: Orders have been received to use tactical nuclear weapons in the enemy's rear. Key locations have been identified.

STANDARD: Tactical nuclear missiles were delivered on target. Movement of equipment and supplies was disrupted or delayed to forward areas. Enemy equipment and supplies were destroyed. A high rate of nuclear casualties was inflicted among enemy troops.

TASK: Conduct Aerial Reconnaissance (34-OPFOR-1007)

CONDITION: OPFOR HQ requires intelligence on the location and identification of enemy elements. Aircraft is dispatched to take photographs and conduct a visual inspection of enemy area.

STANDARD: Located and photographed enemy positions in assigned sectors, to include: support and storage bases and command and control facilities. Visual checks were conducted when possible. The enemy was not engaged. Priority Intelligence Requests and other Information Requirements were reported to OPFOR HQ.

TASK: Disrupt Enemy Movement and Operations Using Persistent and Non-Persistent Chemical Weapons (34-OPFOR-1001)

CONDITION: Conventional artillery weapons or aircraft are available to deliver chemical weapons. Routes and key bases in the rear area have been selected.

STANDARD: Chemical agents were delivered into targeted areas. The movement of enemy supplies and equipment to forward areas was delayed by disrupting command and control systems. Enemy movement was successfully channeled into predesignated ambush areas. Enemy supplies and equipment were contaminated. A high rate of casualties were inflicted on enemy forces.

TASK: Conduct Deliberate Ambush (34-OPFOR-1004)

CONDITION: OPFOR element is operating along an enemy major supply route. Intelligence has reported an enemy convoy approaching the element. Headquarters has ordered complete destruction of the march element. The march element is approximately fifteen minutes from the ambush point. OPFOR element possesses automatic weapons, anti-armor weapons, and command detonated mines.

STANDARD: Prepared ambush site before arrival of enemy convoy. Surprised enemy forces. Forced enemy march element to halt in kill zone. Killed, wounded, or captured enemy personnel and destroyed all vehicles and equipment. Consolidated and withdrew from the area on order. Results of the mission were reported to headquarters.

TASK: Maintain Contact (34-OPFOR-1011)

CONDITION: OPFOR element is tactically engaged with enemy base defense forces. Enemy forces are withdrawing under pressure.

STANDARD: The enemy forces were engaged decisively. As the enemy withdrew, the unit or force advanced maintaining contact.

TASK: Conduct Sniper Operations (34-OPFOR-1005)

CONDITION: OPFOR element has received a sniper mission from headquarters. Snipers are assigned missions in the enemy rear area along major supply routes and near support sites.

STANDARD: Infiltrated enemy area of operations and set up a well concealed location. Vehicle drivers or personnel on foot were engaged with short bursts of semiautomatic fire. Selected targets were killed or wounded. Prevented position from being discovered and evacuated the area without being detected. Results of the operation were reported to OPFOR headquarters.

TASK: Attack (34-OPFOR-1010)

CONDITION: Enemy rear area support base has been located. PIR's and other intelligence requirements have been obtained by OPFOR patrols. Element has automatic and anti-armor weapons, and light mortars. Element is approximately the size of two platoons.

STANDARD: An attack plan was developed. An attack was initiated using a scheme of maneuver that exploited enemy flanks, gaps, and weaknesses. Covered and concealed routes were used to approach enemy areas. Employed indirect fire to support attack. Penetrated enemy defenses. Destroyed equipment and supplies, inflicted casualties, isolated the support base, and blocked reinforcements. The enemy unit was forced to displace.

TASK: Conduct Electronic Warfare (34-OPFOR-1012)

CONDITION: OPFOR employs collection and direction finding assets (ground and air), to monitor and locate enemy forces.

STANDARD: The positions of enemy command, intelligence, and logistics units were located. The locations of the positions were forwarded to OPFOR headquarters. Jamming signals were used against enemy radio receivers. Enemy radio nets were monitored and all information of intelligence value was reported to OPFOR HQ.

TASK: Conduct Raid (34-OPFOR-1009)

CONDITION: OPFOR element has occupied an objective rally point and has orders to conduct a raid on a rear area base.

STANDARD: Enemy forces were surprised. Assaulted enemy support base and accomplished assigned tasks. Specified equipment and supplies were destroyed. Decisive engagement was avoided. All personnel were withdrawn from the area within the prescribed time. The collected intelligence data satisfied the Priority Intelligence Requirements.

ELEMENTS: COMPANY HEADQUARTERS

COMPANY

TASK: Perform a Tactical Road March (07-3-C227.34-0001)

(<u>FM 21-18</u>) (FM 7-10) (FM 7-70)

(FM 7-8)

ITERATION: 1 2 3 4 5 M (Circle)

COMMANDER/LEADER ASSESSMENT: T P U (Circle)

CONDITIONS: The platoon has received an OPORD/FRAGO, completed with graphics to conduct a tactical road march as part of brigade task force operation. The order specifies the arrival time at the SP as well as the march speed, interval, and order of march. All planning and preparation are complete, including reconnaissance to determine the time-distance factor to the start point. Enemy contact is not expected. Some iterations of this task should be performed in MOPP4.

TASK STANDARDS: The platoon moves through the start point, check points, and release point at the times specified in the OPORD/FRAGO and completes movement to the location designated in the order.

TASK STEPS AND PERFORMANCE MEASURES	GO	NO-GO
 * 1. Platoon leader initiates road march and controls platoon movement toward the start point. a. Directs platoon to begin movement using designated formation, movement technique, and vehicle interval and speed. b. Position himself where he can best control the movement of the platoon. c. Uses visual signals or FM radio to communicate with platoon in accordance with OPORD/FRAGO or unit SOP. 		
Conduct the road movement. a. Cross start point at the designated time. b. Maintain personnel and vehicle intervals and rate of march specified in the order or unit SOP. c. Follow the prescribed route.		
3. Maintain local security throughout the movement.a. Maintain all-around observation at all times to include air guards.b. Orient as directed to establish unit local security.		
4. Report and react to enemy contact. a. Report and react in accordance with directions in OPORD. b. Report and react in accordance with unit SOP.		
 5. Unit halts. a. Conduct halt at regular intervals in accordance with unit SOP (as the tactical situation permits) to rest troops, adjust and redistribute equipment, and perform foot hygiene. b. Position element to provide all-around security. c. Report all halts to next higher headquarters. d. Position vehicles in a herringbone formation. e. Dismount personnel to provide local security. f. Check condition of personnel and equipment. g. Coordinate with adjacent unit. h. Report status to higher headquarters. 		
* 6. Control the unit.		

TASK STEPS AND PERFORMANCE MEASURES	GO	NO-GO
 a. Use visual, messenger, or radio signals for control throughout the movement. b. Report control measures as directed by the SOP or the order. c. Use or modify control measures from the order, as needed. 		
 7. Arrive at the release point at the time specified in the order. a. Meet the quartering party guide (if designated). b. Pass through the release point without halting. c. Report crossing to higher headquarters. 		

TASK PERFORMANCE / EVALUATION SUMMARY BLOCK							
ITERATION 1 2 3 4 5 M TOTAL						TOTAL	
TOTAL TASK STEPS EVALUATED							
TOTAL TASK STEPS "GO"							
TRAINING STATUS "GO"/"NO-GO"							

[&]quot;*" indicates a leader task step.

Task Number	Task Title	References
071-326-0510(SL1)	React to Indirect Fire While Dismounted	STP 21-1-SMCT
071-326-0608(SL2)	Use Visual Signaling Techniques	STP 21-24-SMCT
071-326-3002(SL1)	React to Indirect Fire While Mounted	STP 21-1-SMCT
071-326-3013(SL3)	CONDUCT A TACTICAL ROAD MARCH	STP 21-24-SMCT
071-326-5805(SL3)	Conduct a Route Reconnaissance Mission	STP 21-24-SMCT
071-329-1006(SL1)	Navigate from One Point on the Ground to	STP 21-1-SMCT
	Another Point While Dismounted	
071-329-1019(SL2)	Use a Map Overlay	STP 21-24-SMCT
071-329-1030(SL1)	Navigate from One Point on the Ground to	STP 21-1-SMCT
	Another Point While Mounted	
113-637-2001(SL1)	Communicate via a Tactical Radio	STP 21-1-SMCT
191-379-4407(SL2)	PLAN CONVOY SECURITY OPERATIONS	STP 21-24-SMCT
551-88M-0001(SL3)	Lead a Convoy Serial/March Unit	STP 21-24-SMCT
551-88M-0005(SL1)	Operate a Vehicle in a Convoy	STP 21-1-SMCT
850-001-2000(SL2)	Employ Accident Prevention Measures and	STP 21-24-SMCT
	Risk Mgt Process	
850-001-3001(SL3)	Control Mission Safety Hazard	STP 21-24-SMCT
850-001-4001(SL4)	Integrate Risk Mgt Into Platoon	STP 21-24-SMCT

SUPPORTING COLLECTIVE TASKS: NONE

OPFOR TASKS AND STANDARDS

TASK: Conduct Deliberate Ambush (34-OPFOR-1004)

CONDITION: OPFOR element is operating along an enemy major supply route. Intelligence has reported an enemy convoy approaching the element. Headquarters has ordered complete destruction of the march element. The march element is approximately fifteen minutes from the ambush point. OPFOR element possesses automatic weapons, anti-armor weapons, and command detonated mines.

STANDARD: Prepared ambush site before arrival of enemy convoy. Surprised enemy forces. Forced enemy march element to halt in kill zone. Killed, wounded, or captured enemy personnel and destroyed all vehicles and equipment. Consolidated and withdrew from the area on order. Results of the mission were reported to headquarters.

TASK: Conduct Sniper Operations (34-OPFOR-1005)

CONDITION: OPFOR element has received a sniper mission from headquarters. Snipers are assigned missions in the enemy rear area along major supply routes and near support sites.

STANDARD: Infiltrated enemy area of operations and set up a well concealed location. Vehicle drivers or personnel on foot were engaged with short bursts of semiautomatic fire. Selected targets were killed or wounded. Prevented position from being discovered and evacuated the area without being detected. Results of the operation were reported to OPFOR headquarters.

TASK: Conduct Air Attacks (34-OPFOR-1006)

CONDITION: OPFOR elements in the rear area have forwarded the coordinates of enemy facilities/elements. OPFOR aircraft have been dispatched to attack enemy installations or convoys.

STANDARD: Support sites, command and control facilities, and/or convoys were located. Attack runs on designated targets were conducted. Enemy equipment, supplies, and vehicles were destroyed and enemy personnel were killed.

TASK: Disrupt Enemy Movement and Operations Using Tactical Nuclear Weapons (34-OPFOR-1002)

CONDITION: Orders have been received to use tactical nuclear weapons in the enemy's rear. Key locations have been identified.

STANDARD: Tactical nuclear missiles were delivered on target. Movement of equipment and supplies was disrupted or delayed to forward areas. Enemy equipment and supplies were destroyed. A high rate of nuclear casualties was inflicted among enemy troops.

TASK: Conduct Aerial Reconnaissance (34-OPFOR-1007)

CONDITION: OPFOR HQ requires intelligence on the location and identification of enemy elements. Aircraft is dispatched to take photographs and conduct a visual inspection of enemy area.

STANDARD: Located and photographed enemy positions in assigned sectors, to include: support and storage bases and command and control facilities. Visual checks were conducted when possible. The enemy was not engaged. Priority Intelligence Requests and other Information Requirements were reported to OPFOR HQ.

TASK: Disrupt Enemy Movement and Operations Using Persistent and Non-Persistent Chemical Weapons (34-OPFOR-1001)

CONDITION: Conventional artillery weapons or aircraft are available to deliver chemical weapons. Routes and key bases in the rear area have been selected.

STANDARD: Chemical agents were delivered into targeted areas. The movement of enemy supplies and equipment to forward areas was delayed by disrupting command and control systems. Enemy movement was successfully channeled into predesignated ambush areas. Enemy supplies and equipment were contaminated. A high rate of casualties were inflicted on enemy forces.

TASK: Conduct Hasty Ambush (34-OPFOR-1003)

CONDITION: OPFOR element is moving in a concealed area when an enemy element is reported moving along an adjacent route.

STANDARD: The ambush site was prepared before the arrival of enemy element. The enemy force was surprised and casualties were inflicted within the designated kill zone. Delayed enemy march element from reaching its specified destination. Withdrew, on order, within two minutes of ambush initiation. Reported results of mission to headquarters.

TASK: Maintain Contact (34-OPFOR-1011)

CONDITION: OPFOR element is tactically engaged with enemy base defense forces. Enemy forces are withdrawing under pressure.

STANDARD: The enemy forces were engaged decisively. As the enemy withdrew, the unit or force advanced maintaining contact.

TASK: Attack (34-OPFOR-1010)

CONDITION: Enemy rear area support base has been located. PIR's and other intelligence requirements have been obtained by OPFOR patrols. Element has automatic and anti-armor weapons, and light mortars. Element is approximately the size of two platoons.

STANDARD: An attack plan was developed. An attack was initiated using a scheme of maneuver that exploited enemy flanks, gaps, and weaknesses. Covered and concealed routes were used to approach enemy areas. Employed indirect fire to support attack. Penetrated enemy defenses. Destroyed equipment and supplies, inflicted casualties, isolated the support base, and blocked reinforcements. The enemy unit was forced to displace.

TASK: Conduct Raid (34-OPFOR-1009)

CONDITION: OPFOR element has occupied an objective rally point and has orders to conduct a raid on a rear area base.

STANDARD: Enemy forces were surprised. Assaulted enemy support base and accomplished assigned tasks. Specified equipment and supplies were destroyed. Decisive engagement was avoided. All personnel were withdrawn from the area within the prescribed time. The collected intelligence data satisfied the Priority Intelligence Requirements.

ELEMENTS: COMPANY HEADQUARTERS

COMPANY

TASK: Occupy Assembly Area (07-3-C228.34-0001)

(<u>FM 7-10</u>) (FM 20-3) (FM 71-1)

 $\overline{(FM 7-7)}$ (FM 7-8)

ITERATION: 1 2 3 4 5 M (Circle)

COMMANDER/LEADER ASSESSMENT: T P U (Circle)

CONDITIONS: The platoon has been ordered to occupy an assembly area in preparation for combat operations. The enemy has the capability to attack by air, ground and indirect fire. Some iterations of this task should be performed in MOPP4.

TASK STANDARDS: The platoon moved all personnel and essential equipment into thief assigned positions within the time specified in the operations order. Platoon occupation was not hindered by the enemy. The time required to prepare is increased when conducting this task in mission oriented protective posture-4 (MOPP-4).

TASK STEPS AND PERFORMANCE MEASURES	GO	NO-GO
 * 1. Quartering party under the supervision of the platoon leader, moves to the assembly are and prepares the area for the main body. a. Establish initial site security. b. Reconnoiters the area. c. Prepare the area in accordance with the tactical standing operating procedures. d. Assign the section sectors. e. Check for and mark or remove enemy obstacles and mines. f. Check for nuclear, biological, and chemical contamination. g. Select crew weapons firing positions and avenues of approach. h. Select command post location. i. Establish internal/external wire communications. 		
As the platoon enters the assembly area, quartering party members, waiting in covered and concealed positions, move out to guide them to their designated areas.		
 * 3. The platoon establishes and maintains local security from enemy air and ground forces. a. Squad leaders confirm defense sectors with platoon leader/platoon sergeant. b. Observation posts are placed on critical avenues of approach, and establish communications. c. Unit maintains noise, light and camouflage discipline. d. Conduct patrols in accordance with tactical standing operating procedures. e. Issue a contingency plan in case of enemy contact. 		
The unit prepares for the next mission in accordance with tactical standing operating procedures.		
The platoon leader/platoon sergeant coordinates, as a minimum, with the element on the left and right.		

TASK STEPS AND PERFORMANCE MEASURES	GO	NO-GO
 a. Establishes responsibility for overlapping enemy avenues of approach between adjacent. 		
b. Exchanges information on observation posts and unit signals.		
 6. The platoon leader/platoon sergeant develops a defense plan to occupy assembly area. a. Prepares the defense diagram. b. Employs crew served weapons c. Establishes left and right perimeters. d. Emplaces mines and obstacles, ensuring they are covered by fire. 		
Forward the defense sketch to the battalion command post; retain one copy for platoon use.		
 8. On leaving the assembly area the following must be accomplished. a. Recovers all mines and obstacles. b. Eliminates signs of the unit's presence in the area (trash, aiming stakes, communication wire, etc.) c. Does not leave anything of intelligence value. 		

TASK PERFORMANCE / EVALUATION SUMMARY BLOCK							
ITERATION 1 2 3 4 5 M TOTAL						TOTAL	
TOTAL TASK STEPS EVALUATED							
TOTAL TASK STEPS "GO"							
TRAINING STATUS "GO"/"NO-GO"							

[&]quot;*" indicates a leader task step.

Task Number	Task Title	References
031-503-3008(SL2)	IMPLEMENT MISSION-ORIENTED PROTECTIVE POSTURE	STP 21-24-SMCT
052-191-1361(SL1)	CAMOUFLAGE YOURSELF AND YOUR INDIVIDUAL EQUIPMENT	STP 21-1-SMCT
052-191-1362(SL1)	CAMOUFLAGE EQUIPMENT	STP 21-1-SMCT
052-192-1135(SL1)	LOCATE MINES BY PROBING	STP 21-1-SMCT
071-022-0015(SL1)	Prepare a Range Card for a Caliber .50 M2 Machine Gun	STP 21-1-SMCT
071-030-0002(SL1)	Prepare a Range Card for an MK19 Machine Gun	STP 21-1-SMCT
071-312-4032(SL1)	Prepare a Range Card for an M249 Machine Gun	STP 21-1-SMCT
071-326-0503(SL1)	Move Over, Through, or Around Obstacles (Except Minefields)	STP 21-1-SMCT
071-326-0513(SL1)	Select Temporary Fighting Positions	STP 21-1-SMCT
071-326-5703(SL1)	Construct Individual Fighting Positions	STP 21-1-SMCT
071-326-5704(SL2)	Supervise Construction of a Fighting Position	STP 21-24-SMCT
071-326-5705(SL2)	Establish an Observation Post	STP 21-24-SMCT
071-326-5775(SL4)	Coordinate with an Adjacent Platoon	STP 21-24-SMCT
071-329-1006(SL1)	Navigate from One Point on the Ground to Another Point While Dismounted	STP 21-1-SMCT

Task Number	Task Title	References
071-329-1030(SL1)	Navigate from One Point on the Ground to	STP 21-1-SMCT
	Another Point While Mounted	
071-331-0815(SL1)	Practice Noise, Light, and Litter Discipline	STP 21-1-SMCT
071-410-0012(SL3)	Conduct Occupation of an Assembly Area	STP 21-24-SMCT
071-430-0002(SL2)	Conduct a Defense by a Squad	STP 21-24-SMCT
071-430-0006(SL4)	Conduct a Defense by a Platoon	STP 21-24-SMCT
071-710-0006(SL1)	Plan Use of Night Vision Devices	STP 21-1-SMCT
113-600-2001(SL1)	Communicate Via a Tactical Telephone	STP 21-1-SMCT
113-637-2001(SL1)	Communicate via a Tactical Radio	STP 21-1-SMCT
805C-PAD-2461(SL2	Maintain Accountability of Personnel (Status Report)	STP 21-24-SMCT
850-001-2000(SL2)	Employ Accident Prevention Measures and Risk Mgt Process	STP 21-24-SMCT
850-001-3001(SL3)	Control Mission Safety Hazard	STP 21-24-SMCT
850-001-4001(SL4)	Integrate Risk Mgt Into Platoon	STP 21-24-SMCT

SUPPORTING COLLECTIVE TASKS: NONE

OPFOR TASKS AND STANDARDS

TASK: Conduct Raid (34-OPFOR-1009)

CONDITION: OPFOR element has occupied an objective rally point and has orders to conduct a raid on a rear area base.

STANDARD: Enemy forces were surprised. Assaulted enemy support base and accomplished assigned tasks. Specified equipment and supplies were destroyed. Decisive engagement was avoided. All personnel were withdrawn from the area within the prescribed time. The collected intelligence data satisfied the Priority Intelligence Requirements.

TASK: Conduct Air Attacks (34-OPFOR-1006)

CONDITION: OPFOR elements in the rear area have forwarded the coordinates of enemy facilities/elements. OPFOR aircraft have been dispatched to attack enemy installations or convoys.

STANDARD: Support sites, command and control facilities, and/or convoys were located. Attack runs on designated targets were conducted. Enemy equipment, supplies, and vehicles were destroyed and enemy personnel were killed.

TASK: Gather Intelligence (34-OPFOR-1008)

CONDITION: OPFOR elements, operating in the rear area, are planning attacks on enemy bases. Information is needed before plans are finalized.

STANDARD: All Priority Intelligence Requests and other intelligence requirements were identified. Passed through any outpost, defensive wire, or warning device undetected. Moved to an observation point that offered cover and concealment and was close enough to gather required information. Gathered data which answered intelligence requirements. Withdrew from area undetected. All information of value was reported to OPFOR headquarters.

TASK: Disrupt Enemy Movement and Operations Using Persistent and Non-Persistent Chemical Weapons (34-OPFOR-1001)

CONDITION: Conventional artillery weapons or aircraft are available to deliver chemical weapons. Routes and key bases in the rear area have been selected.

STANDARD: Chemical agents were delivered into targeted areas. The movement of enemy supplies and equipment to forward areas was delayed by disrupting command and control systems. Enemy movement was successfully channeled into predesignated ambush areas. Enemy supplies and equipment were contaminated. A high rate of casualties were inflicted on enemy forces.

TASK: Conduct Hasty Ambush (34-OPFOR-1003)

CONDITION: OPFOR element is moving in a concealed area when an enemy element is reported moving along an adjacent route.

STANDARD: The ambush site was prepared before the arrival of enemy element. The enemy force was surprised and casualties were inflicted within the designated kill zone. Delayed enemy march element from reaching its specified destination. Withdrew, on order, within two minutes of ambush initiation. Reported results of mission to headquarters.

TASK: Maintain Contact (34-OPFOR-1011)

CONDITION: OPFOR element is tactically engaged with enemy base defense forces. Enemy forces are withdrawing under pressure.

STANDARD: The enemy forces were engaged decisively. As the enemy withdrew, the unit or force advanced maintaining contact.

TASK: Conduct Sniper Operations (34-OPFOR-1005)

CONDITION: OPFOR element has received a sniper mission from headquarters. Snipers are assigned missions in the enemy rear area along major supply routes and near support sites.

STANDARD: Infiltrated enemy area of operations and set up a well concealed location. Vehicle drivers or personnel on foot were engaged with short bursts of semiautomatic fire. Selected targets were killed or wounded. Prevented position from being discovered and evacuated the area without being detected. Results of the operation were reported to OPFOR headquarters.

TASK: Attack (34-OPFOR-1010)

CONDITION: Enemy rear area support base has been located. PIR's and other intelligence requirements have been obtained by OPFOR patrols. Element has automatic and anti-armor weapons, and light mortars. Element is approximately the size of two platoons.

STANDARD: An attack plan was developed. An attack was initiated using a scheme of maneuver that exploited enemy flanks, gaps, and weaknesses. Covered and concealed routes were used to approach enemy areas. Employed indirect fire to support attack. Penetrated enemy defenses. Destroyed equipment and supplies, inflicted casualties, isolated the support base, and blocked reinforcements. The enemy unit was forced to displace.

ELEMENTS: COMPANY HEADQUARTERS

COMPANY

TASK: Perform Passage of Lines (07-3-C229.34-0001)

(FM 7-10) (FM 7-7)

(FM 7-8)

ITERATION: 1 2 3 4 5 M (Circle)

COMMANDER/LEADER ASSESSMENT: T P U (Circle)

CONDITIONS: The element is operating as a separate unit and is required to conduct a passage of lines. The enemy can attack with indirect fire, aircraft, or company size mounted or dismounted forces. Some iterations of this task should be performed in MOPP4.

TASK STANDARDS: The unit moved all personnel and equipment through the stationary unit not later than the time specified in the order. The unit main body did not encountered the enemy during the departure from friendly lines and sustained no casualties from friendly fire. The time required to prepare is increased when conducting this task in mission oriented protective posture-4.

TASK STEPS AND PERFORMANCE MEASURES	GO	NO-GO
 * 1. Receive the operations order. a. Initiate planning for the operation. b. Conduct coordination for the operation. 		
 * 2. The passing force leader meets with the stationary unit leader: a. Arrange for a specific time. b. Determine meeting location. 		
 * 3. The passing unit leader coordinates the passage through and reentry of lines with the forward unit leader. a. Ensure both unit personnel are aware of each units identification. b. Keep stationary unit leader informed as to size of passing unit. c. Coordinate time(s) of departure and return. d. Define area of operation. 		
* 4. The passing leader coordinates with the stationary leader. a. Exchange enemy intelligence information. b. Completes joint reconnaissance of the position. c. Explain passing unit scheme of maneuver. d. Coordinate recognition signals for the passage both near and far. e. Plan for guides and passage control measures. f. Coordinate security measure for the passage. g. Designate fire support responsibilities and fire plans. h. Exchange information on terrain and existing obstacles. i. Determine when and where battle hand-over occurs. j. Coordinate combat service support (items left on the position).		
 * 5. Both leaders coordinate specific control measures for the passage. a. Plan locations of contact points. b. Point out locations of passage points. c. Identify release points and battle hand-over line. d. Exchange call signs, frequencies, code words, signals, and challenge and passwords. 		
passwords. * 6. Both leaders perform leaders reconnaissance of the passage area:		

TASK STEPS AND PERFORMANCE MEASURES	GO	NO-GO
 a. Physically locate the passage-of-lines points. b. Identify obstacle locations and safety lines. c. Point out release points. d. Physically reconnoiter the assembly area (for rearward passage). e. Identify contact points. f. Walk the stationary force positions. g. Identify combat support and combat service support elements (command posts, observation posts, and antiarmor and mortar positions). h. Ensure reconnaissance and other activities do not reveal the operation to the enemy. 		
 * 7. The passing leader checks with other leaders who will be operating in the same or adjacent areas. a. Exchange intelligence information on the enemy. b. Exchange terrain data. 		
8. Passing unit arrives in the stationary unit area.a. Move into secure position as designated in the primary coordination meeting with the stationary leader.b. Start final preparations for the passage of line.		
 9. The passing unit leader issues a contingency plan before moving out to make final coordination. a. Brief the unit on what is happening and what is going to happen. b. Confirm chain of command. c. Prescribe actions to be taken on contact. d. Brief actions to be taken in the absence of the leader. e. Provide time schedule, suspenses, and any limits on actions. 		
 *10. Passing unit leader completes coordination with the stationary unit leader. a. Confirm recognition signals for the passage both near and far. b. Coordinate with guides. c. Confirm traffic control measures. d. Confirm security measures for the passage. e. Collocate both leaders to observe critical areas, to make timely decisions, and to facilitate battle handover. 		
11. The passing unit moves to position near the point of contact.a. Move at the designated time.b. Provide cover and concealment, during movement and at the stop position.		
 12. Passing unit security element passes through the passage lanes. a. Link up with guides from the stationary unit. b. Move with guides from the contact point(s) through the passage lane(s) and passage point(s) to the release point(s). c. Clear the area forward of the release point(s) to the first covered and concealed position. d. Report when area is secure. 		
 13. Remainder of the passage force moves through the passage lanes. a. Move forward to the release point(s). b. Identify and account for passage personnel as confirmed by the guides as the unit passes through the release point. c. Ensure movement is continuous throughout the passage. d. Execute a security halt after the company has moved beyond the friendly unit's final protective fire. 		

TASK STEPS AND PERFORMANCE MEASURES	GO	NO-GO
 Execute movement of the XO/1SG/PSG from the release point forward only after the leader is sure he will not have to withdraw through the passage point. 		
14. The passing unit makes a reentry through the friendly lines.a. Halt unit and establish the reentry rally point.NOTE: If in contact with the enemy, the unit does not halt. Contact party or guides from the stationary unit lead the unit through the passage points, or long-range signals are used.		
 b. Contact forward unit by radio and tell them by use of prearranged code word that the unit is ready to reenter. (The leader may opt to keep the unit outside of friendly lines until daybreak). c. Acknowledge receipt of message. 		
 15. Direct a security team on an azimuth and pace to the contact point. a. Establish contact with the stationary unit guides (far and near recognition signals). b. Signal the unit forward, or go back and lead the unit to the passage point. c. Count and identify each element as they pass through the passage point. 		
 16. Move through the passage point to the assembly area behind the friendly unit. a. Lead by the guide from the stationary unit. b. Treat and evacuate casualties upon arrival at assembly area. c. Leader reports to the stationary unit command post. Provide tactical information concerning the area of responsibility. 		
 17. The passing leader links up with his unit in the assembly area. a. Prepare unit for movement to a secure area. b. Lead unit to secure area. c. Conduct debriefing. 		

TASK PERFORMANCE / EVALUATION SUMMARY BLOCK							
ITERATION	1	2	3	4	5	M	TOTAL
TOTAL TASK STEPS EVALUATED							
TOTAL TASK STEPS "GO"							
TRAINING STATUS "GO"/"NO-GO"							

[&]quot;*" indicates a leader task step.

Task Number	Task Title	References
071-326-3013(SL3)	CONDUCT A TACTICAL ROAD MARCH	STP 21-24-SMCT
071-326-5502(SL2)	Issue a Fragmentary Order	STP 21-24-SMCT
071-326-5505(SL2)	Issue an Oral Operation Order	STP 21-24-SMCT
071-326-5775(SL4)	Coordinate with an Adjacent Platoon	STP 21-24-SMCT
071-326-5805(SL3)	Conduct a Route Reconnaissance Mission	STP 21-24-SMCT
071-329-1006(SL1)	Navigate from One Point on the Ground to Another Point While Dismounted	STP 21-1-SMCT
071-329-1030(SL1)	Navigate from One Point on the Ground to Another Point While Mounted	STP 21-1-SMCT
113-637-2001(SL1)	Communicate via a Tactical Radio	STP 21-1-SMCT
301-371-1000(SL1)	REPORT INTELLIGENCE INFORMATION	STP 21-1-SMCT

Task Number	Task Title	References
301-371-1052(SL1)	PROTECT CLASSIFIED INFORMATION	STP 21-1-SMCT
	AND MATERIAL	
551-88N-0002(SL2)	Prepare for Unit Movement	STP 21-24-SMCT
551-88N-0003(SL4)	Plan Unit Move	STP 21-24-SMCT
551-88N-0004(SL3)	Coordinate Unit Movement	STP 21-24-SMCT
850-001-2000(SL2)	Employ Accident Prevention Measures and	STP 21-24-SMCT
	Risk Mgt Process	
850-001-3001(SL3)	Control Mission Safety Hazard	STP 21-24-SMCT
850-001-4001(SL4)	Integrate Risk Mgt Into Platoon	STP 21-24-SMCT

SUPPORTING COLLECTIVE TASKS: NONE

OPFOR TASKS AND STANDARDS

TASK: Maintain Contact (34-OPFOR-1011)

CONDITION: OPFOR element is tactically engaged with enemy base defense forces. Enemy forces are withdrawing under pressure.

STANDARD: The enemy forces were engaged decisively. As the enemy withdrew, the unit or force advanced maintaining contact.

TASK: Disrupt Enemy Movement and Operations Using Tactical Nuclear Weapons (34-OPFOR-1002)

CONDITION: Orders have been received to use tactical nuclear weapons in the enemy's rear. Key locations have been identified.

STANDARD: Tactical nuclear missiles were delivered on target. Movement of equipment and supplies was disrupted or delayed to forward areas. Enemy equipment and supplies were destroyed. A high rate of nuclear casualties was inflicted among enemy troops.

TASK: Disrupt Enemy Movement and Operations Using Persistent and Non-Persistent Chemical Weapons (34-OPFOR-1001)

CONDITION: Conventional artillery weapons or aircraft are available to deliver chemical weapons. Routes and key bases in the rear area have been selected.

STANDARD: Chemical agents were delivered into targeted areas. The movement of enemy supplies and equipment to forward areas was delayed by disrupting command and control systems. Enemy movement was successfully channeled into predesignated ambush areas. Enemy supplies and equipment were contaminated. A high rate of casualties were inflicted on enemy forces.

TASK: Counter Passage of Lines (34-OPFOR-1016)

CONDITION: Friendly units are in defense positions but are expected to attempt a passage of lines. Friendly forces have close air support and NBC capabilities. The OPFOR element receives orders to disrupt the friendly passage of lines.

STANDARD: The friendly force passage of lines was delayed by the OPFOR element for a minimum of two hours.

TASK: Conduct Deliberate Ambush (34-OPFOR-1004)

CONDITION: OPFOR element is operating along an enemy major supply route. Intelligence has reported an enemy convoy approaching the element. Headquarters has ordered complete destruction of the march element. The march element is approximately fifteen minutes from the ambush point. OPFOR element possesses automatic weapons, anti-armor weapons, and command detonated mines.

STANDARD: Prepared ambush site before arrival of enemy convoy. Surprised enemy forces. Forced enemy march element to halt in kill zone. Killed, wounded, or captured enemy personnel and destroyed all vehicles and equipment. Consolidated and withdrew from the area on order. Results of the mission were reported to headquarters.

TASK: Attack (34-OPFOR-1010)

CONDITION: Enemy rear area support base has been located. PIR's and other intelligence requirements have been obtained by OPFOR patrols. Element has automatic and anti-armor weapons, and light mortars. Element is approximately the size of two platoons.

STANDARD: An attack plan was developed. An attack was initiated using a scheme of maneuver that exploited enemy flanks, gaps, and weaknesses. Covered and concealed routes were used to approach enemy areas. Employed indirect fire to support attack. Penetrated enemy defenses. Destroyed equipment and supplies, inflicted casualties, isolated the support base, and blocked reinforcements. The enemy unit was forced to displace.

TASK: Conduct Electronic Warfare (34-OPFOR-1012)

CONDITION: OPFOR employs collection and direction finding assets (ground and air), to monitor and locate enemy forces.

STANDARD: The positions of enemy command, intelligence, and logistics units were located. The locations of the positions were forwarded to OPFOR headquarters. Jamming signals were used against enemy radio receivers. Enemy radio nets were monitored and all information of intelligence value was reported to OPFOR HQ.

TASK: Conduct Raid (34-OPFOR-1009)

CONDITION: OPFOR element has occupied an objective rally point and has orders to conduct a raid on a rear area base.

STANDARD: Enemy forces were surprised. Assaulted enemy support base and accomplished assigned tasks. Specified equipment and supplies were destroyed. Decisive engagement was avoided. All personnel were withdrawn from the area within the prescribed time. The collected intelligence data satisfied the Priority Intelligence Requirements.

ELEMENT: CI TM

TASK: Prepare for Counterintelligence Operations (34-5-0913)

(FM 34-60)

ITERATION: 1 2 3 4 5 M (Circle)

COMMANDER/LEADER ASSESSMENT: T P U (Circle)

CONDITIONS: The counterintelligence team is supporting a tactical unit and has received a mission tasking. An operations order, standing operating procedures, an Intelligence Annex, and a current threat assessment on the target area are available. Some iterations of this task should be performed in MOPP4.

TASK STANDARDS: Reviewed orders from higher headquarters, the Intelligence Annex, and the CI Estimate in preparation to conduct CI operations within the timelines given by operational headquarters. All actions were performed in accordance with the standing operating procedures and higher headquarters guidance.

TASK STEPS AND PERFORMANCE MEASURES	GO	NO-GO
* 1. Team leader receives the mission tasking from operational headquarters. 2. Review the operations order and standing operating procedures. Note: The operations order and standing operating procedures should first be reviewed by the team leader and then briefed to the rest of the team. Also, the entire team should be given an opportunity to review the two documents. a. Obtain locations and assets of the friendly force. b. Obtain priority intelligence requirements. c. Obtain phases and planned movement. d. Obtain location of named areas of interest. e. Obtain rules of engagement.		
 f. Obtain allied forces locations and their available assets. 3. Review Intelligence Annex B with emphasis on the CI Appendix. a. Determine if there are any liaison requirements. b. Determine if there will be any screening and debriefing missions. c. Determine if it is safe to travel to the site where the team will operate. d. Determine if intelligence contingency funds or incentives will be available. e. Determine if CI Force protection Source Operations (CFSO) are feasible should it become necessary to run them. 		
 Review the CI Estimate. a. Review historical and regional data using a country study, newspapers, historical reports or any other sources available. (1) Geographic and ethnic factors. (2) Current and recent past political situation. (3) Current economic situation. (4) Religious factors and common customs. (5) Key biographies of military leaders, political leaders, insurgents/paramilitaries, and terrorist leaders. b. Review key host nation organizations located around the CI team's area of operations. (1) Military. (2) Political. 		

TASK STEPS AND PERFORMANCE MEASURES	GO	NO-GO
(4) Relief.(5) Religious or ethnic.(6) Local law enforcement.		
Develop map overlays using information from the CI Estimate and other data available.		
* 6. Team leader determines specific information requirements.		
* 7. Team leader determines what reports and products would normally be produced, where and how they will be sent, and if there is any required reporting frequency to higher headquarters.		

TASK PERFORMANCE / EVALUATION SUMMARY BLOCK							
ITERATION	1	2	3	4	5	M	TOTAL
TOTAL TASK STEPS EVALUATED							
TOTAL TASK STEPS "GO"							
TRAINING STATUS "GO"/"NO-GO"							

[&]quot;*" indicates a leader task step.

Task Number	Task Title	References
071-329-1019(SL2)	Use a Map Overlay	STP 21-24-SMCT
071-332-5000(SL3)	Prepare an Operation Overlay	STP 21-24-SMCT
113-637-2001(SL1)	Communicate via a Tactical Radio	STP 21-1-SMCT
181-105-1001(SL1)	Comply with the Law of War and the Geneva and Hague Conventions	STP 21-1-SMCT
181-105-2001(SL2)	Enforce the Law of War and the Geneva and Hague Conventions	STP 21-24-SMCT
181-105-2002(SL2)	Conduct Combat Operations According to the Law of War	STP 21-24-SMCT

SUPPORTING COLLECTIVE TASKS: NONE

OPFOR TASKS AND STANDARDS

TASK: Conduct Aerial Reconnaissance (34-OPFOR-1007)

CONDITION: OPFOR HQ requires intelligence on the location and identification of enemy elements. Aircraft is dispatched to take photographs and conduct a visual inspection of enemy area.

STANDARD: Located and photographed enemy positions in assigned sectors, to include: support and storage bases and command and control facilities. Visual checks were conducted when possible. The enemy was not engaged. Priority Intelligence Requests and other Information Requirements were reported to OPFOR HQ.

TASK: Disrupt Enemy Movement and Operations Using Tactical Nuclear Weapons (34-OPFOR-1002)

CONDITION: Orders have been received to use tactical nuclear weapons in the enemy's rear. Key locations have been identified.

STANDARD: Tactical nuclear missiles were delivered on target. Movement of equipment and supplies was disrupted or delayed to forward areas. Enemy equipment and supplies were destroyed. A high rate of nuclear casualties was inflicted among enemy troops.

ELEMENT: CI TM

TASK: Deploy Counterintelligence Team (34-5-0914)

(FM 34-60)

ITERATION: 1 2 3 4 5 M (Circle)

COMMANDER/LEADER ASSESSMENT: T P U (Circle)

CONDITIONS: The counterintelligence team is supporting a tactical unit and is deploying in response to a mission tasking. Standing operating procedures and automated information equipment (CHATS, Individual Tactical Reporting Tool, etc.) are available. Some iterations of this task should be performed in MOPP4.

TASK STANDARDS: The team prepared for deployment, the correct location for placement was determined, the automation equipment was emplaced, and communications were established. Deployed in accordance with (IAW) the standing operating procedure and higher headquarters guidance.

TASK STEPS AND PERFORMANCE MEASURES	GO	NO-GO
 * 1. Team leader coordinates with operational headquarters. a. Receives OPORD and information on soldier readiness processing. b. Attends any mandatory briefings. c. Obtains deployment times and desired operational location of team. 		
 Team prepares for deployment. a. Receive briefing from team leader. b. Obtain and test communication of CHATS, Individual Tactical Reporting Tools, and any encryption equipment. c. Obtain necessary maps and data to load into CHATS. d. Obtain the signals operating instructions. e. Obtain current threat assessment. f. PMCS vehicles. g. Load equipment onto vehicles IAW load plan. 		
 3. Team deploys to their operational location. a. Travel to area of operation IAW team leader's guidance. b. Coordinate with the control element of the area of operation for specific location of operational base. c. Establish communications with higher headquarters after arriving at the base location. d. Review the current local standing operating procedures. 		

TASK PERFORMANCE / EVALUATION SUMMARY BLOCK							
ITERATION	1	2	3	4	5	M	TOTAL
TOTAL TASK STEPS EVALUATED							
TOTAL TASK STEPS "GO"							
TRAINING STATUS "GO"/"NO-GO"							

[&]quot;*" indicates a leader task step.

Task Number	Task Title	References
071-326-0515	SELECT A MOVEMENT ROUTE USING A MAP	STP 21-24-SMCT
071-329-1006(SL1)	Navigate from One Point on the Ground to Another Point While Dismounted	STP 21-1-SMCT
071-329-1011	ORIENT A MAP USING A COMPASS	STP 21-24-SMCT
071-329-1030(SL1)	Navigate from One Point on the Ground to Another Point While Mounted	STP 21-1-SMCT
091-CLT-3009(SL4)	Supervise Maintenance Operations	STP 21-24-SMCT
091-CLT-4029(SL2)	Supervise Preventive Maintenance Checks and Services (PMCS)	STP 21-24-SMCT
113-637-2001(SL1)	Communicate via a Tactical Radio	STP 21-1-SMCT

SUPPORTING COLLECTIVE TASKS: NONE

OPFOR TASKS AND STANDARDS

TASK: Conduct Hasty Ambush (34-OPFOR-1003)

CONDITION: OPFOR element is moving in a concealed area when an enemy element is reported moving along an adjacent route.

STANDARD: The ambush site was prepared before the arrival of enemy element. The enemy force was surprised and casualties were inflicted within the designated kill zone. Delayed enemy march element from reaching its specified destination. Withdrew, on order, within two minutes of ambush initiation. Reported results of mission to headquarters.

TASK: Conduct Air Attacks (34-OPFOR-1006)

CONDITION: OPFOR elements in the rear area have forwarded the coordinates of enemy facilities/elements. OPFOR aircraft have been dispatched to attack enemy installations or convoys.

STANDARD: Support sites, command and control facilities, and/or convoys were located. Attack runs on designated targets were conducted. Enemy equipment, supplies, and vehicles were destroyed and enemy personnel were killed.

TASK: Conduct Aerial Reconnaissance (34-OPFOR-1007)

CONDITION: OPFOR HQ requires intelligence on the location and identification of enemy elements. Aircraft is dispatched to take photographs and conduct a visual inspection of enemy area.

STANDARD: Located and photographed enemy positions in assigned sectors, to include: support and storage bases and command and control facilities. Visual checks were conducted when possible. The enemy was not engaged. Priority Intelligence Requests and other Information Requirements were reported to OPFOR HQ.

TASK: Disrupt Enemy Movement and Operations Using Tactical Nuclear Weapons (34-OPFOR-1002)

CONDITION: Orders have been received to use tactical nuclear weapons in the enemy's rear. Key locations have been identified.

STANDARD: Tactical nuclear missiles were delivered on target. Movement of equipment and supplies was disrupted or delayed to forward areas. Enemy equipment and supplies were destroyed. A high rate of nuclear casualties was inflicted among enemy troops.

TASK: Conduct Raid (34-OPFOR-1009)

CONDITION: OPFOR element has occupied an objective rally point and has orders to conduct a raid on a rear area base.

STANDARD: Enemy forces were surprised. Assaulted enemy support base and accomplished assigned tasks. Specified equipment and supplies were destroyed. Decisive engagement was avoided. All personnel were withdrawn from the area within the prescribed time. The collected intelligence data satisfied the Priority Intelligence Requirements.

TASK: Conduct Deliberate Ambush (34-OPFOR-1004)

CONDITION: OPFOR element is operating along an enemy major supply route. Intelligence has reported an enemy convoy approaching the element. Headquarters has ordered complete destruction of the march element. The march element is approximately fifteen minutes from the ambush point. OPFOR element possesses automatic weapons, anti-armor weapons, and command detonated mines.

STANDARD: Prepared ambush site before arrival of enemy convoy. Surprised enemy forces. Forced enemy march element to halt in kill zone. Killed, wounded, or captured enemy personnel and destroyed all vehicles and equipment. Consolidated and withdrew from the area on order. Results of the mission were reported to headquarters.

TASK: Disrupt Enemy Movement and Operations Using Persistent and Non-Persistent Chemical Weapons (34-OPFOR-1001)

CONDITION: Conventional artillery weapons or aircraft are available to deliver chemical weapons. Routes and key bases in the rear area have been selected.

STANDARD: Chemical agents were delivered into targeted areas. The movement of enemy supplies and equipment to forward areas was delayed by disrupting command and control systems. Enemy movement was successfully channeled into predesignated ambush areas. Enemy supplies and equipment were contaminated. A high rate of casualties were inflicted on enemy forces.

ELEMENT: CI TM

TASK: Redeploy Counterintelligence Team (34-5-0916)

(FM 34-60)

ITERATION: 1 2 3 4 5 M (Circle)

COMMANDER/LEADER ASSESSMENT: T P U (Circle)

CONDITIONS: The counterintelligence team is deployed in support of a tactical unit, has completed their mission, and has received orders to redeploy to home station. Automated information equipment (CHATS, Individual Tactical Reporting Tool, etc.) and standing operating procedures are available. Some iterations of this task should be performed in MOPP4.

TASK STANDARDS: Backed up data, accounted for all equipment, and returned to home station with all equipment. Performed redeployment in accordance with the standing operating procedures and higher headquarters guidance.

TASK STEPS AND PERFORMANCE MEASURES	GO	NO-GO
 * 1. Team leader supervises end of mission activities. a. Inform the team the mission has ended. b. Directs team to back up databases and files before shutting down equipment. 		
 2. Conduct mission turnover with incoming team (if applicable). a. Brief incoming team on contacts, reports, requirements, and products they are required to produce. b. Transfer database information to incoming team's CHATS. 		
 * 3. Team redeploys. a. Team members verify balance of their intelligence contingency funds before leaving. b. Inventory all equipment at the site. c. Load all equipment onto their vehicles IAW load plans. d. Redeploy to home station IAW team leader's guidance. 		
4. Team conducts recovery operations upon arrival at home station. a. Reinventory equipment. b. Perform PMCS on equipment and vehicles. c. Store equipment IAW team leader's guidance.		
 * 5. Team leader reports the team's status to the commander upon completion of recovery operations. a. Provide a back-brief to commander on mission accomplishment. 		

TASK PERFORMANCE / EVALUATION SUMMARY BLOCK							
ITERATION	1	2	3	4	5	М	TOTAL
TOTAL TASK STEPS EVALUATED							
TOTAL TASK STEPS "GO"							
TRAINING STATUS "GO"/"NO-GO"							

[&]quot;*" indicates a leader task step.

Task Number	Task Title	References
071-326-5805(SL3)	Conduct a Route Reconnaissance Mission	STP 21-24-SMCT
071-329-1030(SL1)	Navigate from One Point on the Ground to Another Point While Mounted	STP 21-1-SMCT
091-CLT-3009(SL4)	Supervise Maintenance Operations	STP 21-24-SMCT
091-CLT-4029(SL2)	Supervise Preventive Maintenance Checks and Services (PMCS)	STP 21-24-SMCT
101-92Y-0006(SL2)	Inspect equipment for accountability, cleanliness, and serviceability	STP 21-24-SMCT

SUPPORTING COLLECTIVE TASKS: NONE

OPFOR TASKS AND STANDARDS

TASK: Conduct Hasty Ambush (34-OPFOR-1003)

CONDITION: OPFOR element is moving in a concealed area when an enemy element is reported moving along an adjacent route.

STANDARD: The ambush site was prepared before the arrival of enemy element. The enemy force was surprised and casualties were inflicted within the designated kill zone. Delayed enemy march element from reaching its specified destination. Withdrew, on order, within two minutes of ambush initiation. Reported results of mission to headquarters.

TASK: Conduct Air Attacks (34-OPFOR-1006)

CONDITION: OPFOR elements in the rear area have forwarded the coordinates of enemy facilities/elements. OPFOR aircraft have been dispatched to attack enemy installations or convoys.

STANDARD: Support sites, command and control facilities, and/or convoys were located. Attack runs on designated targets were conducted. Enemy equipment, supplies, and vehicles were destroyed and enemy personnel were killed.

TASK: Conduct Aerial Reconnaissance (34-OPFOR-1007)

CONDITION: OPFOR HQ requires intelligence on the location and identification of enemy elements. Aircraft is dispatched to take photographs and conduct a visual inspection of enemy area.

STANDARD: Located and photographed enemy positions in assigned sectors, to include: support and storage bases and command and control facilities. Visual checks were conducted when possible. The enemy was not engaged. Priority Intelligence Requests and other Information Requirements were reported to OPFOR HQ.

TASK: Disrupt Enemy Movement and Operations Using Tactical Nuclear Weapons (34-OPFOR-1002)

CONDITION: Orders have been received to use tactical nuclear weapons in the enemy's rear. Key locations have been identified.

STANDARD: Tactical nuclear missiles were delivered on target. Movement of equipment and supplies was disrupted or delayed to forward areas. Enemy equipment and supplies were destroyed. A high rate of nuclear casualties was inflicted among enemy troops.

TASK: Conduct Raid (34-OPFOR-1009)

CONDITION: OPFOR element has occupied an objective rally point and has orders to conduct a raid on a rear area base.

STANDARD: Enemy forces were surprised. Assaulted enemy support base and accomplished assigned tasks. Specified equipment and supplies were destroyed. Decisive engagement was avoided. All personnel were withdrawn from the area within the prescribed time. The collected intelligence data satisfied the Priority Intelligence Requirements.

TASK: Conduct Deliberate Ambush (34-OPFOR-1004)

CONDITION: OPFOR element is operating along an enemy major supply route. Intelligence has reported an enemy convoy approaching the element. Headquarters has ordered complete destruction of the march element. The march element is approximately fifteen minutes from the ambush point. OPFOR element possesses automatic weapons, anti-armor weapons, and command detonated mines.

STANDARD: Prepared ambush site before arrival of enemy convoy. Surprised enemy forces. Forced enemy march element to halt in kill zone. Killed, wounded, or captured enemy personnel and destroyed all vehicles and equipment. Consolidated and withdrew from the area on order. Results of the mission were reported to headquarters.

TASK: Disrupt Enemy Movement and Operations Using Persistent and Non-Persistent Chemical Weapons (34-OPFOR-1001)

CONDITION: Conventional artillery weapons or aircraft are available to deliver chemical weapons. Routes and key bases in the rear area have been selected.

STANDARD: Chemical agents were delivered into targeted areas. The movement of enemy supplies and equipment to forward areas was delayed by disrupting command and control systems. Enemy movement was successfully channeled into predesignated ambush areas. Enemy supplies and equipment were contaminated. A high rate of casualties were inflicted on enemy forces.

ELEMENTS: COMPANY HEADQUARTERS

COMPANY

TASK: Perform Personnel and Administrative Predeployment Activities (63-2-8002.34-0001)

(FM 100-17)

ITERATION: 1 2 3 4 5 M (Circle)

COMMANDER/LEADER ASSESSMENT: T P U (Circle)

CONDITIONS: The unit has activated the recall plan. Unit personnel are accounted for and are prepared for predeployment processing. S1 has provided a soldier readiness processing schedule to the commander. The unit has coordinated with the S1 for assistance. Transportation is available to move the unit. The deployment standing operating procedures, movement plan, family assistance plan, and higher headquarters deployment operations order are available. The unit is deploying as part of a higher headquarters deployment. Soldier readiness processing activities are performed day or night under all environmental conditions. Some iterations of this task should be performed in MOPP4.

TASK STANDARDS: Predeployment personnel and administrative activities were accomplished in accordance with the movement plan, deployment operations order, S1 soldier readiness processing schedule, and commander's guidance.

TASK STEPS AND PERFORMANCE MEASURES	GO	NO-GO
 * 1. Direct personnel and administrative Preparation for Overseas Movement (POM) activities. a. Provide POM processing schedule to the unit movement officer/NCO. b. Direct the XO/1SG to publish a company POM processing schedule based on the S1 POM processing schedule. c. Forward list of nondeployable personnel to the higher headquarters staff element. d. Direct personnel to complete POM processing activities. e. Direct personnel to secure privately owned vehicles and personal property. f. Direct XO to prepare briefing for dependents. g. Direct XO to update family assistance plan. h. Request higher headquarters staff personnel appoint Class A pay agents during deployment. i. Coordinate with higher headquarters staff element to close out unit fund account. j. Brief battalion commander on status of POM activities. 		
 2. Company headquarters processes POM records. a. Delivers unit POM records to POM processing site. b. Verifies all deploying personnel have processed. c. Returns POM records to company headquarters. d. Delivers POM records to battalion rear detachment prior to departure. 		
 3. Company headquarters performs personnel replacement functions. a. Identifies nondeployable personnel by reviewing monthly unit status report, first sergeant daily report, and POM processing results. b. Coordinates with higher headquarters staff element for replacement personnel. c. Recommends assignment of replacement personnel to commander. d. Assigns replacement personnel in accordance with commander's instructions. 		

TASK STEPS AND PERFORMANCE MEASURES	GO	NO-GO
e. Updates the family assistance plan.		
 4. Company headquarters monitors company POM activities. a. Publishes company POM processing schedule based on movement plan, S1 POM processing schedule, and commander's guidance. b. Distributes company POM processing schedule to platoons and sections. c. Monitors POM processing to ensure activities are completed. d. Coordinates with higher headquarters staff element for additional POM processing. e. Briefs commander on POM processing status. 		
 * 5. Supervise personnel and administrative POM activities. a. Designate personnel to assist contact teams in POM processing activities. b. Direct personnel to complete POM processing. c. Coordinate with the unit movement officer/NCO, if necessary, for additional POM processing. d. Coordinate personnel replacement with company headquarters. e. Monitor securing of privately owned vehicles and personal property for compliance with movement plan and commander's instructions. f. Brief personnel on family assistance plan. g. Brief commander on results of POM processing. 		
Perform POM activities. a. Perform POM contact team functions. b. Complete POM processing activities. c. Secure privately owned vehicles and personal property in accordance with movement plan and commander's instructions.		

TASK PERFORMANCE / EVALUATION SUMMARY BLOCK							
ITERATION	1	2	3	4	5	M	TOTAL
TOTAL TASK STEPS EVALUATED							
TOTAL TASK STEPS "GO"							
TRAINING STATUS "GO"/"NO-GO"							

[&]quot;*" indicates a leader task step.

Task Number	Task Title	References
805C-PAD-1245(SL4	Support Unit And Family Readiness Through	STP 21-24-SMCT
	The Army Family Team Building (AFTB)	
	Program	
805C-PAD-4357(SL4	Manage Subordinate Soldier's Deployment	STP 21-24-SMCT
	Requirements	
850-001-2000(SL2)	Employ Accident Prevention Measures and	STP 21-24-SMCT
	Risk Mgt Process	
850-001-3001(SL3)	Control Mission Safety Hazard	STP 21-24-SMCT
850-001-4001(SL4)	Integrate Risk Mgt Into Platoon	STP 21-24-SMCT

SUPPORTING COLLECTIVE TASKS: NONE

OPFOR TASKS AND STANDARDS: NONE

ELEMENTS: COMPANY HEADQUARTERS

COMPANY

TASK: Perform Predeployment Training Activities (63-2-8003.34-0001)

(FM 100-17)

ITERATION: 1 2 3 4 5 M (Circle)

COMMANDER/LEADER ASSESSMENT: T P U (Circle)

CONDITIONS: The unit is preparing for deployment to an overseas site. Sufficient time exists for the unit to conduct predeployment training. The commander has designated a training officer and noncommissioned officer. The unit deployment standing operating procedures, movement plan, higher headquarters deployment operations order, and training records are available. The unit is deploying as part of a higher headquarters deployment. Predeployment training is performed day or night under all environmental conditions. Some iterations of this task should be performed in MOPP4.

TASK STANDARDS: Predeployment training was accomplished in accordance with the training schedule and commander's guidance.

TASK STEPS AND PERFORMANCE MEASURES	GO	NO-GO
 * 1. Commander directs predeployment training activities. a. Identifies training requirements through coordination with unit leaders and review of the movement plan and training records. b. Identifies special training requirements by reviewing deployment operations order and coordinating with the higher headquarters staff personnel. c. Directs training officer to develop a unit training schedule to correct training deficiencies. d. Designates personnel to receive training in accordance with higher headquarters staff personnel's instructions. e. Briefs higher headquarters commander on status of predeployment training. 		
 * 2. Training officer/noncommissioned officer supervise predeployment training activities. a. Develop training schedule based on movement plan, deployment operations order, specialized training requirements identified by higher headquarters, and commander's guidance. b. Coordinate training support with the higher headquarters staff personnel. c. Provide training schedule to \$2/\$S\$ and unit leaders. d. Monitor training to ensure appropriate training is provided to personnel. e. Brief commander on status of predeployment training. 		
 * 3. Unit leaders perform predeployment training activities. a. Coordinate with unit movement officer for required training support. b. Conduct training in accordance with training schedule. c. Annotate training results on individual and team training records. 		

TASK PERFORMANCE / EVALUATION SUMMARY BLOCK							
ITERATION 1 2 3 4 5 M TOTAL							TOTAL
TOTAL TASK STEPS EVALUATED							
TOTAL TASK STEPS "GO"							
TRAINING STATUS "GO"/"NO-GO"							

[&]quot;*" indicates a leader task step.

Task Number	Task Title	References
850-001-2000(SL2)	Employ Accident Prevention Measures and	STP 21-24-SMCT
	Risk Mgt Process	
850-001-3001(SL3)	Control Mission Safety Hazard	STP 21-24-SMCT
850-001-4001(SL4)	Integrate Risk Mgt Into Platoon	STP 21-24-SMCT

SUPPORTING COLLECTIVE TASKS: NONE

OPFOR TASKS AND STANDARDS: NONE

ELEMENT: COMPANY HEADQUARTERS

TASK: Perform Predeployment Supply Activities (63-2-8004.34-0001)

(FM 100-17)

ITERATION: 1 2 3 4 5 M (Circle)

COMMANDER/LEADER ASSESSMENT: T P U (Circle)

CONDITIONS: The unit is preparing for deployment to an overseas site. Basic loads of ammunition, rations, equipment identified to accompany troops, and repair parts are available. The unit movement plan, tactical standing operating procedures, and higher headquarters deployment operations order are available. The unit is deploying as part of a higher headquarters deployment. Predeployment supply activities are performed day or night under all environmental conditions. Some iterations of this task should be performed in MOPP4.

TASK STANDARDS: Predeployment supply activities were accomplished in accordance with the movement plan, tactical standing operating procedures, and commander's guidance.

TASK STEPS AND PERFORMANCE MEASURES	GO	NO-GO
 * 1. Commander directs predeployment supply activities. a. Identifies float and/or replacement equipment and additional supply requirements on the movement plan deployment supply list based on the deployment operations order; mission, enemy, troops, terrain-time available, and civilian consideration; and coordination with higher headquarters staff personnel. b. Coordinates with higher headquarters staff element for issue of additional supplies. c. Coordinates with higher headquarters staff element for issue of float and/or replacement equipment. d. Directs unit leaders to provide supply and equipment requests to supply sergeant. e. Directs supply sergeant to request required supplies and equipment. f. Briefs higher headquarters commander and higher headquarters staff personnel on supply status. 		
 2. Unit elements perform predeployment supply activities. a. Identify shortages of supplies and equipment by conducting inventories and inspections. b. Inventory soldier's personal belongings designated to remain in the unit area. c. Secure personal belongings remaining in the unit area. d. Submit requests for supplies and equipment to supply sergeant. e. Issue individual basic loads. 		
 3. Unit headquarters provides supply support. a. Submits requests to servicing supply support to speed up feasible arrival date on all mission essential equipment requisitions already in the system. b. Coordinates with the S4 for additional DoD activity address codes to be requested, as needed, for the rear detachment and deploying detachments. c. Submits changes of the "ship-to" address for the unit DoD activity address code to the servicing supply support activity, to ensure correct routing of requested supplies to the unit's deployment address. d. Submits requests for issue of personal clothing and equipment to S4 in accordance with AR 700-84. 		

TASK STEPS AND PERFORMANCE MEASURES	GO	NO-GO
 e. Submits request for basic loads and required supplies and equipment to S4. f. Submits request for eyeglasses, inserts, and hearing aids, if required, to the S4. 		
 g. Requests supplies to support movement operations (blocking, bracing, packing, crating, tie-down, dunnage, and pallet covers). 		
 h. Draws basic loads in accordance with S4 instructions. 		
 Coordinates with S4 to resolve outstanding requisitions. 		
 j. Coordinates with commander or S4 for transportation and materials handling equipment support to pick-up, issue, and/or pack deployment supplies. 		
k. Inspects float and/or replacement equipment for serviceability.		
Signs for float and/or replacement equipment.		
m. Issues supplies and equipment.		
n. Secures unissued supplies and equipment.		
 Turns-in equipment, supplies, and hazardous material to appropriate facility. 		
 p. Prepares hand receipt annex and/or transfer documentation for unit property being transferred. 		
 q. Prepares backup of all automated supply systems prior to deployment. 		
r. Briefs commander on deployment supply status.		

TASK PERFORMANCE / EVALUATION SUMMARY BLOCK							
ITERATION 1 2 3 4 5 M TOTAL							TOTAL
TOTAL TASK STEPS EVALUATED							
TOTAL TASK STEPS "GO"							
TRAINING STATUS "GO"/"NO-GO"							

[&]quot;*" indicates a leader task step.

Task Number	Task Title	References
850-001-2000(SL2)	Employ Accident Prevention Measures and	STP 21-24-SMCT
	Risk Mgt Process	
850-001-3001(SL3)	Control Mission Safety Hazard	STP 21-24-SMCT
850-001-4001(SL4)	Integrate Risk Mgt Into Platoon	STP 21-24-SMCT

SUPPORTING COLLECTIVE TASKS: NONE

OPFOR TASKS AND STANDARDS: NONE

ELEMENTS: COMPANY HEADQUARTERS

COMPANY

TASK: Perform Predeployment Maintenance Activities (63-2-8005.34-0001)

(FM 100-17)

ITERATION: 1 2 3 4 5 M (Circle)

COMMANDER/LEADER ASSESSMENT: T P U (Circle)

CONDITIONS: The unit is preparing for deployment to an overseas site. Sufficient time exists for the unit to conduct predeployment maintenance activities. A motor officer has been designated by the commander. Required tools, equipment, and personnel are available. Maintenance support teams are available in the unit maintenance area. The movement plan, maintenance standing operating procedures, and higher headquarters deployment operations order are available. The unit is deploying as part of a higher headquarters deployment. Predeployment maintenance is performed day or night under all environmental conditions.

NOTE: Reserve Component specific tasks and performance measures are annotated (reserve component). Some iterations of this task should be performed in MOPP4.

TASK STANDARDS: Predeployment maintenance was accomplished in accordance with the maintenance standing operating procedures and commander's guidance.

TASK STEPS AND PERFORMANCE MEASURES	GO	NO-GO
 * 1. Commander directs predeployment maintenance activities. a. Monitors maintenance activities for compliance with the maintenance standing operating procedures and commander's guidance. b. Approves the use of controlled exchange when required repair parts are not available. c. Checks material condition status report for accuracy and completeness. d. Forwards material condition status report to the S4. e. Coordinates with S4 for maintenance support. f. Alerts supporting army maintenance support activity supervisor of deployment and timeline to enable shifting priority of support to unit equipment (reserve component) g. Prioritizes internal repair of vehicles and equipment. h. Enforces safety procedures. i. Enforces environmental stewardship procedures. 		
 * 2. Motor officer and/or motor sergeant supervise predeployment maintenance activities. a. Coordinate with the equipment concentration site supervisor to recover unit vehicles from equipment concentration site (reserve component). b. Direct unit personnel to inspect and pick up vehicles from the equipment concentration site for return to the unit (reserve component). c. Identify unit operational readiness levels by reviewing vehicle and equipment status reports, preventive maintenance checks and services, and predeployment maintenance checks. d. Prepare material condition status report in accordance with AR 220-1and AR 700-138. e. Submit current material condition status report to commander. 		

TASK STEPS AND PERFORMANCE MEASURES	GO	NO-GO
f. Submit request for Maintenance Support Teams (MSTs) to commander.		
g. Submit request for controlled exchanges to commander for approval.		
h. Designate unit maintenance personnel to assist MSTs in accordance with		
maintenance standing operating procedures, S4, and commander's		
instructions.		
i. Direct calibration of tools.		
j. Verify Prescribed Load List (PLL) inventory by conducting spot checks.		
k. Submit request for PLL replenishment to S4.		
 Verify completion of repairs by reviewing maintenance records. 		
m. Coordinate with S4 to identify status of vehicles and equipment in support		
maintenance.		
n. Coordinate with S4 to evacuate nondeployable vehicles and equipment to		
support maintenance.		
o. Verify unit member's civilian and military driver's licenses and equipment for		
validation and reissue.		
 Prepare a backup of all automated maintenance systems prior to 		
deployment.		
 q. Brief the commander on maintenance status of vehicles and equipment. 		
r. Enforce safety procedures.		
s. Enforce environmental stewardship procedures.		
3. Maintenance unit performs field maintenance activities.		
a. Calibrates tools.		
 b. Inspects equipment in accordance with appropriate operator and 		
organizational maintenance technical manuals.		
c. Records all deficiencies on equipment inspection worksheets.		
d. Corrects unit-level maintenance deficiencies.		
e. Corrects direct support level maintenance deficiencies.		
f. Requests required repair parts.		
g. Repairs equipment in accordance with applicable technical manual(s).		
h. Requests approval for controlled exchange from higher headquarters for		
required repair parts that were not available.		
i. Performs controlled exchange in accordance with instructions from higher		
headquarters.		
j. Performs final inspection to ensure quality control of repairs.		
k. Conducts inventory of PLL to confirm shortages in accordance with		
supported unit PLL listing.		
Submits request for PLL replenishment to servicing supply support activity.		
m. Performs technical inspections of float and/or replacement equipment in		
accordance with appropriate technical manuals and manufacturer's		
instructions.		
n. Releases equipment to appropriate elements.		
o. Employs safety procedures.		
p. Employs environmental stewardship procedures.		
Unit headquarters conducts transactions with MSTs.		
a. Identifies vehicles and equipment that require MST support.		
 b. Prepares required documentation for submission to MST. 		
c. Delivers vehicles and equipment to MST.		
d. Picks up equipment from MST upon notification of completed repairs.		
e. Notifies owning element to pick up vehicles and equipment.		
* 5. Supervise predeployment operator maintenance activities.		

TASK STEPS AND PERFORMANCE MEASURES	GO	NO-GO
 a. Monitor performance of preventive maintenance checks and services and predeployment maintenance for compliance with maintenance standing operating procedures, appropriate technical manual, and commander's guidance. 		
 b. Inspect vehicles, weapons, and equipment to ensure compliance with maintenance standing operating procedures, appropriate technical manual, and commander's guidance. 		
 c. Provide input for material condition status report to maintenance control section. 		
d. Enforce safety procedures.		
e. Enforce environmental stewardship procedures.		
Perform predeployment operator maintenance.		
 a. Perform preventive maintenance checks and services in accordance with appropriate technical manual(s). 		
b. Notify supervisor of maintenance problems beyond operator's capabilities.		
c. Employ safety procedures.		
d. Employ environmental stewardship procedures.		

TASK PERFORMANCE / EVALUATION SUMMARY BLOCK							
ITERATION 1 2 3 4 5 M TOTAL							TOTAL
TOTAL TASK STEPS EVALUATED							
TOTAL TASK STEPS "GO"							
TRAINING STATUS "GO"/"NO-GO"							

[&]quot;*" indicates a leader task step.

Task Number	Task Title	References
091-CLT-3009(SL4)	Supervise Maintenance Operations	STP 21-24-SMCT
091-CLT-4029(SL2)	Supervise Preventive Maintenance Checks and Services (PMCS)	STP 21-24-SMCT
850-001-2000(SL2)	Employ Accident Prevention Measures and Risk Mgt Process	STP 21-24-SMCT
850-001-3001(SL3) 850-001-4001(SL4)	Control Mission Safety Hazard Integrate Risk Mgt Into Platoon	STP 21-24-SMCT STP 21-24-SMCT

SUPPORTING COLLECTIVE TASKS: NONE

OPFOR TASKS AND STANDARDS: NONE

ELEMENTS: COMPANY

COMPANY HEADQUARTERS

TASK: Prepare Vehicles and Equipment for Deployment (63-2-8006.34-0001)

(<u>FM 100-17</u>) (HANDBOOK REF 97-1)

ITERATION: 1 2 3 4 5 M (Circle)

COMMANDER/LEADER ASSESSMENT: T P U (Circle)

CONDITIONS: The unit receives a movement directive to deploy to an overseas site. A railhead is available on the installation. Packing and crating; weighing and loading; and rail loading teams have been designated. The movement directive, movement plan, deployment standing operating procedures, and deployment operations order are available. The unit has officers or noncommissioned officers appointed as unit movement officer and alternate unit movement officer. The unit is deploying as part of a higher headquarters deployment. Equipment preparation is performed day or night under all environmental conditions. Some iterations of this task should be performed in MOPP4.

TASK STANDARDS: Vehicles and equipment to be deployed were prepared for deployment and loaded for movement to the aerial/seaport of embarkation in accordance with the deployment standing operating procedures, movement plan, and commander's guidance.

TASK STEPS AND PERFORMANCE MEASURES	GO	NO-GO
 * 1. Commander directs vehicle and equipment preparation activities. a. Identifies vehicles, equipment, and supplies to be deployed based on movement directive; movement plan; deployment operations order; higher headquarters commander's guidance; and mission, enemy, troops, terraintime available and civilian consideration. b. Identifies personnel, equipment, and vehicles scheduled to move to the aerial/seaport of embarkation by road or rail by reviewing movement plan and higher headquarters commander's guidance. c. Designates a unit marshalling area. d. Designates storage areas for equipment not to be deployed. e. Coordinates with S4 for disposition of equipment not to be deployed or stored by the unit. f. Provides unit leaders with disposition instructions for equipment not being deployed. g. Coordinates with S4 for transportation support to the aerial/seaport of embarkation. h. Inspects area to ensure all excess vehicles, equipment, and supplies have been turned-in or placed in a designated holding area. i. Notifies higher headquarters S2/S3 when vehicles and containers are loaded and ready to move. 		
 * 2. Unit Movement Officer (UMO) supervises vehicle and equipment preparation activities. a. Updates Automated Unit Equipment List (AUEL) to reflect vehicles, equipment, and supplies to be deployed based on physical inventory and commander's guidance. b. Updates AUEL to reflect actual weights based on results of weighing and any dimensions beyond those listed in current technical publications for equipment table of organization and equipment line item number/index number. 		

TASK STEPS AND PERFORMANCE MEASURES	GO	NO-GO
c. Inputs updated AUEL into the installation transportation office or field movement control element transportation coordinator automated command and control information system station. NOTE: When verified by the UMO, the updated AEUL becomes the deployment equipment list produced by the transportation coordinator automated command and control information system. d. Provides Unit Movement Coordinator (UMC) and/or S4 with information on oversize and overweight vehicles, equipment, and cargo requiring special handling. e. Coordinates with UMC for deployment equipment list, blocking, bracing, packing, crating, and tie-down material requirements lists; vehicle/rail loading plans and schedules; special hauling permit requests; military shipping labels; and convoy clearance requests produced by the transportation coordinator automated command and control information system. f. Coordinates with S4 for radio frequency tags for in-transit visibility of sensitive/classified cargo. g. Coordinates with S4 for packing materials, weighing scales, material handling equipment, containers, inserts, pallets, and other equipment preparation and loading materials. h. Coordinates with S4 for customs inspection per unit standing operating procedures. i. Provides unit leaders with deployment forms, shipping labels, and documents. j. Coordinates container pick-up with higher headquarters staff element. k. Provides special instructions to packing and crating teams. l. Provides container packing schedule to unit leaders. m. Identifies transportation support requirements by reviewing movement plan and current vehicle status reports. n. Coordinates with S4 for movement of vehicles and equipment to rail loading site. o. Provides rail loading plan to rail loading team chief. p. Provides rail loading team proper tools to conduct rail load out. q. Coordinates with UMC for port call message and verification of movement plan aerial/seaport of embarkation requirements and procedures. r. Conducts risk assessment considering factors such		
 * 3. Unit leaders supervise preparation of unit elements for deployment. a. Verify adequate space has been allowed for personnel items and secondary loads by reviewing loading plans. b. Revise loading plans. c. Monitor packing and loading for compliance with deployment standing operating procedures, movement plan, and UMO's instructions. d. Inspect area to ensure all equipment to be deployed has been packed and/or loaded. e. Inspect area to ensure all excess vehicles, equipment, and supplies have been turned-in or placed in a designated holding area. f. Inspect internal loads to ensure loads are secure and in compliance with loading plans. g. Notify UMO of any load plan revisions. * 4. UMO maintains an up-to-date AUEL. 		

TASK STEPS AND PERFORMANCE MEASURES	GO	NO-GO
a. Conducts physical inventory of vehicles and equipment to be deployed to verify accuracy of AUEL.b. Revises AUEL.c. Submits AUEL changes to UMC.		
 5. Packing and crating teams prepare equipment for deployment. a. Pack containers in accordance with load plans, deployment equipment list, and UMO's instructions. b. Pack hazardous materials in accordance with deployment standing operating procedures, UMO's instructions, and applicable publications. c. Prepare container packing lists and shipping documents in accordance with UMO's instructions, and applicable publications. d. Distribute container packing lists and shipping documents in accordance with UMO's instructions, and applicable publications. e. Place military shipping labels and designated markings on containers in accordance with movement plan, deployment standing operating procedures, and UMO's instructions. f. Assist container pick-up crew in loading operations. g. Employ safety procedures. h. Employ environmental stewardship protective procedures. 		
 6. Prepare vehicles, equipment, and personal gear for deployment. a. Place equipment not being deployed in designated storage area in accordance with movement plan and commander's instructions. b. Turn-in excess vehicles, equipment, and supplies to supply sergeant in accordance with deployment standing operating procedures and/or commander's instructions. c. Pack personal gear in accordance with movement plan. d. Mark and/or tag vehicles, equipment, and personal gear in accordance with deployment standing operating procedures, movement plan, and UMO's instructions. e. Place military shipping labels on vehicles and equipment in accordance with movement plan and UMO's instructions. f. Move equipment to be packed in containers, to the container packing area. g. Load vehicles in accordance with deployment standing operating procedures, movement plan, load plans, and UMO's instructions. h. Move vehicles to designated area for marshaling or rail loading site. i. Employ safety procedures. 		
 Weighing and marking team weighs and marks vehicles for deployment. a. Sets up weighing and marking area in designated area. b. Guides vehicles onto scales as they arrive. c. Identifies vehicle gross weight. d. Identifies vehicle axle weights (air movement only). e. Computes vehicle center of balance based on axle weights (air movement only). f. Marks center of balance on vehicles in accordance with FM 55-12 (air movement only). g. Reports gross weights for each deploying vehicle to UMO. h. Tears down weighing and marking area. i. Returns vehicle weighing scales in accordance with UMO or owning facility officials' instructions. 		
* 8. Rail loading team officer/noncommissioned officer in charge supervises rail loading activities.		

TASK STEPS AND PERFORMANCE MEASURES	GO	NO-GO
 a. Conducts safety briefing for all unit personnel at the rail loading site. 		
b. Coordinates with UMO for rail loading plans.		
 c. Coordinates with installation UMC to identify special rail loading requirements. 		
d. Verifies the presence of all rail guards by conducting roll call.		
 e. Verifies the presence of manifested vehicles and equipment by conducting physical inventory. 		
 f. Inspects vehicles and equipment for military shipping labels and proper markings. 		
g. Provides a cargo manifest to conductor.		
h. Notifies commander when rail loading is complete.		
i. Enforces safety procedures.		
j. Enforces environmental stewardship protection procedures.		
9. Rail loading team performs rail loading.		
 a. Stages vehicles in accordance with rail loading plan. 		
 b. Loads vehicles and equipment on railcars in accordance with rail loading plan and UMO's instructions. 		
 Secures vehicles and equipment in accordance with rail loading plan and UMO's instructions. 		
d. Notifies rail loading team chief when rail loading is complete.		
e. Employs safety procedures.		
f. Employs environmental stewardship procedures.		

TASK PERFORMANCE / EVALUATION SUMMARY BLOCK							
ITERATION 1 2 3 4 5 M TOTAL						TOTAL	
TOTAL TASK STEPS EVALUATED							
TOTAL TASK STEPS "GO"							
TRAINING STATUS "GO"/"NO-GO"							

[&]quot;*" indicates a leader task step.

Task Number	Task Title	References
551-88N-0002(SL2)	Prepare for Unit Movement	STP 21-24-SMCT
551-88N-0003(SL4)	Plan Unit Move	STP 21-24-SMCT
551-88N-0004(SL3)	Coordinate Unit Movement	STP 21-24-SMCT
850-001-2000(SL2)	Employ Accident Prevention Measures and Risk Mgt Process	STP 21-24-SMCT
850-001-3001(SL3) 850-001-4001(SL4)	Control Mission Safety Hazard Integrate Risk Mgt Into Platoon	STP 21-24-SMCT STP 21-24-SMCT

SUPPORTING COLLECTIVE TASKS: NONE

OPFOR TASKS AND STANDARDS: NONE

ELEMENTS: COMPANY HEADQUARTERS

COMPANY

TASK: Prepare Unit for Nontactical Move (63-2-8007.34-0001)

(FM 55-30) (FM 55-10) (HANDBOOK REF 97-1)

ITERATION: 1 2 3 4 5 M (Circle)

COMMANDER/LEADER ASSESSMENT: T P U (Circle)

CONDITIONS: The unit receives a movement directive to move to the aerial/seaport of embarkation for deployment to an overseas site. Routes, scheduled halts, and logistics and administrative support are available in accordance with the movement plan. Higher headquarters has an advanced party at the aerial/seaport of embarkation and the advance party has conducted a route reconnaissance. The convoy, serial, and march commanders have been designated. Security for the move has been coordinated. The movement directive, movement plan, port call message, load plans, and strip maps are available. Vehicles are loaded and staged for movement in a designated area. The unit has an officer/noncommissioned officer appointed as unit movement officer and alternate unit movement officer. The unit is deploying as part of a higher headquarters deployment. Preparation for movement is performed day or night under all environmental conditions. Some iterations of this task should be performed in MOPP4.

TASK STANDARDS: Unit was ready to cross the start point no later than the time prescribed in the movement directive.

TASK STEPS AND PERFORMANCE MEASURES	GO	NO-GO
* 1. Unit movement officer supervises preparation for movement to Aerial/Seaport of Embarkation (A/SPOE).		
 a. Coordinates with higher headquarters staff personnel to verify movement plan information for accuracy. 		
 b. Computes travel time and distance from proposed start point to release point. 		
c. Compares travel time and start time to verify company will arrive at A/SPOE in accordance with port call message.		
d. Inspects vehicles and equipment for proper markings, and military shipping labels in accordance with FM 55-9, FM 55-12, movement plan, and current instructions.		
 Notifies higher headquarters staff element that unit is ready to move using Force XXI Battle Command Brigade & Below (FBCB2), radio, telephone, or messenger. 		
f. Briefs commander on preparations for movement.		
Unit prepares vehicles and equipment for movement to A/SPOE. Derforms before appreciant proventive maintenance checks and services.		
a. Performs before-operations preventive maintenance checks and services on all vehicles and equipment.		
 b. Corrects maintenance discrepancies within the operator's capabilities in accordance with applicable technical manual. 		
 Reports all maintenance deficiencies beyond operator's capability to immediate supervisor. 		
d. Corrects loading deficiencies in accordance with loading plan.e. Recomputes vehicle center of balance (APOE only).		
f. Re-marks center of balance on vehicle (APOE only).		
g. Marks vehicles for movement to A/SPOE in accordance with FM 55-12, FM 55-30, movement order, and unit movement officer's instructions.		

TASK STEPS AND PERFORMANCE MEASURES	GO	NO-GO
h. Places military shipping labels on vehicles and equipment in accordance with movement plan and unit movement officer's instructions. i. Employs safety procedures.		
 * 3. Convoy, serial, and march commanders and leaders organize convoy for movement to A/SPOE. a. Assign vehicle positions with the heavier, slower vehicles placed first. b. Assign FBCB2 equipped vehicles as control vehicles. c. Assign recovery vehicle(s) positions, where they can move to disabled vehicles without disrupting convoy movement. d. Assign sufficient number of recovery vehicles and mechanics to trail party. e. Coordinate trail maintenance party with minimum quantities of petroleum, oil, lubricant supplies, and Class IX authorized stockage level/prescribed load list parts to support the convoy. f. Provide vehicle position listing with location of all vehicles to the trail party leader. g. Open FBCB2 and radio net(s) as specified in the movement plan. 		
 * 4. Convoy, serial, and march commanders and leaders conduct premovement inspections. a. Inspect personnel and their equipment for compliance with movement directive, movement plan, and commander's instructions. b. Inspect organizational equipment for accountability and serviceability. c. Inspect vehicles, trailers, and loads for serviceability, proper stowing, and security. d. Forward personnel and equipment status to unit headquarters and S2/S3. 		
* 5. Convoy commander conducts briefings for convoy personnel. a. Provides strip maps to each vehicle driver. b. Briefs convoy chain of command. c. Briefs convoy route. d. Prescribes the rate of march and catch-up speeds. e. Briefs vehicle intervals. f. Identifies scheduled halts. g. Briefs safety, accident, and break-down procedures. h. Identifies location of maintenance support. i. Provides location and identification of destination. j. Briefs arm/hand signals, radio frequencies, and call signs.		
 6. Unit prepares to cross start point. a. Stages vehicles for convoy in accordance with convoy commander's instructions. b. Notifies march commander vehicles are ready to cross start point for convoy to A/SPOE using FBCB2, movement tracking system, radio, or messenger. 		

TASK PERFORMANCE / EVALUATION SUMMARY BLOCK							
ITERATION 1 2 3 4 5 M TOTAL							TOTAL
TOTAL TASK STEPS EVALUATED							
TOTAL TASK STEPS "GO"							
TRAINING STATUS "GO"/"NO-GO"							

[&]quot;*" indicates a leader task step.

Task Number	Task Title	References
071-329-1030(SL1)	Navigate from One Point on the Ground to Another Point While Mounted	STP 21-1-SMCT
091-CLT-3009(SL4)	Supervise Maintenance Operations	STP 21-24-SMCT
091-CLT-4029(SL2)	Supervise Preventive Maintenance Checks and Services (PMCS)	STP 21-24-SMCT
101-92Y-0006(SL2)	Inspect equipment for accountability, cleanliness, and serviceability	STP 21-24-SMCT
191-379-4407(SL2)	PLAN CONVOY SECURITY OPERATIONS	STP 21-24-SMCT
191-379-4412(SL2)	PLAN STRAGGLER CONTROL OPERATIONS	STP 21-24-SMCT
551-721-4326(SL4)	PERFORM DUTIES AS CONVOY COMMANDER	STP 21-24-SMCT
551-88M-0001(SL3)	Lead a Convoy Serial/March Unit	STP 21-24-SMCT
551-88M-0005(SL1)	Operate a Vehicle in a Convoy	STP 21-1-SMCT
551-88N-0002(SL2)	Prepare for Unit Movement	STP 21-24-SMCT
551-88N-0003(SL4)	Plan Unit Move	STP 21-24-SMCT
551-88N-0004(SL3)	Coordinate Unit Movement	STP 21-24-SMCT
850-001-2000(SL2)	Employ Accident Prevention Measures and Risk Mgt Process	STP 21-24-SMCT
850-001-3001(SL3)	Control Mission Safety Hazard	STP 21-24-SMCT
850-001-4001(SL4)	Integrate Risk Mgt Into Platoon	STP 21-24-SMCT

SUPPORTING COLLECTIVE TASKS: NONE

OPFOR TASKS AND STANDARDS

TASK: Conduct Air Attacks (34-OPFOR-1006)

CONDITION: OPFOR elements in the rear area have forwarded the coordinates of enemy facilities/elements. OPFOR aircraft have been dispatched to attack enemy installations or convoys.

STANDARD: Support sites, command and control facilities, and/or convoys were located. Attack runs on designated targets were conducted. Enemy equipment, supplies, and vehicles were destroyed and enemy personnel were killed.

COMPANY

TASK: Conduct Nontactical Road March (63-2-8008.34-0001)

(FM 55-10) (FM 55-30) (HANDBOOK REF 97-1)

ITERATION: 1 2 3 4 5 (Circle)

COMMANDER/LEADER ASSESSMENT: T P U (Circle)

CONDITIONS: Time specified to cross start point for convoy to aerial/seaport of embarkation has arrived. All equipment to be moved by convoy is loaded and vehicles are positioned for departure. The route of march is identified and has been traveled by a reconnaissance party. The convoy, serial, and march commanders have been designated. All weight, height, and width restrictions along route of march have been verified. Coordination for rest stops, convoy support facilities, and personnel and maintenance support has been accomplished. A security element has been assigned. Release point is within the aerial/seaport of embarkation marshalling area. Convoy operations may be performed during daylight or darkness. Force XXI battle command brigade & below system, radio, and visual signals are used for march column control. The movement plan and deployment operations order are available. Map and overlays with checkpoints, start point, release point, and critical points are available. Column may conduct halts during movement. This task should not be trained in MOPP4.

TASK STANDARDS: Start point, checkpoints, and release point were crossed at times specified in the movement plan or at times adjusted on the road movement table by the convoy commander.

TASK STEPS AND PERFORMANCE MEASURES	GO	NO-GO
 * 1. Convoy commander initiates convoy. a. Directs lead vehicle to cross start point at specified time. b. Verifies vehicles have crossed the start point. c. Forwards crossing report to S2/S3 when unit elements have crossed the start point. 		
 * 2. Convoy commander reports convoy information to higher headquarters staff using Force XXI Battle Command Brigade & Below (FBCB2) or radio. a. Forwards checkpoint(s) clearance report as they are crossed. b. Employs current signal operating instructions/signal supplemental instructions in all transmissions. 		
 * 3. Convoy commander enforces march discipline using FBCB2 or radio. a. Places directional guides at all critical intersections along route. b. Assumes position(s) along march route that provides command presence at critical turns or other points of decision. c. Enforces all movement policies defined in the movement plan, with emphasis on formation, distances, speeds, passing procedures, and halts. d. Adjusts formation distances and speed consistent with roads and speed limits. e. Enforces security measures to protect equipment and cargo during halts. f. Communicates to unit leaders and operators, by radio or proper visual signals, any violations of march discipline or changes to current orders. 		
 4. Employ march discipline. a. Maintain designated march speed specified in movement plan or as prescribed by the convoy commander. b. Maintain proper vehicle interval as specified in movement plan or as adjusted by the convoy, serial, or march commander. 		

TASK STEPS AND PERFORMANCE MEASURES	GO	NO-GO
Obey vehicle driving regulations and safe driving procedures based on conditions.		
d. Cross all check points as scheduled.e. React correctly to convoy, serial, or march commander's arm/hand signals.		
5. Conduct scheduled halt(s).		
a. Stop column at prescribed time and location.		
 Report scheduled halt to higher headquarters staff element using FBCB2 or radio. 		
 c. Perform during-operation preventive maintenance checks and services on vehicles. 		
d. Inspect vehicle loads for safety and security.		
 Begin departure at specified time in the movement plan or convoy commander's instructions. 		
 Report resumption of march to higher headquarters staff element using FBCB2 or radio. 		
 6. Conduct unscheduled halt(s). a. Alert march column with prescribed arm/hand signal. b. Report halt and circumstances to higher headquarters staff element. c. Resume march as soon as reason for halt is rectified. d. Report resumption of march to higher headquarters staff element using FBCB2 or radio. 		
 7. Trail party recovers disabled vehicle. a. Inspects disabled vehicle for repairability. b. Repairs disabled vehicle, when possible. c. Reports vehicle status to convoy commander using FBCB2 or radio. d. Tows disabled vehicle to applicable maintenance facility or destination based on convoy commander's instructions. 		
 * 8. Convoy commander monitors unit crossing release point. a. Verifies lead vehicle has crossed release point at specified time. b. Verifies the vehicles have crossed release point. c. Forwards situation report to higher headquarters staff element using FBCB2 or radio. 		

TASK PERFORMANCE / EVALUATION SUMMARY BLOCK						
					TOTAL	
TOTAL TASK STEPS EVALUATED						
TOTAL TASK STEPS "GO"						
TRAINING STATUS "GO"/"NO-GO"						

[&]quot;*" indicates a leader task step.

Task Number	Task Title	References
071-329-1030(SL1)	Navigate from One Point on the Ground to Another Point While Mounted	STP 21-1-SMCT
091-CLT-3009(SL4)	Supervise Maintenance Operations	STP 21-24-SMCT
091-CLT-4029(SL2)	Supervise Preventive Maintenance Checks and Services (PMCS)	STP 21-24-SMCT

Task Number	Task Title	References
113-637-2001(SL1)	Communicate via a Tactical Radio	STP 21-1-SMCT
191-376-4110(SL2)	Provide In-Transit Security	STP 21-24-SMCT
191-379-4407(SL2)	PLAN CONVOY SECURITY OPERATIONS	STP 21-24-SMCT
191-379-4412(SL2)	PLAN STRAGGLER CONTROL OPERATIONS	STP 21-24-SMCT
551-721-4326(SL4)	PERFORM DUTIES AS CONVOY COMMANDER	STP 21-24-SMCT
551-88M-0001(SL3)	Lead a Convoy Serial/March Unit	STP 21-24-SMCT
551-88M-0005(SL1)	Operate a Vehicle in a Convoy	STP 21-1-SMCT
850-001-2000(SL2)	Employ Accident Prevention Measures and Risk Mgt Process	STP 21-24-SMCT
850-001-3001(SL3)	Control Mission Safety Hazard	STP 21-24-SMCT
850-001-4001(SL4)	Integrate Risk Mgt Into Platoon	STP 21-24-SMCT

SUPPORTING COLLECTIVE TASKS: NONE

OPFOR TASKS AND STANDARDS

TASK: Conduct Air Attacks (34-OPFOR-1006)

CONDITION: OPFOR elements in the rear area have forwarded the coordinates of enemy facilities/elements. OPFOR aircraft have been dispatched to attack enemy installations or convoys.

STANDARD: Support sites, command and control facilities, and/or convoys were located. Attack runs on designated targets were conducted. Enemy equipment, supplies, and vehicles were destroyed and enemy personnel were killed.

TASK: Conduct Aerial Reconnaissance (34-OPFOR-1007)

CONDITION: OPFOR HQ requires intelligence on the location and identification of enemy elements. Aircraft is dispatched to take photographs and conduct a visual inspection of enemy area.

COMPANY

TASK: Perform Sea Port of Embarkation Activities for Deployment (63-2-8009.34-0001)

(<u>FM 100-17</u>) (FM 55-50) (HANDBOOK REF 97-1)

ITERATION: 1 2 3 4 5 M (Circle)

COMMANDER/LEADER ASSESSMENT: T P U (Circle)

CONDITIONS: The unit's wheeled-vehicle convoy crosses the release point and is in the Seaport of Embarkation (SPOE) marshalling area. The commander has designated a unit liaison team, unit SPOE team and OIC. Higher headquarters, supporting installation, and port commander representatives have been notified of the unit's arrival. Port support activity officials have requested unit vehicle operators' assistance in offloading unit vehicles deployed to the SPOE by rail. The railhead is located in the SPOE area of operations and the unit's equipment has arrived. Transportation, maintenance, and logistics support is available. The movement plan, deployment standing operating procedures, marshalling area plan, and deployment operations order are available. The unit has a unit movement officer and alternate. The unit is deploying as part of a higher headquarters deployment. SPOE activities are performed day or night under all environmental conditions.

NOTE: The SPOE team is a group of personnel designated by the unit commander to accompany unit equipment to the port and prepare it to be turned-in to the port support activity. The SPOE team OIC is often the unit movement officer. Some iterations of this task should be performed in MOPP4.

TASK STANDARDS: Seaport of embarkation activities were performed in accordance with movement plan and higher headquarters staff and port support activity officials' instructions.

TASK STEPS AND PERFORMANCE MEASURES	GO	NO-GO
1. Commander or Seaport of Embarkation (SPOE) team OIC directs activities.		
a. Directs team to perform after-operation preventive maintenance checks and services of vehicles upon arrival in the SPOE marshalling area.	b	
b. Identifies transportation requirements for return to unit area.		
c. Coordinates with supporting installation officials for transportation, maintenance, and logistics support.		
 d. Coordinates with port support activity officials to verify SPOE movement schedules, procedures, and requirements. 		
 e. Briefs team leaders on SPOE movement schedules, procedures, and requirements. 		
f. Briefs unit movement officer on point of contact for maintenance support.		
 g. Directs team to offload and inspect equipment arriving by rail. 		
 h. Coordinates with port support activity to identify number of supercargoes authorized and point of contact for supercargoes. 		
 i. Inspects supercargoes to ensure they are prepared for sea movement, to include proper orders and equipment. 		
 j. Briefs supercargoes on boarding schedule, responsibilities, and point of contact during sea movement. 		
k. Conducts acceptance inspection of vehicles, equipment, and cargo.		
 Directs team to correct deficiencies noted during port support activity acceptance inspection. 		
 m. Transfers custody of vehicles, equipment, and cargo to SPOE officials. n. Briefs the higher headquarters commander on status of SPOE activities. 		

TASK STEPS AND PERFORMANCE MEASURES	GO	NO-GO
 a. Report to port commander's representative. b. Perform SPOE activities in accordance with port commander's instructions. c. Coordinate with vessel point of contact for instructions on responsibilities and accommodations. d. Load baggage. e. Board ship. 		
f. Employ safety procedures.		
 * 3. Unit movement officer coordinates SPOE activities. a. Coordinates with port support activity officials to verify loading sequence of vehicles and equipment (ship stow plan). b. Monitors port support activity acceptance inspection of vehicles and cargo to determine deficiencies. c. Coordinates with maintenance support POC for disposition of excess fuel, petroleum, oil, lubricant products, and maintenance support. d. Inspects military shipping labels and markings on vehicles and equipment for compliance with deployment standard operating procedures and port support activity officials' instructions. e. Coordinates with port support activity officials to correct deficiencies in military shipping labels and markings on vehicles and equipment. 		
f. Briefs commander and/or SPOE team OIC on status of SPOE activities.		
 * 4. Unit movement officer coordinates rail offloading. a. Coordinates with port support activity officials and intermediate command unit movement officer for rail offloading schedule and requirements. b. Designates personnel to assist in rail offloading activities. c. Briefs personnel designated to perform rail offloading activities on schedule and requirements. d. Supervises rail offloading activities. e. Assumes custody of equipment deployed by rail by signing appropriate shipping documents. f. Notifies SPOE team leaders equipment deployed by rail has arrived in the marshalling area. g. Briefs commander/SPOE team OIC on status of rail offloading activities. 		
 5. SPOE team performs rail offloading operations. a. Reports to the railhead. b. Offloads equipment from railcars. c. Moves equipment to SPOE. d. Employs safety procedures. e. Employs environmental stewardship procedures. 		
 6. SPOE team performs SPOE marshalling area maintenance. a. Performs after operation preventive maintenance checks and services. b. Notifies supervisor of maintenance problems beyond operator's capability. c. Checks vehicles, cargo, and personal gear for completeness, damage, proper markings, and compliance with loading plans. d. Conducts final preparation of vehicles and equipment. e. Adjusts vehicle fuel levels in accordance with port support activity officials' instructions. f. Turns in excess fuel and petroleum, oil, and lubricant products. g. Verifies placement of placards, labels, and certification documents on hazardous material. h. Corrects deficiencies on vehicles, cargo, and personal gear. i. Moves to SPOE staging area. j. Employs safety procedures. 		

TASK STEPS AND PERFORMANCE MEASURES	GO	NO-GO
k. Employs environmental stewardship procedures.		
 * 7. SPOE team leaders supervise final preparation of vehicles, equipment, cargo, and personal gear for deployment. a. Inspect military shipping labels and markings on vehicles, cargo, and equipment for compliance with port call message. b. Inspect vehicles and cargo to ensure deficiencies noted during acceptance inspection have been corrected. c. Coordinate for maintenance assistance. d. Enforce safety procedures. e. Enforce environmental stewardship procedures. 		
 8. SPOE team performs final preparation of vehicles, equipment, cargo, and personal gear for deployment. a. Moves vehicles and equipment to SPOE staging area. b. Stages vehicles for loading. c. Corrects deficiencies in military shipping labels and markings on vehicles and equipment. d. Drives vehicles to call forward area. e. Employs safety procedures. f. Employs environmental stewardship procedures. 		
 * 9. Unit movement officer updates transportation documentation. a. Verifies deployment equipment list by conducting physical inspection of equipment. b. Updates deployment equipment list. c. Verifies the presence of supercargoes by conducting roll call. d. Updates supercargo manifest. 		
 10. SPOE team returns to unit area. a. Assembles personnel for return to unit area. b. Reports to transportation loading area. c. Loads baggage on vehicles. d. Boards transportation to return to unit. 		

TASK PERFORMANCE / EVALUATION SUMMARY BLOCK							
ITERATION	1	2	3	4	5	М	TOTAL
TOTAL TASK STEPS EVALUATED							
TOTAL TASK STEPS "GO"							
TRAINING STATUS "GO"/"NO-GO"							

[&]quot;*" indicates a leader task step.

Task Number	Task Title	References
101-92Y-0006(SL2)	Inspect equipment for accountability,	STP 21-24-SMCT
	cleanliness, and serviceability	
551-88N-0002(SL2)	Prepare for Unit Movement	STP 21-24-SMCT
551-88N-0004(SL3)	Coordinate Unit Movement	STP 21-24-SMCT
850-001-2000(SL2)	Employ Accident Prevention Measures and	STP 21-24-SMCT
	Risk Mgt Process	
850-001-3001(SL3)	Control Mission Safety Hazard	STP 21-24-SMCT

Task NumberTask TitleReferences850-001-4001(SL4)Integrate Risk Mgt Into PlatoonSTP 21-24-SMCT

SUPPORTING COLLECTIVE TASKS: NONE

OPFOR TASKS AND STANDARDS

TASK: Conduct Air Attacks (34-OPFOR-1006)

CONDITION: OPFOR elements in the rear area have forwarded the coordinates of enemy facilities/elements. OPFOR aircraft have been dispatched to attack enemy installations or convoys.

STANDARD: Support sites, command and control facilities, and/or convoys were located. Attack runs on designated targets were conducted. Enemy equipment, supplies, and vehicles were destroyed and enemy personnel were killed.

TASK: Conduct Aerial Reconnaissance (34-OPFOR-1007)

CONDITION: OPFOR HQ requires intelligence on the location and identification of enemy elements. Aircraft is dispatched to take photographs and conduct a visual inspection of enemy area.

COMPANY

TASK: Perform Aerial Port of Embarkation Activities for Deployment (63-2-8010.34-0001)

(<u>FM 100-17</u>) (FM 55-10) (FM 55-12)

(FM 55-9) (HANDBOOK REF 97-1)

ITERATION: 1 2 3 4 5 M (Circle)

COMMANDER/LEADER ASSESSMENT: T P U (Circle)

CONDITIONS: The unit arrives at the aerial port of embarkation marshalling area for aerial deployment. Equipment and vehicles not deploying by air have been moved to the seaport of embarkation. Equipment to accompany troops by air is present. The installation transportation office or theater army movement control activity /movement control team has a unit movement coordinator and advance party at the aerial port of embarkation to assist in deployment activities. Transportation support is available. The deployment standing operating procedures, movement plan, port call message, and higher headquarters deployment operations order are available. The unit has a unit movement officer and alternate. The unit is deploying as part of a higher headquarters deployment. Aerial port of embarkation activities are performed day or night under all environmental conditions. Some iterations of this task should be performed in MOPP4.

TASK STANDARDS: Aerial port of embarkation activities were performed in accordance with deployment standing operating procedures, movement plan, departure airfield control group officials, and commander's instructions.

TASK STEPS AND PERFORMANCE MEASURES	GO	NO-GO
* 1. Commander directs Aerial Port of Embarkation (APOE) activities.		
a. Notifies unit movement coordinator and Departure Airfield Control Group		
(DACG) officials that the unit has arrived at the APOE.		
b. Verifies APOE movement schedules, procedures, and requirements.		
c. Provides manifest of personnel and equipment to accompany troops and		
shipper's declaration of dangerous goods to higher headquarters for review		
by DACG or port movement control team		
d. Briefs unit on APOE duties and responsibilities.		
e. Directs unit to conduct final preparation of deploying vehicles and		
equipment.		
f. Conducts acceptance inspection of vehicles and equipment with DACG		
officials at the alert holding area.		
 g. Directs unit to correct deficiencies noted during acceptance inspection. 		
 h. Transfers custody of equipment and cargo to DACG officials. 		
 Briefs the higher headquarters commander on status of APOE activities. 		
* 2. Unit movement officer supervises APOE activities.		
a. Coordinates with DACG and/or supporting installation officials for		
transportation, maintenance, logistics, and other support.		
b. Coordinates with DACG officials to verify APOE movement schedules,		
procedures, and requirements.		
c. Coordinates with S4 representative to ensure adequate shoring, dunnage,		
and floor protection are on hand and readily available for loading.		
d. Verifies unit vehicles, equipment, cargo, and secondary loads are properly		
marked and prepared for airlift.		
e. Coordinates with DACG to verify loading sequence of vehicles and		
equipment.	I	

TASK STEPS AND PERFORMANCE MEASURES	GO	NO-GO
 f. Verifies that deficiencies noted during DACG acceptance inspection have been corrected. g. Verifies the presence of all manifested personnel by conducting roll call. h. Provides verified personnel and cargo manifest to DACG at the alert holding area. i. Provides load teams to load and tie down unit equipment. 		
 * 3. Supervise final preparation of vehicles, equipment, cargo, and personal gear for deployment. a. Inspect vehicles, equipment, cargo, and personal gear for completeness, damage, and compliance with loading plans. b. Inspect vehicles, equipment, cargo, and personal gear for proper marking and documentation. c. Inspect vehicles and cargo to ensure deficiencies noted during acceptance inspection have been corrected. d. Coordinate with the unit movement officer for maintenance assistance. e. Enforce safety procedures. f. Enforce environmental stewardship procedures. 		
 4. Perform APOE marshalling activities. a. Perform after operations preventive maintenance checks and services. b. Notify supervisor of maintenance problems beyond operator's capability to repair. c. Conduct final preparation of vehicles and equipment. d. Adjust vehicle fuel levels in accordance with TM 38-250. e. Turn-in excess fuel. f. Correct deficiencies on vehicles, cargo, and personal gear. g. Correct deficiencies on placement of placards, labels, and certification documents on hazardous material. h. Move to APOE alert holding area. i. Employ safety procedures. 		
 5. Perform APOE alert holding area activities. a. Correct deficiencies in shipping documents, markings, custom labels, and decontamination tags on vehicles and equipment. b. Drive vehicles to call forward area. 		
 6. Perform APOE passenger activities. a. Report to designated location for DACG safety and anti-terrorism briefing. b. Provide baggage detail to load unit baggage on aircraft. c. Complete security screen. d. Board aircraft. 		

TASK PERFORMANCE / EVALUATION SUMMARY BLOCK							
ITERATION 1 2 3 4 5 M TOTAL							TOTAL
TOTAL TASK STEPS EVALUATED							
TOTAL TASK STEPS "GO"							
TRAINING STATUS "GO"/"NO-GO"							

[&]quot;*" indicates a leader task step.

Task Number	Task Title	References
101-92Y-0006(SL2)	Inspect equipment for accountability, cleanliness, and serviceability	STP 21-24-SMCT
551-88N-0002(SL2)	Prepare for Unit Movement	STP 21-24-SMCT
551-88N-0003(SL4)	Plan Unit Move	STP 21-24-SMCT
551-88N-0004(SL3)	Coordinate Unit Movement	STP 21-24-SMCT
850-001-2000(SL2)	Employ Accident Prevention Measures and Risk Mgt Process	STP 21-24-SMCT
850-001-3001(SL3) 850-001-4001(SL4)	Control Mission Safety Hazard Integrate Risk Mgt Into Platoon	STP 21-24-SMCT STP 21-24-SMCT

SUPPORTING COLLECTIVE TASKS: NONE

OPFOR TASKS AND STANDARDS

TASK: Conduct Air Attacks (34-OPFOR-1006)

CONDITION: OPFOR elements in the rear area have forwarded the coordinates of enemy facilities/elements. OPFOR aircraft have been dispatched to attack enemy installations or convoys.

STANDARD: Support sites, command and control facilities, and/or convoys were located. Attack runs on designated targets were conducted. Enemy equipment, supplies, and vehicles were destroyed and enemy personnel were killed.

TASK: Conduct Aerial Reconnaissance (34-OPFOR-1007)

CONDITION: OPFOR HQ requires intelligence on the location and identification of enemy elements. Aircraft is dispatched to take photographs and conduct a visual inspection of enemy area.

COMPANY

TASK: Perform Aerial Port of Debarkation Activities for Deployment (63-2-8011.34-0001)

(<u>FM 100-17</u>) (FM 55-10) (FM 55-12)

(FM 55-9) (HANDBOOK REF 97-1)

ITERATION: 1 2 3 4 5 M (Circle)

COMMANDER/LEADER ASSESSMENT: T P U (Circle)

CONDITIONS: Aircraft carrying main body lands at the Aerial Port of Debarkation (APOD). The unit has advance party personnel at the APOD to assist the unit. Representatives from the unit advance party and arrival airfield control group meet the aircraft. Unit personnel assist in offloading vehicles. The arrival airfield control group has designated a holding area and a marshalling area for the unit to complete APOD activities. Transportation is available to move the unit to the marshalling area and theater staging base. The commander has designated an equipment reception team to travel to the seaport of debarkation to receive unit vehicles and equipment deployed by ship. The deployment standing operating procedures is available. APOD activities are performed day or night under all environmental conditions.

NOTE: The equipment reception team is an ad hoc group of personnel designated by the unit commander to receive the unit's equipment upon arrival at the port. Some iterations of this task should be performed in MOPP4.

TASK STANDARDS: Aerial port of debarkation activities were performed in accordance with deployment standing operating procedures, arrival airfield control group officials and commander's instructions.

TASK STEPS AND PERFORMANCE MEASURES	GO	NO-GO
 * 1. Commander coordinates arrival of personnel. a. Coordinates with unit advance party and movement control team upon arrival for location of holding area, marshalling area, maintenance support, movement, security, and other special Aerial Port of Debarkation (APOD) requirements. b. Assembles unit in holding area. c. Directs unit leaders to establish security. d. Coordinates with higher headquarters or movement control team for transportation support to marshalling area. e. Coordinates with S2/S3 for tactical intelligence. f. Briefs unit leaders on tactical situation, security requirements, movement schedule, and any special requirements. g. Directs unit leaders to prepare unit for movement. 		
 * 2. Unit movement officer supervises unit movement activities at APOD. a. Coordinates with arrival airfield control group for offloading and movement schedules. b. Briefs unit leaders on offloading and movement schedules. c. Provides arrival airfield control group, supporting installation officials, and \$2/\$S3 a copy of deployment equipment list. d. Coordinates with \$2/\$S3 for convoy routes, maps, and timetable for road movements. e. Coordinates with \$4 representatives for fuel and supplies for road movements. f. Briefs commander on APOD activities. 		
* 3. Unit leaders supervise unit activities at APOD.		

TASK STEPS AND PERFORMANCE MEASURES	GO	NO-GO
 a. Inspect personnel and weapons for accountability as they exit aircraft. b. Brief personnel on location of holding area, marshalling area, movement requirements, and special APOD requirements. c. Establish security in accordance with commander's instructions. d. Designate personnel to assist in offloading aircraft. e. Inspect personnel and personal gear at the holding area and marshalling area to ensure all personnel have arrived with required personal gear and baggage. f. Brief commander on unit activities at APOD. g. Enforce safety procedures. h. Enforce environmental stewardship procedures. 		
 4. Unit headquarters prepares soldiers for movement. a. Issues individual supplies as needed, such as ammunition, food, water, health, and comfort items. b. Coordinates with the arrival airfield control group for life support for unit personnel in the transit holding area. c. Maintains daily personnel accountability. 		
 5. Main body performs unit activities at the APOD. a. Disembarks aircraft in accordance with loadmaster's instructions. b. Assembles in APOD holding area. c. Performs offloading activities. d. Performs security functions. e. Moves to APOD marshalling area. f. Performs security functions. g. Ensures all equipment and vehicles are offloaded and serviceable. h. Notifies unit leaders of vehicle and/or equipment deficiencies that can not be corrected. 		
 i. Reconfigures vehicles and cargo for road movement. j. Loads baggage on transportation for movement to holding area or main body area. k. Fuels vehicles for convoy. l. Boards transportation for movement to seaport of debarkation holding area or main body area. m. Employs safety procedures. n. Employs environmental stewardship procedures. 		

TASK PERFORMANCE / EVALUATION SUMMARY BLOCK							
ITERATION	1	2	3	4	5	M	TOTAL
TOTAL TASK STEPS EVALUATED							
TOTAL TASK STEPS "GO"							
TRAINING STATUS "GO"/"NO-GO"							

[&]quot;*" indicates a leader task step.

Task Number	Task Title	References
101-92Y-0006(SL2)	Inspect equipment for accountability,	STP 21-24-SMCT
	cleanliness, and serviceability	
551-88N-0002(SL2)	Prepare for Unit Movement	STP 21-24-SMCT
551-88N-0004(SL3)	Coordinate Unit Movement	STP 21-24-SMCT

Task Number	Task Title	References
850-001-2000(SL2)	Employ Accident Prevention Measures and	STP 21-24-SMCT
	Risk Mgt Process	
850-001-3001(SL3)	Control Mission Safety Hazard	STP 21-24-SMCT
850-001-4001(SL4)	Integrate Risk Mgt Into Platoon	STP 21-24-SMCT

SUPPORTING COLLECTIVE TASKS: NONE

OPFOR TASKS AND STANDARDS

TASK: Conduct Air Attacks (34-OPFOR-1006)

CONDITION: OPFOR elements in the rear area have forwarded the coordinates of enemy facilities/elements. OPFOR aircraft have been dispatched to attack enemy installations or convoys.

STANDARD: Support sites, command and control facilities, and/or convoys were located. Attack runs on designated targets were conducted. Enemy equipment, supplies, and vehicles were destroyed and enemy personnel were killed.

TASK: Conduct Aerial Reconnaissance (34-OPFOR-1007)

CONDITION: OPFOR HQ requires intelligence on the location and identification of enemy elements. Aircraft is dispatched to take photographs and conduct a visual inspection of enemy area.

STANDARD: Located and photographed enemy positions in assigned sectors, to include: support and storage bases and command and control facilities. Visual checks were conducted when possible. The enemy was not engaged. Priority Intelligence Requests and other Information Requirements were reported to OPFOR HQ.

TASK: Conduct Raid (34-OPFOR-1009)

CONDITION: OPFOR element has occupied an objective rally point and has orders to conduct a raid on a rear area base.

STANDARD: Enemy forces were surprised. Assaulted enemy support base and accomplished assigned tasks. Specified equipment and supplies were destroyed. Decisive engagement was avoided. All personnel were withdrawn from the area within the prescribed time. The collected intelligence data satisfied the Priority Intelligence Requirements.

ELEMENTS: COMPANY

COMPANY HEADQUARTERS

TASK: Prepare Equipment Reception Team for Tactical Road March (63-2-8013.34-0001)

(FM 100-14) (FM 55-10) (FM 63-2-2)

(HANDBOOK REF 97-1)

ITERATION: 1 2 3 4 5 M (Circle)

COMMANDER/LEADER ASSESSMENT: T P U (Circle)

CONDITIONS: The unit has received a movement order from S2/S3 to move from the seaport of debarkation marshaling area to the theater staging base or tactical assembly area. The unit's vehicles have been offloaded and are operational. Movement can occur in a field or military operations on urbanized terrain environment. The movement control team has provided routes of march and a movement schedule. Area reconnaissance and coordination for fire support and medical evacuation support has been accomplished by S2/S3. Higher headquarters and unit tactical standing operating procedures are available. The unit march commander has been designated. Strip maps are provided by higher headquarters staff element. Some iterations of this task should be performed in MOPP4.

TASK STANDARDS: Equipment reception team was ready to cross start point no later than time prescribed in movement order.

TASK STEPS AND PERFORMANCE MEASURES	GO	NO-GO
 Equipment reception team prepares vehicles and equipment. a. Removes all unit identification markings on vehicles. b. Covers all reflective surfaces of all vehicles or cargo with available materials. c. Hardens all vehicles using sandbags and/or other authorized materials. d. Places antennas at lowest height. e. Turns radio volume and squelch to lowest operational setting consistent with operational requirements. f. Sets squelch setting "on" and call-light "off" when operating at night. g. Attaches radio frequency tags to vehicles. 		
 * 2. Convoy commander and leaders organize convoy. a. Assign vehicle positions with the heavier, slower vehicles placed first. b. Assign Force XXI battle command brigade & below equipped vehicles as control vehicles without setting a pattern. c. Assign recovery vehicle(s) positions where they can move to disabled vehicles without disrupting convoy movement. d. Assign hardened vehicle(s) with crew-served weapons interspersed throughout the convoy. e. Assign passenger locations where all unit personnel have a position and semi-automatic and automatic weapons are alternated throughout the convoy to cover front, rear, and flanks. f. Assign soldiers to air guard duties with specific search sectors covering 360 degrees. g. Request sufficient number of recovery vehicles and mechanics to assign to trail party element. h. Provide vehicle position listing with locations of all vehicles to the trail party leader. i. Open Force XXI battle command brigade & below and radio net(s). 		
* 3. March commander and leaders conduct premovement inspections.		

TASK STEPS AND PERFORMANCE MEASURES	GO	NO-GO
a. Inspect personnel and equipment for compliance with commander's		
guidance.		
b. Inspect organizational equipment for accountability and serviceability.		
c. Inspect vehicles, trailers, and loads for serviceability, proper stowing, and		
security.		
d. Forward personnel and equipment status to commander and higher		
headquarters staff element.		
* 4. Convoy commander conducts briefings for convoy personnel.		
a. Provides strip maps to each vehicle driver.		
b. Briefs convoy chain of command.		
c. Briefs convoy route.		
d. Prescribes the rate of march and catch-up speeds.		
e. Briefs vehicle intervals.		
f. Identifies scheduled halts, to include convoy support centers.		
g. Briefs safety, accident, and breakdown procedures.		
h. Briefs immediate action security measures.		
i. Briefs blackout condition procedures.		
j. Identifies location of medical support.		
k. Identifies location of maintenance support.		
Provides location and identification of destination. Briefs arm and hand signals. The provides location and identification of destination. The provides location and identification of destination. The provides location and identification of destination.		
m. Briefs arm and hand signals.n. Briefs radio frequencies and call signs for control personnel, fire support		
elements, and medical evacuation support.		
elements, and medical evacuation support.		
5. Equipment reception team prepares to cross start point.		
 a. Positions all vehicles in accordance with convoy commander's instructions. 		
b. Clears all individual and crew-served weapons.		
c. Posts air guards in positions designated by march commander.		
d. Posts security guards to maintain 360-degree surveillance.		
e. Forwards movement readiness report to S2/S3 using Force XXI battle		
command brigade & below, radio, or messenger.		

TASK PERFORMANCE / EVALUATION SUMMARY BLOCK							
ITERATION	1	2	3	4	5	М	TOTAL
TOTAL TASK STEPS EVALUATED							
TOTAL TASK STEPS "GO"							
TRAINING STATUS "GO"/"NO-GO"							

[&]quot;*" indicates a leader task step.

Task Number	Task Title	References
551-88N-0002(SL2)	Prepare for Unit Movement	STP 21-24-SMCT
551-88N-0004(SL3)	Coordinate Unit Movement	STP 21-24-SMCT
850-001-2000(SL2)	Employ Accident Prevention Measures and	STP 21-24-SMCT
	Risk Mgt Process	

SUPPORTING COLLECTIVE TASKS: NONE

OPFOR TASKS AND STANDARDS

TASK: Conduct Air Attacks (34-OPFOR-1006)

CONDITION: OPFOR elements in the rear area have forwarded the coordinates of enemy facilities/elements. OPFOR aircraft have been dispatched to attack enemy installations or convoys.

STANDARD: Support sites, command and control facilities, and/or convoys were located. Attack runs on designated targets were conducted. Enemy equipment, supplies, and vehicles were destroyed and enemy personnel were killed.

TASK: Conduct Aerial Reconnaissance (34-OPFOR-1007)

CONDITION: OPFOR HQ requires intelligence on the location and identification of enemy elements. Aircraft is dispatched to take photographs and conduct a visual inspection of enemy area.

COMPANY

TASK: Perform Redeployment Training Activities (63-2-8015.34-0001)

(<u>FM 100-17</u>) (HANDBOOK REF 97-1)

ITERATION: 1 2 3 4 5 M (Circle)

COMMANDER/LEADER ASSESSMENT: T P U (Circle)

CONDITIONS: The unit is preparing for redeployment to home station. Sufficient time exists for the unit to conduct redeployment training. Training support is available to train unit personnel in customs, US Department of Agriculture, and other redeployment requirements. Training is conducted in the tactical assembly area/redeployment assembly area. The redeployment movement plan, higher headquarters redeployment operations order, and training records are available. The unit has a movement officer and alternate. The unit is redeploying as part of a higher headquarters redeployment. Redeployment training activities are performed day or night under all environmental conditions. Some iterations of this task should be performed in MOPP4.

TASK STANDARDS: Redeployment training was accomplished in accordance with the training schedule and commander's guidance.

TASK STEPS AND PERFORMANCE MEASURES	GO	NO-GO
 * 1. Commander directs redeployment training activities. a. Identifies redeployment training requirements by reviewing the redeployment movement plan and higher headquarters redeployment operations order in coordination with the higher headquarters staff personnel. b. Directs training officer to develop a unit training schedule to correct training deficiencies. c. Designates personnel to receive redeployment training. d. Briefs higher headquarters commander on status of redeployment training. e. Completes verification statement and checklists indicating the status of the unit. 		
 * 2. Training officer/noncommissioned officer supervises redeployment training activities. a. Develops training schedule based on redeployment operations order, specialized training requirements identified by higher headquarters, and commander's guidance. b. Coordinates with S2/S3 for training support. c. Provides training schedule to S2/S3 and unit leaders. d. Provides stress control and family support reorientation briefings and higher headquarters directives. e. Ensures appropriate training is provided to personnel. f. Briefs commander on status of redeployment training. 		
* 3. Perform redeployment training activities. a. Coordinate with unit movement officer for required training support. b. Conduct training in accordance with training schedule. c. Annotate training results on individual and team training records.		

TASK PERFORMANCE / EVALUATION SUMMARY BLOCK							
ITERATION	1	2	3	4	5	M	TOTAL
TOTAL TASK STEPS EVALUATED							
TOTAL TASK STEPS "GO"							
TRAINING STATUS "GO"/"NO-GO"							

[&]quot;*" indicates a leader task step.

Task Number	Task Title	References
805C-PAD-1245(SL4	Support Unit And Family Readiness Through	STP 21-24-SMCT
	The Army Family Team Building (AFTB)	
	Program	
805C-PAD-2461(SL2	Maintain Accountability of Personnel (Status	STP 21-24-SMCT
	Report)	

SUPPORTING COLLECTIVE TASKS: NONE

OPFOR TASKS AND STANDARDS

TASK: Conduct Aerial Reconnaissance (34-OPFOR-1007)

CONDITION: OPFOR HQ requires intelligence on the location and identification of enemy elements. Aircraft is dispatched to take photographs and conduct a visual inspection of enemy area.

ELEMENTS: COMPANY

COMPANY HEADQUARTERS

TASK: Perform Redeployment Maintenance Activities (63-2-8017.34-0001)

(<u>FM 100-17</u>) (HANDBOOK REF 97-1)

ITERATION: 1 2 3 4 5 M (Circle)

COMMANDER/LEADER ASSESSMENT: T P U (Circle)

CONDITIONS: The unit is preparing for redeployment to home station. A motor officer has been designated by the commander. Required tools, equipment, and personnel are available. Maintenance support teams are available in the tactical assembly area and redeployment assembly area. The maintenance standing operating procedures is available. The unit is redeploying as part of a higher headquarters redeployment. Redeployment maintenance is performed day or night under all environmental conditions. Some iterations of this task should be performed in MOPP4.

TASK STANDARDS: Redeployment maintenance was accomplished in accordance with the maintenance standing operating procedures and commander's guidance.

TASK STEPS AND PERFORMANCE MEASURES	GO	NO-GO
 * 1. Commander directs redeployment maintenance activities. a. Identifies redeployment maintenance requirements. b. Monitors maintenance activities for compliance with the maintenance standing operating procedures and commander's guidance. c. Approves the use of controlled exchange when required repair parts are not available. d. Checks material condition status report for accuracy and completeness. e. Forwards material condition status report to the S4. f. Coordinates with S4 for maintenance support. g. Prioritizes repair of vehicles and equipment. h. Enforces safety procedures. i. Enforces environmental stewardship procedures. 		
 * 2. Motor officer and/or motor sergeant supervises redeployment maintenance activities. a. Identifies unit operational readiness levels by reviewing vehicle and equipment status reports, preventive maintenance checks and services, and redeployment maintenance checks. b. Prepares material condition status report in accordance with AR 220-1 and AR 700-138. c. Submits current material condition status report to commander. d. Submits request for Maintenance Support Teams (MSTs) to commander. e. Submits request for controlled exchanges to commander for approval. f. Designates unit maintenance personnel to assist MSTs. g. Directs calibration of tools. h. Verifies prescribed load list inventory by conducting spot checks. i. Verifies completion of repairs by reviewing maintenance records. j. Coordinates with S4 to identify status of vehicles and equipment in support maintenance. k. Coordinates with S4 for disposition instructions for nonrepairable vehicles. l. Briefs the commander on maintenance status of vehicles and equipment. m. Issues and/or reissues military drivers and equipment licenses to unit personnel. 		

TASK STEPS AND PERFORMANCE MEASURES	GO	NO-GO
n. Enforces safety procedures.		
 Enforces environmental stewardship procedures. 		
Headquarters performs organizational maintenance activities. a. Calibrates tools.		
b. Inspects equipment in accordance with technical manuals.		
c. Records all deficiencies on equipment inspection worksheets.		
d. Corrects unit-level maintenance deficiencies.		
 Forwards requests for direct support maintenance to the supporting maintenance facility. 		
f. Requests required repair.		
g. Repairs equipment.		
 Requests approval for controlled exchange through motor officer or sergeant when required repair parts are not available. 		
i. Performs controlled exchange.		
j. Performs final inspection to ensure quality control of repairs.k. Conducts inventory of prescribed load list to confirm shortages.		
I. Submits request for prescribed load list replenishment to motor sergeant.		
m. Performs technical inspections of replacement equipment.		
n. Releases equipment to appropriate platoon or section.		
o. Employs safety procedures.		
p. Employs environmental stewardship procedures.		
4. Headquarters conducts transactions with MST.		
 a. Identifies vehicles and equipment that require MST support. 		
b. Prepares required documentation for submission to MST.		
c. Delivers vehicles and equipment to MST.		
d. Picks up equipment from MST upon notification repairs are completed.e. Notifies owning element to pick up vehicles and equipment.		
* 5. Supervise redeployment operator maintenance activities.		
 a. Monitor performance of preventive maintenance checks and services and 		
redeployment maintenance.		
b. Inspect vehicles, weapons, and equipment to ensure compliance with		
appropriate technical manuals and commander's guidance.		
c. Provide input for material condition status report to motor officer.d. Enforce safety procedures.		
e. Enforce environmental stewardship procedures.		

TASK PERFORMANCE / EVALUATION SUMMARY BLOCK							
ITERATION	1	2	3	4	5	M	TOTAL
TOTAL TASK STEPS EVALUATED							
TOTAL TASK STEPS "GO"							
TRAINING STATUS "GO"/"NO-GO"							

[&]quot;*" indicates a leader task step.

Task NumberTask TitleReferences091-CLT-3009(SL4)Supervise Maintenance OperationsSTP 21-24-SMCT091-CLT-4029(SL2)Supervise Preventive Maintenance Checks
and Services (PMCS)STP 21-24-SMCT

Task NumberTask TitleReferences850-001-2000(SL2)Employ Accident Prevention Measures andSTP 21-24-SMCT

Risk Mgt Process

SUPPORTING COLLECTIVE TASKS: NONE

OPFOR TASKS AND STANDARDS

TASK: Conduct Aerial Reconnaissance (34-OPFOR-1007)

CONDITION: OPFOR HQ requires intelligence on the location and identification of enemy elements. Aircraft is dispatched to take photographs and conduct a visual inspection of enemy area.

COMPANY

TASK: Perform Sea Port of Embarkation Activities for Redeployment (63-2-8019.34-0001)

(<u>FM 100-17</u>) (FM 55-1) (FM 55-10)

(FM 55-50) (HANDBOOK REF 97-1)

ITERATION: 1 2 3 4 5 M (Circle)

COMMANDER/LEADER ASSESSMENT: T P U (Circle)

CONDITIONS: The unit's wheeled-vehicle convoy crosses the release point in the Seaport of Embarkation (SPOE) marshalling area. The commander has designated a unit SPOE team. Commercial support is not available. The commander or SPOE team has notified higher headquarters and port support activity officials of the unit's arrival. Port support activity officials have requested unit vehicle operators' assistance in offloading unit vehicles deployed to the SPOE by rail. Transportation, maintenance, logistics, and equipment cleaning support is available. A SPOE sterile area has been designated. The redeployment movement plan/operations order are available. The unit is redeploying as part of a higher headquarters deployment and has a unit movement officer. A theater support command is in place and has assumed overall responsibility for all logistics in the theater, to include port operations. SPOE activities are performed day or night under all environmental conditions. Some iterations of this task should be performed in MOPP4.

TASK STANDARDS: Seaport of embarkation activities were performed in accordance with the redeployment movement plan and higher headquarters staff and port support activity officials' instructions.

TASK STEPS AND PERFORMANCE MEASURES	GO	NO-GO
 * 1. Commander or Seaport of Embarkation team directs SPOE activities. a. Directs team to perform after-operations preventive maintenance checks and services on vehicles. b. Identifies transportation requirements for return to unit area. c. Coordinates with theater support command for transportation, maintenance and logistics support. 	€,	
 d. Coordinates with Port Support Activity (PSA) officials to verify SPOE movement schedules, procedures, safety guidelines, and requirements. e. Briefs team leaders on SPOE movement schedules, procedures, and requirements. 		
 f. Directs team to offload and inspect equipment arriving by rail. g. Coordinates with PSA to identify number of supercargoes authorized and the point of contact for supercargoes. 		
 h. Inspects supercargoes to ensure they are prepared for redeployment by sea movement, to include proper orders and equipment. i. Briefs supercargoes on boarding schedule and responsibilities. j. Conducts acceptance inspection of vehicles, equipment, and cargo. 		
k. Directs team to correct deficiencies noted during PSA acceptance inspection.l. Transfers custody of vehicles, equipment, and cargo to SPOE officials.m. Briefs the higher headquarters commander on status of SPOE activities.		
 Supercargoes perform SPOE activities. Report to port commander's representative. Perform SPOE activities. 		

TASK STEPS AND PERFORMANCE MEASURES	GO	NO-GO
 c. Coordinate with vessel point of contact for instructions on responsibilities and accommodations. d. Report to the customs inspector. e. Load baggage. f. Board ship. 		
 * 3. Unit movement officer coordinates SPOE activities. a. Coordinates with PSA officials to verify loading sequence of vehicles and equipment (ship stow plan). b. Monitors PSA acceptance inspection of vehicles and cargo to identify deficiencies. c. Coordinates with maintenance support for disposition of excess fuel, petroleum, oil, lubricant products, and maintenance support. d. Coordinates with PSA officials for vehicle cleaning support and location of SPOE sterile area. e. Inspects shipping documents and labels, markings, customs labels, and decontamination tags on vehicles and equipment for compliance with theater army movement control activity/movement control team, customs, and US Department of Agriculture officials' instructions. f. Coordinates with theater army movement control activity/movement control team, US Department of Agriculture and/or customs officials to correct deficiencies in shipping documents and labels, customs labels, and decontamination tags. g. Briefs commander on status of SPOE activities. 		
 * 4. Unit movement officer coordinates rail offloading. a. Coordinates with PSA officials for rail offloading schedule and requirements. b. Designates personnel to assist in rail offloading activities. c. Briefs personnel designated to assist in rail offloading activities on schedule and requirements. d. Supervises rail offloading activities. e. Assumes custody of equipment deployed by rail by signing appropriate shipping documents. f. Notifies SPOE team leaders, equipment deployed by rail has arrived in the marshalling area. g. Briefs commander and/or SPOE team OIC on status of rail offloading activities. 		
 5. SPOE team performs rail offloading operations. a. Reports to the railhead in accordance with unit movement officer's instructions. b. Offloads equipment from railcars in accordance with PSA officials' instructions. c. Moves equipment to SPOE marshalling area in accordance with PSA officials' instructions. d. Employs safety procedures. 		
 6. SPOE team performs SPOE marshalling area maintenance. a. Performs after-operations preventive maintenance checks and services in accordance with the redeployment movement plan and appropriate technical manuals. b. Notifies supervisor of maintenance problems beyond operator's capability. c. Checks vehicles, cargo, and personal gear for completeness, damage, proper markings and compliance with loading plans. d. Conducts final preparation of vehicles and equipment in accordance with the redeployment movement plan. 		

TASK STEPS AND PERFORMANCE MEASURES	GO	NO-GO
 e. Adjusts vehicle fuel levels in accordance with port call message and PSA officials and unit movement officer's instructions. f. Turns in excess fuel and petroleum, oil, and lubricant products in accordance with unit movement officer's instructions. g. Verifies placement of placards, labels, and certification documents on hazardous material in accordance with PSA officials and unit movement officer's instructions. h. Corrects deficiencies on vehicles, cargo, and personal gear in accordance with SPOE team leaders' instructions. i. Moves to SPOE vehicle and equipment cleaning site. j. Employs safety procedures. k. Employs environmental stewardship procedures. 7. SPOE team performs US Department of Agriculture cleaning activities. a. Performs vehicle cleaning in accordance with instructions from cleaning site personnel. 		
 b. Corrects US Department of Agriculture inspection deficiencies in accordance with US Department of Agriculture officials' instructions. c. Moves vehicles and equipment to designated sterile area in accordance with unit leaders' instructions. 		
 * 8. SPOE team leaders supervise final preparation of vehicles, equipment, cargo, and personal gear for redeployment by sealift. a. Inspect military shipping labels, markings, customs labels, and decontamination tags on vehicles and equipment for compliance with redeployment standing operating procedures, port call message, and unit movement officer's instructions. b. Monitor customs inspection to ensure deficiencies are corrected. c. Inspect vehicles and cargo to ensure deficiencies noted during acceptance inspection have been corrected. d. Coordinate maintenance assistance with commander and/or SPOE team OIC. e. Enforce safety procedures. f. Enforce environmental stewardship procedures. 		
 9. SPOE team performs final preparation of vehicles, equipment, cargo and personal gear for redeployment. a. Moves vehicles and equipment to SPOE staging area. b. Stages vehicles for loading. c. Corrects deficiencies in shipping documents, markings, customs labels, and decontamination tags on vehicles and equipment. d. Corrects deficiencies noted during customs inspection. e. Drives vehicles to call forward area. f. Employs safety procedures. g. Employs environmental stewardship procedures. 		
 *10. Unit movement officer updates transportation documentation. a. Verifies deployment equipment list by conducting physical inspection of equipment. b. Updates deployment equipment list. c. Verifies the presence of supercargoes by conducting roll call. d. Updates supercargo manifest. e. Provides changes to deployment equipment list and supercargo manifest to PSA officials. 11. SPOE team returns to unit area. 		

TASK STEPS AND PERFORMANCE MEASURES	GO	NO-GO
a. Assembles personnel for return to unit area in accordance with commander		
or SPOE team OIC's instructions.		
b. Reports to transportation loading area.		
c. Loads baggage on vehicles.		
d. Boards transportation to return to unit.		

TASK PERFORMANCE / EVALUATION SUMMARY BLOCK							
ITERATION	1	2	3	4	5	M	TOTAL
TOTAL TASK STEPS EVALUATED							
TOTAL TASK STEPS "GO"							
TRAINING STATUS "GO"/"NO-GO"							

[&]quot;*" indicates a leader task step.

Task Number	Task Title	References
091-CLT-3009(SL4)	Supervise Maintenance Operations	STP 21-24-SMCT
091-CLT-4029(SL2)	Supervise Preventive Maintenance Checks and Services (PMCS)	STP 21-24-SMCT
101-92Y-0004(SL2)	Enforce Property Accountability Policies	STP 21-24-SMCT
101-92Y-0005(SL2)	Enforce Compliance with Property Accountability Policies	STP 21-24-SMCT
101-92Y-0006(SL2)	Inspect equipment for accountability, cleanliness, and serviceability	STP 21-24-SMCT
850-001-2000(SL2)	Employ Accident Prevention Measures and Risk Mgt Process	STP 21-24-SMCT
850-001-3001(SL3)	Control Mission Safety Hazard	STP 21-24-SMCT
850-001-4001(SL4)	Integrate Risk Mgt Into Platoon	STP 21-24-SMCT

SUPPORTING COLLECTIVE TASKS: NONE

OPFOR TASKS AND STANDARDS

TASK: Conduct Air Attacks (34-OPFOR-1006)

CONDITION: OPFOR elements in the rear area have forwarded the coordinates of enemy facilities/elements. OPFOR aircraft have been dispatched to attack enemy installations or convoys.

STANDARD: Support sites, command and control facilities, and/or convoys were located. Attack runs on designated targets were conducted. Enemy equipment, supplies, and vehicles were destroyed and enemy personnel were killed.

TASK: Conduct Aerial Reconnaissance (34-OPFOR-1007)

CONDITION: OPFOR HQ requires intelligence on the location and identification of enemy elements. Aircraft is dispatched to take photographs and conduct a visual inspection of enemy area.

STANDARD: Located and photographed enemy positions in assigned sectors, to include: support and storage bases and command and control facilities. Visual checks were conducted when possible. The enemy was not engaged. Priority Intelligence Requests and other Information Requirements were reported to OPFOR HQ.

TASK: Conduct Raid (34-OPFOR-1009)

CONDITION: OPFOR element has occupied an objective rally point and has orders to conduct a raid on a rear area base.

STANDARD: Enemy forces were surprised. Assaulted enemy support base and accomplished assigned tasks. Specified equipment and supplies were destroyed. Decisive engagement was avoided. All personnel were withdrawn from the area within the prescribed time. The collected intelligence data satisfied the Priority Intelligence Requirements.

COMPANY

TASK: Perform Aerial Port of Debarkation Activities for Redeployment (63-2-8021.34-0001)

(FM 55-1) (FM 55-60)

(FM 55-9) (HANDBOOK REF 97-1)

ITERATION: 1 2 3 4 5 (Circle)

COMMANDER/LEADER ASSESSMENT: T P U (Circle)

CONDITIONS: Aircraft carrying main body lands at the APOD. The higher HQ has an advance party at the APOD to assist in coordinating APOD activities. Representatives from the higher HQ advance party, supporting installation and AACG meet the aircraft. AACG officials request that unit personnel assist in offloading the aircraft. The AACG has designated a holding area and an MA for the unit to complete APOD activities. Transportation is available to move the unit to the MA and home station. The Redeployment Movement Plan is available. APOD activities are performed day or night under all environmental conditions. This task should not be trained in MOPP4.

TASK STANDARDS: APOD activities are performed IAW the Redeployment Movement Plan and AACG officials and commander's instructions.

NOTE: RC-specific tasks and performance measures are annotated "RC".

TASK STEPS AND PERFORMANCE MEASURES	GO	NO-GO
 * 1. Commander coordinates arrival of personnel. a. Coordinates with higher HQ advance party and AACG officials upon arrival for USDA and customs inspections, location of holding and marshalling areas, maintenance support, movement support, security and other special APOD requirements. b. Assembles unit in holding area. c. Coordinates with S2/S3 to verify arrangements for movement to home station or demobilization station (RC). d. Coordinates with S2/S3 Section to verify demobilization station reporting procedures and POC (RC). e. Briefs unit leaders on APOD requirements and movement arrangements. f. Briefs higher HQ advance party OIC on APOD activities, as required. 		
 * 2. UMO coordinates APOD activities. a. Coordinates with AACG for offloading and movement schedules. b. Briefs unit leaders on offloading and movement schedules. c. Provides AACG, supporting installation officials and higher HQ staff personnel representative a copy of DEL. d. Coordinates with S2/S3 representatives for convoy routes, maps and timetable for road move to home station or designated demobilization station (RC). e. Coordinates with S4 representatives for fuel and supplies for road move to home station or demobilization station (RC). f. Briefs commander on APOD activities. 		
 * 3. Unit leaders supervise APOD activities. a. Inspects personnel and weapons for accountability as they exit aircraft. b. Briefs personnel on APOD requirements based on commander's instructions. 		

TASK STEPS AND PERFORMANCE MEASURES	GO	NO-GO
 c. Monitors USDA and customs inspections to ensure personnel comply with USDA and customs officials' instructions. d. Designates personnel to assist in offloading aircraft, as required. e. Inspects personnel and personal gear at the holding area and MA to ensure all personnel have arrived with required personal gear. f. Briefs commander on APOD activities. 		
 4. Unit performs APOD activities. a. Disembarks aircraft IAW loadmaster's instructions. b. Assembles in APOD holding area, as directed. c. Performs offloading activities IAW AACG officials and loadmaster's instructions. d. Moves to APOD MA IAW commander's instructions. e. Inspects vehicles and equipment to ensure all equipment is offloaded and serviceable. f. Notifies unit leaders of vehicle and/or equipment deficiencies that can not be corrected. g. Reconfigures vehicles and cargo for road movement, if necessary. h. Prepares convoy for movement to home station or demobilization station, if necessary. NOTE: See task steps two through five of Task 63-2-8008 for detailed convoy preparation procedures. i. Loads baggage on transportation for movement to home station or demobilization station (RC), as directed. j. Boards transportation for movement to home station or demobilization station (RC), as directed. k. Employs safety procedures. 		

TASK PERFORMANCE / EVALUATION SUMMARY BLOCK						
ITERATION	1	2	3	4	5	TOTAL
TOTAL TASK STEPS EVALUATED						
TOTAL TASK STEPS "GO"						
TRAINING STATUS "GO"/"NO-GO"						

[&]quot;*" indicates a leader task step.

Task Number	Task Title	References
101-92Y-0006(SL2)	Inspect equipment for accountability, cleanliness, and serviceability	STP 21-24-SMCT
551-88N-0002(SL2)	Prepare for Unit Movement	STP 21-24-SMCT
551-88N-0004(SL3)	Coordinate Unit Movement	STP 21-24-SMCT
850-001-2000(SL2)	Employ Accident Prevention Measures and Risk Mgt Process	STP 21-24-SMCT
850-001-3001(SL3)	Control Mission Safety Hazard	STP 21-24-SMCT
850-001-4001(SL4)	Integrate Risk Mgt Into Platoon	STP 21-24-SMCT

SUPPORTING COLLECTIVE TASKS: NONE

OPFOR TASKS AND STANDARDS

TASK: Conduct Air Attacks (34-OPFOR-1006)

CONDITION: OPFOR elements in the rear area have forwarded the coordinates of enemy facilities/elements. OPFOR aircraft have been dispatched to attack enemy installations or convoys.

STANDARD: Support sites, command and control facilities, and/or convoys were located. Attack runs on designated targets were conducted. Enemy equipment, supplies, and vehicles were destroyed and enemy personnel were killed.

TASK: Conduct Aerial Reconnaissance (34-OPFOR-1007)

CONDITION: OPFOR HQ requires intelligence on the location and identification of enemy elements. Aircraft is dispatched to take photographs and conduct a visual inspection of enemy area.

COMPANY

TASK: Perform Sea Port of Debarkation Activities for Redeployment (63-2-8023.34-0001)

(<u>FM 100-17</u>) (FM 55-1) (FM 55-10)

(FM 55-50) (HANDBOOK REF 97-1)

ITERATION: 1 2 3 4 5 M (Circle)

COMMANDER/LEADER ASSESSMENT: T P U (Circle)

CONDITIONS: Unit equipment and supercargoes have arrived at the Seaport of Debarkation (SPOD). The commander has designated an OIC/NCOIC to accompany the unit equipment reception team to the SPOD holding area. The equipment reception team has been trained and briefed on duties and responsibilities. The redeployment movement plan is available. Higher headquarters staff element is located in the SPOD to assist in coordinating SPOD activities. Transportation support is available. The port support authority has coordinated for ship offloading and designated an area for equipment to be inventoried and inspected as it is offloaded. Rail and road marshalling areas have been designated to prepare vehicles and equipment for movement. Sufficient railcars and vehicles are available to move the unit equipment and designated personnel to home station. SPOD activities are performed day or night under all environmental conditions.

NOTE: If SPOD is a military seaport, the commander may designate a rail loading team chief and rail loading team to perform rail loading activities. Some iterations of this task should be performed in MOPP4.

TASK STANDARDS: Seaport of debarkation activities were performed in accordance with the redeployment movement plan and port support activity officials and commander's guidance.

TASK STEPS AND PERFORMANCE MEASURES	GO	NO-GO
 * 1. Equipment reception team OIC/NCOIC directs Seaport of Debarkation (SPOD) activities. a. Coordinates with higher headquarters staff element and port support activity officials upon arrival for US Department of Agriculture and customs inspections, location of holding and marshalling areas, maintenance support, movement, security, and other special SPOD requirements. b. Coordinates with higher headquarters S4 and/or port support activity officials for support for unit personnel while at the SPOD. 		
c. Assembles equipment reception team in holding area.		
 d. Conducts acceptance inspection with port support activity officials. e. Notifies higher headquarters staff element OIC and S4 representative of missing or damaged equipment. 		
f. Assumes custody of equipment and cargo in accordance with higher headquarters staff personnel representatives and port support activity officials' instructions.		
 g. Coordinates with S2/S3 to verify arrangements for movement to home station. 		
h. Verifies arrival, morale, and welfare of supercargoes.		
 i. Reestablishes accountability and responsibility for supercargoes. j. Directs equipment reception team to proceed to convoy marshalling area, in accordance with S2/S3's instructions. 		
k. Monitors preparation of equipment for road convoy or rail movement to ensure compliance with tactical standing operating procedures.l. Briefs equipment reception team leaders on SPOD requirements.		

TASK STEPS AND PERFORMANCE MEASURES	GO	NO-GO
m. Briefs unit commander and higher headquarters staff element OIC on		
SPOD activities.		
* 2. Unit movement officer supervises unit activities at SPOD. a. Coordinates with S4 representative to identify offloading schedules, location		
of holding and marshalling areas, and other SPOD information.		
 Briefs personnel on offloading schedules, location of marshalling areas, and US Department of Agriculture, customs, and other special SPOD requirements. 		
c. Coordinates with S4 representative and/or port support activity officials to identify loading plans, schedules, and sites for rail movement.		
d. Provides rail loading plans to rail loading team chief.		
Monitors rail loading procedures to ensure compliance with port support activity officials' instructions.		
 f. Monitors preparation of equipment for road convoy to ensure compliance with movement plan. 		
 g. Coordinates with S2/S3 representatives for convoy routes, maps, and timetable for road move. 		
h. Coordinates with S4 representatives for fuel and supplies for road move.i. Briefs equipment reception team on convoy requirements.		
j. Briefs commander on SPOD activities.		
Supercargoes perform SPOD activities. a. Disembark ship.		
b. Report to customs inspection site.		
 c. Report to equipment reception team OIC upon completion of customs inspection. 		
Equipment reception team performs equipment reception activities. a. Offloads vehicles and equipment in accordance with port support activity		
officials' instructions.		
b. Inspects equipment to ensure all equipment is offloaded and operational.		
c. Notifies unit movement officer of deficiencies that can not be corrected.d. Moves vehicles to US Department of Agriculture and customs inspection		
site(s) in accordance with unit movement officer's instructions.		
Moves vehicles to rail loading site. F. Performs rail loading activities.		
NOTE: See task steps 10 and 11 of task 63-2-8018 for detailed rail loading		
procedures.		
g. Moves vehicles and cargo to SPOD rail or convoy marshalling area.h. Reconfigures vehicles and cargo for road movement.		
i. Fuels vehicles for convoy.		
j. Prepares convoy for movement. NOTE: See task steps two through five of task 63-2-8007 for detailed convoy		
preparation procedures.		
k. Notifies commander when equipment reception team is prepared to move.		

TASK PERFORMANCE / EVALUATION SUMMARY BLOCK							
ITERATION	1	2	3	4	5	M	TOTAL
TOTAL TASK STEPS EVALUATED							
TOTAL TASK STEPS "GO"							
TRAINING STATUS "GO"/"NO-GO"							

[&]quot;*" indicates a leader task step.

Task Number	Task Title	References
101-92Y-0006(SL2)	Inspect equipment for accountability, cleanliness, and serviceability	STP 21-24-SMCT
551-88N-0002(SL2)	Prepare for Unit Movement	STP 21-24-SMCT
551-88N-0004(SL3)	Coordinate Unit Movement	STP 21-24-SMCT
850-001-2000(SL2)	Employ Accident Prevention Measures and Risk Mgt Process	STP 21-24-SMCT
850-001-3001(SL3)	Control Mission Safety Hazard	STP 21-24-SMCT
850-001-4001(SL4)	Integrate Risk Mgt Into Platoon	STP 21-24-SMCT

SUPPORTING COLLECTIVE TASKS: NONE

OPFOR TASKS AND STANDARDS

TASK: Conduct Air Attacks (34-OPFOR-1006)

CONDITION: OPFOR elements in the rear area have forwarded the coordinates of enemy facilities/elements. OPFOR aircraft have been dispatched to attack enemy installations or convoys.

STANDARD: Support sites, command and control facilities, and/or convoys were located. Attack runs on designated targets were conducted. Enemy equipment, supplies, and vehicles were destroyed and enemy personnel were killed.

TASK: Conduct Aerial Reconnaissance (34-OPFOR-1007)

CONDITION: OPFOR HQ requires intelligence on the location and identification of enemy elements. Aircraft is dispatched to take photographs and conduct a visual inspection of enemy area.

COMPANY

TASK: Perform Demobilization Station Activities (63-2-8024.34-0001)

(FM 100-17)

ITERATION:12345(Circle)COMMANDER/LEADER ASSESSMENT:TPU(Circle)

CONDITIONS: The unit has redeployed to CONUS via airlift and arrived at the designated demobilization station via prearranged transportation. Aerial port of debarkation activities (63-2-8021) have been completed. The higher headquarters has an advance party at the demobilization station to assist in coordinating demobilization activities. Transportation support is available. The redeployment movement plan and port call message are available. The unit has a trained officer and/or NCO appointed as unit movement officer and alternate unit movement officer. The unit is deploying as part of a higher headquarters redeployment. Demobilization station activities are performed day or night. This task should not be trained in MOPP4.

TASK STANDARDS: Demobilization station activities were performed in accordance with the redeployment movement plan and higher headquarters guidance.

TASK STEPS AND PERFORMANCE MEASURES	GO	NO-GO
 * 1. Commander directs demobilization station activities. a. Verifies accountability of personnel, weapons, and equipment. b. Notifies higher headquarters' advance party representative the unit has arrived at the demobilization station. c. Directs unit headquarters to coordinate with demobilization station operations section to verify support for unit personnel, processing schedules, procedures, and requirements. d. Briefs unit on demobilization station duties and responsibilities. e. Directs convoy preparation activities. f. Verifies unit personnel have been fully briefed on entitlements. g. Verifies unit has completed arrangements for holdover personnel. h. Coordinates with higher headquarters staff elements and rear detachment, if applicable, on status of welcome home activities at home station. i. Verifies unit convoy is prepared to cross start point. j. Briefs the higher headquarters commander or designated representative on status of demobilization station activities. 		
 * 2. Unit movement officer supervises demobilization station movement activities. a. Prepares and/or updates movement plans for all modes of transportation. b. Coordinates with S4 and/or arrival airfield control group officials for transportation, maintenance, logistics, and other support. c. Coordinates with S2/S3 representative, air terminal movement control team, or arrival airfield control group to verify movement schedules, procedures, and requirements. d. Supervises off-loading and staging of unit vehicles in accordance with arrival airfield control group guidance. e. Coordinates with S2/S3 representative for convoy clearance. f. Supervises preparation of convey for movement to home station, if necessary. g. Enforces safety procedures. 		

TASK STEPS AND PERFORMANCE MEASURES	GO	NO-GO
NOTE: See task steps two through five of task 63-2-8008 for detailed convoy preparation procedures.		
 3. Headquarters supervises demobilization station activities. a. Establishes accountability of personnel, weapons and equipment. b. Verifies life support and logistical support for unit personnel with demobilization station staff elements. c. Directs unit to secure weapons in designated arms room. d. Directs unit to report to designated location for reverse soldier readiness processing briefing. e. Monitors reverse soldier readiness processing for unit personnel to resolve problems if they occur. f. Verifies unit personnel have completed all reverse soldier readiness processing stations. g. Verifies transportation arrangements for all unit personnel. 		
 4. Perform demobilization station activities. a. Assemble in designated location for reverse soldier readiness processing briefings. b. Perform reverse soldier readiness processing activities. c. Prepare for departure via convoy and/or government transportation to home station. d. Prepare convoy for movement to home station, if necessary. NOTE: See task steps two through five of task 63-2-8008 for detailed convoy preparation. e. Load baggage on transportation for movement to home station. f. Board transportation for movement to home station. g. Employ safety procedures. 		

TASK PERFORMANCE / EVALUATION SUMMARY BLOCK						
ITERATION	1	2	3	4	5	TOTAL
TOTAL TASK STEPS EVALUATED						
TOTAL TASK STEPS "GO"						
TRAINING STATUS "GO"/"NO-GO"						

[&]quot;*" indicates a leader task step.

Task Number	Task Title	References
101-92Y-0004(SL2)	Enforce Property Accountability Policies	STP 21-24-SMCT
101-92Y-0006(SL2)	Inspect equipment for accountability, cleanliness, and serviceability	STP 21-24-SMCT
551-88N-0002(SL2)	Prepare for Unit Movement	STP 21-24-SMCT
551-88N-0003(SL4)	Plan Unit Move	STP 21-24-SMCT
551-88N-0004(SL3)	Coordinate Unit Movement	STP 21-24-SMCT
805C-PAD-2461(SL2	Maintain Accountability of Personnel (Status Report)	STP 21-24-SMCT

SUPPORTING COLLECTIVE TASKS: NONE

OPFOR TASKS AND STANDARDS

TASK: Conduct Air Attacks (34-OPFOR-1006)

CONDITION: OPFOR elements in the rear area have forwarded the coordinates of enemy facilities/elements. OPFOR aircraft have been dispatched to attack enemy installations or convoys.

STANDARD: Support sites, command and control facilities, and/or convoys were located. Attack runs on designated targets were conducted. Enemy equipment, supplies, and vehicles were destroyed and enemy personnel were killed.

COMPANY

TASK: Conduct Integration Activities (63-2-8025.34-0001)

(FM 100-17-3)

ITERATION: 1 2 3 4 5 M (Circle)

COMMANDER/LEADER ASSESSMENT: T P U (Circle)

CONDITIONS: Unit is in the process of deploying following receipt of an operations order. The unit has arrived at the port of debarkation, moved through the designated staging site and has closed in the theater assembly area. Prior to onward movement from the staging area, the unit verified that it met mission readiness criteria. The unit initiates command and control procedures with the gaining command. The unit security plan, unit access rosters, tactical standing operating procedures and current maps are available. The unit is deploying as part of a higher echelon deployment. Integration activities are performed day or night under all environmental conditions. Some iterations of this task should be performed in MOPP4.

TASK STANDARDS: Personnel and equipment were combat ready and integrated into the operational mission of the gaining tactical force commander.

TASK STEPS AND PERFORMANCE MEASURES	GO	NO-GO
* 1. Commander supervises integration activities.		
a. Directs communications link-up into gaining command net.		
b. Directs unit to occupy area designated by gaining command.		
c. Directs unit headquarters to integrate unit security plan into gaining		
command's operational force protection measures.		
d. Directs unit headquarters to integrate into the gaining command's combat		
service support system.		
e. Directs unit headquarters to submit reports in accordance with gaining		
command standing operating procedures/operations plans.		
general grand grand grand grand grand		
Headquarters completes integration actions.		
a. Enters tactical communications net.		
 Integrates unit into theater assembly area security plan. 		
c. Clarifies operational mission parameters with S2/S3.		
d. Submits required reports to gaining command.		
e. Conducts training as directed by gaining command.		
f. Coordinates support requirements with gaining command.		
g. Establishes direct support relationships with various support elements in the		
support structure to include supply, services, maintenance, and medical.		
h. Assumes missions as directed by gaining command.		

TASK PERFORMANCE / EVALUATION SUMMARY BLOCK							
ITERATION 1 2 3 4 5 M TOTAL						TOTAL	
TOTAL TASK STEPS EVALUATED							
TOTAL TASK STEPS "GO"							
TRAINING STATUS "GO"/"NO-GO"							

[&]quot;*" indicates a leader task step.

Task Number	Task Title	References
113-637-2001(SL1)	Communicate via a Tactical Radio	STP 21-1-SMCT
151-357-0002(SL4)	Coordinate Combat Service Support (CSS) Operations	STP 21-24-SMCT
159-200-2020(SL4)	Integrate threat capabilities into mission planning.	STP 21-24-SMCT
805C-PAD-2461(SL2	Maintain Accountability of Personnel (Status Report)	STP 21-24-SMCT

SUPPORTING COLLECTIVE TASKS: NONE

OPFOR TASKS AND STANDARDS: NONE

COMPANY

TASK: Conduct Staging Activities (63-2-8026.34-0001)

(FM 100-17-3) (HANDBOOK REF 97-1)

ITERATION: 1 2 3 4 5 M (Circle)

COMMANDER/LEADER ASSESSMENT: T P U (Circle)

CONDITIONS: The unit is in the process of deploying following receipt of an operations order. The unit has arrived in-theater at the aerial port of debarkation and has moved to the theater staging base to reunite with unit equipment. The unit's equipment reception team has just arrived at the theater staging base from the sea port of debarkation with the equipment. The unit movement plan, security plan, unit access roster, tactical standing operating procedures, and current maps are available. The unit has a trained officer/NCO appointed as unit movement officer and alternate unit movement officer. The unit is deploying as part of a higher echelon deployment. Staging activities are performed day or night under all environmental conditions. Some iterations of this task should be performed in MOPP4.

TASK STANDARDS: Personnel and equipment were mission capable, configured for the specific mission, and prepared for onward movement to the tactical assembly area.

NOTE: Since staging bases are not always available, units should be prepared to move directly to the tactical assembly area or into their area of operations from the port staging area. When this is necessary, the marshaling/staging functions are performed in a designated staging area in the vicinity of the port.

TASK STEPS AND PERFORMANCE MEASURES	GO	NO-GO
* 1. Commander supervises staging activities.		
a. Directs accountability be established for unit personnel and equipment		
b. Marshals unit personnel and equipment in preparation for onward		
movement.		
 Notifies command and control element of the theater staging base of unit arrival. 		
d. Files initial unit status report as directed.		
e. Conducts "Road-to-War" brief.		
f. Conducts threat brief for all soldiers.		
g. Conducts rules of engagement brief.		
h. Directs movement planning.		
 Notifies higher headquarters on status of unit. 		
 j. Receives daily situational briefings from unit leaders. 		
k. Notifies theater staging base when readiness is achieved.		
2. Headquarters performs staging activities.		
a. Establishes command post.		
 b. Verifies accountability of personnel and equipment. 		
c. Coordinates for life support.		
 d. Provides information concerning staging area activities based on standing operating procedures to element leaders. 		
e. Conducts risk assessment for onward movement.		
 f. Establishes communications with reception, staging, onward movement, and integration providers and higher-level commands. 		
g. Establishes training objectives to be completed in the staging area.		
h. Verifies routes of march and support arrangements.		

TASK STEPS AND PERFORMANCE MEASURES	GO	NO-GO
 i. Reports incremental buildup of combat power in accordance with theater staging base standing operating procedures. j. Conducts daily meetings with staging base operators. 		
* 3. Unit movement officer performs staging activities. a. Stages equipment in correct configuration for onward movement. b. Plans onward movement to the tactical assembly area. c. Coordinates with movement control team for onward movement. d. Prepares vehicles and equipment for movement. e. Verifies equipment is properly loaded on vehicles. f. Identifies convoy support centers. g. Prepares movement order. h. Briefs convoy personnel. i. Verifies start point time is established.		
 4. Conduct staging activities. a. Verify support needs are met for unit personnel. b. Perform maintenance activities to ensure all equipment is serviceable and operational, to include refueling and preventive maintenance checks and services. c. Upload equipment and supplies onto vehicles. d. Inventory all property. e. Identify all shortages. f. Sign hand receipts. g. Maintain personnel accountability. h. Draw basic loads of Class I, II, V and VIII. i. Initiate security measures as directed. j. Perform force protection operations. k. Conduct training. l. Conduct test driving, bore sighting, and range activities. 		

TASK PERFORMANCE / EVALUATION SUMMARY BLOCK							
ITERATION 1 2 3 4 5 M TOTA						TOTAL	
TOTAL TASK STEPS EVALUATED							
TOTAL TASK STEPS "GO"							
TRAINING STATUS "GO"/"NO-GO"							

[&]quot;*" indicates a leader task step.

Task NumberTask TitleReferences071-331-0815(SL1)Practice Noise, Light, and Litter DisciplineSTP 21-1-SMCT805C-PAD-2461(SL2)Maintain Accountability of Personnel (Status Report)STP 21-24-SMCT

SUPPORTING COLLECTIVE TASKS: NONE

OPFOR TASKS AND STANDARDS

TASK: Conduct Air Attacks (34-OPFOR-1006)

CONDITION: OPFOR elements in the rear area have forwarded the coordinates of enemy facilities/elements. OPFOR aircraft have been dispatched to attack enemy installations or convoys.

STANDARD: Support sites, command and control facilities, and/or convoys were located. Attack runs on designated targets were conducted. Enemy equipment, supplies, and vehicles were destroyed and enemy personnel were killed.

TASK: Conduct Aerial Reconnaissance (34-OPFOR-1007)

CONDITION: OPFOR HQ requires intelligence on the location and identification of enemy elements. Aircraft is dispatched to take photographs and conduct a visual inspection of enemy area.

STANDARD: Located and photographed enemy positions in assigned sectors, to include: support and storage bases and command and control facilities. Visual checks were conducted when possible. The enemy was not engaged. Priority Intelligence Requests and other Information Requirements were reported to OPFOR HQ.

COMPANY

TASK: Plan Unit Mobilization in a Peacetime Environment (63-2-8027.34-0001)

(FM 100-17) (FM 100-23) (HANDBOOK REF 97-1)

ITERATION: 1 2 3 4 5 (Circle)

COMMANDER/LEADER ASSESSMENT: T P U (Circle)

CONDITIONS: The unit is operating in a normal peacetime environment at a normal state of readiness. The unit has a wartime mission with a corresponding operations plan on file. Unit is conducting its operational mission and mission essential task list training. The unit mobilization plan, movement plan, recall plan, security plan, unit access rosters, and current maps are available. The unit is deploying as part of a higher echelon deployment. Training requirements identified during this task are performed in the task: Perform Predeployment Training Activities. Peacetime deployment planning activities are performed day or night under all environmental conditions, except nuclear, biological, and chemical.

NOTE: Mobilization plans are required only for reserve components units. Reserve component-specific task steps and performance measures are annotated "reserve component". This task should not be trained in MOPP4.

TASK STANDARDS: Mobilization plan (reserve component), movement plan, and readiness standing operating procedures were completed in accordance with governing regulations and higher headquarters directions.

TASK STEPS AND PERFORMANCE MEASURES	GO	NO-GO
* 1. Commander analyzes mission.		
a. Identifies tasks in the operations plan/concept plan.		
b. Identifies documented deployment policies and procedures from the		
readiness standing operating procedures. Mobilization plan (reserve		
component) and movement plan.		
 Updates unit mission essential task list to reflect current mission. 		
d. Verifies mission parameters and details with higher headquarters.		
e. Briefs unit leaders on deployment and mission requirements.		
* 2. Commander directs deployment planning.		
a. Directs mobilization officer to update mobilization plan (reserve component)		
based on current mission guidance.		
 b. Directs unit movement officer to update the unit movement plan based on current mission guidance. 		
 verifies unit movement officer and alternate unit movement officer are on orders and trained. 		
d. Direct unit leaders to update unit readiness standing operating procedures.		
e. Directs unit leaders to update unit battle book, to include the unit missions,		
organization, locations of mobilization station and ports, and extracts from		
the applicable plans.		
f. Coordinates mission parameters and details with higher headquarters.		
g. Identifies deployment training requirements.		
h. Validates mobilization plan (reserve component).		
* 3. Mobilization officer updates mobilization plan (reserve component).		
NOTE: Mobilization plan is updated annually or whenever a change occurs in unit mission or structure.		
a. Revalidates support agreements.		

TASK STEPS AND PERFORMANCE MEASURES	GO	NO-GO
b. Updates annexes. c. Validates unit retrieval plan.		
 * 4. Unit movement officer updates unit movement plan. NOTE: The unit movement plan is updated annually or whenever a change occurs in unit mission or structure. a. Identifies the administrative, logistics, and coordinating requirements for the 		
 b. Verifies load plans are current and entered into the automated unit equipment list. c. Updates deployment equipment list based on current mission. d. Updates air load plan based on current mission. e. Prepares movement binders with key data, to include checklists, the current copy of the automated unit equipment list, the deployment equipment list, and strip maps. f. Identifies hazardous and sensitive/classified cargo and handling procedures. g. Identifies blocking, bracing, packing, and crating team material requirements. h. Coordinates ground movement plan to designated ports with supporting installation transportation office and local authorities. i. Verifies personnel identified for deployment equipment teams, super cargoes, and advance parties are deployable. j. Coordinates tactical information and security requirements with the S2/S3 		
 * 5. Commander reviews unit readiness status. a. Validates requisitions for all equipment shortages. b. Directs unit supply to conduct an inventory of unit basic load items. c. Identifies unit training status for deployment mission, to include individual/crew served weapons; nuclear, biological, and chemical team; driver certification; special equipment; rail teams; air load/pallet build team; blocking, bracing, packing, and crating team; and hazardous material handlers. d. Directs unit headquarters to coordinate unit soldier readiness processing with S1 or supporting installation. e. Directs unit to maintain mobilization packet for each soldier in accordance with directives (reserve component). f. Directs personnel section to screen members not available for deployment. g. Resolves nondeployable personnel issues. h. Maintains unit liaison with mobilization station. i. Directs maintenance section to identify maintenance affecting readiness. j. Initiates action to resolve unit maintenance problems affecting readiness. k. Directs unit safety officer to prepare risk assessment of the deployment operation. 		
 * 6. Prepare for mobilization. a. Update section portions of the readiness standing operating procedures and tactical standing operating procedures. b. Update section portions of the unit battle book, to include the unit mission, organization, locations of mobilization station and ports and extracts from the applicable operations plans. c. Provide input to commander for update of unit mission essential task list. 7. Headquarters plans for deployment. a. Identifies rear detachment requirements. 		

	TASK STEPS AND PERFORMANCE MEASURES	GO	NO-GO
b.	Plans for property transfer, turnover, and control procedures.		
C.	Verifies family support group program has been established and key		
	personnel are available.		
	Prepares plan for storing personnel property and privately owned vehicles.		
e.	Coordinates accreditation of automated information systems (reserve component).		
f.	Identifies key personnel to be ordered to duty in advance of the unit (reserve component).		
g.	Coordinates with S1 for all unit personnel to go through soldier readiness processing.		
h.	Maintains a mobilization packet for each soldier in accordance with directives (reserve component).		
i.	Coordinates update of readiness standing operating procedures and tactical standing operating procedures by section.		
i.	Prepares communications plan.		
	Identifies force protection measures.		
	Prepares risk assessment of the deployment operation.		
8. Con	duct deployment training.		
	Conduct load out test as directed.		
b.	Train load teams, such as rail loading teams, packing and crating teams,		
	blocking and bracing teams, aerial/sea port load teams in specific team		
	operations.		
C.	Conduct mobilization status briefing for all unit personnel (reserve component).		
d.	Conduct test of alert notification plan.		
	Conduct hazardous material training as needed.		

TASK PERFORMANCE / EVALUATION SUMMARY BLOCK							
						TOTAL	
TOTAL TASK STEPS EVALUATED							
TOTAL TASK STEPS "GO"							
TRAINING STATUS "GO"/"NO-GO"							

[&]quot;*" indicates a leader task step.

Task Number	Task Title	References
551-88N-0002(SL2)	Prepare for Unit Movement	STP 21-24-SMCT
551-88N-0003(SL4)	Plan Unit Move	STP 21-24-SMCT
551-88N-0004(SL3)	Coordinate Unit Movement	STP 21-24-SMCT
850-001-2000(SL2)	Employ Accident Prevention Measures and	STP 21-24-SMCT
	Risk Mgt Process	
850-001-4001(SL4)	Integrate Risk Mgt Into Platoon	STP 21-24-SMCT

SUPPORTING COLLECTIVE TASKS: NONE

OPFOR TASKS AND STANDARDS: NONE

COMPANY

TASK: Plan Unit Deployment Activities Upon Receipt of a Warning Order (63-2-8028.34-0001)

(FM 100-17) (FM 55-10) (FM 55-312)

(FM 55-9) (HANDBOOK REF 97-1)

ITERATION: 1 2 3 4 5 (Circle)

COMMANDER/LEADER ASSESSMENT: T P U (Circle)

CONDITIONS: The unit is at a normal state of deployment readiness and receives a warning order to prepare for deployment. The charge of quarters or 1SG has notified the commander. This task occurs concurrently with the task perform deployment alert activities. The mobilization plan (reserve component), movement plan, recall plan, security plan, unit access rosters, and current maps are available. The unit has a trained officer and/or NCO appointed as unit movement officer and alternate unit movement officer. The unit is deploying as part of a higher echelon deployment. Deployment planning activities are performed day or night under all environment conditions, except nuclear, biological, and chemical.

NOTE: Mobilization plans are required only for reserve component units. Reserve component-specific task steps and performance measures are annotated "(reserve component)". This task should not be trained in MOPP4.

TASK STANDARDS: Mobilization plan (reserve component) and movement plan were completed in accordance with governing regulations and higher headquarters directions.

TASK STEPS AND PERFORMANCE MEASURE	ES GO	NO-GO
 * 1. Commander analyzes mission. a. Identifies tasks in the deployment warning order. b. Identifies documented relocation policies and procedur standing operating procedures, readiness standing operating procedures, readiness standing operating procedures, readiness standing operating procedures, readiness standing operating operating procedures. c. Issues warning notice to unit leaders. d. Coordinates mission parameters and details with higher. e. Briefs unit leaders on deployment and mission requirer 	erating procedures, t order. er headquarters.	
 * 2. Commander reviews unit readiness status. a. Identifies equipment shortages. b. Requests assistance from higher headquarters to recti shortages. c. Directs unit supply to conduct an inventory of on-hand d. Identifies unit training status for deployment mission, to individual/crew served weapons; nuclear, biological, ar driver certification; special equipment; rail teams; air lo blocking, bracing, packing, and crating team; automate system; hazardous material certified personnel; and ot systems operators. e. Directs unit headquarters to coordinate unit soldier rea with S1 or with supporting installation. f. Directs maintenance section to identify maintenance is readiness. g. Initiates action to resolve unit maintenance problems a h. Directs unit headquarters to review personnel status. 	unit basic load items. o include for nd chemical teams; ad/pallet build team; ed air load planning ther automated diness processing esues affecting	

TASK STEPS AND PERFORMANCE MEASURES	GO	NO-GO
i. Initiates action to resolve nondeployable personnel issues.		
 * 3. Commander directs deployment planning. a. Directs mobilization officer to update mobilization plan based on current mission guidance (reserve component). b. Directs unit movement officer to update movement plan based on current mission guidance. c. Directs unit leaders to update battle book, to include the unit mission, organization, locations of mobilization stations, and ports and extracts from the applicable operations plans. d. Coordinates mission parameters and details with higher headquarters. e. Directs unit safety officer to prepare risk assessment of the deployment operation. f. Identifies deployment training requirements. 		
 * 4. Mobilization officer updates mobilization plan (reserve component). a. Validates support agreements. b. Updates mobilization plan annexes. 		
 * 5. Unit movement officer updates unit movement plan. a. Identifies the administrative, logistics, and coordinating requirements for the plan based on the current mission. b. Verifies load plans are current and entered into the automated unit equipment list. c. Updates deployment equipment list based on current mission. d. Updates air load plan based on current mission. e. Updates movement binders with current mission data. f. Identifies hazardous and sensitive cargo to be deployed. g. Verifies hazardous and sensitive/classified cargo handling procedures with installation unit movement coordinator. h. Updates blocking, bracing, packing and crating team materiel requirements. i. Verifies ground movement plan to designated ports is current. j. Verifies personnel listed for deployment equipment teams, supercargoes, and advance parties are deployable. k. Coordinates tactical information and security requirements with the S2/S3 Section. 		
 6. Headquarters plans for deployment. a. Identifies rear detachment requirements based on current mission. b. Identifies advance party personnel requirements. c. Plans for property transfer, turnover, and control procedures. d. Verifies family support group program key personnel are available. e. Verifies unit deployment team personnel are available. f. Requests commander assign additional and/or replacement personnel for deployment teams and advance party. g. Prepares plan for storing personal property and privately owned vehicles. h. Coordinates accreditation of automated information systems (reserve component). i. Identifies key personnel to be ordered to duty in advance of the unit (reserve component). j. Updates readiness standing operating procedures. k. Prepares communications plan. l. Identifies force protection measures for each step of the deployment process. m. Identifies required reports to higher headquarters during deployment process. 		

TASK STEPS AND PERFORMANCE MEASURES	GO	NO-GO
n. Identifies rules of engagement for gaining theater.		
 Performs risk assessment of deployment operation. 		

TASK PERFORMANCE / EVALUATION SUMMARY BLOCK						
ITERATION	1	2	3	4	5	TOTAL
TOTAL TASK STEPS EVALUATED						
TOTAL TASK STEPS "GO"						
TRAINING STATUS "GO"/"NO-GO"						

[&]quot;*" indicates a leader task step.

Task Number	Task Title	References
101-92Y-0001(SL4)	Supervise Supply Activities	STP 21-24-SMCT
101-92Y-0006(SL2)	Inspect equipment for accountability, cleanliness, and serviceability	STP 21-24-SMCT
551-88N-0002(SL2)	Prepare for Unit Movement	STP 21-24-SMCT
551-88N-0003(SL4)	Plan Unit Move	STP 21-24-SMCT
551-88N-0004(SL3)	Coordinate Unit Movement	STP 21-24-SMCT
850-001-2000(SL2)	Employ Accident Prevention Measures and Risk Mgt Process	STP 21-24-SMCT
850-001-4001(SL4)	Integrate Risk Mgt Into Platoon	STP 21-24-SMCT

SUPPORTING COLLECTIVE TASKS: NONE

OPFOR TASKS AND STANDARDS: NONE

ELEMENTS: COMPANY

COMPANY HEADQUARTERS

TASK: Plan Unit Redeployment (63-2-8029.34-0001)

(<u>FM 100-17</u>) (FM 55-1) (FM 55-10)

(HANDBOOK REF 97-1)

ITERATION: 1 2 3 4 5 (Circle)

COMMANDER/LEADER ASSESSMENT: T P U (Circle)

CONDITIONS: The unit receives a warning order to deploy to home station. The unit is located in the tactical assembly area. Some personnel and administrative actions are initiated in the tactical assembly area and completed in the rear assembly area. The unit is redeploying as part of a higher headquarters redeployment. The redeployment movement plan is available. The unit has a unit movement officer. Preparation activities for redeployment are performed day or night. This task should not be trained in MOPP4.

TASK STANDARDS: The redeployment movement plan was completed in accordance with governing regulations and higher headquarters directions.

TASK STEPS AND PERFORMANCE MEASURES	GO	NO-GO
 * 1. Commander analyzes redeployment mission. a. Identifies tasks in the deployment warning order. b. Identifies documented redeployment policies and procedures from the tactical standing operating procedures, redeployment plan, movement order, operations plans, and operations orders. c. Issues warning notice to unit leaders. d. Coordinates mission parameters and details with higher headquarters. e. Identifies redeployment criteria required for unit validation. f. Verifies unit follow-on mission. g. Briefs unit leaders on redeployment and mission requirements. 		
 * 2. Commander reviews unit readiness status. a. Identifies equipment shortages. b. Inventories unit basic load items. c. Identifies training status of individual/crew-served weapons; nuclear, biological, and chemical teams; driver certification; special equipment; rail teams; air load/pallet build team; blocking, bracing, packing, and crating team; automated air land planning system; hazardous material certified personnel; and other automated system operators. d. Identifies unit maintenance problems. e. Directs unit headquarters to review personnel status. f. Requests support to correct readiness deficiencies. 		
 * 3. Commander directs redeployment planning. a. Directs unit movement officer to update redeployment movement plan based on current mission guidance and timeline from higher headquarters. b. Directs unit leaders to update battle book, to include the unit mission, organization, redeployment ports information, and extracts from the applicable operations plans. c. Directs unit safety officer to prepare a risk assessment of the deployment operation. d. Issues redeployment operations order. 		

TASK STEPS AND PERFORMANCE MEASURES	GO	NO-GO
 4. Unit movement officer updates redeployment movement plan. a. Updates the administrative, logistics, and coordinating requirements for the plan based on current mission. 		
 b. Updates redeployment movement plan based on current mission guidance. c. Verifies load plans are current and entered into the automated unit equipment list. 		
 d. Updates deployment equipment list based on current missions. e. Updates movement binders with mission specific information. f. Identifies hazardous and sensitive/classified handling procedures for each mode of transport and each port. 		
 g. Updates blocking, bracing, packing, and crating team materiel requirements. 		
 h. Verifies status of personnel listed for redeployment equipment teams, supercargoes, and advance parties. 		
 i. Coordinates tactical information and security requirements with the operations section. 		
5. Headquarters plans for redeployment.		
 a. Plans steps to meet redeployment validation criteria. 		
 b. Identifies force protection measures in the assembly areas and marshaling areas. 		
 c. Incorporates redeployment family reunion requirements into planning timeline. 		
d. Plans media contact for return to home station.		
e. Initiates planning for welcome home ceremony.		
f. Identifies requirements and plan for stress control briefings.		
g. Provides rear detachment with information on redeployment for dissemination to families.		
h. Performs risk assessment on redeployment operations.		

TASK PERFORMANCE / EVALUATION SUMMARY BLOCK						
ITERATION	1	2	3	4	5	TOTAL
TOTAL TASK STEPS EVALUATED						
TOTAL TASK STEPS "GO"						
TRAINING STATUS "GO"/"NO-GO"						

[&]quot;*" indicates a leader task step.

Task Number	Task Title	References
551-88N-0003(SL4)	Plan Unit Move	STP 21-24-SMCT
551-88N-0004(SL3)	Coordinate Unit Movement	STP 21-24-SMCT
850-001-2000(SL2)	Employ Accident Prevention Measures and	STP 21-24-SMCT
	Risk Mgt Process	
850-001-3001(SL3)	Control Mission Safety Hazard	STP 21-24-SMCT
850-001-4001(SL4)	Integrate Risk Mgt Into Platoon	STP 21-24-SMCT

SUPPORTING COLLECTIVE TASKS: NONE

OPFOR TASKS AND STANDARDS: NONE

ELEMENTS: COMPANY

COMPANY HEADQUARTERS

TASK: Conduct a Chemical Survey (03-2-C310.34-0001)

(<u>FM 3-19</u>) (FM 3-3)

ITERATION: 1M 2M 3M 4M 5M (Circle)

COMMANDER/LEADER ASSESSMENT: T P U (Circle)

CONDITIONS: Chemical contamination is present in an area of operational concern. Monitoring reports do not provide an accurate picture of the hazard area. Higher headquarters directs the area be surveyed. This task is always performed in MOPP4.

TASK STANDARDS: The unit moved to the suspected area of contamination, determined the initial limits, and defined the actual boundary of contamination within 50 meters accuracy. Results of the survey were submitted to higher headquarters.

TASK STEPS AND PERFORMANCE MEASURES	GO	NO-GO
* 1. Commander issues guidance to survey team.		
2. Survey team prepares to conduct the survey. a. Assume MOPP 4 before entering the suspected area of contamination. b. Attach M9 detection paper to personnel and vehicles. c. Load chemical agent detection equipment. NOTE: Chemical detection equipment should include: Automatic chemical agent alarm; M256A1 detector kit; M8 and M9 detector paper; M272 water test kit; M34 sampling kit; chemical agent monitor (if available).		
 3. Survey control party briefs survey team. a. State the amount of time allowed for completion of survey. b. Describe the operational situation as it pertains to the conduct of the survey. c. Describe the opposing force and friendly situation. d. State any factual information available about the suspect contaminated area. NOTE: Information should include source of contamination, terrain and weather, and how the contamination was delivered. e. Issue a clear and concise statement of mission to include specific tasks to be accomplished. f. Brief the survey team on the concept of operation. g. State the specific coordinating instructions. h. Indicate the time of departure and return. i. Identify primary and alternate routes to and from the suspected area of contamination. j. Identify administrative and logistical requirements. k. Identify required forms. l. Identify required equipment. m. Identify command and signal procedures. 		
4. Survey team conducts the survey. a. Move to the suspected area of contamination. b. Survey team leader identifies a starting point for the team IAW initial overlay. c. Survey team leader ensures the team conducts tests with a M256A1 detector kit at the initial testing point.		

TASK STEPS AND PERFORMANCE MEASURES	GO	NO-GO
d. Use detector paper and chemical agent monitor to take readings at every 200 meter interval until agent reacts with the detector paper or until each team member comes within 200 meters of the attack center. e. Collect samples at selected intervals. f. All team members reach the last test point at approximately the same time. g. Survey team leader determines the initial limits of contamination. h. Execute 180-degree turn and proceeds backward along the previously used path halfway to the last sampling point. i. Recheck again for contamination. j. Continue the bracketing technique to refine the initial limits of hazard. NOTE: Steps for bracketing technique: (1) Survey team leader analyzes the situation to approximate the suspected boundary of hazard. (2) From the initial point of contamination, the survey leader aligns the survey team perpendicular to the suspected boundary of contamination with 10 to 100 meter intervals (depending on terrain). (3) Survey team continues testing and collecting samples until the entire boundary of the contamination is defined. k. Survey team leader ensures all members exit the area using the route established.		
 * 5. Team leader records the results of the chemical survey on DA Form 1971-2-R (Chemical Data Sheet Monitoring or Survey). a. Annotate the type of agents present within the area. b. Annotate the location of contamination. c. Annotate the type of detector used. 		
6. Survey team completes survey.a. Survey team leader reports results to the control party.b. Mark contaminated area.c. Move to designated decontamination area.		

TASK PERFORMANCE / EVALUATION SUMMARY BLOCK						
ITERATION	1M	2M	3M	4M	5M	TOTAL
TOTAL TASK STEPS EVALUATED						
TOTAL TASK STEPS "GO"						
TRAINING STATUS "GO"/"NO-GO"						

[&]quot;*" indicates a leader task step.

Task Number	Task Title	References
031-503-1013(SL1)	DECONTAMINATE YOURSELF AND	STP 21-1-SMCT
	INDIVIDUAL EQUIPMENT USING	
	CHEMICAL DECONTAMINATING KITS	
031-503-1015(SL1)	PROTECT YOURSELF FROM NBC	STP 21-1-SMCT
	INJURY/CONTAMINATION WITH THE	
	APPROPRIATE MISSION-ORIENTED	
	PROTECTIVE POSTURE (MOPP) GEAR	
031-503-1023(SL2)	PROTECT YOURSELF FROM NBC	STP 21-24-SMCT
	INJURY/CONTAMINATION WHEN	
	CHANGING MISSION-ORIENTED	
	PROTECTIVE POSTURE (MOPP) GEAR	

Task Number	Task Title PROTECT YOURSELF FROM	References STP 21-1-SMCT
031-503-1035(SL1)	CHEMICAL/BIOLOGICAL CONTAMINATION USING YOUR ASSIGNED PROTECTIVE	31F 21-1-3MC1
	MASK	
031-503-1037(SL1)	DETECT CHEMICAL AGENTS USING M8 OR M9 DETECTOR PAPER	STP 21-1-SMCT
031-503-2001(SL2)	IDENTIFY CHEMICAL AGENTS USING M256-SERIES CHEMICAL AGENT DETECTOR KIT	STP 21-24-SMCT
031-503-3002(SL2)	CONDUCT UNMASKING PROCEDURES	STP 21-24-SMCT
031-503-3004(SL2)	SUPERVISE THE CROSSING OF A CONTAMINATED AREA	STP 21-24-SMCT
031-503-3008(SL2)	IMPLEMENT MISSION-ORIENTED PROTECTIVE POSTURE	STP 21-24-SMCT
031-506-2061(SL2)	CONDUCT A MASK FIT TEST	STP 21-24-SMCT
071-326-0503(SL1)	Move Over, Through, or Around Obstacles (Except Minefields)	STP 21-1-SMCT
850-001-2000(SL2)	Employ Accident Prevention Measures and Risk Mgt Process	STP 21-24-SMCT
850-001-3001(SL3)	Control Mission Safety Hazard	STP 21-24-SMCT
850-001-4001(SL4)	Integrate Risk Mgt Into Platoon	STP 21-24-SMCT

SUPPORTING COLLECTIVE TASKS: NONE

OPFOR TASKS AND STANDARDS

TASK: Disrupt Enemy Movement and Operations Using Tactical Nuclear Weapons (34-OPFOR-1002)

CONDITION: Orders have been received to use tactical nuclear weapons in the enemy's rear. Key locations have been identified.

STANDARD: Tactical nuclear missiles were delivered on target. Movement of equipment and supplies was disrupted or delayed to forward areas. Enemy equipment and supplies were destroyed. A high rate of nuclear casualties was inflicted among enemy troops.

TASK: Disrupt Enemy Movement and Operations Using Persistent and Non-Persistent Chemical Weapons (34-OPFOR-1001)

CONDITION: Conventional artillery weapons or aircraft are available to deliver chemical weapons. Routes and key bases in the rear area have been selected.

STANDARD: Chemical agents were delivered into targeted areas. The movement of enemy supplies and equipment to forward areas was delayed by disrupting command and control systems. Enemy movement was successfully channeled into predesignated ambush areas. Enemy supplies and equipment were contaminated. A high rate of casualties were inflicted on enemy forces.

TASK: Conduct Air Attacks (34-OPFOR-1006)

CONDITION: OPFOR elements in the rear area have forwarded the coordinates of enemy facilities/elements. OPFOR aircraft have been dispatched to attack enemy installations or convoys.

STANDARD: Support sites, command and control facilities, and/or convoys were located. Attack runs on designated targets were conducted. Enemy equipment, supplies, and vehicles were destroyed and enemy personnel were killed.

TASK: Conduct Deliberate Ambush (34-OPFOR-1004)

CONDITION: OPFOR element is operating along an enemy major supply route. Intelligence has reported an enemy convoy approaching the element. Headquarters has ordered complete destruction of the march element. The march element is approximately fifteen minutes from the ambush point. OPFOR element possesses automatic weapons, anti-armor weapons, and command detonated mines.

STANDARD: Prepared ambush site before arrival of enemy convoy. Surprised enemy forces. Forced enemy march element to halt in kill zone. Killed, wounded, or captured enemy personnel and destroyed all vehicles and equipment. Consolidated and withdrew from the area on order. Results of the mission were reported to headquarters.

TASK: Conduct Hasty Ambush (34-OPFOR-1003)

CONDITION: OPFOR element is moving in a concealed area when an enemy element is reported moving along an adjacent route.

STANDARD: The ambush site was prepared before the arrival of enemy element. The enemy force was surprised and casualties were inflicted within the designated kill zone. Delayed enemy march element from reaching its specified destination. Withdrew, on order, within two minutes of ambush initiation. Reported results of mission to headquarters.

TASK: Conduct Raid (34-OPFOR-1009)

CONDITION: OPFOR element has occupied an objective rally point and has orders to conduct a raid on a rear area base.

STANDARD: Enemy forces were surprised. Assaulted enemy support base and accomplished assigned tasks. Specified equipment and supplies were destroyed. Decisive engagement was avoided. All personnel were withdrawn from the area within the prescribed time. The collected intelligence data satisfied the Priority Intelligence Requirements.

COMPANY

TASK: Conduct Thorough Decontamination Operations (03-2-C312.34-0001)

(FM 3-5) (FM 3-100) (FM 3-3)

(FM 3-4)

ITERATION: 1M 2M 3M 4M 5M (Circle)

COMMANDER/LEADER ASSESSMENT: T P U (Circle)

CONDITIONS: The unit has just completed operations in a contaminated area. The tactical situation allows the unit time to conduct deliberate decontamination enroute to a new location at the brigade support area. A chemical decontamination platoon is available to assist the company. This task is always performed in MOPP4.

TASK STANDARDS: Conducted deliberate decontamination of vehicles and personnel in order to continue the mission.

TASK STEPS AND PERFORMANCE MEASURES	GO	NO-GO
* 1. Company commander coordinates for deliberate decontamination.		
 * 2. Unit leader determines extent of contamination and establishes decontamination priorities. a. Coordinate with higher headquarters and decontamination element for the location of the decontamination site. b. Receive input from subordinate leaders and/or staff. c. Coordinate with higher headquarters for routes to the decontamination site. d. Establish priorities of decontamination. e. Ensure basic skills decontamination is complete (personal wipe down and operator spray down) prior to leaving the area of operations. 		
* 3. Send an advance party to rendezvous with the decontamination site.		
 * 4. Submit request for decontamination to higher headquarters. Request should, at a minimum, include: a. Designation of the contaminated unit. b. Location of the contaminated unit. c. Frequency and call sign of the contaminated unit. d. Time the unit became contaminated. e. Number of vehicles/equipment, by type, that are contaminated. f. Type of contamination. g. Earliest possible time the unit can move/begin decontamination. h. Special requirements (patient decontamination station, recovery assets, unit decontamination team, etc.). 		
 5. Unit's higher headquarters chemical staff: a. Issue a warning order to the supporting chemical unit. b. Coordinate the movement of the contaminated unit to the link -up point and decontamination site. c. Coordinate with supporting elements (medical, engineer, air defense, military police, smoke support, etc.). NOTE: The contaminated unit is responsible for providing security for the decontamination site. Security support must be coordinated prior to arriving at the link-up point. 		

TASK STEPS AND PERFORMANCE MEASURES	GO	NO-GO
d. Ensure decontamination platoon set up the unit decontamination station. e. Ensure the contaminated unit's main body moved to pre-decontamination staging area.		
 6. Unit arrives at the pre-decontamination staging area. a. Check personnel, vehicle, and equipment for contamination and segregates accordingly. b. Determine priorities and segregate vehicles based on mission requirements. c. Prepare vehicles for decontamination (for example, button up and remove items that cannot be contaminated using DS2). d. Ensure drivers moved vehicles/equipment through the site. e. Ensure dismounted crews moved to troop decontamination site. 		
 Prep for decontamination. Segregate contaminated vehicles/equipment from uncontaminated, if possible. Crews, except drivers, dismount the vehicles, ensuring they:		
 8. Process vehicle/equipment through the decontamination site stations. a. Ensure contaminated units follow directions of chemical unit personnel. b. Ensure contaminated unit provides traffic control. c. Ensure contaminated unit provides site security for decontamination site. NOTE: Halfway through the equipment decontamination site, a decontaminated assistant driver takes over for the contaminated driver who moves to the troop decontamination station. Assistant drivers should be the first through the troop decontamination site so they will be available for this exchange. After decontamination, soldiers from the troop area and vehicles from the equipment decontamination area are reunited. d. Provide guides to control vehicle traffic through the site. e. Drivers move the vehicles/equipment through the stations. f. Assistant drivers who have processed through the detailed troop decontamination stations replace the primary drivers at station three, once interior decontamination is completed. g. The primary drivers proceed to the detailed troop decontamination site to process through the stations. h. Soldiers from the detailed troop decontamination site and vehicles/equipment from the detailed equipment decontamination site reunite and move to the reconstitution area. 		
 9. Five basic vehicle decontamination site stations. a. Station one: Initial wash. b. Station two: DS2 application. c. Station three: Wait/interior decontamination. d. Station four: Rinse. 		

TASK STEPS AND PERFORMANCE MEASURES	GO	NO-GO
e. Station five: Check.		
10. Details of the vehicle decontamination site stations.		
a. Station one.		
(1) Decontaminate all equipment used at the station (PDDE, hoses,		
nozzles, etc).		
(2) Check all equipment for contamination, and decontamination again if necessary.		
(3) Drain water from blivets or fabric tanks.		
(4) Load equipment on vehicles.		
(5) Spread a can of sub tropical bleach in each sump and cover the		
sumps. (6) Mark the sumps.		
b. Station two (for chemical/biological only).		
(1) Apply DS2 to PDDE, mops, handles, decontamination apparatus, and		
containers.		
(2) Discard mop heads, brushes, and station sign into station four sump		
and then pull PDDE forward and wash entire application point. (3) Load unused decontaminants onto vehicles.		
(4) Mark the area and move all reusable equipment from station two to		
station three.		
c. Station three.		
(1) Inspect unused supplies for contamination; if uncontaminated, load		
onto vehicles. (2) Throw contaminated supplies into station four sump.		
d. Station four.		
(1) Spray vehicle from top to bottom with water.		
(2) Failure to remove all DS2 from the vehicle may cause false positive		
readings. (3) Use high water pressure systems, if available.		
e. Station five.		
(1) Decontaminate all equipment used at the station.		
(2) Load all reusable equipment onto vehicles.		
(3) Discard unusable items into station four sump.		
11. Eight basic detailed troop decontamination site stations.		
a. Station one: Individual gear decontamination.		
b. Station two: Over boot and hood decontamination.		
c. Station three: Overgarment removal.d. Station four: Over boot and glove removal.		
e. Station five: Monitor.		
f. Station six: Mask removal.		
g. Station seven: Mask decontamination point.		
h. Station eight: Reissue point.		
* NOTE: The decontamination unit leader must establish a route to move vehicle operators from Station 3 of the detailed equipment decontamination site to the		
detailed troop decontamination site.		
· · · · · · · · · · · · · · · · · · ·		
12. Station operators clean up the detailed troop decontamination site.a. Place all used supplies from station seven into the station seven sump.		
b. Move all usable equipment and supplies from all stations to station one.		
c. Discard unusable supplies from stations five, four, and three into the sump		
at station one.		
d. Decontaminate all supplies and equipment collected at station one.	l	

TASK STEPS AND PERFORMANCE MEASURES	GO	NO-GO
e. Empty and rinse the decontaminant containers from station one into the		
sump at that station.		
f. Mark the area.		
 g. Dispose of used overgarments into the station one sump. 		
h. Decontaminate rubber gloves and move all equipment from station one		
upwind of the decontamination area (Keep this equipment separate from		
the equipment used the fill the sump).		
 i. Spread a can of sub tropical bleach in each sump and cover the sumps. 		
j. Mark the sumps.		
k. Move all equipment used to fill the sump upwind of the decontamination		
area.		
13. After cleanup.		
a. Submit NBC-4 Report to higher headquarters defining the areas of		
contamination resulting from the decontamination operation.		
b. Coordinate for and request maintenance support.		
c. Coordinate for and establish logistical support for resupply activities.		

TASK PERFORMANCE / EVALUATION SUMMARY BLOCK							
ITERATION 1M 2M 3M 4M 5M TOTAL						TOTAL	
TOTAL TASK STEPS EVALUATED							
TOTAL TASK STEPS "GO"							
TRAINING STATUS "GO"/"NO-GO"							

[&]quot;*" indicates a leader task step.

Task Title	References
DECONTAMINATE YOURSELF AND INDIVIDUAL EQUIPMENT USING	STP 21-1-SMCT
CHEMICAL DECONTAMINATING KITS	
	STP 21-1-SMCT
REACT TO CHEMICAL OR BIOLOGICAL	STP 21-1-SMCT
HAZARD OR ATTACK	
PROTECT YOURSELF FROM NBC	STP 21-24-SMCT
,	STP 21-1-SMCT
	OTT ZT TOMOT
USING YOUR ASSIGNED PROTECTIVE	
MASK	
MAINTAIN YOUR ASSIGNED PROTECTIVE MASK	STP 21-1-SMCT
DETECT CHEMICAL AGENTS USING M8 OR M9 DETECTOR PAPER	STP 21-1-SMCT
	DECONTAMINATE YOURSELF AND INDIVIDUAL EQUIPMENT USING CHEMICAL DECONTAMINATING KITS PROTECT YOURSELF FROM NBC INJURY/CONTAMINATION WITH THE APPROPRIATE MISSION-ORIENTED PROTECTIVE POSTURE (MOPP) GEAR REACT TO CHEMICAL OR BIOLOGICAL HAZARD OR ATTACK PROTECT YOURSELF FROM NBC INJURY/CONTAMINATION WHEN CHANGING MISSION-ORIENTED PROTECTIVE POSTURE (MOPP) GEAR PROTECT YOURSELF FROM CHEMICAL/BIOLOGICAL CONTAMINATION USING YOUR ASSIGNED PROTECTIVE MASK MAINTAIN YOUR ASSIGNED PROTECTIVE MASK DETECT CHEMICAL AGENTS USING M8

Task Number	Task Title	References
031-503-2001(SL2)	IDENTIFY CHEMICAL AGENTS USING	STP 21-24-SMCT
	M256-SERIES CHEMICAL AGENT	
	DETECTOR KIT	
031-503-3002(SL2)	CONDUCT UNMASKING PROCEDURES	STP 21-24-SMCT
031-503-3010(SL2)	SUPERVISE EMPLOYMENT OF NUCLEAR,	STP 21-24-SMCT
	BIOLOGICAL, OR CHEMICAL MARKERS	
031-506-1053(SL2)	REPORT NBC INFORMATION USING NBC 4	STP 21-24-SMCT
	REPORT	
850-001-2000(SL2)	Employ Accident Prevention Measures and	STP 21-24-SMCT
	Risk Mgt Process	
850-001-3001(SL3)	Control Mission Safety Hazard	STP 21-24-SMCT
850-001-4001(SL4)	Integrate Risk Mgt Into Platoon	STP 21-24-SMCT

SUPPORTING COLLECTIVE TASKS: NONE

OPFOR TASKS AND STANDARDS

TASK: Disrupt Enemy Movement and Operations Using Tactical Nuclear Weapons (34-OPFOR-1002)

CONDITION: Orders have been received to use tactical nuclear weapons in the enemy's rear. Key locations have been identified.

STANDARD: Tactical nuclear missiles were delivered on target. Movement of equipment and supplies was disrupted or delayed to forward areas. Enemy equipment and supplies were destroyed. A high rate of nuclear casualties was inflicted among enemy troops.

TASK: Conduct Air Attacks (34-OPFOR-1006)

CONDITION: OPFOR elements in the rear area have forwarded the coordinates of enemy facilities/elements. OPFOR aircraft have been dispatched to attack enemy installations or convoys.

STANDARD: Support sites, command and control facilities, and/or convoys were located. Attack runs on designated targets were conducted. Enemy equipment, supplies, and vehicles were destroyed and enemy personnel were killed.

TASK: Conduct Sniper Operations (34-OPFOR-1005)

CONDITION: OPFOR element has received a sniper mission from headquarters. Snipers are assigned missions in the enemy rear area along major supply routes and near support sites.

STANDARD: Infiltrated enemy area of operations and set up a well concealed location. Vehicle drivers or personnel on foot were engaged with short bursts of semiautomatic fire. Selected targets were killed or wounded. Prevented position from being discovered and evacuated the area without being detected. Results of the operation were reported to OPFOR headquarters.

TASK: Conduct Hasty Ambush (34-OPFOR-1003)

CONDITION: OPFOR element is moving in a concealed area when an enemy element is reported moving along an adjacent route.

STANDARD: The ambush site was prepared before the arrival of enemy element. The enemy force was surprised and casualties were inflicted within the designated kill zone. Delayed enemy march element from reaching its specified destination. Withdrew, on order, within two minutes of ambush initiation. Reported results of mission to headquarters.

COMPANY

TASK: Prepare for Operations Under Nuclear, Biological, and Chemical Conditions (03-3-C201.34-

0001)

(FM 3-4) (FM 3-100) (FM 3-3)

ITERATION: 1M 2M 3M 4M 5M (Circle)

COMMANDER/LEADER ASSESSMENT: T P U (Circle)

CONDITIONS: Higher headquarters informs the platoon the threat is using nuclear, biological, and chemical warfare. The platoon has nuclear, biological, and chemical equipment. Individual soldiers have protective masks, Mission- Oriented Protective Posture (MOPP) gear, and load carrying equipment readily available. This task is always performed in MOPP4.

TASK STANDARDS: The platoon used collective protection or took measures to limit the effects of nuclear, biological, and chemical contamination and continued the mission. The time required to prepare is increased when operating in MOPP 4.

TASK STEPS AND PERFORMANCE MEASURES	GO	NO-GO
 * 1. Check accountability and serviceability of NBC defense equipment. a. Ensure NBC detection equipment is issued to trained operators. b. Ensure NBC detection equipment is employed and operating within 15 minutes. c. Identify equipment shortages. d. Take action to obtain replacement equipment. 		
Assume MOPP levels as directed by higher headquarters or as the NBC situation dictates. Prepare to operate at the time specified in the OPORD. a. Mask and hood within 15 seconds. b. Assume MOPP 4 within eight minutes.		
 3. Take actions to protect against NBC attack. a. Set up and use collective protective shelters (if available). b. Prepare protective shelters such as foxholes with overhead cover. c. Ensure battery powered lights are available for emergency use. e. Camouflage shelter areas. f. Conceal actions during construction. 		
* 4. Adjust MOPP level using MOPP analysis. a. Receive and analyze the enemy NBC threat capability. NOTE: Threat considerations: Is the unit targeted or can it be targeted? Does the enemy have the capability to deliver chemical or nuclear weapons? When or where would the enemy most likely deliver the chemical or nuclear weapons? b. Collect and analyze weather data. NOTE: Weather considerations: Is it day or night? What are the current weather conditions? What are the weather conditions two, four, or six hours in the future (see Chemical Downwind Message or weather report)?		
 c. Identify and inform personnel of field expedient protective shelter locations. d. Ensure personnel improve individual fighting positions with overhead cover. g. Analyze the unit status and mission. NOTE: Mission considerations: What is the mission? What is the work rate? How long will the work take? What is the training and physical condition of the unit? How long will it take to warn all soldiers of an NBC attack? 		

TASK PERFORMANCE / EVALUATION SUMMARY BLOCK							
ITERATION 1M 2M 3M 4M 5M TOTAL						TOTAL	
TOTAL TASK STEPS EVALUATED							
TOTAL TASK STEPS "GO"							
TRAINING STATUS "GO"/"NO-GO"							

[&]quot;*" indicates a leader task step.

Task Number	Task Title	References
031-503-1015(SL1)	PROTECT YOURSELF FROM NBC INJURY/CONTAMINATION WITH THE APPROPRIATE MISSION-ORIENTED PROTECTIVE POSTURE (MOPP) GEAR	STP 21-1-SMCT
031-503-1023(SL2)	PROTECT YOURSELF FROM NBC INJURY/CONTAMINATION WHEN CHANGING MISSION-ORIENTED PROTECTIVE POSTURE (MOPP) GEAR	STP 21-24-SMCT
031-503-1035(SL1)	PROTECT YOURSELF FROM CHEMICAL/BIOLOGICAL CONTAMINATION USING YOUR ASSIGNED PROTECTIVE MASK	STP 21-1-SMCT
031-503-1036(SL1)	MAINTAIN YOUR ASSIGNED PROTECTIVE MASK	STP 21-1-SMCT
031-503-1037(SL1)	DETECT CHEMICAL AGENTS USING M8 OR M9 DETECTOR PAPER	STP 21-1-SMCT
031-503-3004(SL2)	SUPERVISE THE CROSSING OF A CONTAMINATED AREA	STP 21-24-SMCT
031-503-3008(SL2)	IMPLEMENT MISSION-ORIENTED PROTECTIVE POSTURE	STP 21-24-SMCT
031-503-3010(SL2)	SUPERVISE EMPLOYMENT OF NUCLEAR, BIOLOGICAL, OR CHEMICAL MARKERS	STP 21-24-SMCT
031-503-4002(SL2)	SUPERVISE UNIT PREPARATION FOR NBC ATTACK	STP 21-24-SMCT
850-001-2000(SL2)	Employ Accident Prevention Measures and Risk Mgt Process	STP 21-24-SMCT
850-001-3001(SL3) 850-001-4001(SL4)	Control Mission Safety Hazard Integrate Risk Mgt Into Platoon	STP 21-24-SMCT STP 21-24-SMCT

SUPPORTING COLLECTIVE TASKS: NONE

OPFOR TASKS AND STANDARDS

TASK: Disrupt Enemy Movement and Operations Using Persistent and Non-Persistent Chemical Weapons (34-OPFOR-1001)

CONDITION: Conventional artillery weapons or aircraft are available to deliver chemical weapons. Routes and key bases in the rear area have been selected.

STANDARD: Chemical agents were delivered into targeted areas. The movement of enemy supplies and equipment to forward areas was delayed by disrupting command and control systems. Enemy movement was successfully channeled into predesignated ambush areas. Enemy supplies and equipment were contaminated. A high rate of casualties were inflicted on enemy forces.

TASK: Disrupt Enemy Movement and Operations Using Tactical Nuclear Weapons (34-OPFOR-1002)

CONDITION: Orders have been received to use tactical nuclear weapons in the enemy's rear. Key locations have been identified.

STANDARD: Tactical nuclear missiles were delivered on target. Movement of equipment and supplies was disrupted or delayed to forward areas. Enemy equipment and supplies were destroyed. A high rate of nuclear casualties was inflicted among enemy troops.

TASK: Disrupt Friendly Defensive Operations (34-OPFOR-1014)

CONDITION: Friendly forces are establishing local defensive positions and obstacles. OPFOR element receives orders to harass and disrupt these efforts. OPFOR has offensive air support and NBC weapons available.

STANDARD: OPFOR element located and penetrated friendly positions and caused a halt or disruption in work being completed on defenses.

TASK: Counter Passage of Lines (34-OPFOR-1016)

CONDITION: Friendly units are in defense positions but are expected to attempt a passage of lines. Friendly forces have close air support and NBC capabilities. The OPFOR element receives orders to disrupt the friendly passage of lines.

STANDARD: The friendly force passage of lines was delayed by the OPFOR element for a minimum of two hours.

TASK: Conduct Air Attacks (34-OPFOR-1006)

CONDITION: OPFOR elements in the rear area have forwarded the coordinates of enemy facilities/elements. OPFOR aircraft have been dispatched to attack enemy installations or convoys.

STANDARD: Support sites, command and control facilities, and/or convoys were located. Attack runs on designated targets were conducted. Enemy equipment, supplies, and vehicles were destroyed and enemy personnel were killed.

TASK: Maintain Contact (34-OPFOR-1011)

CONDITION: OPFOR element is tactically engaged with enemy base defense forces. Enemy forces are withdrawing under pressure.

STANDARD: The enemy forces were engaged decisively. As the enemy withdrew, the unit or force advanced maintaining contact.

TASK: Conduct Sniper Operations (34-OPFOR-1005)

CONDITION: OPFOR element has received a sniper mission from headquarters. Snipers are assigned missions in the enemy rear area along major supply routes and near support sites.

STANDARD: Infiltrated enemy area of operations and set up a well concealed location. Vehicle drivers or personnel on foot were engaged with short bursts of semiautomatic fire. Selected targets were killed or wounded. Prevented position from being discovered and evacuated the area without being detected. Results of the operation were reported to OPFOR headquarters.

TASK: Attack (34-OPFOR-1010)

CONDITION: Enemy rear area support base has been located. PIR's and other intelligence requirements have been obtained by OPFOR patrols. Element has automatic and anti-armor weapons, and light mortars. Element is approximately the size of two platoons.

STANDARD: An attack plan was developed. An attack was initiated using a scheme of maneuver that exploited enemy flanks, gaps, and weaknesses. Covered and concealed routes were used to approach enemy areas. Employed indirect fire to support attack. Penetrated enemy defenses. Destroyed equipment and supplies, inflicted casualties, isolated the support base, and blocked reinforcements. The enemy unit was forced to displace.

COMPANY

TASK: Prepare for a Chemical Attack (03-3-C202.34-0001)

(<u>FM 3-4</u>) (FM 3-100)

ITERATION: 1M 2M 3M 4M 5M (Circle)

COMMANDER/LEADER ASSESSMENT: T P U (Circle)

CONDITIONS: The opposing force is using chemical warfare or intelligence indicates its use is imminent. Higher headquarters directs implementation of actions to minimize casualties and equipment. This task is always performed in MOPP4.

TASK STANDARDS: Platoon personnel assumed mission oriented protective posture-4 (MOPP-4) within eight minutes, and completed their preparation efforts prior to the attack or its effects reaching thief location. Personnel, equipment, food, and water were protected and the mission continued.

TASK STEPS AND PERFORMANCE MEASURES	GO	NO-GO
* 1. Issue a warning order.		
 Start defensive preparations for a chemical attack. a. Assume MOPP-4 within eight minutes after notification. b. Attach M9 detector paper to right arm and left wrist; to either right or left ankle; and to vehicles. c. Conduct MOPP field sanitation procedures. d. Emplace chemical agent alarms upwind of position. 		
3. Prepare fighting positions/shelters. a. Use existing natural or manmade facilities as fighting positions and shelters (such as caves, ditches, culverts, and tunnels). b. Dig fighting positions and bunkers with overhead cover. NOTE: Fighting positions should have overhead cover consisting of at least a minimum of 18 inches of soil, if time permits.		
 * 4. Check personnel and fighting positions. a. Ensure personnel are at MOPP-4. b. Ensure individual and platoon fighting positions are hardened with sandbags and overhead cover. c. Ensure personnel practice proper field sanitation measures and personal hygiene. d. Ensures individual and platoon fighting positions are hardened with sandbags and overhead cover. 		
 * 5. Takes additional actions consistent with the tactical situation by increasing, decreasing, or modifying MOPP level as appropriate. 		

TASK PERFORMANCE / EVALUATION SUMMARY BLOCK						
ITERATION	1M	2M	3M	4M	5M	TOTAL
TOTAL TASK STEPS EVALUATED						
TOTAL TASK STEPS "GO"						
TRAINING STATUS "GO"/"NO-GO"						

[&]quot;*" indicates a leader task step.

Task Number	Task Title	References
031-503-1015(SL1)	PROTECT YOURSELF FROM NBC INJURY/CONTAMINATION WITH THE APPROPRIATE MISSION-ORIENTED PROTECTIVE POSTURE (MOPP) GEAR	STP 21-1-SMCT
031-503-1019(SL1)	REACT TO CHEMICAL OR BIOLOGICAL HAZARD OR ATTACK	STP 21-1-SMCT
031-503-1023(SL2)	PROTECT YOURSELF FROM NBC INJURY/CONTAMINATION WHEN CHANGING MISSION-ORIENTED PROTECTIVE POSTURE (MOPP) GEAR	STP 21-24-SMCT
031-503-1035(SL1)	PROTECT YOURSELF FROM CHEMICAL/BIOLOGICAL CONTAMINATION USING YOUR ASSIGNED PROTECTIVE MASK	STP 21-1-SMCT
031-503-1037(SL1)	DETECT CHEMICAL AGENTS USING M8 OR M9 DETECTOR PAPER	STP 21-1-SMCT
031-503-2001(SL2)	IDENTIFY CHEMICAL AGENTS USING M256-SERIES CHEMICAL AGENT DETECTOR KIT	STP 21-24-SMCT
031-503-3008(SL2)	IMPLEMENT MISSION-ORIENTED PROTECTIVE POSTURE	STP 21-24-SMCT
031-503-3010(SL2)	SUPERVISE EMPLOYMENT OF NUCLEAR, BIOLOGICAL, OR CHEMICAL MARKERS	STP 21-24-SMCT
031-503-4002(SL2)	SUPERVISE UNIT PREPARATION FOR NBC ATTACK	STP 21-24-SMCT
850-001-2000(SL2)	Employ Accident Prevention Measures and Risk Mgt Process	STP 21-24-SMCT
850-001-3001(SL3)	Control Mission Safety Hazard	STP 21-24-SMCT
850-001-4001(SL4)	Integrate Risk Mgt Into Platoon	STP 21-24-SMCT

SUPPORTING COLLECTIVE TASKS: NONE

OPFOR TASKS AND STANDARDS

TASK: Disrupt Enemy Movement and Operations Using Persistent and Non-Persistent Chemical Weapons (34-OPFOR-1001)

CONDITION: Conventional artillery weapons or aircraft are available to deliver chemical weapons. Routes and key bases in the rear area have been selected.

STANDARD: Chemical agents were delivered into targeted areas. The movement of enemy supplies and equipment to forward areas was delayed by disrupting command and control systems. Enemy movement was successfully channeled into predesignated ambush areas. Enemy supplies and equipment were contaminated. A high rate of casualties were inflicted on enemy forces.

TASK: Disrupt Friendly Defensive Operations (34-OPFOR-1014)

CONDITION: Friendly forces are establishing local defensive positions and obstacles. OPFOR element receives orders to harass and disrupt these efforts. OPFOR has offensive air support and NBC weapons available.

STANDARD: OPFOR element located and penetrated friendly positions and caused a halt or disruption in work being completed on defenses.

TASK: Breach an Obstacle (34-OPFOR-1015)

CONDITION: OPFOR lead element encounters an obstacle blocking its avenue of approach as it advances toward friendly forces.

STANDARD: OPFOR lead element breached the obstacle before the OPFOR main body reached the site

TASK: Counter Passage of Lines (34-OPFOR-1016)

CONDITION: Friendly units are in defense positions but are expected to attempt a passage of lines. Friendly forces have close air support and NBC capabilities. The OPFOR element receives orders to disrupt the friendly passage of lines.

STANDARD: The friendly force passage of lines was delayed by the OPFOR element for a minimum of two hours.

TASK: Conduct Air Attacks (34-OPFOR-1006)

CONDITION: OPFOR elements in the rear area have forwarded the coordinates of enemy facilities/elements. OPFOR aircraft have been dispatched to attack enemy installations or convoys.

STANDARD: Support sites, command and control facilities, and/or convoys were located. Attack runs on designated targets were conducted. Enemy equipment, supplies, and vehicles were destroyed and enemy personnel were killed.

TASK: Conduct Sniper Operations (34-OPFOR-1005)

CONDITION: OPFOR element has received a sniper mission from headquarters. Snipers are assigned missions in the enemy rear area along major supply routes and near support sites.

STANDARD: Infiltrated enemy area of operations and set up a well concealed location. Vehicle drivers or personnel on foot were engaged with short bursts of semiautomatic fire. Selected targets were killed or wounded. Prevented position from being discovered and evacuated the area without being detected. Results of the operation were reported to OPFOR headquarters.

ELEMENTS: COMPANY

COMPANY HEADQUARTERS

TASK: Respond to a Chemical Attack (03-3-C203.34-0001)

(<u>FM 3-100</u>) (FM 3-3) (FM 3-4)

(FM 3-5)

ITERATION: 1M 2M 3M 4M 5M (Circle)

COMMANDER/LEADER ASSESSMENT: T P U (Circle)

CONDITIONS: The unit is deployed in mission oriented protective posture-2 (MOPP-2). Intelligence indicates the opposing force has initiated chemical warfare. Automatic alarm sounds, or detector paper changes color, causing the unit to react. This task is always performed in MOPP4.

TASK STANDARDS: Soldiers sounded the alarm (vocal/nonvocal), immediately assumed mission oriented protective posture-4 (MOPP-4), and used available shelter to prevent further exposure to contamination. The unit reacted to the chemical alarm within 15 seconds.

TASK STEPS AND PERFORMANCE MEASURES	GO	NO-GO
 * 1. Unit Leaders ensure that soldiers react to the sound of the chemical agent alarm or recognize the indicators for a chemical attack. a. Don protective mask within the allotted time for the type of mask. b. Give the alarm vocal/nonvocal. c. Assume MOPP-4 as soon as possible. d. Seek additional shelter if available. e. Administer a nerve agent antidote (buddy aid) to members with symptoms of nerve agent poisoning. f. Administer nerve agent antidote to self (if applicable). g. Check platoon members to ensure protective measures are followed. 		
Take additional protective measures. a. Protect exposed equipment and supplies. b. Monitor the area by testing with detector kits. c. Use prevention procedures such as marking contaminated areas.		
3. Conduct basic decontaminate skills. a. Conduct skin decontamination. b. Conduct wipedown of personnel equipment with M258A1 decontamination kit. c. Conduct operator's spraydown of equipment.		
 * 4. Initiate unmasking procedures and report to higher headquarters. a. Ensure casualties are provided medical care. b. Report casualties. c. Submit NBC-1 report to higher headquarters immediately. d. Continue mission or request movement to alternate location. 		

TASK PERFORMANCE / EVALUATION SUMMARY BLOCK						
ITERATION	1M	2M	3M	4M	5M	TOTAL
TOTAL TASK STEPS EVALUATED						
TOTAL TASK STEPS "GO"						
TRAINING STATUS "GO"/"NO-GO"						

[&]quot;*" indicates a leader task step.

Task Number	Task Title	References
031-503-1013(SL1)	DECONTAMINATE YOURSELF AND	STP 21-1-SMCT
	INDIVIDUAL EQUIPMENT USING	
	CHEMICAL DECONTAMINATING KITS	
031-503-1015(SL1)	PROTECT YOURSELF FROM NBC	STP 21-1-SMCT
	INJURY/CONTAMINATION WITH THE	
	APPROPRIATE MISSION-ORIENTED	
024 502 4040(\$1.4)	PROTECTIVE POSTURE (MOPP) GEAR REACT TO CHEMICAL OR BIOLOGICAL	STP 21-1-SMCT
031-503-1019(SL1)	HAZARD OR ATTACK	31P 21-1-3NIC1
031-503-1035(SL1)	PROTECT YOURSELF FROM	STP 21-1-SMCT
031-303-1033(SE1)	CHEMICAL/BIOLOGICAL CONTAMINATION	OTT ZT-T-OMOT
	USING YOUR ASSIGNED PROTECTIVE	
	MASK	
031-503-1037(SL1)	DETECT CHEMICAL AGENTS USING M8	STP 21-1-SMCT
,	OR M9 DETECTOR PAPER	
031-503-2001(SL2)	IDENTIFY CHEMICAL AGENTS USING	STP 21-24-SMCT
	M256-SERIES CHEMICAL AGENT	
	DETECTOR KIT	
031-503-3002(SL2)	CONDUCT UNMASKING PROCEDURES	STP 21-24-SMCT
031-503-3004(SL2)	SUPERVISE THE CROSSING OF A	STP 21-24-SMCT
024 502 2005(CL2)	CONTAMINATED AREA SUBMIT NBC 1 REPORT	CTD 04 04 CMCT
031-503-3005(SL2) 031-503-3008(SL2)	IMPLEMENT MISSION-ORIENTED	STP 21-24-SMCT STP 21-24-SMCT
031-303-3006(3L2)	PROTECTIVE POSTURE	31F 21-24-3NIC1
031-503-3010(SL2)	SUPERVISE EMPLOYMENT OF NUCLEAR,	STP 21-24-SMCT
001 000 0010(022)	BIOLOGICAL, OR CHEMICAL MARKERS	OTT ZT ZT OMOT
081-831-0101(SL2)	REQUEST MEDICAL EVACUATION	STP 21-24-SMCT
081-831-1000(SL1)	EVALUATE A CASUALTY	STP 21-1-SMCT
081-831-1044(SL1)	PERFORM FIRST AID FOR NERVE AGENT	STP 21-1-SMCT
	INJURY	
081-831-1046(SL1)	TRANSPORT A CASUALTY	STP 21-1-SMCT
081-831-1054(SL2)	EVACUATE CASUALTIES	STP 21-24-SMCT
805C-PAD-2060(SL2	Report Casualties	STP 21-24-SMCT
850-001-2000(SL2)	Employ Accident Prevention Measures and	STP 21-24-SMCT
0E0 004 2004(CL2)	Risk Mgt Process	CTD 24 24 CMCT
850-001-3001(SL3) 850-001-4001(SL4)	Control Mission Safety Hazard Integrate Risk Mgt Into Platoon	STP 21-24-SMCT STP 21-24-SMCT
000-001-4001(014)	integrate MSK Wigt Into Flatoon	317 21-24-3WUI

SUPPORTING COLLECTIVE TASKS: NONE

OPFOR TASKS AND STANDARDS

TASK: Disrupt Enemy Movement and Operations Using Persistent and Non-Persistent Chemical Weapons (34-OPFOR-1001)

CONDITION: Conventional artillery weapons or aircraft are available to deliver chemical weapons. Routes and key bases in the rear area have been selected.

STANDARD: Chemical agents were delivered into targeted areas. The movement of enemy supplies and equipment to forward areas was delayed by disrupting command and control systems. Enemy movement was successfully channeled into predesignated ambush areas. Enemy supplies and equipment were contaminated. A high rate of casualties were inflicted on enemy forces.

TASK: Disrupt Enemy Movement and Operations Using Tactical Nuclear Weapons (34-OPFOR-1002)

CONDITION: Orders have been received to use tactical nuclear weapons in the enemy's rear. Key locations have been identified.

STANDARD: Tactical nuclear missiles were delivered on target. Movement of equipment and supplies was disrupted or delayed to forward areas. Enemy equipment and supplies were destroyed. A high rate of nuclear casualties was inflicted among enemy troops.

TASK: Disrupt Friendly Defensive Operations (34-OPFOR-1014)

CONDITION: Friendly forces are establishing local defensive positions and obstacles. OPFOR element receives orders to harass and disrupt these efforts. OPFOR has offensive air support and NBC weapons available.

STANDARD: OPFOR element located and penetrated friendly positions and caused a halt or disruption in work being completed on defenses.

TASK: Breach an Obstacle (34-OPFOR-1015)

CONDITION: OPFOR lead element encounters an obstacle blocking its avenue of approach as it advances toward friendly forces.

STANDARD: OPFOR lead element breached the obstacle before the OPFOR main body reached the site.

TASK: Counter Passage of Lines (34-OPFOR-1016)

CONDITION: Friendly units are in defense positions but are expected to attempt a passage of lines. Friendly forces have close air support and NBC capabilities. The OPFOR element receives orders to disrupt the friendly passage of lines.

STANDARD: The friendly force passage of lines was delayed by the OPFOR element for a minimum of two hours.

TASK: Conduct Air Attacks (34-OPFOR-1006)

CONDITION: OPFOR elements in the rear area have forwarded the coordinates of enemy facilities/elements. OPFOR aircraft have been dispatched to attack enemy installations or convoys.

STANDARD: Support sites, command and control facilities, and/or convoys were located. Attack runs on designated targets were conducted. Enemy equipment, supplies, and vehicles were destroyed and enemy personnel were killed.

TASK: Conduct Sniper Operations (34-OPFOR-1005)

CONDITION: OPFOR element has received a sniper mission from headquarters. Snipers are assigned missions in the enemy rear area along major supply routes and near support sites.

STANDARD: Infiltrated enemy area of operations and set up a well concealed location. Vehicle drivers or personnel on foot were engaged with short bursts of semiautomatic fire. Selected targets were killed or wounded. Prevented position from being discovered and evacuated the area without being detected. Results of the operation were reported to OPFOR headquarters.

COMPANY

TASK: Prepare for a Friendly Nuclear Strike (03-3-C205.34-0001)

(FM 3-4) (FM 3-3)

ITERATION: 1 2 3 4 5 M (Circle)

COMMANDER/LEADER ASSESSMENT: T P U (Circle)

CONDITIONS: The platoon receives a STRIKEWARN (Strike Warning) message from higher headquarters directing specific actions to implemented. Some iterations of this task should be performed in MOPP4.

TASK STANDARDS: The platoon completed preparations within 30 minutes of friendly nuclear strike warning.

TASK STEPS AND PERFORMANCE MEASURES	GO	NO-GO
Radio operator acknowledges warning. a. Authenticate the call. b. Acknowledge warning by return message.		
 * 2. Issue warning order. a. Warn subordinate elements and affected units. b. Ensure subordinates execute actions as directed. 		
 3. Complete actions before detonation occurs. a. Place vehicles and equipment for best terrain shielding. b. Disconnect nonessential electronic equipment. c. Tie down essential antennas. d. Take down nonessential antennas and antennae leads. e. Improve shelters with consideration for blast, thermal, and radiation effects. NOTE: Add sandbags to shelters, foxholes, or tents in the direction of the strike. Cover openings or position them away from the strike. f. Zero dosimeters (two are normally issued to each platoon). g. Secure loose, flammable or explosive items, and food or water containers to protect them from nuclear weapons effects. 		

TASK PERFORMANCE / EVALUATION SUMMARY BLOCK							
ITERATION	1	2	3	4	5	М	TOTAL
TOTAL TASK STEPS EVALUATED							
TOTAL TASK STEPS "GO"							
TRAINING STATUS "GO"/"NO-GO"							

[&]quot;*" indicates a leader task step.

Task Number	Task Title	References
031-503-1015(SL1)	PROTECT YOURSELF FROM NBC	STP 21-1-SMCT
	INJURY/CONTAMINATION WITH THE	
	APPROPRIATE MISSION-ORIENTED	
004 500 4040(014)	PROTECTIVE POSTURE (MOPP) GEAR	OTD OA A OMOT
031-503-1018(SL1)	REACT TO NUCLEAR HAZARD OR ATTACK	STP 21-1-SMCT
031-503-1023(SL2)	PROTECT YOURSELF FROM NBC	STP 21-24-SMCT
	INJURY/CONTAMINATION WHEN	
	CHANGING MISSION-ORIENTED	
	PROTECTIVE POSTURE (MOPP) GEAR	
031-503-3006	SUPERVISE RADIATION MONITORING	STP 21-24-SMCT
031-503-3010(SL2)	SUPERVISE EMPLOYMENT OF NUCLEAR,	STP 21-24-SMCT
	BIOLOGICAL, OR CHEMICAL MARKERS	
031-503-4002(SL2)	SUPERVISE UNIT PREPARATION FOR	STP 21-24-SMCT
, ,	NBC ATTACK	
850-001-2000(SL2)	Employ Accident Prevention Measures and	STP 21-24-SMCT
` ,	Risk Mgt Process	
850-001-3001(SL3)	Control Mission Safety Hazard	STP 21-24-SMCT
850-001-4001(SL4)	Integrate Risk Mgt Into Platoon	STP 21-24-SMCT
(,		

SUPPORTING COLLECTIVE TASKS: NONE

OPFOR TASKS AND STANDARDS

TASK: Disrupt Enemy Movement and Operations Using Tactical Nuclear Weapons (34-OPFOR-1002)

CONDITION: Orders have been received to use tactical nuclear weapons in the enemy's rear. Key locations have been identified.

STANDARD: Tactical nuclear missiles were delivered on target. Movement of equipment and supplies was disrupted or delayed to forward areas. Enemy equipment and supplies were destroyed. A high rate of nuclear casualties was inflicted among enemy troops.

TASK: Conduct Air Attacks (34-OPFOR-1006)

CONDITION: OPFOR elements in the rear area have forwarded the coordinates of enemy facilities/elements. OPFOR aircraft have been dispatched to attack enemy installations or convoys.

STANDARD: Support sites, command and control facilities, and/or convoys were located. Attack runs on designated targets were conducted. Enemy equipment, supplies, and vehicles were destroyed and enemy personnel were killed.

TASK: Maintain Contact (34-OPFOR-1011)

CONDITION: OPFOR element is tactically engaged with enemy base defense forces. Enemy forces are withdrawing under pressure.

STANDARD: The enemy forces were engaged decisively. As the enemy withdrew, the unit or force advanced maintaining contact.

TASK: Conduct Sniper Operations (34-OPFOR-1005)

CONDITION: OPFOR element has received a sniper mission from headquarters. Snipers are assigned missions in the enemy rear area along major supply routes and near support sites.

STANDARD: Infiltrated enemy area of operations and set up a well concealed location. Vehicle drivers or personnel on foot were engaged with short bursts of semiautomatic fire. Selected targets were killed or wounded. Prevented position from being discovered and evacuated the area without being detected. Results of the operation were reported to OPFOR headquarters.

TASK: Attack (34-OPFOR-1010)

CONDITION: Enemy rear area support base has been located. PIR's and other intelligence requirements have been obtained by OPFOR patrols. Element has automatic and anti-armor weapons, and light mortars. Element is approximately the size of two platoons.

STANDARD: An attack plan was developed. An attack was initiated using a scheme of maneuver that exploited enemy flanks, gaps, and weaknesses. Covered and concealed routes were used to approach enemy areas. Employed indirect fire to support attack. Penetrated enemy defenses. Destroyed equipment and supplies, inflicted casualties, isolated the support base, and blocked reinforcements. The enemy unit was forced to displace.

COMPANY

TASK: Prepare for Nuclear Attack (03-3-C206.34-0001)

(<u>FM 3-4</u>) (FM 3-100) (FM 3-3)

ITERATION: 1 2 3 4 5 M (Circle)

COMMANDER/LEADER ASSESSMENT: T P U (Circle)

CONDITIONS: The platoon receives notice that a nuclear attack is probable and must implement actions to minimize casualties and damage to equipment. Some iterations of this task should be performed in MOPP4.

TASK STANDARDS: The platoon hardened and shielded positions and equipment, and conducted periodic monitoring. The time required to prepare is increased when conducting this task in mission oriented protective posture-4 (MOPP-4).

TASK STEPS AND PERFORMANCE MEASURES	GO	NO-GO
* 1. Issue a warning order to subordinate units, ensuring all soldiers understand the order.		
 Begin defensive preparation for a nuclear attack. a. Place vehicles and equipment for best terrain shielding (hill masses, slopes, culverts, depressions). b. Turn off and disconnect nonessential electronic equipment IAW unit SOP or other guidance. c. Tie down essential antennas. d. Take down nonessential antenna leads in accordance with unit SOP or other guidance. e. Improve shelters with consideration for blast, thermal, and radiation effects. f. Zero dosimeter(s). g. Secure loose, flammable or explosive items, and food or water containers to protect them from nuclear weapons effects. h. Take cover in hardened shelters (if available). i. Use field expedient shelters. 		
 Monitor and report. Continue periodic monitoring. Report all dose rate and dosimeter readings to higher headquarters. 		

TASK PERFORMANCE / EVALUATION SUMMARY BLOCK							
ITERATION	1	2	3	4	5	М	TOTAL
TOTAL TASK STEPS EVALUATED							
TOTAL TASK STEPS "GO"							
TRAINING STATUS "GO"/"NO-GO"							

[&]quot;*" indicates a leader task step.

Task Number	Task Title	References
031-503-1015(SL1)	PROTECT YOURSELF FROM NBC	STP 21-1-SMCT
	INJURY/CONTAMINATION WITH THE	
	APPROPRIATE MISSION-ORIENTED	
	PROTECTIVE POSTURE (MOPP) GEAR	
031-503-1018(SL1)	REACT TO NUCLEAR HAZARD OR ATTACK	STP 21-1-SMCT
031-503-1023(SL2)	PROTECT YOURSELF FROM NBC	STP 21-24-SMCT
	INJURY/CONTAMINATION WHEN	
	CHANGING MISSION-ORIENTED	
	PROTECTIVE POSTURE (MOPP) GEAR	
031-503-2023(SL2)	MEASURE RADIATION DOSE RATE AND	STP 21-24-SMCT
	TOTAL DOSE	
031-503-3005(SL2)	SUBMIT NBC 1 REPORT	STP 21-24-SMCT
031-503-3010(SL2)	SUPERVISE EMPLOYMENT OF NUCLEAR,	STP 21-24-SMCT
	BIOLOGICAL, OR CHEMICAL MARKERS	
031-503-4002(SL2)	SUPERVISE UNIT PREPARATION FOR	STP 21-24-SMCT
	NBC ATTACK	
031-506-1053(SL2)	REPORT NBC INFORMATION USING NBC 4	STP 21-24-SMCT
	REPORT	
071-326-0513(SL1)	Select Temporary Fighting Positions	STP 21-1-SMCT
081-831-1007(SL1)	PERFORM FIRST AID FOR BURNS	STP 21-1-SMCT
850-001-2000(SL2)	Employ Accident Prevention Measures and	STP 21-24-SMCT
	Risk Mgt Process	
850-001-3001(SL3)	Control Mission Safety Hazard	STP 21-24-SMCT
850-001-4001(SL4)	Integrate Risk Mgt Into Platoon	STP 21-24-SMCT

SUPPORTING COLLECTIVE TASKS: NONE

OPFOR TASKS AND STANDARDS

TASK: Disrupt Enemy Movement and Operations Using Tactical Nuclear Weapons (34-OPFOR-1002)

CONDITION: Orders have been received to use tactical nuclear weapons in the enemy's rear. Key locations have been identified.

STANDARD: Tactical nuclear missiles were delivered on target. Movement of equipment and supplies was disrupted or delayed to forward areas. Enemy equipment and supplies were destroyed. A high rate of nuclear casualties was inflicted among enemy troops.

TASK: Conduct Air Attacks (34-OPFOR-1006)

CONDITION: OPFOR elements in the rear area have forwarded the coordinates of enemy facilities/elements. OPFOR aircraft have been dispatched to attack enemy installations or convoys.

STANDARD: Support sites, command and control facilities, and/or convoys were located. Attack runs on designated targets were conducted. Enemy equipment, supplies, and vehicles were destroyed and enemy personnel were killed.

TASK: Conduct Sniper Operations (34-OPFOR-1005)

CONDITION: OPFOR element has received a sniper mission from headquarters. Snipers are assigned missions in the enemy rear area along major supply routes and near support sites.

STANDARD: Infiltrated enemy area of operations and set up a well concealed location. Vehicle drivers or personnel on foot were engaged with short bursts of semiautomatic fire. Selected targets were killed or wounded. Prevented position from being discovered and evacuated the area without being detected. Results of the operation were reported to OPFOR headquarters.

COMPANY

TASK: Cross a Radiologically Contaminated Area (03-3-C208.34-0001)

(FM 3-3) (FM 3-100) (FM 3-4)

ITERATION: 1M 2M 3M 4M 5M (Circle)

COMMANDER/LEADER ASSESSMENT: T P U (Circle)

CONDITIONS: The platoon receives orders to cross a radiologically contaminated area. Approximate boundaries of the area are known or marked. This task is always performed in MOPP4.

TASK STANDARDS: The platoon crossed the contaminated area using the shortest possible route without receiving radiation casualties or spreading contamination.

TASK STEPS AND PERFORMANCE MEASURES	GO	NO-GO
 * 1. Prepare the platoon for the crossing. a. Direct individuals who may be exposed to radioactive dust particles to cover their noses and mouths with handkerchiefs or clean rags, roll sleeves down, and wear gloves. b. Receive operational exposure guidance from commander (turn back dose and dose rate). c. Ensure radiac equipment operators check instruments. 		
 2. Prepare for crossing. a. Identify extra shielding requirements (for example, vehicles use sandbags on the floor). b. Place externally stored equipment inside or cover it with available material. c. Start continuous monitoring. 		
 3. Cross the area. a. Avoid stirring up dust. b. Keep out of dust cloud by increasing the intervals and distances between vehicles. c. Conduct movement as rapidly as possible (tracked vehicles should be buttoned up). 		
 4. Perform hasty decontamination of personnel and equipment. a. Check for casualties. b. Report casualties (if applicable). c. Conduct necessary decontamination. d. Evacuate casualties. e. Continue the mission. 		

TASK PERFORMANCE / EVALUATION SUMMARY BLOCK						
ITERATION	1M	2M	3M	4M	5M	TOTAL
TOTAL TASK STEPS EVALUATED						
TOTAL TASK STEPS "GO"						
TRAINING STATUS "GO"/"NO-GO"						

[&]quot;*" indicates a leader task step.

Task Number	Task Title	References
031-503-1015(SL1)	PROTECT YOURSELF FROM NBC INJURY/CONTAMINATION WITH THE APPROPRIATE MISSION-ORIENTED	STP 21-1-SMCT
	PROTECTIVE POSTURE (MOPP) GEAR	
031-503-1018(SL1)	REACT TO NUCLEAR HAZARD OR ATTACK	STP 21-1-SMCT
031-503-1023(SL2)	PROTECT YOURSELF FROM NBC	STP 21-24-SMCT
	INJURY/CONTAMINATION WHEN	
	CHANGING MISSION-ORIENTED PROTECTIVE POSTURE (MOPP) GEAR	
031-503-2023(SL2)	MEASURE RADIATION DOSE RATE AND	STP 21-24-SMCT
031-303-2023(GL2)	TOTAL DOSE	311 21-24-3W01
031-503-3004(SL2)	SUPERVISE THE CROSSING OF A	STP 21-24-SMCT
(-)	CONTAMINATED AREA	
031-503-3010(SL2)	SUPERVISE EMPLOYMENT OF NUCLEAR,	STP 21-24-SMCT
	BIOLOGICAL, OR CHEMICAL MARKERS	
071-326-0503(SL1)	Move Over, Through, or Around Obstacles	STP 21-1-SMCT
074 000 4000(01.4)	(Except Minefields)	OTD 04 4 OMOT
071-329-1006(SL1)	Navigate from One Point on the Ground to Another Point While Dismounted	STP 21-1-SMCT
071-329-1030(SL1)	Navigate from One Point on the Ground to	STP 21-1-SMCT
071 020 1000(021)	Another Point While Mounted	OTT ZT TOMOT
805C-PAD-2060(SL2	Report Casualties	STP 21-24-SMCT
850-001-2000(SL2)	Employ Accident Prevention Measures and	STP 21-24-SMCT
	Risk Mgt Process	
850-001-3001(SL3)	Control Mission Safety Hazard	STP 21-24-SMCT
850-001-4001(SL4)	Integrate Risk Mgt Into Platoon	STP 21-24-SMCT

SUPPORTING COLLECTIVE TASKS: NONE

OPFOR TASKS AND STANDARDS

TASK: Conduct Hasty Ambush (34-OPFOR-1003)

CONDITION: OPFOR element is moving in a concealed area when an enemy element is reported moving along an adjacent route.

STANDARD: The ambush site was prepared before the arrival of enemy element. The enemy force was surprised and casualties were inflicted within the designated kill zone. Delayed enemy march element from reaching its specified destination. Withdrew, on order, within two minutes of ambush initiation. Reported results of mission to headquarters.

TASK: Counter Passage of Lines (34-OPFOR-1016)

CONDITION: Friendly units are in defense positions but are expected to attempt a passage of lines. Friendly forces have close air support and NBC capabilities. The OPFOR element receives orders to disrupt the friendly passage of lines.

STANDARD: The friendly force passage of lines was delayed by the OPFOR element for a minimum of two hours.

TASK: Conduct Deliberate Ambush (34-OPFOR-1004)

CONDITION: OPFOR element is operating along an enemy major supply route. Intelligence has reported an enemy convoy approaching the element. Headquarters has ordered complete destruction of the march element. The march element is approximately fifteen minutes from the ambush point. OPFOR element possesses automatic weapons, anti-armor weapons, and command detonated mines.

STANDARD: Prepared ambush site before arrival of enemy convoy. Surprised enemy forces. Forced enemy march element to halt in kill zone. Killed, wounded, or captured enemy personnel and destroyed all vehicles and equipment. Consolidated and withdrew from the area on order. Results of the mission were reported to headquarters.

TASK: Conduct Air Attacks (34-OPFOR-1006)

CONDITION: OPFOR elements in the rear area have forwarded the coordinates of enemy facilities/elements. OPFOR aircraft have been dispatched to attack enemy installations or convoys.

STANDARD: Support sites, command and control facilities, and/or convoys were located. Attack runs on designated targets were conducted. Enemy equipment, supplies, and vehicles were destroyed and enemy personnel were killed.

TASK: Conduct Sniper Operations (34-OPFOR-1005)

CONDITION: OPFOR element has received a sniper mission from headquarters. Snipers are assigned missions in the enemy rear area along major supply routes and near support sites.

STANDARD: Infiltrated enemy area of operations and set up a well concealed location. Vehicle drivers or personnel on foot were engaged with short bursts of semiautomatic fire. Selected targets were killed or wounded. Prevented position from being discovered and evacuated the area without being detected. Results of the operation were reported to OPFOR headquarters.

COMPANY

TASK: React to Smoke Operations (03-3-C209.34-0001)

(<u>FM 3-50</u>) (FM 3-50-1)

ITERATION: 1 2 3 4 5 M (Circle)

COMMANDER/LEADER ASSESSMENT: T P U (Circle)

CONDITIONS: The threat impedes direct platoon observation by using smoke as an obscuring measure, or the platoon needs to conceal its activities from threat observation. Some iterations of this task should be performed in MOPP4.

TASK STANDARDS: The platoon exploited the threat smoke or employed organic smoke to conceal its own activities and continued the mission. The time required to prepare is increased when conducting this task in mission oriented protective posture-4(MOPP-4).

TASK STEPS AND PERFORMANCE MEASURES	GO	NO-GO
Do not allow smoke to impede performance of mission. a. Perform mission in the presence of smoke. b. Use threat smoke to conceal own activities. c. Move to alternate positions to reduce the effects of the threat's use of smoke. d. Consider using countersmoke to conceal own activities.		
 Employ organic smoke grenade launchers, smoke pots, and smoke hand grenades. Coordinate smoke operations with unit commander or supported unit. Determine wind direction and speed. Determine where to release smoke and where it will travel. Determine duration of smoke operations. Determine the effects of weather conditions of their smoke plan. Ensure smoke covers a larger area than the unit position. Request smoke support from other units (if organic systems will not accomplish the task). 		
 3. Use target acquisition and guidance systems. a. Determine what available target and acquisition systems are effective in smoke and use them. b. Request target acquisition and guidance systems that are effective in smoke. 		
 * 4. Request resupply of smoke munitions when required. a. Request smoke grenades and smoke pots. b. Distribute smoke grenades and smoke pots. 		

TASK PERFORMANCE / EVALUATION SUMMARY BLOCK							
ITERATION	1	2	3	4	5	М	TOTAL
TOTAL TASK STEPS EVALUATED							
TOTAL TASK STEPS "GO"							
TRAINING STATUS "GO"/"NO-GO"							

[&]quot;*" indicates a leader task step.

Task Number	Task Title	References
071-326-0503(SL1)	Move Over, Through, or Around Obstacles (Except Minefields)	STP 21-1-SMCT
071-326-0510(SL1)	React to Indirect Fire While Dismounted	STP 21-1-SMCT
071-326-3002(SL1)	React to Indirect Fire While Mounted	STP 21-1-SMCT
850-001-2000(SL2)	Employ Accident Prevention Measures and Risk Mgt Process	STP 21-24-SMCT
850-001-3001(SL3)	Control Mission Safety Hazard	STP 21-24-SMCT
850-001-4001(SL4)	Integrate Risk Mgt Into Platoon	STP 21-24-SMCT

SUPPORTING COLLECTIVE TASKS: NONE

OPFOR TASKS AND STANDARDS

TASK: Conduct Aerial Reconnaissance (34-OPFOR-1007)

CONDITION: OPFOR HQ requires intelligence on the location and identification of enemy elements. Aircraft is dispatched to take photographs and conduct a visual inspection of enemy area.

STANDARD: Located and photographed enemy positions in assigned sectors, to include: support and storage bases and command and control facilities. Visual checks were conducted when possible. The enemy was not engaged. Priority Intelligence Requests and other Information Requirements were reported to OPFOR HQ.

TASK: Disrupt Enemy Movement and Operations Using Persistent and Non-Persistent Chemical Weapons (34-OPFOR-1001)

CONDITION: Conventional artillery weapons or aircraft are available to deliver chemical weapons. Routes and key bases in the rear area have been selected.

STANDARD: Chemical agents were delivered into targeted areas. The movement of enemy supplies and equipment to forward areas was delayed by disrupting command and control systems. Enemy movement was successfully channeled into predesignated ambush areas. Enemy supplies and equipment were contaminated. A high rate of casualties were inflicted on enemy forces.

TASK: Conduct Hasty Ambush (34-OPFOR-1003)

CONDITION: OPFOR element is moving in a concealed area when an enemy element is reported moving along an adjacent route.

STANDARD: The ambush site was prepared before the arrival of enemy element. The enemy force was surprised and casualties were inflicted within the designated kill zone. Delayed enemy march element from reaching its specified destination. Withdrew, on order, within two minutes of ambush initiation. Reported results of mission to headquarters.

TASK: Conduct Deliberate Ambush (34-OPFOR-1004)

CONDITION: OPFOR element is operating along an enemy major supply route. Intelligence has reported an enemy convoy approaching the element. Headquarters has ordered complete destruction of the march element. The march element is approximately fifteen minutes from the ambush point. OPFOR element possesses automatic weapons, anti-armor weapons, and command detonated mines.

STANDARD: Prepared ambush site before arrival of enemy convoy. Surprised enemy forces. Forced enemy march element to halt in kill zone. Killed, wounded, or captured enemy personnel and destroyed all vehicles and equipment. Consolidated and withdrew from the area on order. Results of the mission were reported to headquarters.

TASK: Conduct Air Attacks (34-OPFOR-1006)

CONDITION: OPFOR elements in the rear area have forwarded the coordinates of enemy facilities/elements. OPFOR aircraft have been dispatched to attack enemy installations or convoys.

STANDARD: Support sites, command and control facilities, and/or convoys were located. Attack runs on designated targets were conducted. Enemy equipment, supplies, and vehicles were destroyed and enemy personnel were killed.

TASK: Maintain Contact (34-OPFOR-1011)

CONDITION: OPFOR element is tactically engaged with enemy base defense forces. Enemy forces are withdrawing under pressure.

STANDARD: The enemy forces were engaged decisively. As the enemy withdrew, the unit or force advanced maintaining contact.

TASK: Conduct Sniper Operations (34-OPFOR-1005)

CONDITION: OPFOR element has received a sniper mission from headquarters. Snipers are assigned missions in the enemy rear area along major supply routes and near support sites.

STANDARD: Infiltrated enemy area of operations and set up a well concealed location. Vehicle drivers or personnel on foot were engaged with short bursts of semiautomatic fire. Selected targets were killed or wounded. Prevented position from being discovered and evacuated the area without being detected. Results of the operation were reported to OPFOR headquarters.

TASK: Attack (34-OPFOR-1010)

CONDITION: Enemy rear area support base has been located. PIR's and other intelligence requirements have been obtained by OPFOR patrols. Element has automatic and anti-armor weapons, and light mortars. Element is approximately the size of two platoons.

STANDARD: An attack plan was developed. An attack was initiated using a scheme of maneuver that exploited enemy flanks, gaps, and weaknesses. Covered and concealed routes were used to approach enemy areas. Employed indirect fire to support attack. Penetrated enemy defenses. Destroyed equipment and supplies, inflicted casualties, isolated the support base, and blocked reinforcements. The enemy unit was forced to displace.

TASK: Conduct Raid (34-OPFOR-1009)

CONDITION: OPFOR element has occupied an objective rally point and has orders to conduct a raid on a rear area base.

STANDARD: Enemy forces were surprised. Assaulted enemy support base and accomplished assigned tasks. Specified equipment and supplies were destroyed. Decisive engagement was avoided. All personnel were withdrawn from the area within the prescribed time. The collected intelligence data satisfied the Priority Intelligence Requirements.

COMPANY

TASK: Respond to the Residual Effects of a Nuclear Attack (03-3-C222.34-0001)

(<u>FM 3-4</u>) (FM 3-100) (FM 3-3)

ITERATION: 1M 2M 3M 4M 5M (Circle)

COMMANDER/LEADER ASSESSMENT: T P U (Circle)

CONDITIONS: The platoon is located within a predicted fallout area. The mission does not allow for movement from the fallout area. This task is always performed in MOPP4.

TASK STANDARDS: The platoon took actions to minimize exposure to residual radiation.

TASK STEPS AND PERFORMANCE MEASURES	GO	NO-GO
 * 1. Prepare unit for fallout. a. Ensure individuals cover their noses and mouths with handkerchiefs or clean rags, roll sleeves down, and wear gloves. b. Cover equipment, munitions, petroleum, oil, lubricants, food, and water containers or place them inside shelters or vehicles. c. Use shelters, closed vehicles, or available shielding to protect personnel from fallout. d. Ensure continuous monitoring is maintained using available nuclear, biological, and chemical detection and identification equipment. 		
 2. Monitor fallout. a. Maintain total dose information, using available total dose instruments. b. Ensure exposure is minimized while commander determines if relocation to a clean area is necessary or possible. c. Calculate optimum time of exit. d. Send NBC-4 reports to higher headquarters as required, using secure means when possible. 		
 * 3. Develop a contingency plan. a. Use guidance from higher headquarters based on the mission and previous radiation exposure. b. Ensure entry/exit procedures are followed to minimize vehicle contamination. b. Plan for rotation of individuals to minimize exposure. 		

TASK PERFORMANCE / EVALUATION SUMMARY BLOCK							
ITERATION 1M 2M 3M 4M 5M TOTA						TOTAL	
TOTAL TASK STEPS EVALUATED							
TOTAL TASK STEPS "GO"							
TRAINING STATUS "GO"/"NO-GO"							

[&]quot;*" indicates a leader task step.

Task Number	Task Title	References
031-503-1015(SL1)	PROTECT YOURSELF FROM NBC	STP 21-1-SMCT
	INJURY/CONTAMINATION WITH THE	
	APPROPRIATE MISSION-ORIENTED	
	PROTECTIVE POSTURE (MOPP) GEAR	077 04 4 04 07
031-503-1018(SL1)	REACT TO NUCLEAR HAZARD OR ATTACK	STP 21-1-SMCT
031-503-2023(SL2)	MEASURE RADIATION DOSE RATE AND	STP 21-24-SMCT
	TOTAL DOSE	0
031-503-3006	SUPERVISE RADIATION MONITORING	STP 21-24-SMCT
031-503-4002(SL2)	SUPERVISE UNIT PREPARATION FOR	STP 21-24-SMCT
004 500 4000	NBC ATTACK	CTD 04 04 CMCT
031-503-4003	CONTROL UNIT RADIATION EXPOSURE	STP 21-24-SMCT
031-506-1053(SL2)	REPORT NBC INFORMATION USING NBC 4 REPORT	STP 21-24-SMCT
081-831-1005(SL1)	PERFORM FIRST AID TO PREVENT OR CONTROL SHOCK	STP 21-1-SMCT
081-831-1007(SL1)	PERFORM FIRST AID FOR BURNS	STP 21-1-SMCT
805C-PAD-2060(SL2	Report Casualties	STP 21-24-SMCT
805C-PAD-2461(SL2	Maintain Accountability of Personnel (Status	STP 21-24-SMCT
`	Report)	
850-001-2000(SL2)	Employ Accident Prevention Measures and	STP 21-24-SMCT
,	Risk Mgt Process	
850-001-3001(SL3)	Control Mission Safety Hazard	STP 21-24-SMCT
850-001-4001(SL4)	Integrate Risk Mgt Into Platoon	STP 21-24-SMCT

SUPPORTING COLLECTIVE TASKS: NONE

OPFOR TASKS AND STANDARDS

TASK: Disrupt Enemy Movement and Operations Using Tactical Nuclear Weapons (34-OPFOR-1002)

CONDITION: Orders have been received to use tactical nuclear weapons in the enemy's rear. Key locations have been identified.

STANDARD: Tactical nuclear missiles were delivered on target. Movement of equipment and supplies was disrupted or delayed to forward areas. Enemy equipment and supplies were destroyed. A high rate of nuclear casualties was inflicted among enemy troops.

TASK: Conduct Air Attacks (34-OPFOR-1006)

CONDITION: OPFOR elements in the rear area have forwarded the coordinates of enemy facilities/elements. OPFOR aircraft have been dispatched to attack enemy installations or convoys.

STANDARD: Support sites, command and control facilities, and/or convoys were located. Attack runs on designated targets were conducted. Enemy equipment, supplies, and vehicles were destroyed and enemy personnel were killed.

TASK: Conduct Sniper Operations (34-OPFOR-1005)

CONDITION: OPFOR element has received a sniper mission from headquarters. Snipers are assigned missions in the enemy rear area along major supply routes and near support sites.

STANDARD: Infiltrated enemy area of operations and set up a well concealed location. Vehicle drivers or personnel on foot were engaged with short bursts of semiautomatic fire. Selected targets were killed or wounded. Prevented position from being discovered and evacuated the area without being detected. Results of the operation were reported to OPFOR headquarters.

COMPANY

TASK: Respond to the Initial Effects of a Nuclear Attack (03-3-C223.34-0001)

(<u>FM 3-4</u>) (FM 3-100) (FM 3-3)

ITERATION: 1M 2M 3M 4M 5M (Circle)

COMMANDER/LEADER ASSESSMENT: T P U (Circle)

CONDITIONS: Platoon members observe a brilliant flash of light and/or a mushroom shaped cloud. This task is always performed in MOPP4.

TASK STANDARDS: The platoon took actions to minimize exposure to the initial effects of a nuclear detonation in its area and continued its mission.

TASK STEPS AND PERFORMANCE MEASURES	GO	NO-GO
 Take immediate protective actions to a nuclear attack without warning. a. Close eyes and drop to the ground in a prone position, with head toward blast if possible (if in the hatch of an armored vehicle, immediately drop down inside the vehicle). b. Keep head down and helmet on. c. Remain down until all debris stops falling. d. Identify the best shelter and move to it (if possible). 		
Take protective measures from the blast and radiation. a. Assume MOPP-4 immediately while under shelter. b. Keep clothing loosely fitted while keeping headgear on at all times. c. Protect eyes and minimize exposed skin areas.		
* 3. Reorganize the platoon. a. Reestablish chain of command. b. Reestablish communications. c. Send NBC-1 (Nuclear) report. d. Treat casualties. e. Evacuate casualties. f. Report casualties. g. Evaluate facilities for protection. h. Implement continuous monitoring. i. Submit damage assessment to higher headquarters. j. Initiate area damage control plan as required. k. Extinguish all fires before they spread out of control.		
* 4. Ensure weapon systems are operational. a. Field-strip. b. Clean. c. Inspect for serviceability.		
5. Right overturned vehicles.a. Check loss of coolant, fuel, and battery fluids.b. Perform operator maintenance to restore moderately damaged vehicles to combat use.		
6. Improve cover (if applicable). a. Choose dense covering material. b. Cover in depth.		

TASK STEPS AND PERFORMANCE MEASURES		NO-GO
c. Provide strong support.		
d. Cover as much of unneeded openings as practical.		

TASK PERFORMANCE / EVALUATION SUMMARY BLOCK							
ITERATION 1M 2M 3M 4M 5M TOT						TOTAL	
TOTAL TASK STEPS EVALUATED							
TOTAL TASK STEPS "GO"							
TRAINING STATUS "GO"/"NO-GO"							

[&]quot;*" indicates a leader task step.

Task Number	Task Title	References
031-503-1013(SL1)	DECONTAMINATE YOURSELF AND INDIVIDUAL EQUIPMENT USING	STP 21-1-SMCT
031-503-1015(SL1)	CHEMICAL DECONTAMINATING KITS PROTECT YOURSELF FROM NBC	STP 21-1-SMCT
	INJURY/CONTAMINATION WITH THE APPROPRIATE MISSION-ORIENTED	
031-503-1018(SL1)	PROTECTIVE POSTURE (MOPP) GEAR REACT TO NUCLEAR HAZARD OR ATTACK	STP 21-1-SMCT
031-503-1016(SL1) 031-503-1023(SL2)	PROTECT YOURSELF FROM NBC	STP 21-1-SMCT STP 21-24-SMCT
,	INJURY/CONTAMINATION WHEN	
	CHANGING MISSION-ORIENTED	
031-503-2023(SL2)	PROTECTIVE POSTURE (MOPP) GEAR MEASURE RADIATION DOSE RATE AND	STP 21-24-SMCT
00: 000 2020(022)	TOTAL DOSE	011 21 21 0III 01
031-503-3005(SL2)	SUBMIT NBC 1 REPORT	STP 21-24-SMCT
031-503-3006	SUPERVISE RADIATION MONITORING	STP 21-24-SMCT
031-503-3008(SL2)	IMPLEMENT MISSION-ORIENTED PROTECTIVE POSTURE	STP 21-24-SMCT
031-503-3010(SL2)	SUPERVISE EMPLOYMENT OF NUCLEAR,	STP 21-24-SMCT
	BIOLOGICAL, OR CHEMICAL MARKERS	
031-503-4002(SL2)	SUPERVISE UNIT PREPARATION FOR NBC ATTACK	STP 21-24-SMCT
031-503-4003	CONTROL UNIT RADIATION EXPOSURE	STP 21-24-SMCT
081-831-0101(SL2)	REQUEST MEDICAL EVACUATION	STP 21-24-SMCT
081-831-1000(SL1)	EVALUATE A CASUALTY	STP 21-1-SMCT
081-831-1005(SL1)	PERFORM FIRST AID TO PREVENT OR CONTROL SHOCK	STP 21-1-SMCT
081-831-1007(SL1)	PERFORM FIRST AID FOR BURNS	STP 21-1-SMCT
081-831-1016	PUT ON A FIELD OR PRESSURE DRESSING	STP 21-1-SMCT
081-831-1017	PUT ON A TOURNIQUET	STP 21-1-SMCT
081-831-1025(SL1)	PERFORM FIRST AID FOR AN OPEN ABDOMINAL WOUND	STP 21-1-SMCT
081-831-1033(SL1)	PERFORM FIRST AID FOR AN OPEN HEAD WOUND	STP 21-1-SMCT
081-831-1034(SL1)	PERFORM FIRST AID FOR A SUSPECTED FRACTURE	STP 21-1-SMCT

Task Number	Task Title	References
081-831-1042(SL1)	PERFORM MOUTH-TO-MOUTH	STP 21-1-SMCT
	RESUSCITATION	
081-831-1046(SL1)	TRANSPORT A CASUALTY	STP 21-1-SMCT
081-831-1054(SL2)	EVACUATE CASUALTIES	STP 21-24-SMCT
091-CLT-3009(SL4)	Supervise Maintenance Operations	STP 21-24-SMCT
091-CLT-4029(SL2)	Supervise Preventive Maintenance Checks and Services (PMCS)	STP 21-24-SMCT
101-92Y-0006(SL2)	Inspect equipment for accountability, cleanliness, and serviceability	STP 21-24-SMCT
805C-PAD-2060(SL2	Report Casualties	STP 21-24-SMCT
805C-PAD-2461(SL2	Maintain Accountability of Personnel (Status Report)	STP 21-24-SMCT
850-001-2000(SL2)	Employ Accident Prevention Measures and Risk Mgt Process	STP 21-24-SMCT
850-001-3001(SL3)	Control Mission Safety Hazard	STP 21-24-SMCT
850-001-4001(SL4)	Integrate Risk Mgt Into Platoon	STP 21-24-SMCT

SUPPORTING COLLECTIVE TASKS: NONE

OPFOR TASKS AND STANDARDS

TASK: Disrupt Enemy Movement and Operations Using Tactical Nuclear Weapons (34-OPFOR-1002)

CONDITION: Orders have been received to use tactical nuclear weapons in the enemy's rear. Key locations have been identified.

STANDARD: Tactical nuclear missiles were delivered on target. Movement of equipment and supplies was disrupted or delayed to forward areas. Enemy equipment and supplies were destroyed. A high rate of nuclear casualties was inflicted among enemy troops.

TASK: Conduct Air Attacks (34-OPFOR-1006)

CONDITION: OPFOR elements in the rear area have forwarded the coordinates of enemy facilities/elements. OPFOR aircraft have been dispatched to attack enemy installations or convoys.

STANDARD: Support sites, command and control facilities, and/or convoys were located. Attack runs on designated targets were conducted. Enemy equipment, supplies, and vehicles were destroyed and enemy personnel were killed.

TASK: Conduct Sniper Operations (34-OPFOR-1005)

CONDITION: OPFOR element has received a sniper mission from headquarters. Snipers are assigned missions in the enemy rear area along major supply routes and near support sites.

STANDARD: Infiltrated enemy area of operations and set up a well concealed location. Vehicle drivers or personnel on foot were engaged with short bursts of semiautomatic fire. Selected targets were killed or wounded. Prevented position from being discovered and evacuated the area without being detected. Results of the operation were reported to OPFOR headquarters.

COMPANY

TASK: Conduct Operational Decontamination (03-3-C224.34-0001)

(<u>FM 3-5</u>) (FM 3-100) (STP 21-1-SMCT)

(STP 3-54B2-4-SM-TG-PROP) (STP 3-54B2-SM)

ITERATION: 1M 2M 3M 4M 5M (Circle)

COMMANDER/LEADER ASSESSMENT: T P U (Circle)

CONDITIONS: The platoon is conducting combat operations within a chemically contaminated area. Time and the tactical situation will permit the unit to conduct MOPP gear exchange. The supply sergeant has delivered replacement overgarments and decontaminates within the vicinity of the platoon's location. Site security has been established. This task is always performed in MOPP4.

TASK STANDARDS: All personnel decontaminated their individual gear, conducted the MOPP gear exchange (using the buddy system) without sustaining additional casualties from nuclear, biological, and chemical (NBC) contamination, and continued the mission.

TASK STEPS AND PERFORMANCE MEASURES	GO	NO-GO
 * 1. Move unit to clear area (rendezvous point) selected by higher headquarters. a. Select site for MOPP gear exchange. b. Select site large enough to accommodate elements involved in the MOPP gear exchange (one to three meter spacing is sufficient for each buddy team). c. Select site with overhead concealment. 		
 2. Decontaminate individual fighting gear. a. Prepare equipment decontaminant with a mixture of two parts sub tropical bleach and three parts earth (for dry mix). b. Place decontaminated individual fighting equipment on an uncontaminated surface (plastics, poncho, or other similar material). 		
* 3. Prepare to implement MOPP gear exchange.		
 * 4. Implement the procedures for MOPP gear exchange. a. Direct soldiers to pick up new MOPP gear. b. Direct soldiers to pair up as buddy teams (buddy #1 and buddy #2) in a circle. c. Direct MOPP gear exchange from the center of the circle. 		
 * 5. Direct procedures for hood removal. a. Direct buddy #1 to prepare/undo #2 hoods for decontamination and hood roll. b. Direct buddy #1 to decontaminate the hood and exposed parts of buddy #2 mask including canister and hose on M24/25 series, using decon wipe two first, decon wipe one last. c. Direct buddy #1 to start with buddy #2 mask eyeless outserts, using decon wipe two first. Then start at the top of the hood and work toward bottom of the hood repeating the same procedure with decon wipe one. d. Direct buddy #1 to roll buddy #2 hood. 		
 * 6. Direct procedures for overgarment removal. a. Direct buddy #1 to unbutton the snaps on the back and front of buddy #2's jacket to include the cord and zipper. 		

TASK STEPS AND PERFORMANCE MEASURES	GO	NO-GO
 b. Direct buddy #1 to pull buddy #2's jacket off one arm at a time, turning the jacket inside out. Have buddy #2 to make a fist as each sleeve is removed to prevent the gloves from coming off. c. Direct buddy #1 to place buddy #2's jacket on the ground nearby with the black side (uncontaminated side) up. Buddy #2 will use it to stand on later while redressing. d. Direct buddy #1 to remove buddy #2's trousers by opening the trouser cuffs, the waist snap, zipper, and if necessary, the waist tabs of buddy #2's trousers. e. Direct buddy #1 to grab buddy #2's trousers by the cuff while buddy #2 removes one leg at a time from the trousers. f. Direct buddy #1 to discard buddy #2's trousers. NOTE: Do Not reverse roles at this time. 		
 * 7. Direct procedures for removal of the over boots and gloves. a. Direct buddy #2 to stand next to his jacket. b. Direct buddy #1 to untie or cut the strings of buddy #2's over boots. c. Direct buddy #1 to remove the over boots from buddy #2's feet one at a time. As buddy #1 removes a boot, have buddy #2 step onto his own jacket. d. Direct buddy #2 to remove his gloves. [Buddy #1 will assist buddy #2, if necessary to prevent buddy #2 from touching the outside of the gloves]. NOTE: Do not reverse roles at this time. 		
 * 8. Direct procedures for new overgarment replacement. a. Direct buddy #1 to open new package of overgarment without touching the inside of package or the new overgarment. b. Direct buddy #1 to hold the new package of overgarment firmly while buddy #2 removes the new overgarment from the package without touching the outside of the package. c. Direct buddy #2 to put on his trousers and jacket and fastens the overgarment, leaving the trouser legs open. 		
 * 9. Direct procedures for new over boot and glove replacements. a. Direct buddy #1 to open a new package of over boots without touching the inside of the package or the new over boots. b. Direct buddy #1 to hold the new package of over boots firmly while buddy #2 removes the new over boots from the package without touching the inside of the package. c. Direct buddy #2 to put on his over boots and fastens the trouser leg. d. Direct buddy #1 to open a new package of gloves without touching the inside of the package or the new gloves. e. Direct Buddy #1 to hold the new package of gloves firmly while buddy #2 removes a new pair of gloves from the package without touching the outside of the package. f. Direct buddy #2 to put on his new gloves. NOTE: Do not reverse roles at this time. Buddy #1 decontaminates his own rubber gloves with an M258A1 skin decon kit. Buddy #1 completes this step before securing buddy #2's hood. 		
*10. Direct procedures for new hood replacement. a. Direct buddy #1 to secure buddy #2's hood by unrolling the hood and attaching the straps and tightening the neck cord. b. Direct buddy #1 to check buddy #2's hood and overgarment to ensure all zippers, ties, and snaps are closed.		

TASK STEPS AND PERFORMANCE MEASURES	GO	NO-GO
NOTE: At this point, buddy #1 and buddy #2 will reverse roles and repeat steps five through ten.		
11. Clear the decontamination site.a. Clean up site.b. Mark the site.		
 12. Report to higher headquarters. a. Request permission to perform unmasking procedures if, through testing, no hazard is detected. b. Secure individual equipment. c. Determine the adequacy of decontamination and adjusts MOPP level as required (after obtaining approval from higher headquarters). d. Report completion of MOPP gear exchange to higher headquarters. e. Move to an assembly area. 		
13. Continue the mission.		

TASK PERFORMANCE / EVALUATION SUMMARY BLOCK							
ITERATION 1M 2M 3M 4M 5M TOTA					TOTAL		
TOTAL TASK STEPS EVALUATED							
TOTAL TASK STEPS "GO"							
TRAINING STATUS "GO"/"NO-GO"							

[&]quot;*" indicates a leader task step.

Task Number	Task Title	References
031-503-1013(SL1)	DECONTAMINATE YOURSELF AND INDIVIDUAL EQUIPMENT USING	STP 21-1-SMCT
	CHEMICAL DECONTAMINATING KITS	
031-503-1015(SL1)	PROTECT YOURSELF FROM NBC	STP 21-1-SMCT
	INJURY/CONTAMINATION WITH THE	
	APPROPRIATE MISSION-ORIENTED	
004 500 4000(010)	PROTECTIVE POSTURE (MOPP) GEAR	OTD 04 04 0MOT
031-503-1023(SL2)	PROTECT YOURSELF FROM NBC	STP 21-24-SMCT
	INJURY/CONTAMINATION WHEN CHANGING MISSION-ORIENTED	
	PROTECTIVE POSTURE (MOPP) GEAR	
031-503-1024	REPLACE CANISTER ON YOUR M40-	STP 21-1-SMCT
001 000 1021	SERIES PROTECTIVE MASK	011 21 1 0M01
031-503-1034	DECONTAMINATE YOUR INDIVIDUAL	STP 21-1-SMCT
	EQUIPMENT USING THE M295 INDIVIDUAL	
	EQUIPMENT DECONTAMINATION KIT	
	(IEDK)	
031-503-1035(SL1)	PROTECT YOURSELF FROM	STP 21-1-SMCT
	CHEMICAL/BIOLOGICAL CONTAMINATION	
	USING YOUR ASSIGNED PROTECTIVE	
024 502 4026/91 4)	MASK MAINTAIN YOUR ASSIGNED PROTECTIVE	STP 21-1-SMCT
031-503-1036(SL1)	MASK	317 21-1-311101
	1111 1011	

Task Number	Task Title	References
031-503-1037(SL1)	DETECT CHEMICAL AGENTS USING M8 OR M9 DETECTOR PAPER	STP 21-1-SMCT
031-503-2001(SL2)	IDENTIFY CHEMICAL AGENTS USING M256-SERIES CHEMICAL AGENT DETECTOR KIT	STP 21-24-SMCT
031-503-3002(SL2)	CONDUCT UNMASKING PROCEDURES	STP 21-24-SMCT
031-503-3006	SUPERVISE RADIATION MONITORING	STP 21-24-SMCT
031-503-3008(SL2)	IMPLEMENT MISSION-ORIENTED PROTECTIVE POSTURE	STP 21-24-SMCT
031-503-3010(SL2)	SUPERVISE EMPLOYMENT OF NUCLEAR, BIOLOGICAL, OR CHEMICAL MARKERS	STP 21-24-SMCT
031-506-1053(SL2)	REPORT NBC INFORMATION USING NBC 4 REPORT	STP 21-24-SMCT
031-507-3003	SUPERVISE HASTY DECONTAMINATION	STP 21-24-SMCT
071-329-1000	IDENTIFY TOPOGRAPHIC SYMBOLS ON A MILITARY MAP	STP 21-1-SMCT
071-329-1001	IDENTIFY TERRAIN FEATURES ON A MAP	STP 21-1-SMCT
071-329-1004	DETERMINE THE ELEVATION OF A POINT ON THE GROUND USING A MAP	STP 21-24-SMCT
071-329-1008	MEASURE DISTANCE ON A MAP	STP 21-1-SMCT
081-831-1044(SL1)	PERFORM FIRST AID FOR NERVE AGENT INJURY	STP 21-1-SMCT
091-CLT-3009(SL4)	Supervise Maintenance Operations	STP 21-24-SMCT
091-CLT-4029(SL2)	Supervise Preventive Maintenance Checks and Services (PMCS)	STP 21-24-SMCT
101-92Y-0006(SL2)	Inspect equipment for accountability, cleanliness, and serviceability	STP 21-24-SMCT
113-571-1022	PERFORM VOICE COMMUNICATIONS	STP 21-1-SMCT
113-573-8006	USE AN AUTOMATED SIGNAL OPERATION INSTRUCTION (SOI)	STP 21-24-SMCT
113-600-2001(SL1)	Communicate Via a Tactical Telephone	STP 21-1-SMCT
113-637-2001(SL1)	Communicate via a Tactical Radio	STP 21-1-SMCT
850-001-2000(SL2)	Employ Accident Prevention Measures and Risk Mgt Process	STP 21-24-SMCT
850-001-3001(SL3)	Control Mission Safety Hazard	STP 21-24-SMCT
850-001-4001(SL4)	Integrate Risk Mgt Into Platoon	STP 21-24-SMCT

SUPPORTING COLLECTIVE TASKS: NONE

OPFOR TASKS AND STANDARDS

TASK: Disrupt Enemy Movement and Operations Using Tactical Nuclear Weapons (34-OPFOR-1002)

CONDITION: Orders have been received to use tactical nuclear weapons in the enemy's rear. Key locations have been identified.

STANDARD: Tactical nuclear missiles were delivered on target. Movement of equipment and supplies was disrupted or delayed to forward areas. Enemy equipment and supplies were destroyed. A high rate of nuclear casualties was inflicted among enemy troops.

TASK: Counter Passage of Lines (34-OPFOR-1016)

CONDITION: Friendly units are in defense positions but are expected to attempt a passage of lines. Friendly forces have close air support and NBC capabilities. The OPFOR element receives orders to disrupt the friendly passage of lines.

STANDARD: The friendly force passage of lines was delayed by the OPFOR element for a minimum of two hours.

TASK: Conduct Hasty Ambush (34-OPFOR-1003)

CONDITION: OPFOR element is moving in a concealed area when an enemy element is reported moving along an adjacent route.

STANDARD: The ambush site was prepared before the arrival of enemy element. The enemy force was surprised and casualties were inflicted within the designated kill zone. Delayed enemy march element from reaching its specified destination. Withdrew, on order, within two minutes of ambush initiation. Reported results of mission to headquarters.

TASK: Conduct Air Attacks (34-OPFOR-1006)

CONDITION: OPFOR elements in the rear area have forwarded the coordinates of enemy facilities/elements. OPFOR aircraft have been dispatched to attack enemy installations or convoys.

STANDARD: Support sites, command and control facilities, and/or convoys were located. Attack runs on designated targets were conducted. Enemy equipment, supplies, and vehicles were destroyed and enemy personnel were killed.

TASK: Maintain Contact (34-OPFOR-1011)

CONDITION: OPFOR element is tactically engaged with enemy base defense forces. Enemy forces are withdrawing under pressure.

STANDARD: The enemy forces were engaged decisively. As the enemy withdrew, the unit or force advanced maintaining contact.

TASK: Conduct Sniper Operations (34-OPFOR-1005)

CONDITION: OPFOR element has received a sniper mission from headquarters. Snipers are assigned missions in the enemy rear area along major supply routes and near support sites.

STANDARD: Infiltrated enemy area of operations and set up a well concealed location. Vehicle drivers or personnel on foot were engaged with short bursts of semiautomatic fire. Selected targets were killed or wounded. Prevented position from being discovered and evacuated the area without being detected. Results of the operation were reported to OPFOR headquarters.

TASK: Attack (34-OPFOR-1010)

CONDITION: Enemy rear area support base has been located. PIR's and other intelligence requirements have been obtained by OPFOR patrols. Element has automatic and anti-armor weapons, and light mortars. Element is approximately the size of two platoons.

STANDARD: An attack plan was developed. An attack was initiated using a scheme of maneuver that exploited enemy flanks, gaps, and weaknesses. Covered and concealed routes were used to approach enemy areas. Employed indirect fire to support attack. Penetrated enemy defenses. Destroyed equipment and supplies, inflicted casualties, isolated the support base, and blocked reinforcements. The enemy unit was forced to displace.

COMPANY

TASK: Conduct Chemical Reconnaissance (03-3-C225.34-0001)

(<u>FM 3-19</u>) (ARM PH-32) (FM 3-100)

(FM 3-3) (FM 3-5)

ITERATION: 1M 2M 3M 4M 5M (Circle)

COMMANDER/LEADER ASSESSMENT: T P U (Circle)

CONDITIONS: The platoon is conducting operations in an area where chemical warfare has been initiated and needs to determine the presence of chemical hazards in the area of operational concern. The commander receives a mission that identifies priority areas. This task is always performed in MOPP4.

TASK STANDARDS: The platoon identified, marked, and ensured the battalion command post knew the location of all chemical agents in the assigned reconnaissance area. The location of contamination was marked and recorded within 100 meters accuracy of actual location.

TASK STEPS AND PERFORMANCE MEASURES	GO	NO-GO
* 1. Issue guidance to subordinate leaders.		
 * 2. Begin preparations for the chemical reconnaissance. a. Perform map reconnaissance of the route and specific area for reconnaissance. b. Determine reconnaissance technique to use. c. Plan for decontamination following the reconnaissance operation (if decontamination is necessary). * NOTE: Ensure decontaminants and additional MOPP gear are available for decontamination following the reconnaissance operation. d. Coordinate for fire support (indirect or attack helicopter if available). e. Brief personnel on proper reporting and recording procedures. f. Issue operations order or fragmentary order to subordinate leaders. 		
 3. Prepare for chemical reconnaissance mission. a. Prepare vehicle and equipment for chemical reconnaissance. b. Perform precombat checks on vehicles and equipment. c. Load chemical agent detection equipment. NOTE: Chemical detection equipment should include: M8A1 automatic chemical agent alarm; M256A1 detector kit; M8 and M9 detector paper; M272 water test kit. d. Remove all external gear and equipment not needed or required for the mission. e. Attach M9 paper to troops and vehicles. f. Cover exposed equipment with plastic or canvas.		
 4. Conduct the chemical reconnaissance. a. Use proper movement techniques in accordance with mission, equipment, terrain, troops-time and civilian considerations. b. Use chemical agent detection equipment and paper to locate contamination around and within the designated area. 		

TASK STEPS AND PERFORMANCE MEASURES	GO	NO-GO
 c. Maintain 25 to 100 meter intervals spread across the axis of advance, depending on terrain. d. Stop vehicles at selected intervals or in areas with visual indications of a chemical attack to check for contamination. e. Check the area for the following visual indications of chemical contamination: (1) Dead/discolored vegetation (2) Discolored soil (3) Unusual liquid droplets (4) Oily film on water (5) Craters caused by bursting munitions (6) Absence of insect life (7) Dead animals/birds f. Submit NBC-4 chemical report of findings to higher headquarters. g. Mark contaminated area in accordance with OPORD or standing operating procedures instructions. 		
 * 5. Coordinate the reconnaissance recovery operations. a. Check personnel and vehicles for contamination. b. Segregate contaminated personnel and equipment. c. Move to preselected decontamination site if necessary. d. Coordinate for hasty decontamination if necessary. e. Coordinate for deliberate decontamination to include reconstitution if applicable. 		
Conducts reconnaissance recovery operations. e. Conduct operational decontamination (if necessary).		
7. Move to a designated location or return to higher headquarters for debriefing.		

TASK PERFORMANCE / EVALUATION SUMMARY BLOCK							
ITERATION 1M 2M 3M 4M 5M TOTAL						TOTAL	
TOTAL TASK STEPS EVALUATED							
TOTAL TASK STEPS "GO"							
TRAINING STATUS "GO"/"NO-GO"							

[&]quot;*" indicates a leader task step.

Task Number	Task Title	References
031-503-1013(SL1)	DECONTAMINATE YOURSELF AND	STP 21-1-SMCT
	INDIVIDUAL EQUIPMENT USING	
	CHEMICAL DECONTAMINATING KITS	
031-503-1015(SL1)	PROTECT YOURSELF FROM NBC	STP 21-1-SMCT
	INJURY/CONTAMINATION WITH THE	
	APPROPRIATE MISSION-ORIENTED	
	PROTECTIVE POSTURE (MOPP) GEAR	
031-503-1019(SL1)	REACT TO CHEMICAL OR BIOLOGICAL	STP 21-1-SMCT
	HAZARD OR ATTACK	

Task Number	Task Title	References
031-503-1023(SL2)	PROTECT YOURSELF FROM NBC INJURY/CONTAMINATION WHEN CHANGING MISSION-ORIENTED	STP 21-24-SMCT
031-503-1035(SL1)	PROTECTIVE POSTURE (MOPP) GEAR PROTECT YOURSELF FROM CHEMICAL/BIOLOGICAL CONTAMINATION USING YOUR ASSIGNED PROTECTIVE	STP 21-1-SMCT
031-503-1036(SL1)	MASK MAINTAIN YOUR ASSIGNED PROTECTIVE MASK	STP 21-1-SMCT
031-503-1037(SL1)	DETECT CHEMICAL AGENTS USING M8 OR M9 DETECTOR PAPER	STP 21-1-SMCT
031-503-2001(SL2)	IDENTIFY CHEMICAL AGENTS USING M256-SERIES CHEMICAL AGENT DETECTOR KIT	STP 21-24-SMCT
031-503-3002(SL2)	CONDUCT UNMASKING PROCEDURES	STP 21-24-SMCT
031-503-3004(SL2)	SUPERVISE THE CROSSING OF A CONTAMINATED AREA	STP 21-24-SMCT
031-503-3008(SL2)	IMPLEMENT MISSION-ORIENTED PROTECTIVE POSTURE	STP 21-24-SMCT
031-503-3010(SL2)	SUPERVISE EMPLOYMENT OF NUCLEAR, BIOLOGICAL, OR CHEMICAL MARKERS	STP 21-24-SMCT
031-506-1053(SL2)	REPORT NBC INFORMATION USING NBC 4 REPORT	STP 21-24-SMCT
071-326-0503(SL1)	Move Over, Through, or Around Obstacles (Except Minefields)	STP 21-1-SMCT
850-001-2000(SL2)	Employ Accident Prevention Measures and Risk Mgt Process	STP 21-24-SMCT
850-001-3001(SL3)	Control Mission Safety Hazard	STP 21-24-SMCT
850-001-4001 (SL4)	Integrate Risk Mgt Into Platoon	STP 21-24-SMCT

SUPPORTING COLLECTIVE TASKS: NONE

OPFOR TASKS AND STANDARDS

TASK: Conduct Electronic Warfare (34-OPFOR-1012)

CONDITION: OPFOR employs collection and direction finding assets (ground and air), to monitor and locate enemy forces.

STANDARD: The positions of enemy command, intelligence, and logistics units were located. The locations of the positions were forwarded to OPFOR headquarters. Jamming signals were used against enemy radio receivers. Enemy radio nets were monitored and all information of intelligence value was reported to OPFOR HQ.

TASK: Conduct Aerial Reconnaissance (34-OPFOR-1007)

CONDITION: OPFOR HQ requires intelligence on the location and identification of enemy elements. Aircraft is dispatched to take photographs and conduct a visual inspection of enemy area.

STANDARD: Located and photographed enemy positions in assigned sectors, to include: support and storage bases and command and control facilities. Visual checks were conducted when possible. The enemy was not engaged. Priority Intelligence Requests and other Information Requirements were reported to OPFOR HQ.

TASK: Conduct Hasty Ambush (34-OPFOR-1003)

CONDITION: OPFOR element is moving in a concealed area when an enemy element is reported moving along an adjacent route.

STANDARD: The ambush site was prepared before the arrival of enemy element. The enemy force was surprised and casualties were inflicted within the designated kill zone. Delayed enemy march element from reaching its specified destination. Withdrew, on order, within two minutes of ambush initiation. Reported results of mission to headquarters.

TASK: Conduct Deliberate Ambush (34-OPFOR-1004)

CONDITION: OPFOR element is operating along an enemy major supply route. Intelligence has reported an enemy convoy approaching the element. Headquarters has ordered complete destruction of the march element. The march element is approximately fifteen minutes from the ambush point. OPFOR element possesses automatic weapons, anti-armor weapons, and command detonated mines.

STANDARD: Prepared ambush site before arrival of enemy convoy. Surprised enemy forces. Forced enemy march element to halt in kill zone. Killed, wounded, or captured enemy personnel and destroyed all vehicles and equipment. Consolidated and withdrew from the area on order. Results of the mission were reported to headquarters.

TASK: Conduct Air Attacks (34-OPFOR-1006)

CONDITION: OPFOR elements in the rear area have forwarded the coordinates of enemy facilities/elements. OPFOR aircraft have been dispatched to attack enemy installations or convoys.

STANDARD: Support sites, command and control facilities, and/or convoys were located. Attack runs on designated targets were conducted. Enemy equipment, supplies, and vehicles were destroyed and enemy personnel were killed.

TASK: Conduct Sniper Operations (34-OPFOR-1005)

CONDITION: OPFOR element has received a sniper mission from headquarters. Snipers are assigned missions in the enemy rear area along major supply routes and near support sites.

STANDARD: Infiltrated enemy area of operations and set up a well concealed location. Vehicle drivers or personnel on foot were engaged with short bursts of semiautomatic fire. Selected targets were killed or wounded. Prevented position from being discovered and evacuated the area without being detected. Results of the operation were reported to OPFOR headquarters.

TASK: Conduct Raid (34-OPFOR-1009)

CONDITION: OPFOR element has occupied an objective rally point and has orders to conduct a raid on a rear area base.

STANDARD: Enemy forces were surprised. Assaulted enemy support base and accomplished assigned tasks. Specified equipment and supplies were destroyed. Decisive engagement was avoided. All personnel were withdrawn from the area within the prescribed time. The collected intelligence data satisfied the Priority Intelligence Requirements.

ELEMENTS: COMPANY

COMPANY HEADQUARTERS

TASK: Cross a Chemically Contaminated Area (03-3-C226.34-0001)

(FM 3-3)

ITERATION: 1M 2M 3M 4M 5M (Circle)

COMMANDER/LEADER ASSESSMENT: T P U (Circle)

CONDITIONS: Time and mission dictate a contaminated area cannot be bypassed without unacceptable delay. The platoon has sufficient time to cross and decontaminate itself. Approximate boundary of the contaminated area is known or marked. This task is always performed in MOPP4.

TASK STANDARDS: The platoon crossed a contaminated area without sustaining casualties from a chemical agent.

TASK STEPS AND PERFORMANCE MEASURES	GO	NO-GO
 * 1. Select a route. a. Use NBC-5 (Chemical) report and/or recon reports to select a route. b. Select route that minimizes exposure consistent with the mission. c. Obtain route clearance and approval. 		
 2. Prepare for crossing the area. a. Assume MOPP-4 for crossing the area. b. Ensure all drivers, vehicle commanders, and leaders know route of march and/or have strip maps. c. Button up vehicles (mounted movement). d. Place externally stored equipment inside or cover with available material. e. Attach M9 detector paper to personnel and vehicles to provide warning of contamination. 		
 3. Cross the area. a. Avoid low ground, overhanging branches, and brush to the extent allowed by the tactical situation. b. Conduct dismounted movement, if necessary, as rapidly as possible. c. Cross area as quickly and carefully as possible. 		
4. Exit the contaminated area. a. Check for casualties. b. Report casualties (if applicable). c. Conduct necessary decontamination. d. Continue the mission.		

TASK PERFORMANCE / EVALUATION SUMMARY BLOCK							
ITERATION 1M 2M 3M 4M 5M TOTAL						TOTAL	
TOTAL TASK STEPS EVALUATED							
TOTAL TASK STEPS "GO"							
TRAINING STATUS "GO"/"NO-GO"							

[&]quot;*" indicates a leader task step.

Task Number	Task Title	References
031-503-1013(SL1)	DECONTAMINATE YOURSELF AND	STP 21-1-SMCT
	INDIVIDUAL EQUIPMENT USING	
024 502 4045(\$1.4)	CHEMICAL DECONTAMINATING KITS PROTECT YOURSELF FROM NBC	CTD 24.4 CMCT
031-503-1015(SL1)	INJURY/CONTAMINATION WITH THE	STP 21-1-SMCT
	APPROPRIATE MISSION-ORIENTED	
	PROTECTIVE POSTURE (MOPP) GEAR	
031-503-1019(SL1)	REACT TO CHEMICAL OR BIOLOGICAL	STP 21-1-SMCT
004 500 4000(01.0)	HAZARD OR ATTACK	OTD 04 04 OMOT
031-503-1023(SL2)	PROTECT YOURSELF FROM NBC INJURY/CONTAMINATION WHEN	STP 21-24-SMCT
	CHANGING MISSION-ORIENTED	
	PROTECTIVE POSTURE (MOPP) GEAR	
031-503-1035(SL1)	PROTECT YOURSELF FROM	STP 21-1-SMCT
	CHEMICAL/BIOLOGICAL CONTAMINATION	
	USING YOUR ASSIGNED PROTECTIVE MASK	
031-503-1036(SL1)	MAINTAIN YOUR ASSIGNED PROTECTIVE	STP 21-1-SMCT
33. 333 .333(32.)	MASK	· · · · · · · · · · · · · · · · · · ·
031-503-1037(SL1)	DETECT CHEMICAL AGENTS USING M8	STP 21-1-SMCT
004 500 0004/010)	OR M9 DETECTOR PAPER	OTD 04 04 ONOT
031-503-2001(SL2)	IDENTIFY CHEMICAL AGENTS USING M256-SERIES CHEMICAL AGENT	STP 21-24-SMCT
	DETECTOR KIT	
031-503-3002(SL2)	CONDUCT UNMASKING PROCEDURES	STP 21-24-SMCT
031-503-3004	SUPERVISE THE CROSSING OF A	STP 21-24-SMCT
004 700 0004/010)	CONTAMINATED AREA	OTD 04 04 0140T
031-503-3004(SL2)	SUPERVISE THE CROSSING OF A CONTAMINATED AREA	STP 21-24-SMCT
031-503-3008(SL2)	IMPLEMENT MISSION-ORIENTED	STP 21-24-SMCT
001 000 0000(012)	PROTECTIVE POSTURE	011 21 21 0W01
031-503-3010(SL2)	SUPERVISE EMPLOYMENT OF NUCLEAR,	STP 21-24-SMCT
004 500 4050(01.0)	BIOLOGICAL, OR CHEMICAL MARKERS	OTD 04 04 ONOT
031-506-1053(SL2)	REPORT NBC INFORMATION USING NBC 4 REPORT	STP 21-24-SMCT
04-3303.01-0034	Navigate Using a Map and Compass	STP 21-II-MQS
	Transgate Comig a map and Compace	STP 21-I-MQS
071-326-0503(SL1)	Move Over, Through, or Around Obstacles	STP 21-1-SMCT
074 000 4000(01.4)	(Except Minefields)	OTD 04 4 OMOT
071-329-1006(SL1)	Navigate from One Point on the Ground to Another Point While Dismounted	STP 21-1-SMCT
071-329-1030(SL1)	Navigate from One Point on the Ground to	STP 21-1-SMCT
0.1 020 1000(02.1)	Another Point While Mounted	
081-831-1000(SL1)	EVALUATE A CASUALTY	STP 21-1-SMCT
081-831-1044(SL1)	PERFORM FIRST AID FOR NERVE AGENT	STP 21-1-SMCT
081-831-1054(SL2)	INJURY EVACUATE CASUALTIES	STP 21-24-SMCT
805C-PAD-2060(SL2)	Report Casualties	STP 21-24-SMCT STP 21-24-SMCT
850-001-2000(SL2)	Employ Accident Prevention Measures and	STP 21-24-SMCT
, ,	Risk Mgt Process	
850-001-3001(SL3)	Control Mission Safety Hazard	STP 21-24-SMCT
850-001-4001(SL4)	Integrate Risk Mgt Into Platoon	STP 21-24-SMCT

SUPPORTING COLLECTIVE TASKS: NONE

OPFOR TASKS AND STANDARDS

TASK: Disrupt Enemy Movement and Operations Using Persistent and Non-Persistent Chemical Weapons (34-OPFOR-1001)

CONDITION: Conventional artillery weapons or aircraft are available to deliver chemical weapons. Routes and key bases in the rear area have been selected.

STANDARD: Chemical agents were delivered into targeted areas. The movement of enemy supplies and equipment to forward areas was delayed by disrupting command and control systems. Enemy movement was successfully channeled into predesignated ambush areas. Enemy supplies and equipment were contaminated. A high rate of casualties were inflicted on enemy forces.

TASK: Conduct Aerial Reconnaissance (34-OPFOR-1007)

CONDITION: OPFOR HQ requires intelligence on the location and identification of enemy elements. Aircraft is dispatched to take photographs and conduct a visual inspection of enemy area.

STANDARD: Located and photographed enemy positions in assigned sectors, to include: support and storage bases and command and control facilities. Visual checks were conducted when possible. The enemy was not engaged. Priority Intelligence Requests and other Information Requirements were reported to OPFOR HQ.

TASK: Conduct Hasty Ambush (34-OPFOR-1003)

CONDITION: OPFOR element is moving in a concealed area when an enemy element is reported moving along an adjacent route.

STANDARD: The ambush site was prepared before the arrival of enemy element. The enemy force was surprised and casualties were inflicted within the designated kill zone. Delayed enemy march element from reaching its specified destination. Withdrew, on order, within two minutes of ambush initiation. Reported results of mission to headquarters.

TASK: Conduct Deliberate Ambush (34-OPFOR-1004)

CONDITION: OPFOR element is operating along an enemy major supply route. Intelligence has reported an enemy convoy approaching the element. Headquarters has ordered complete destruction of the march element. The march element is approximately fifteen minutes from the ambush point. OPFOR element possesses automatic weapons, anti-armor weapons, and command detonated mines.

STANDARD: Prepared ambush site before arrival of enemy convoy. Surprised enemy forces. Forced enemy march element to halt in kill zone. Killed, wounded, or captured enemy personnel and destroyed all vehicles and equipment. Consolidated and withdrew from the area on order. Results of the mission were reported to headquarters.

TASK: Conduct Air Attacks (34-OPFOR-1006)

CONDITION: OPFOR elements in the rear area have forwarded the coordinates of enemy facilities/elements. OPFOR aircraft have been dispatched to attack enemy installations or convoys.

STANDARD: Support sites, command and control facilities, and/or convoys were located. Attack runs on designated targets were conducted. Enemy equipment, supplies, and vehicles were destroyed and enemy personnel were killed.

TASK: Conduct Sniper Operations (34-OPFOR-1005)

CONDITION: OPFOR element has received a sniper mission from headquarters. Snipers are assigned missions in the enemy rear area along major supply routes and near support sites.

STANDARD: Infiltrated enemy area of operations and set up a well concealed location. Vehicle drivers or personnel on foot were engaged with short bursts of semiautomatic fire. Selected targets were killed or wounded. Prevented position from being discovered and evacuated the area without being detected. Results of the operation were reported to OPFOR headquarters.

COMPANY

TASK: Camouflage Vehicles and Equipment (05-2-C301.34-0001)

(FM 20-3)

ITERATION: 1 2 3 4 5 M (Circle)

COMMANDER/LEADER ASSESSMENT: T P U (Circle)

CONDITIONS: The enemy has air and ground surveillance capability, to include infrared sensors. Camouflage resources are available. Some iterations of this task should be performed in MOPP4.

TASK STANDARDS: Vehicles, equipment, and individual fighting positions were camouflaged so they could not be detected. The element's location or identity could not be determined through aerial photographs or ground surveillance radar.

TASK STEPS AND PERFORMANCE MEASURES	GO	NO-GO
 * 1. Select concealed vehicle positions and traffic routes. a. Ensure vehicle operators: use concealed routes whenever possible; follow and parallel hedges, woods, fences, cultivated fields, and other natural terrain features. b. Ensure vehicle's track signature continues past the park location to another logical spot. 		
 2. Maneuver vehicles along concealed routes. a. Use existing tracks. b. Avoid movement near terrain features (such as hilltops and road intersections) that may be used as reference point by enemy ground and aerial fires. c. Obliterate vehicle tracks where they turn to conceal vehicle positions. 		
 3. Conceal vehicles and equipment. a. Position vehicles under natural cover or in shadows. b. Position vehicles so the shape blends with surroundings. c. Use natural materials to break up and combine with a shape or shadow. d. Blend natural materials with the surrounding area. e. Replace cut vegetation when it withers or changes color. f. Use nets to create shadows. g. Use camouflage screening systems to enhance natural materials. h. Keep heat source (generators, engines, and mess area) under screening systems, even when using natural concealment. i. Cover shiny object such as windshields, headlights, cab windows, and wet vehicle bodies. j. Dig in (if in desert or open terrain) when the situation permits. k. Conceal vehicle track signatures in snow covered terrain. l. Disguise vehicle track equipment to change appearance or to resemble something of lesser or greater threat to the enemy. 		
 * 4. Enforce camouflage discipline. a. Ensure the unit's activities do not change the area's appearance or reveals the presence of military equipment. b. Enforce measures to maintain blackout conditions at night. c. Ensure measures are taken to eliminate/reduce noise by muffling or masking with terrain, defilading positions, or shields. 		

TASK STEPS AND PERFORMANCE MEASURES	GO	NO-GO
d. Ensure the prompt and complete police of debris or spoil from the area.		
 * 5. Know when opposing force surveillance is overhead. a. Receive information from higher headquarters. b. Disseminate information to subordinates. c. Incorporate information into the tactical plan. 		

TASK PERFORMANCE / EVALUATION SUMMARY BLOCK							
ITERATION	1	2	3	4	5	M	TOTAL
TOTAL TASK STEPS EVALUATED							
TOTAL TASK STEPS "GO"							
TRAINING STATUS "GO"/"NO-GO"							

[&]quot;*" indicates a leader task step.

Task Number	Task Title	References
052-191-1361(SL1)	CAMOUFLAGE YOURSELF AND YOUR	STP 21-1-SMCT
	INDIVIDUAL EQUIPMENT	
052-191-1362(SL1)	CAMOUFLAGE EQUIPMENT	STP 21-1-SMCT
071-331-0815(SL1)	Practice Noise, Light, and Litter Discipline	STP 21-1-SMCT
301-371-1050(SL1)	IMPLEMENT OPERATIONS SECURITY	STP 21-1-SMCT
	(OPSEC) MEASURES	
850-001-2000(SL2)	Employ Accident Prevention Measures and	STP 21-24-SMCT
	Risk Mgt Process	
850-001-3001(SL3)	Control Mission Safety Hazard	STP 21-24-SMCT
850-001-4001(SL4)	Integrate Risk Mgt Into Platoon	STP 21-24-SMCT

SUPPORTING COLLECTIVE TASKS: NONE

OPFOR TASKS AND STANDARDS

TASK: Conduct Aerial Reconnaissance (34-OPFOR-1007)

CONDITION: OPFOR HQ requires intelligence on the location and identification of enemy elements. Aircraft is dispatched to take photographs and conduct a visual inspection of enemy area.

STANDARD: Located and photographed enemy positions in assigned sectors, to include: support and storage bases and command and control facilities. Visual checks were conducted when possible. The enemy was not engaged. Priority Intelligence Requests and other Information Requirements were reported to OPFOR HQ.

TASK: Gather Intelligence (34-OPFOR-1008)

CONDITION: OPFOR elements, operating in the rear area, are planning attacks on enemy bases. Information is needed before plans are finalized.

STANDARD: All Priority Intelligence Requests and other intelligence requirements were identified. Passed through any outpost, defensive wire, or warning device undetected. Moved to an observation point that offered cover and concealment and was close enough to gather required information. Gathered data which answered intelligence requirements. Withdrew from area undetected. All information of value was reported to OPFOR headquarters.

TASK: Conduct Electronic Warfare (34-OPFOR-1012)

CONDITION: OPFOR employs collection and direction finding assets (ground and air), to monitor and locate enemy forces.

STANDARD: The positions of enemy command, intelligence, and logistics units were located. The locations of the positions were forwarded to OPFOR headquarters. Jamming signals were used against enemy radio receivers. Enemy radio nets were monitored and all information of intelligence value was reported to OPFOR HQ.

TASK: Disrupt Enemy Movement and Operations Using Tactical Nuclear Weapons (34-OPFOR-1002)

CONDITION: Orders have been received to use tactical nuclear weapons in the enemy's rear. Key locations have been identified.

STANDARD: Tactical nuclear missiles were delivered on target. Movement of equipment and supplies was disrupted or delayed to forward areas. Enemy equipment and supplies were destroyed. A high rate of nuclear casualties was inflicted among enemy troops.

TASK: Counter Passage of Lines (34-OPFOR-1016)

CONDITION: Friendly units are in defense positions but are expected to attempt a passage of lines. Friendly forces have close air support and NBC capabilities. The OPFOR element receives orders to disrupt the friendly passage of lines.

STANDARD: The friendly force passage of lines was delayed by the OPFOR element for a minimum of two hours.

TASK: Conduct Hasty Ambush (34-OPFOR-1003)

CONDITION: OPFOR element is moving in a concealed area when an enemy element is reported moving along an adjacent route.

STANDARD: The ambush site was prepared before the arrival of enemy element. The enemy force was surprised and casualties were inflicted within the designated kill zone. Delayed enemy march element from reaching its specified destination. Withdrew, on order, within two minutes of ambush initiation. Reported results of mission to headquarters.

TASK: Disrupt Enemy Movement and Operations Using Persistent and Non-Persistent Chemical Weapons (34-OPFOR-1001)

CONDITION: Conventional artillery weapons or aircraft are available to deliver chemical weapons. Routes and key bases in the rear area have been selected.

STANDARD: Chemical agents were delivered into targeted areas. The movement of enemy supplies and equipment to forward areas was delayed by disrupting command and control systems. Enemy movement was successfully channeled into predesignated ambush areas. Enemy supplies and equipment were contaminated. A high rate of casualties were inflicted on enemy forces.

TASK: Maintain Contact (34-OPFOR-1011)

CONDITION: OPFOR element is tactically engaged with enemy base defense forces. Enemy forces are withdrawing under pressure.

STANDARD: The enemy forces were engaged decisively. As the enemy withdrew, the unit or force advanced maintaining contact.

TASK: Conduct Air Attacks (34-OPFOR-1006)

CONDITION: OPFOR elements in the rear area have forwarded the coordinates of enemy facilities/elements. OPFOR aircraft have been dispatched to attack enemy installations or convoys.

STANDARD: Support sites, command and control facilities, and/or convoys were located. Attack runs on designated targets were conducted. Enemy equipment, supplies, and vehicles were destroyed and enemy personnel were killed.

TASK: Conduct Sniper Operations (34-OPFOR-1005)

CONDITION: OPFOR element has received a sniper mission from headquarters. Snipers are assigned missions in the enemy rear area along major supply routes and near support sites.

STANDARD: Infiltrated enemy area of operations and set up a well concealed location. Vehicle drivers or personnel on foot were engaged with short bursts of semiautomatic fire. Selected targets were killed or wounded. Prevented position from being discovered and evacuated the area without being detected. Results of the operation were reported to OPFOR headquarters.

TASK: Attack (34-OPFOR-1010)

CONDITION: Enemy rear area support base has been located. PIR's and other intelligence requirements have been obtained by OPFOR patrols. Element has automatic and anti-armor weapons, and light mortars. Element is approximately the size of two platoons.

STANDARD: An attack plan was developed. An attack was initiated using a scheme of maneuver that exploited enemy flanks, gaps, and weaknesses. Covered and concealed routes were used to approach enemy areas. Employed indirect fire to support attack. Penetrated enemy defenses. Destroyed equipment and supplies, inflicted casualties, isolated the support base, and blocked reinforcements. The enemy unit was forced to displace.

TASK: Conduct Raid (34-OPFOR-1009)

CONDITION: OPFOR element has occupied an objective rally point and has orders to conduct a raid on a rear area base.

STANDARD: Enemy forces were surprised. Assaulted enemy support base and accomplished assigned tasks. Specified equipment and supplies were destroyed. Decisive engagement was avoided. All personnel were withdrawn from the area within the prescribed time. The collected intelligence data satisfied the Priority Intelligence Requirements.

ELEMENTS: COMPANY HEADQUARTERS

COMPANY

TASK: Disable Critical Equipment/Material (05-3-0210.34-0001)

(GTA 5-2-XX-10)

ITERATION: 1 2 3 4 5 M (Circle)

COMMANDER/LEADER ASSESSMENT: T P U (Circle)

CONDITIONS: An enemy assault threatens the platoon position. The platoon leader is ordered to evacuate the position and disable those items the platoon cannot haul or move. Some iterations of this

task should be performed in MOPP4.

TASK STANDARDS: The platoon disabled all critical items that could not be hauled or moved and evacuated the position.

TASK STEPS AND PERFORMANCE MEASURES	GO	NO-GO
 * 1. Prioritize equipment to disable. a. Use information in the unit standing operating procedures for guidance on disabling equipment. b. Identify critical equipment as communication (radios and keying material), transportation assets (tracked/wheeled vehicles) and intelligence and electronic warfare equipment. c. Prioritize disabling of the equipment based on its value to the enemy. 		
 * 2. Determine the best method for disabling tracked and wheeled vehicles and direct unit members to: a. Smash vital elements, such as the gearbox, starter battery, engine block, transmission, instrument panel, and any communications equipment. b. Drain the hydraulic system and cut hoses. c. Use a bayonet or other cutting tool to slash all tires. d. Drain the oil, and run the engine until it seizes. e. Use explosives to disable transportation assets (such as tracked/wheeled vehicles and trailers). 		
* 3. Determine the best available method for disabling communication and intelligence and electronic warfare equipment.		
4. Disable critical equipment during the evacuation IAW the platoon leader's plan. a. Smash vital elements using an ax, pick, sledgehammer, or any heavy implement. Smash all dials, knobs, and gauges, and demolish all antennas. b. Use explosives (if available) to disable communication equipment.		
* 5. Submit status reports to the company IAW the unit standing operating procedures.		

TASK PERFORMANCE / EVALUATION SUMMARY BLOCK							
ITERATION	1	2	3	4	5	М	TOTAL
TOTAL TASK STEPS EVALUATED							
TOTAL TASK STEPS "GO"							
TRAINING STATUS "GO"/"NO-GO"							

[&]quot;*" indicates a leader task step.

Task Number	Task Title	References
301-371-1050(SL1)	IMPLEMENT OPERATIONS SECURITY	STP 21-1-SMCT
301-371-1052(SL1)	(OPSEC) MEASURES PROTECT CLASSIFIED INFORMATION	STP 21-1-SMCT
001 011 1002(021)	AND MATERIAL	011 21 1 001
805C-PAD-3591(SL3	Protect Classified Information and Materials	STP 21-24-SMCT
850-001-2000(SL2)	Employ Accident Prevention Measures and Risk Mgt Process	STP 21-24-SMCT
850-001-3001(SL3)	Control Mission Safety Hazard	STP 21-24-SMCT
850-001-4001(SL4)	Integrate Risk Mgt Into Platoon	STP 21-24-SMCT

SUPPORTING COLLECTIVE TASKS: NONE

OPFOR TASKS AND STANDARDS

TASK: Maintain Contact (34-OPFOR-1011)

CONDITION: OPFOR element is tactically engaged with enemy base defense forces. Enemy forces are withdrawing under pressure.

STANDARD: The enemy forces were engaged decisively. As the enemy withdrew, the unit or force advanced maintaining contact.

TASK: Disrupt Enemy Movement and Operations Using Persistent and Non-Persistent Chemical Weapons (34-OPFOR-1001)

CONDITION: Conventional artillery weapons or aircraft are available to deliver chemical weapons. Routes and key bases in the rear area have been selected.

STANDARD: Chemical agents were delivered into targeted areas. The movement of enemy supplies and equipment to forward areas was delayed by disrupting command and control systems. Enemy movement was successfully channeled into predesignated ambush areas. Enemy supplies and equipment were contaminated. A high rate of casualties were inflicted on enemy forces.

TASK: Conduct Raid (34-OPFOR-1009)

CONDITION: OPFOR element has occupied an objective rally point and has orders to conduct a raid on a rear area base.

STANDARD: Enemy forces were surprised. Assaulted enemy support base and accomplished assigned tasks. Specified equipment and supplies were destroyed. Decisive engagement was avoided. All personnel were withdrawn from the area within the prescribed time. The collected intelligence data satisfied the Priority Intelligence Requirements.

ELEMENTS: COMPANY HEADQUARTERS

COMPANY

TASK: Construct Wire Entanglements (05-3-0301.34-0001)

(<u>5660-00-921-5561</u>) (FM 5-100) (FM 5-102)

(FM 5-34)

ITERATION: 1 2 3 4 5 M (Circle)

COMMANDER/LEADER ASSESSMENT: T P U (Circle)

CONDITIONS: The commander orders the construction of wire entanglements to enhance the terrain in support of the defensive scheme. The squad has wire obstacle materials available. Some iterations of this task should be performed in MOPP4.

TASK STANDARDS: The obstacles blocked, channelized, or delayed the enemy and forced it to change its scheme of maneuver, In Accordance With (IAW) the maneuver commander's intent. The time required to perform this task is increased when conducting it in mission oriented protective posture-4 (MOPP-4).

TASK STEPS AND PERFORMANCE MEASURES	GO	NO-GO
 * 1. Prepare to construct a wire entanglement. Reconnoiter the site to consider needed security, potential action on contact, and the accessibility of materials. Organize the work party. 		
* 2. Site the obstacle between existing or reinforcing obstacles to prevent bypass. The obstacle is covered by direct or indirect fire, out of grenade range (40 to 100 meters) from friendly positions, irregular in shape, and denies cover to breaching enemy forces.		
3. Construct triple standard concertina. a. Work from the enemy to friendly side. b. Space pickets at 3.8 meter (five pace) intervals (stagger rear row). NOTE: one meter = 1.3 paces. c. Secure the bottom concertina rolls with horizontal wire. d. Anchor the end pickets 1.5 meters (two paces) from end. e. Secure the top concertina roll with wire at 3.8 meter (five pace) intervals. f. Complete within the time standard of: one squad-hour per 100 meters in daylight; two squad-hours per 100 meters during darkness.		
 4. Construct a knife rest. a. Prepare a knife rest three to five meters in length. b. Secure the knife rest to the ground (three to five meters between cross members, a minimum of one meter in height, and tightly lashed together). c. Complete within the time standard of: one squad-hour per knife rest for daytime; two squad-hours per knife rest during darkness. 		
 5. Construct a double-apron. a. Lay the fence center line. b. Space long pickets at 3.0 meter (four pace) intervals. c. Space anchor pickets at 1.5 meters (two paces) each way from the center line and midway between long pickets. d. Install all wires (12) working from the enemy side to friendly side. e. Tie wire (as a minimum at the beginning and end of each roll). 		

TASK STEPS AND PERFORMANCE MEASURES	GO	NO-GO
f. Complete within the time standard of: three squad hours per 100 meters for daytime; 4.5 squad hours per 100 meters during darkness.		
 6. Construct a concertina roadblock. a. Space pickets at 3.8 meter (five pace) intervals. b. Place concertina wire on pickets. c. Anchor horizontal wires to anchor stakes 1.5 meters (two paces) from each 		
end of the concertina wire. d. Ensure the obstacle is no less than 10 meters deep.		
 e. Complete within the time standard of: for every entanglement 15 meters wide and 10 meters deep, allow one squad-hour during daytime and two squad-hours during darkness. 		
* 7. Submit intermediate status and completion reports to higher headquarters.		

TASK PERFORMANCE / EVALUATION SUMMARY BLOCK							
ITERATION	1	2	3	4	5	M	TOTAL
TOTAL TASK STEPS EVALUATED							
TOTAL TASK STEPS "GO"							
TRAINING STATUS "GO"/"NO-GO"							

[&]quot;*" indicates a leader task step.

Task Number	Task Title	References
01-1940.00-1001	Supervise Construction of Obstacles	STP 21-II-MQS
	•	STP 21-I-MQS
052-195-3066(SL3)	DIRECT CONSTRUCTION OF	STP 21-24-SMCT
	NONEXPLOSIVE OBSTACLES	
159-200-2020(SL4)	Integrate threat capabilities into mission	STP 21-24-SMCT
	planning.	
850-001-2000(SL2)	Employ Accident Prevention Measures and	STP 21-24-SMCT
	Risk Mgt Process	
850-001-3001(SL3)	Control Mission Safety Hazard	STP 21-24-SMCT
850-001-4001(SL4)	Integrate Risk Mgt Into Platoon	STP 21-24-SMCT

SUPPORTING COLLECTIVE TASKS: NONE

OPFOR TASKS AND STANDARDS

TASK: Gather Intelligence (34-OPFOR-1008)

CONDITION: OPFOR elements, operating in the rear area, are planning attacks on enemy bases. Information is needed before plans are finalized.

STANDARD: All Priority Intelligence Requests and other intelligence requirements were identified. Passed through any outpost, defensive wire, or warning device undetected. Moved to an observation point that offered cover and concealment and was close enough to gather required information. Gathered data which answered intelligence requirements. Withdrew from area undetected. All information of value was reported to OPFOR headquarters.

TASK: Disrupt Enemy Movement and Operations Using Tactical Nuclear Weapons (34-OPFOR-1002)

CONDITION: Orders have been received to use tactical nuclear weapons in the enemy's rear. Key locations have been identified.

STANDARD: Tactical nuclear missiles were delivered on target. Movement of equipment and supplies was disrupted or delayed to forward areas. Enemy equipment and supplies were destroyed. A high rate of nuclear casualties was inflicted among enemy troops.

TASK: Conduct Aerial Reconnaissance (34-OPFOR-1007)

CONDITION: OPFOR HQ requires intelligence on the location and identification of enemy elements. Aircraft is dispatched to take photographs and conduct a visual inspection of enemy area.

STANDARD: Located and photographed enemy positions in assigned sectors, to include: support and storage bases and command and control facilities. Visual checks were conducted when possible. The enemy was not engaged. Priority Intelligence Requests and other Information Requirements were reported to OPFOR HQ.

TASK: Conduct Hasty Ambush (34-OPFOR-1003)

CONDITION: OPFOR element is moving in a concealed area when an enemy element is reported moving along an adjacent route.

STANDARD: The ambush site was prepared before the arrival of enemy element. The enemy force was surprised and casualties were inflicted within the designated kill zone. Delayed enemy march element from reaching its specified destination. Withdrew, on order, within two minutes of ambush initiation. Reported results of mission to headquarters.

TASK: Breach an Obstacle (34-OPFOR-1015)

CONDITION: OPFOR lead element encounters an obstacle blocking its avenue of approach as it advances toward friendly forces.

STANDARD: OPFOR lead element breached the obstacle before the OPFOR main body reached the site.

TASK: Disrupt Enemy Movement and Operations Using Persistent and Non-Persistent Chemical Weapons (34-OPFOR-1001)

CONDITION: Conventional artillery weapons or aircraft are available to deliver chemical weapons. Routes and key bases in the rear area have been selected.

STANDARD: Chemical agents were delivered into targeted areas. The movement of enemy supplies and equipment to forward areas was delayed by disrupting command and control systems. Enemy movement was successfully channeled into predesignated ambush areas. Enemy supplies and equipment were contaminated. A high rate of casualties were inflicted on enemy forces.

TASK: Conduct Air Attacks (34-OPFOR-1006)

CONDITION: OPFOR elements in the rear area have forwarded the coordinates of enemy facilities/elements. OPFOR aircraft have been dispatched to attack enemy installations or convoys.

STANDARD: Support sites, command and control facilities, and/or convoys were located. Attack runs on designated targets were conducted. Enemy equipment, supplies, and vehicles were destroyed and enemy personnel were killed.

TASK: Conduct Sniper Operations (34-OPFOR-1005)

CONDITION: OPFOR element has received a sniper mission from headquarters. Snipers are assigned missions in the enemy rear area along major supply routes and near support sites.

STANDARD: Infiltrated enemy area of operations and set up a well concealed location. Vehicle drivers or personnel on foot were engaged with short bursts of semiautomatic fire. Selected targets were killed or wounded. Prevented position from being discovered and evacuated the area without being detected. Results of the operation were reported to OPFOR headquarters.

TASK: Conduct Raid (34-OPFOR-1009)

CONDITION: OPFOR element has occupied an objective rally point and has orders to conduct a raid on a rear area base.

STANDARD: Enemy forces were surprised. Assaulted enemy support base and accomplished assigned tasks. Specified equipment and supplies were destroyed. Decisive engagement was avoided. All personnel were withdrawn from the area within the prescribed time. The collected intelligence data satisfied the Priority Intelligence Requirements.

ELEMENTS: COMPANY

COMPANY HEADQUARTERS

TASK: Construct a Protective Obstacle (05-3-C230.34-0001)

(<u>FM 5-102</u>) (<u>FM 17-15</u>) (<u>FM 5-100</u>)

(FM 5-34)

ITERATION: 1 2 3 4 5 M (Circle)

COMMANDER/LEADER ASSESSMENT: T P U (Circle)

CONDITIONS: The platoon is conducting defensive or assembly area operations in a tactical environment and is stationary. There is a need to construct a protective obstacle across or along a probable threat avenue of approach. The company commander has authorized the construction of the obstacle. Sufficient time, manpower, and materials are available. Threat contact is not expected until after the "Defend No Later Than" time specified in the operations order or operations plan. Some iterations of this task should be performed in MOPP4.

TASK STANDARDS: The obstacle delayed, stopped, or channeled the enemy advance on the chosen avenue of approach. The time required to prepare is increased when conducting this task in mission oriented protective posture-4 (MOPP-4).

TASK STEPS AND PERFORMANCE MEASURES	GO	NO-GO
 * 1. Determine the location for the proposed obstacle. a. Conduct a reconnaissance to determine the most effective location for the obstacle. b. Base the decision on sitting the obstacle on likely threat avenues of approach. c. Ensure the proposed location can be continuously over watched by elements of the platoon. d. Ensure the proposed obstacle site ties into existing obstacles. e. Identify the type of obstacle to accomplish the commander's intent from the categories of: demolition, constructed, land mines, contamination, or expedient. 		
 * 2. Coordinate construction of the obstacle. a. Ensure obstacle complements other defensive measures. b. Ensure obstacle will not hamper the platoon's or company's scheme of maneuver. c. Report initiation of obstacle construction. d. Report completion of the obstacle. 		
 3. Emplace the obstacle. a. Emplace the obstacle to the specifications and location directed by the platoon leader. b. Continue work until the obstacle achieves the desired intent against the type of threat expected along the avenue. 		
 4. Continuously overmatch the obstacle. a. Detect and deny OPFOR attempts to recon the obstacle. b. Detect OPFOR attempts to breach the obstacle. c. Deny OPFOR breach of obstacle by the use of effective fire. 		

TASK PERFORMANCE / EVALUATION SUMMARY BLOCK							
ITERATION	1	2	3	4	5	M	TOTAL
TOTAL TASK STEPS EVALUATED							
TOTAL TASK STEPS "GO"							
TRAINING STATUS "GO"/"NO-GO"							

[&]quot;*" indicates a leader task step.

Task Number	Task Title	References
01-1940.00-1001	Supervise Construction of Obstacles	STP 21-II-MQS
		STP 21-I-MQS
052-195-3066(SL3)	DIRECT CONSTRUCTION OF	STP 21-24-SMCT
	NONEXPLOSIVE OBSTACLES	
071-008-0007(SL1)	Engage Targets with an M16A1 or M16A2	STP 21-1-SMCT
	Rifle Using an AN/PAS-13 Series Thermal	
	Sight	
071-010-0006(SL1)	Engage Targets with an M249 Machine Gun	STP 21-1-SMCT
071-315-2308(SL1)	Engage Targets with an M16A1 or M16A2	STP 21-1-SMCT
	Rifle Using a Night Vision Sight AN/PVS-4	
071-325-4425(SL1)	Employ an M18A1 Claymore Mine	STP 21-1-SMCT
071-326-5703(SL1)	Construct Individual Fighting Positions	STP 21-1-SMCT
071-326-5704(SL2)	Supervise Construction of a Fighting Position	STP 21-24-SMCT
071-326-5705(SL2)	Establish an Observation Post	STP 21-24-SMCT
071-331-0804(SL1)	Perform Surveillance Without the Aid of	STP 21-1-SMCT
	Electronic Devices	
071-331-0852	CLEAR A FIELD OF FIRE	STP 21-1-SMCT
071-410-0019(SL3)	Control Organic Fires	STP 21-24-SMCT
071-430-0002(SL2)	Conduct a Defense by a Squad	STP 21-24-SMCT
071-430-0006(SL4)	Conduct a Defense by a Platoon	STP 21-24-SMCT
071-710-0006(SL1)	Plan Use of Night Vision Devices	STP 21-1-SMCT
159-200-2020(SL4)	Integrate threat capabilities into mission	STP 21-24-SMCT
	planning.	
850-001-2000(SL2)	Employ Accident Prevention Measures and	STP 21-24-SMCT
	Risk Mgt Process	
850-001-3001(SL3)	Control Mission Safety Hazard	STP 21-24-SMCT
850-001-4001(SL4)	Integrate Risk Mgt Into Platoon	STP 21-24-SMCT

SUPPORTING COLLECTIVE TASKS: NONE

OPFOR TASKS AND STANDARDS

TASK: Gather Intelligence (34-OPFOR-1008)

CONDITION: OPFOR elements, operating in the rear area, are planning attacks on enemy bases. Information is needed before plans are finalized.

STANDARD: All Priority Intelligence Requests and other intelligence requirements were identified. Passed through any outpost, defensive wire, or warning device undetected. Moved to an observation point that offered cover and concealment and was close enough to gather required information. Gathered data which answered intelligence requirements. Withdrew from area undetected. All information of value was reported to OPFOR headquarters.

TASK: Disrupt Enemy Movement and Operations Using Tactical Nuclear Weapons (34-OPFOR-1002)

CONDITION: Orders have been received to use tactical nuclear weapons in the enemy's rear. Key locations have been identified.

STANDARD: Tactical nuclear missiles were delivered on target. Movement of equipment and supplies was disrupted or delayed to forward areas. Enemy equipment and supplies were destroyed. A high rate of nuclear casualties was inflicted among enemy troops.

TASK: Conduct Aerial Reconnaissance (34-OPFOR-1007)

CONDITION: OPFOR HQ requires intelligence on the location and identification of enemy elements. Aircraft is dispatched to take photographs and conduct a visual inspection of enemy area.

STANDARD: Located and photographed enemy positions in assigned sectors, to include: support and storage bases and command and control facilities. Visual checks were conducted when possible. The enemy was not engaged. Priority Intelligence Requests and other Information Requirements were reported to OPFOR HQ.

TASK: Conduct Hasty Ambush (34-OPFOR-1003)

CONDITION: OPFOR element is moving in a concealed area when an enemy element is reported moving along an adjacent route.

STANDARD: The ambush site was prepared before the arrival of enemy element. The enemy force was surprised and casualties were inflicted within the designated kill zone. Delayed enemy march element from reaching its specified destination. Withdrew, on order, within two minutes of ambush initiation. Reported results of mission to headquarters.

TASK: Breach an Obstacle (34-OPFOR-1015)

CONDITION: OPFOR lead element encounters an obstacle blocking its avenue of approach as it advances toward friendly forces.

STANDARD: OPFOR lead element breached the obstacle before the OPFOR main body reached the site.

TASK: Disrupt Enemy Movement and Operations Using Persistent and Non-Persistent Chemical Weapons (34-OPFOR-1001)

CONDITION: Conventional artillery weapons or aircraft are available to deliver chemical weapons. Routes and key bases in the rear area have been selected.

STANDARD: Chemical agents were delivered into targeted areas. The movement of enemy supplies and equipment to forward areas was delayed by disrupting command and control systems. Enemy movement was successfully channeled into predesignated ambush areas. Enemy supplies and equipment were contaminated. A high rate of casualties were inflicted on enemy forces.

TASK: Conduct Sniper Operations (34-OPFOR-1005)

CONDITION: OPFOR element has received a sniper mission from headquarters. Snipers are assigned missions in the enemy rear area along major supply routes and near support sites.

STANDARD: Infiltrated enemy area of operations and set up a well concealed location. Vehicle drivers or personnel on foot were engaged with short bursts of semiautomatic fire. Selected targets were killed or wounded. Prevented position from being discovered and evacuated the area without being detected. Results of the operation were reported to OPFOR headquarters.

TASK: Conduct Air Attacks (34-OPFOR-1006)

CONDITION: OPFOR elements in the rear area have forwarded the coordinates of enemy facilities/elements. OPFOR aircraft have been dispatched to attack enemy installations or convoys.

STANDARD: Support sites, command and control facilities, and/or convoys were located. Attack runs on designated targets were conducted. Enemy equipment, supplies, and vehicles were destroyed and enemy personnel were killed.

TASK: Conduct Raid (34-OPFOR-1009)

CONDITION: OPFOR element has occupied an objective rally point and has orders to conduct a raid on a rear area base.

STANDARD: Enemy forces were surprised. Assaulted enemy support base and accomplished assigned tasks. Specified equipment and supplies were destroyed. Decisive engagement was avoided. All personnel were withdrawn from the area within the prescribed time. The collected intelligence data satisfied the Priority Intelligence Requirements.

ELEMENTS: COMPANY HEADQUARTERS

COMPANY

ANAL & CNTRL TM

TASK: Prepare Crew Served Weapons Fighting Positions (05-5-0302.34-0001) (FM 7-7) (FM 23-67) (FM 7-20)

ITERATION: 1 2 3 4 5 M (Circle)

COMMANDER/LEADER ASSESSMENT: T P U (Circle)

CONDITIONS: The crew must construct a crew-served fighting position using organic equipment. The location of the fighting position is selected. Some iterations of this task should be performed in MOPP4.

TASK STANDARDS: The crew constructed a crew-served weapon fighting position which provided coverage of the sector of fire and the final protective fire line. It provided protection from direct and indirect fire. The position did not restrict the operational capability of the weapon system. The time required to perform this task is increased when conducting it in mission oriented protective posture-4 (MOPP-4).

Construct a machine gun position having a primary and secondary sector of fire.	GO	NO-GO
Report intermediate status and completion to the squad leader. a. Construct the position so the gun fires to the front or oblique (firing across the unit's front) with the oblique being the primary sector of fire. b. Dig the position in an inverted "T" shape with a firing platform in each corner. c. Use the tripod on the side with primary sector of fire and the bipod legs with the secondary sector of fire d. Use earth removed during construction of the position to provide frontal and flank protection if it does not interfere with sectors of fire. It should be high enough to cover both soldiers when operating the weapon. e. Shape the hole so both the gunner and assistant gunner can get to the weapon. f. Reduce the weapon's height by digging the tripod platform down as much as possible yet keep the weapon traversable across the entire sector of fire. g. When there is a three soldier crew for a machine gun, the ammunition bearer digs a one soldier fighting position to the flank. Connect this position to the gun position by a crawl trench. h. Dig the hole to armpit depth and slope the floor outward toward each end of the hole. i. Dig grenade sumps approximately the width and depth of one entrenching tool at both ends of the hole. j. Build an overhead cover over the middle of the position 18 inches thick when possible. k. If time permits, improve the position by adding cover, digging trenches to adjacent positions, and maintaining camouflage. l. Complete the position in seven man-hours without overhead cover, or 12		NO-GO
man-hours with overhead cover. 2. Construct a machine gun position without a secondary sector of fire. Report intermediate status and completion to the squad leader.		

TASK STEPS AND PERFORMANCE MEASURES	GO	NO-GO
 b. Construct the position following procedures in subtasks 1.d to 1.k. Complete it in six man-hours without overhead cover, or 11 man-hours with overhead cover. 		

TASK PERFORMANCE / EVALUATION SUMMARY BLOCK							
ITERATION	1	2	3	4	5	M	TOTAL
TOTAL TASK STEPS EVALUATED							
TOTAL TASK STEPS "GO"							
TRAINING STATUS "GO"/"NO-GO"							

[&]quot;*" indicates a leader task step.

Task Number	Task Title	References
052-191-1361(SL1)	CAMOUFLAGE YOURSELF AND YOUR INDIVIDUAL EQUIPMENT	STP 21-1-SMCT
071-022-0015(SL1)	Prepare a Range Card for a Caliber .50 M2 Machine Gun	STP 21-1-SMCT
071-312-3007(SL1)	Prepare a Range Card for an M60 Machine Gun	STP 21-1-SMCT
071-312-4032(SL1)	Prepare a Range Card for an M249 Machine Gun	STP 21-1-SMCT
071-326-5704(SL2)	Supervise Construction of a Fighting Position	STP 21-24-SMCT
071-331-0852	CLEAR A FIELD OF FIRE	STP 21-1-SMCT
071-430-0002(SL2)	Conduct a Defense by a Squad	STP 21-24-SMCT
071-430-0006(SL4)	Conduct a Defense by a Platoon	STP 21-24-SMCT
159-200-2020(SL4)	Integrate threat capabilities into mission planning.	STP 21-24-SMCT
850-001-2000(SL2)	Employ Accident Prevention Measures and Risk Mgt Process	STP 21-24-SMCT
850-001-3001(SL3)	Control Mission Safety Hazard	STP 21-24-SMCT
850-001-4001(SL4)	Integrate Risk Mgt Into Platoon	STP 21-24-SMCT

SUPPORTING COLLECTIVE TASKS: NONE

OPFOR TASKS AND STANDARDS

TASK: Conduct Raid (34-OPFOR-1009)

CONDITION: OPFOR element has occupied an objective rally point and has orders to conduct a raid on a rear area base.

STANDARD: Enemy forces were surprised. Assaulted enemy support base and accomplished assigned tasks. Specified equipment and supplies were destroyed. Decisive engagement was avoided. All personnel were withdrawn from the area within the prescribed time. The collected intelligence data satisfied the Priority Intelligence Requirements.

TASK: Disrupt Friendly Defensive Operations (34-OPFOR-1014)

CONDITION: Friendly forces are establishing local defensive positions and obstacles. OPFOR element receives orders to harass and disrupt these efforts. OPFOR has offensive air support and NBC weapons available.

STANDARD: OPFOR element located and penetrated friendly positions and caused a halt or disruption in work being completed on defenses.

TASK: Disrupt Enemy Movement and Operations Using Tactical Nuclear Weapons (34-OPFOR-1002)

CONDITION: Orders have been received to use tactical nuclear weapons in the enemy's rear. Key locations have been identified.

STANDARD: Tactical nuclear missiles were delivered on target. Movement of equipment and supplies was disrupted or delayed to forward areas. Enemy equipment and supplies were destroyed. A high rate of nuclear casualties was inflicted among enemy troops.

TASK: Conduct Aerial Reconnaissance (34-OPFOR-1007)

CONDITION: OPFOR HQ requires intelligence on the location and identification of enemy elements. Aircraft is dispatched to take photographs and conduct a visual inspection of enemy area.

STANDARD: Located and photographed enemy positions in assigned sectors, to include: support and storage bases and command and control facilities. Visual checks were conducted when possible. The enemy was not engaged. Priority Intelligence Requests and other Information Requirements were reported to OPFOR HQ.

TASK: Conduct Hasty Ambush (34-OPFOR-1003)

CONDITION: OPFOR element is moving in a concealed area when an enemy element is reported moving along an adjacent route.

STANDARD: The ambush site was prepared before the arrival of enemy element. The enemy force was surprised and casualties were inflicted within the designated kill zone. Delayed enemy march element from reaching its specified destination. Withdrew, on order, within two minutes of ambush initiation. Reported results of mission to headquarters.

TASK: Disrupt Enemy Movement and Operations Using Persistent and Non-Persistent Chemical Weapons (34-OPFOR-1001)

CONDITION: Conventional artillery weapons or aircraft are available to deliver chemical weapons. Routes and key bases in the rear area have been selected.

STANDARD: Chemical agents were delivered into targeted areas. The movement of enemy supplies and equipment to forward areas was delayed by disrupting command and control systems. Enemy movement was successfully channeled into predesignated ambush areas. Enemy supplies and equipment were contaminated. A high rate of casualties were inflicted on enemy forces.

TASK: Conduct Sniper Operations (34-OPFOR-1005)

CONDITION: OPFOR element has received a sniper mission from headquarters. Snipers are assigned missions in the enemy rear area along major supply routes and near support sites.

STANDARD: Infiltrated enemy area of operations and set up a well concealed location. Vehicle drivers or personnel on foot were engaged with short bursts of semiautomatic fire. Selected targets were killed or wounded. Prevented position from being discovered and evacuated the area without being detected. Results of the operation were reported to OPFOR headquarters.

TASK: Attack (34-OPFOR-1010)

CONDITION: Enemy rear area support base has been located. PIR's and other intelligence requirements have been obtained by OPFOR patrols. Element has automatic and anti-armor weapons, and light mortars. Element is approximately the size of two platoons.

STANDARD: An attack plan was developed. An attack was initiated using a scheme of maneuver that exploited enemy flanks, gaps, and weaknesses. Covered and concealed routes were used to approach enemy areas. Employed indirect fire to support attack. Penetrated enemy defenses. Destroyed equipment and supplies, inflicted casualties, isolated the support base, and blocked reinforcements. The enemy unit was forced to displace.

TASK: Conduct Air Attacks (34-OPFOR-1006)

CONDITION: OPFOR elements in the rear area have forwarded the coordinates of enemy facilities/elements. OPFOR aircraft have been dispatched to attack enemy installations or convoys.

STANDARD: Support sites, command and control facilities, and/or convoys were located. Attack runs on designated targets were conducted. Enemy equipment, supplies, and vehicles were destroyed and enemy personnel were killed.

ELEMENTS: COMPANY HEADQUARTERS

ANAL & CNTRL SPT ELE

COMPANY

TASK: Establish Company Defensive Position (07-2-C314.34-0001)

(<u>FM 7-10</u>) (FM 7-8)

ITERATION:12345M(Circle)COMMANDER/LEADER ASSESSMENT:TPU(Circle)

CONDITIONS: The company has received an OPORD/FRAGO (Operations Order/Fragmentary Order) mission requiring the unit to provide its own security and defense. Opposing force elements consisting of a motorized rifle company or airborne equivalent have been active in friendly rear areas. Some iterations of this task should be performed in MOPP4.

TASK STANDARDS: The company completed all preparations for the defense within the time specified by the OPORD. The company was not surprised by the OPFOR, suffered no casualties from friendly fire, and repelled OPFOR attacks. The time required to prepare is increased when conducting this task in MOPP 4.

TASK STEPS AND PERFORMANCE MEASURES	GO	NO-GO
 * 1. Develop a defensive plan in accordance with the OPORD/FRAGO. a. Establish sectors or boundaries for subordinate elements. b. Assign battle positions for company elements. c. Designate primary, alternate, and supplementary positions. d. Designate engagement areas. e. Develop fire support plan including target reference points forward, within, and to the rear of the defensive position. 		
 * 2. Conduct reconnaissance with key company leaders. a. Establish local security. b. Confirm or modify reconnaissance plan. 		
 * 3. Survey terrain to finalize defensive plans. a. Identify covered and concealed routes to and between all positions. b. Identify all avenues of approach. c. Identify dead space. d. Request indirect fire support to cover dead space and likely avenues of approach. e. Identify locations for company command post, observation posts (OPs), supply points, and casualty collection point. f. Identify potential landing zones the enemy may use for air assault. 		
 * 4. Designate unit positions or sectors. a. Concentrate fire on the most dangerous and likely avenues of approach. b. Select positions with good fields of fire and observation of enemy ground and air forces. c. Provide cover and concealment. d. Permit adequate dispersion laterally and in depth. 		
5. Establishes unit security.a. Establish OPs and air guards.b. Conduct patrols in areas that cannot be observed.c. Emplace early warning devices.		

TASK STEPS AND PERFORMANCE MEASURES	GO	NO-GO
d. Conduct stand-to in accordance with SOP or operations order.		
 * 6. Position key weapons and establish fields of fire. a. Orient to provide all-around security. b. Ensure weapons cover most dangerous avenues of approach, engagement areas, or selected kill zones based on defensive technique. c. Effect mutual support between elements. d. Ensure anti-armor weapons cover likely armor avenues of approach. e. Register indirect fire and final protective fires on the most dangerous dismounted avenue of approach (where possible). 		
 * 7. Check positions for potential problems. a. Walk positions and adjust for fields of fire. b. Walk the terrain in front of positions to determine if personnel accomplished their assigned tasks. 		
 * 8. Coordinate with flank elements. a. Establish responsibility for overlapping enemy avenues of approach. b. Exchange information on OP locations, patrols, unit signals, and passage points. c. Coordinates withdrawal plan. 		
 9. Establishes communications if available. a. Use wire as primary communications if possible. b. Ensure platoon/company command post has communication with OPs, higher and subordinate leaders, adjacent units, and fire support. c. Conduct periodic communications checks to ensure all communications equipment is operational. d. Plan and provide alternate means of communications. 		
 10. Emplace minefields and obstacles. a. Request and receive clearance to lay protective minefields. b. Emplace mines/obstacles IAW company obstacle plan, and record minefield on standard minefield form. c. Cover mines/obstacles by observation, direct, and indirect fires. d. Report location of mines/obstacles to all elements, and forward standard minefield record to next higher command as soon as possible. 		
 11. Defend against an enemy assault (enemy contact). a. Detect and report enemy contact. b. Withdraw OPs on order or IAW the company SOP. c. Increase the intensity of defensive fires as the enemy elements close within range of each individual or weapons system. 		
*12. Defend against an enemy assault (indirect fire). a. Call for and engage the attacking force with indirect fire IAW company SOP. b. Request FPFs from supporting indirect fire units as the enemy nears the final protective lines.		
*13. Defend against an enemy assault (obstacle). a. Execute the obstacle plan IAW the battalion OPORD or FRAGO. b. Increase the intensity of defensive fires as the enemy elements close within range of additional weapons.		
14. Consolidate and reorganize during lulls in the fighting.a. Execute platoon consolidation and reorganization.b. Treat and evacuate casualties.		

TASK STEPS AND PERFORMANCE MEASURES	GO	NO-GO
c. Transmit status report and request replacement personnel.		
d. Request resupply.		
e. Replace damaged barrier and obstacles.		
f. Restore communication.		
g. Post OPs that were withdrawn during the engagement.		
h. Resume security and patrolling activities.		
15. Continue to defend.		
a. Force the enemy to withdraw.		
b. Disengage by order of higher headquarters.		
c. Order the reposition of platoons to alternate or supplementary positions as		
needed.		

TASK PERFORMANCE / EVALUATION SUMMARY BLOCK							
ITERATION	1	2	3	4	5	M	TOTAL
TOTAL TASK STEPS EVALUATED							
TOTAL TASK STEPS "GO"							
TRAINING STATUS "GO"/"NO-GO"							

[&]quot;*" indicates a leader task step.

Task Number	Task Title	References
01-3301.02-0011	Defend a Company Position	STP 21-II-MQS
		STP 21-I-MQS
04-3302.01-0003	Conduct a Reconnaissance	STP 21-II-MQS
		STP 21-I-MQS
04-3306.01-0008	Analyze Terrain	STP 21-II-MQS
		STP 21-I-MQS
052-195-3066(SL3)	DIRECT CONSTRUCTION OF	STP 21-24-SMCT
	NONEXPLOSIVE OBSTACLES	
061-283-6003(SL2)	ADJUST INDIRECT FIRE	STP 21-24-SMCT
071-008-0007(SL1)	Engage Targets with an M16A1 or M16A2	STP 21-1-SMCT
	Rifle Using an AN/PAS-13 Series Thermal Sight	
071-010-0006(SL1)	Engage Targets with an M249 Machine Gun	STP 21-1-SMCT
071-022-0015(SL1)	Prepare a Range Card for a Caliber .50 M2	STP 21-1-SMCT
0.1 022 00.0(02.1)	Machine Gun	511 21 1 5m61
071-100-0003(SL1)	Engage Targets with an M4 or M4A1 Carbine	STP 21-1-SMCT
071-311-2130(SL1)	Engage Targets with an M203 Grenade	STP 21-1-SMCT
	Launcher	
071-312-3007(SL1)	Prepare a Range Card for an M60 Machine	STP 21-1-SMCT
	Gun	
071-312-3031(SL1)	Engage Targets with an M60 Machine Gun	STP 21-1-SMCT
071-312-4032(SL1)	Prepare a Range Card for an M249 Machine	STP 21-1-SMCT
	Gun	
071-315-2308(SL1)	Engage Targets with an M16A1 or M16A2	STP 21-1-SMCT
	Rifle Using a Night Vision Sight AN/PVS-4	
071-325-4407(SL1)	Employ Hand Grenades	STP 21-1-SMCT
071-325-4425(SL1)	Employ an M18A1 Claymore Mine	STP 21-1-SMCT
071-326-0510(SL1)	React to Indirect Fire While Dismounted	STP 21-1-SMCT

Task Number	Task Title	References
071-326-3002(SL1)	React to Indirect Fire While Mounted	STP 21-1-SMCT
071-326-5703(SL1)	Construct Individual Fighting Positions	STP 21-1-SMCT
071-326-5704(SL2)	Supervise Construction of a Fighting Position	STP 21-24-SMCT
071-326-5705(SL2)	Establish an Observation Post	STP 21-24-SMCT
071-326-5775(SL4)	Coordinate with an Adjacent Platoon	STP 21-24-SMCT
071-331-0804(SL1)	Perform Surveillance Without the Aid of	STP 21-1-SMCT
07.1 00.1 000 1(02.1)	Electronic Devices	511 21 1 5m61
071-331-0815(SL1)	Practice Noise, Light, and Litter Discipline	STP 21-1-SMCT
071-410-0019(SL3)	Control Organic Fires	STP 21-24-SMCT
071-430-0002(SL2)	Conduct a Defense by a Squad	STP 21-24-SMCT
071-430-0003(SL3)	Consolidate a Squad Following Enemy Contact While in the Defense	STP 21-24-SMCT
071-430-0004(SL3)	Reorganize a Squad Following Enemy Contact While in the Defense	STP 21-24-SMCT
071-430-0006(SL4)	Conduct a Defense by a Platoon	STP 21-24-SMCT
071-430-0007(SL4)	Consolidate a Platoon Following Enemy Contact While in the Defense	STP 21-24-SMCT
071-430-0008(SL4)	Reorganize a Platoon Following Enemy Contact While in the Defense	STP 21-24-SMCT
071-710-0006(SL1)	Plan Use of Night Vision Devices	STP 21-1-SMCT
081-831-0101(SL2)	REQUEST MEDICAL EVACUATION	STP 21-24-SMCT
081-831-1000(SL1)	EVALUATE A CASUALTY	STP 21-1-SMCT
081-831-1005(SL1)	PERFORM FIRST AID TO PREVENT OR CONTROL SHOCK	STP 21-1-SMCT
081-831-1025(SL1)	PERFORM FIRST AID FOR AN OPEN ABDOMINAL WOUND	STP 21-1-SMCT
081-831-1026(SL1)	PERFORM FIRST AID FOR AN OPEN CHEST WOUND	STP 21-1-SMCT
081-831-1032(SL1)	PERFORM FIRST AID FOR BLEEDING OF AN EXTREMITY	STP 21-1-SMCT
081-831-1033(SL1)	PERFORM FIRST AID FOR AN OPEN HEAD WOUND	STP 21-1-SMCT
081-831-1034(SL1)	PERFORM FIRST AID FOR A SUSPECTED FRACTURE	STP 21-1-SMCT
081-831-1042(SL1)	PERFORM MOUTH-TO-MOUTH RESUSCITATION	STP 21-1-SMCT
081-831-1046(SL1)	TRANSPORT A CASUALTY	STP 21-1-SMCT
081-831-1054(SL2)	EVACUATE CASUALTIES	STP 21-24-SMCT
101-92Y-0002(SL3)	Plan Tactical Re-Supply Operations	STP 21-24-SMCT
159-200-2020(SL4)	Integrate threat capabilities into mission planning.	STP 21-24-SMCT
191-379-5402(SL4)	PREPARE A PATROL DISTRIBUTION PLAN	STP 21-24-SMCT
191-380-0109(SL4)	PLAN PATROL ACTIVITIES	STP 21-24-SMCT
441-091-2000(SL2)	Defend Against Air Attack (Active)	STP 21-24-SMCT
441-091-3000(SL3)	Supervise the Implementation of Air Defense Measures	STP 21-24-SMCT
805C-PAD-2060(SL2	Report Casualties	STP 21-24-SMCT
805C-PAD-2461(SL2	Maintain Accountability of Personnel (Status Report)	STP 21-24-SMCT
850-001-2000(SL2)	Employ Accident Prevention Measures and Risk Mgt Process	STP 21-24-SMCT
850-001-3001(SL3)	Control Mission Safety Hazard	STP 21-24-SMCT
850-001-4001(SL4)	Integrate Risk Mgt Into Platoon	STP 21-24-SMCT

SUPPORTING COLLECTIVE TASKS: NONE

OPFOR TASKS AND STANDARDS

TASK: Conduct Raid (34-OPFOR-1009)

CONDITION: OPFOR element has occupied an objective rally point and has orders to conduct a raid on a rear area base.

STANDARD: Enemy forces were surprised. Assaulted enemy support base and accomplished assigned tasks. Specified equipment and supplies were destroyed. Decisive engagement was avoided. All personnel were withdrawn from the area within the prescribed time. The collected intelligence data satisfied the Priority Intelligence Requirements.

TASK: Conduct Electronic Warfare (34-OPFOR-1012)

CONDITION: OPFOR employs collection and direction finding assets (ground and air), to monitor and locate enemy forces.

STANDARD: The positions of enemy command, intelligence, and logistics units were located. The locations of the positions were forwarded to OPFOR headquarters. Jamming signals were used against enemy radio receivers. Enemy radio nets were monitored and all information of intelligence value was reported to OPFOR HQ.

TASK: Disrupt Enemy Movement and Operations Using Tactical Nuclear Weapons (34-OPFOR-1002)

CONDITION: Orders have been received to use tactical nuclear weapons in the enemy's rear. Key locations have been identified.

STANDARD: Tactical nuclear missiles were delivered on target. Movement of equipment and supplies was disrupted or delayed to forward areas. Enemy equipment and supplies were destroyed. A high rate of nuclear casualties was inflicted among enemy troops.

TASK: Conduct Hasty Ambush (34-OPFOR-1003)

CONDITION: OPFOR element is moving in a concealed area when an enemy element is reported moving along an adjacent route.

STANDARD: The ambush site was prepared before the arrival of enemy element. The enemy force was surprised and casualties were inflicted within the designated kill zone. Delayed enemy march element from reaching its specified destination. Withdrew, on order, within two minutes of ambush initiation. Reported results of mission to headquarters.

TASK: Disrupt Friendly Defensive Operations (34-OPFOR-1014)

CONDITION: Friendly forces are establishing local defensive positions and obstacles. OPFOR element receives orders to harass and disrupt these efforts. OPFOR has offensive air support and NBC weapons available.

STANDARD: OPFOR element located and penetrated friendly positions and caused a halt or disruption in work being completed on defenses.

TASK: Disrupt Enemy Movement and Operations Using Persistent and Non-Persistent Chemical Weapons (34-OPFOR-1001)

CONDITION: Conventional artillery weapons or aircraft are available to deliver chemical weapons. Routes and key bases in the rear area have been selected.

STANDARD: Chemical agents were delivered into targeted areas. The movement of enemy supplies and equipment to forward areas was delayed by disrupting command and control systems. Enemy movement was successfully channeled into predesignated ambush areas. Enemy supplies and equipment were contaminated. A high rate of casualties were inflicted on enemy forces.

TASK: Maintain Contact (34-OPFOR-1011)

CONDITION: OPFOR element is tactically engaged with enemy base defense forces. Enemy forces are withdrawing under pressure.

STANDARD: The enemy forces were engaged decisively. As the enemy withdrew, the unit or force advanced maintaining contact.

TASK: Conduct Sniper Operations (34-OPFOR-1005)

CONDITION: OPFOR element has received a sniper mission from headquarters. Snipers are assigned missions in the enemy rear area along major supply routes and near support sites.

STANDARD: Infiltrated enemy area of operations and set up a well concealed location. Vehicle drivers or personnel on foot were engaged with short bursts of semiautomatic fire. Selected targets were killed or wounded. Prevented position from being discovered and evacuated the area without being detected. Results of the operation were reported to OPFOR headquarters.

TASK: Attack (34-OPFOR-1010)

CONDITION: Enemy rear area support base has been located. PIR's and other intelligence requirements have been obtained by OPFOR patrols. Element has automatic and anti-armor weapons, and light mortars. Element is approximately the size of two platoons.

STANDARD: An attack plan was developed. An attack was initiated using a scheme of maneuver that exploited enemy flanks, gaps, and weaknesses. Covered and concealed routes were used to approach enemy areas. Employed indirect fire to support attack. Penetrated enemy defenses. Destroyed equipment and supplies, inflicted casualties, isolated the support base, and blocked reinforcements. The enemy unit was forced to displace.

TASK: Conduct Air Attacks (34-OPFOR-1006)

CONDITION: OPFOR elements in the rear area have forwarded the coordinates of enemy facilities/elements. OPFOR aircraft have been dispatched to attack enemy installations or convoys.

STANDARD: Support sites, command and control facilities, and/or convoys were located. Attack runs on designated targets were conducted. Enemy equipment, supplies, and vehicles were destroyed and enemy personnel were killed.

ELEMENTS: COMPANY

COMPANY HEADQUARTERS

ANAL & CNTRL TM GSR SQUAD (3 TEAMS)

TASK: Defend Unit Position (07-3-C212.34-0001)

(FM 7-8) (FM 7-7)

ITERATION: 1 2 3 4 5 M (Circle)

COMMANDER/LEADER ASSESSMENT: T P U (Circle)

CONDITIONS: The platoon occupies prepared defensive positions. Intelligence reports indicate small opposing force elements have been sighted in the operational area and patrols have increased in sector. Opposing force attacks the platoon. Some iterations of this task should be performed in MOPP4.

TASK STANDARDS: Main defensive positions are not over ran by opposing force. The platoon denied enemy penetration of the defensive positions and engaged attacking units forcing enemy withdrawal.

TASK STEPS AND PERFORMANCE MEASURES	GO	NO-GO
 Observation post (OP) personnel detect and correctly identify enemy. Report enemy activity before main body is engaged. Report using "size, activity, location, unit, time, and equipment" format. 		
 2. Alert unit personnel and occupy fighting positions. a. Actuate alert plan in accordance with unit tactical standing operating procedures. b. Occupy fighting positions within one minute of initial warning. 		
 * 3. Report enemy contact. a. Report enemy contact using "size, activity, location, unit, time, and equipment" format to company headquarters within one minute of contact. b. Render additional situation reports as situation changes. 		
4. OP personnel return to unit's position.a. Use covered and concealed routes back to defensive position.b. Do not become decisively engaged.		
 * 5. Request indirect fire and/or close air support if available and applicable. a. Initiate call for fire procedure within one minute of target acquisition. b. Adjust fire within 30 seconds of round impact. 		
 6. React to enemy. a. Execute obstacle plan in accordance with the OPORD/FRAGO (for example: detonate demolitions, detonate claymore mines on order, or trigger line). b. Fire organic weapons as enemy comes into range or as ordered. c. Control distribution and rate of fire to ensure a continuous volume of effective fire is placed on the enemy. d. Reposition vehicles, squads, and individuals to alternate and supplementary positions using covered and concealed routes, as needed. e. Initiate final protective fires, if required. f. Direct counterattacks of reserves to eject enemy penetrations, if required. g. Defend position until enemy is repelled or receives orders from higher headquarters to disengage. h. Sustain no friendly casualties due to friendly fire. 		

TASK STEPS AND PERFORMANCE MEASURES	GO	NO-GO
 7. React to indirect fire. a. Initiate alert by any member yelling, "Incoming." Also alert subordinate elements by other communications means available. b. Seek protection under the overhead cover of fighting positions. If in open, personnel move to fighting position or out of area. c. Move vehicles out of impact area to alternate positions if applicable. 		
* 8. Reorganize the platoon. a. Reestablish unit chain of command. b. Submit situation report to company commander. c. Cross levels unit to fill critical positions caused by casualties. d. Redistribute ammunition. e. Reoccupy OPs, key weapons, and positions immediately. f. Treat and evacuate casualties as necessary. g. Submit casualty reports. h. Update personnel roster. i. Process Enemy Prisoners of War/captured materials.		
 * 9. Consolidate platoon. a. Reposition OPs. b. Reestablish communication with elements. c. Reposition personnel. d. Reassign sectors of fire to cover all gaps. e. Implement sleep/alert plan. 10. Continue mission. a. Continue as soon as tactical situation permits. b. Continue on orders from company commander. 		

TASK PERFORMANCE / EVALUATION SUMMARY BLOCK							
ITERATION	1	2	3	4	5	M	TOTAL
TOTAL TASK STEPS EVALUATED							
TOTAL TASK STEPS "GO"							
TRAINING STATUS "GO"/"NO-GO"							

[&]quot;*" indicates a leader task step.

Task Number	Task Title	References
061-283-6003(SL2)	ADJUST INDIRECT FIRE	STP 21-24-SMCT
071-008-0007(SL1)	Engage Targets with an M16A1 or M16A2 Rifle Using an AN/PAS-13 Series Thermal Sight	STP 21-1-SMCT
071-010-0006(SL1)	Engage Targets with an M249 Machine Gun	STP 21-1-SMCT
071-022-0015(SL1)	Prepare a Range Card for a Caliber .50 M2 Machine Gun	STP 21-1-SMCT
071-100-0003(SL1)	Engage Targets with an M4 or M4A1 Carbine	STP 21-1-SMCT
071-311-2130(SL1)	Engage Targets with an M203 Grenade Launcher	STP 21-1-SMCT
071-312-4032(SL1)	Prepare a Range Card for an M249 Machine Gun	STP 21-1-SMCT

Task Number	Task Title	References
071-313-3454(SL1)	Engage Targets with a Caliber .50 M2 Machine Gun	STP 21-1-SMCT
071-315-2308(SL1)	Engage Targets with an M16A1 or M16A2 Rifle Using a Night Vision Sight AN/PVS-4	STP 21-1-SMCT
071-325-4407(SL1)	Employ Hand Grenades	STP 21-1-SMCT
071-325-4425(SL1)	Employ an M18A1 Claymore Mine	STP 21-1-SMCT
071-326-0510(SL1)	React to Indirect Fire While Dismounted	STP 21-1-SMCT
071-326-0511(SL1)	React to Flares	STP 21-1-SMCT
071-326-3002(SL1)	React to Indirect Fire While Mounted	STP 21-1-SMCT
071-326-5502(SL2)	Issue a Fragmentary Order	STP 21-24-SMCT
071-326-5505(SL2)	Issue an Oral Operation Order	STP 21-24-SMCT
071-326-5703(SL1)	Construct Individual Fighting Positions	STP 21-1-SMCT
071-326-5704(SL2)	Supervise Construction of a Fighting Position	STP 21-24-SMCT
071-326-5705(SL2)	Establish an Observation Post	STP 21-24-SMCT
071-326-5775(SL4)	Coordinate with an Adjacent Platoon	STP 21-24-SMCT
071-410-0002(SL1)	React to Direct Fire While Mounted	STP 21-1-SMCT
071-430-0002(SL2)	Conduct a Defense by a Squad	STP 21-24-SMCT
071-430-0003(SL3)	Consolidate a Squad Following Enemy Contact While in the Defense	STP 21-24-SMCT
071-430-0004(SL3)	Reorganize a Squad Following Enemy Contact While in the Defense	STP 21-24-SMCT
071-430-0006(SL4)	Conduct a Defense by a Platoon	STP 21-24-SMCT
071-430-0007(SL4)	Consolidate a Platoon Following Enemy Contact While in the Defense	STP 21-24-SMCT
071-430-0008(SL4)	Reorganize a Platoon Following Enemy Contact While in the Defense	STP 21-24-SMCT
805C-PAD-2060(SL2	Report Casualties	STP 21-24-SMCT
850-001-2000(SL2)	Employ Accident Prevention Measures and Risk Mgt Process	STP 21-24-SMCT
850-001-3001(SL3)	Control Mission Safety Hazard	STP 21-24-SMCT
850-001-4001(SL4)	Integrate Risk Mgt Into Platoon	STP 21-24-SMCT

SUPPORTING COLLECTIVE TASKS: NONE

OPFOR TASKS AND STANDARDS

TASK: Conduct Raid (34-OPFOR-1009)

CONDITION: OPFOR element has occupied an objective rally point and has orders to conduct a raid on a rear area base.

STANDARD: Enemy forces were surprised. Assaulted enemy support base and accomplished assigned tasks. Specified equipment and supplies were destroyed. Decisive engagement was avoided. All personnel were withdrawn from the area within the prescribed time. The collected intelligence data satisfied the Priority Intelligence Requirements.

TASK: Attack (34-OPFOR-1010)

CONDITION: Enemy rear area support base has been located. PIR's and other intelligence requirements have been obtained by OPFOR patrols. Element has automatic and anti-armor weapons, and light mortars. Element is approximately the size of two platoons.

STANDARD: An attack plan was developed. An attack was initiated using a scheme of maneuver that exploited enemy flanks, gaps, and weaknesses. Covered and concealed routes were used to approach enemy areas. Employed indirect fire to support attack. Penetrated enemy defenses. Destroyed equipment and supplies, inflicted casualties, isolated the support base, and blocked reinforcements. The enemy unit was forced to displace.

TASK: Conduct Air Attacks (34-OPFOR-1006)

CONDITION: OPFOR elements in the rear area have forwarded the coordinates of enemy facilities/elements. OPFOR aircraft have been dispatched to attack enemy installations or convoys.

STANDARD: Support sites, command and control facilities, and/or convoys were located. Attack runs on designated targets were conducted. Enemy equipment, supplies, and vehicles were destroyed and enemy personnel were killed.

TASK: Gather Intelligence (34-OPFOR-1008)

CONDITION: OPFOR elements, operating in the rear area, are planning attacks on enemy bases. Information is needed before plans are finalized.

STANDARD: All Priority Intelligence Requests and other intelligence requirements were identified. Passed through any outpost, defensive wire, or warning device undetected. Moved to an observation point that offered cover and concealment and was close enough to gather required information. Gathered data which answered intelligence requirements. Withdrew from area undetected. All information of value was reported to OPFOR headquarters.

TASK: Disrupt Enemy Movement and Operations Using Tactical Nuclear Weapons (34-OPFOR-1002)

CONDITION: Orders have been received to use tactical nuclear weapons in the enemy's rear. Key locations have been identified.

STANDARD: Tactical nuclear missiles were delivered on target. Movement of equipment and supplies was disrupted or delayed to forward areas. Enemy equipment and supplies were destroyed. A high rate of nuclear casualties was inflicted among enemy troops.

TASK: Conduct Aerial Reconnaissance (34-OPFOR-1007)

CONDITION: OPFOR HQ requires intelligence on the location and identification of enemy elements. Aircraft is dispatched to take photographs and conduct a visual inspection of enemy area.

STANDARD: Located and photographed enemy positions in assigned sectors, to include: support and storage bases and command and control facilities. Visual checks were conducted when possible. The enemy was not engaged. Priority Intelligence Requests and other Information Requirements were reported to OPFOR HQ.

TASK: Disrupt Enemy Movement and Operations Using Persistent and Non-Persistent Chemical Weapons (34-OPFOR-1001)

CONDITION: Conventional artillery weapons or aircraft are available to deliver chemical weapons. Routes and key bases in the rear area have been selected.

STANDARD: Chemical agents were delivered into targeted areas. The movement of enemy supplies and equipment to forward areas was delayed by disrupting command and control systems. Enemy movement was successfully channeled into predesignated ambush areas. Enemy supplies and equipment were contaminated. A high rate of casualties were inflicted on enemy forces.

TASK: Disrupt Friendly Defensive Operations (34-OPFOR-1014)

CONDITION: Friendly forces are establishing local defensive positions and obstacles. OPFOR element receives orders to harass and disrupt these efforts. OPFOR has offensive air support and NBC weapons available.

STANDARD: OPFOR element located and penetrated friendly positions and caused a halt or disruption in work being completed on defenses.

TASK: Maintain Contact (34-OPFOR-1011)

CONDITION: OPFOR element is tactically engaged with enemy base defense forces. Enemy forces are withdrawing under pressure.

STANDARD: The enemy forces were engaged decisively. As the enemy withdrew, the unit or force advanced maintaining contact.

TASK: Conduct Sniper Operations (34-OPFOR-1005)

CONDITION: OPFOR element has received a sniper mission from headquarters. Snipers are assigned missions in the enemy rear area along major supply routes and near support sites.

STANDARD: Infiltrated enemy area of operations and set up a well concealed location. Vehicle drivers or personnel on foot were engaged with short bursts of semiautomatic fire. Selected targets were killed or wounded. Prevented position from being discovered and evacuated the area without being detected. Results of the operation were reported to OPFOR headquarters.

TASK: Conduct Electronic Warfare (34-OPFOR-1012)

CONDITION: OPFOR employs collection and direction finding assets (ground and air), to monitor and locate enemy forces.

STANDARD: The positions of enemy command, intelligence, and logistics units were located. The locations of the positions were forwarded to OPFOR headquarters. Jamming signals were used against enemy radio receivers. Enemy radio nets were monitored and all information of intelligence value was reported to OPFOR HQ.

ELEMENTS: COMPANY HEADQUARTERS

COMPANY

TASK: Establish Unit Defense (07-3-C219.34-0001)

(FM 7-8) (FM 7-7)

ITERATION: 1 2 3 4 5 M (Circle)

COMMANDER/LEADER ASSESSMENT: T P U (Circle)

CONDITIONS: The platoon has received an operations order/fragmentary order with a mission to occupy part of a larger unit's defensive sector or is isolated and must provide its own security/defense. The platoon may be opposed by as much as a motorized rifle company. Some iterations of this task are performed in mission oriented protective posture-4 (MOPP-4). Some iterations of this task should be performed in MOPP4.

TASK STANDARDS: The platoon completed all preparations for the defense not later than the time specified in the order and was not surprised by the enemy. The time required to prepare is increased when conducting this task in mission oriented protective posture-4.

TASK STEPS AND PERFORMANCE MEASURES	GO	NO-GO
 * 1. Perform a reconnaissance of the tentative defensive position. a. Search area to ensure it is free of enemy, mines, and booby traps. b. Establish local security. c. Survey area for nuclear, biological, and chemical contamination. d. Designate sectors and general locations for operations, vehicles, automatic weapons, and antiarmor weapons based on mission, equipment, terrain, troops-time and civilian considerations. 		
 2. Designated security or Observation Post (OP) team[s] move to assigned position[s]. * NOTE: At night, the designation of positions must be more exact than during daylight. Leaders may reconnoiter the area first, position the OPs, and then have the guides bring other members into position. a. Emplace the chemical alarm system within five minutes of occupying the observation post. b. Position the OP within range of supporting small-arms fire. c. Provide cover and concealment for OP personnel. d. Designate covered and concealed routes to and from OP(s). e. Establish communications from the OP to unit command post (primary means should be wire; supplemented by messenger and radio). f. Disseminate locations of all friendly personnel in sector. 		
 * 3. Designate targets to support OP(s). a. Identify Target Reference Points. b. Include OP targets within fire plan. 		
 4. OP team(s) provides early warning. a. Provide continuous early warning out to a range that warns of enemy observation, direct fire, or assault on the main body. b. Detect all enemy activity within the vicinity of the unit position. c. Adjust illumination or high explosive rounds on enemy targets. d. Emplace expedient early warning devices before dark, if possible. e. Demonstrate correct use of current challenge and password. 		

TASK STEPS AND PERFORMANCE MEASURES	GO	NO-GO
 f. Select alternate OP sites when required due to changing visibility or enemy activity. 		
 * 5. Designates primary, alternate, and supplementary fighting positions for key weapons/vehicles, while emplacing the rest of the platoon. a. Position machine guns to obtain grazing fire along the most likely dismounted avenue of approach. b. Position antiarmor weapons to cover likely armor avenues of approach or assigned engagement area. c. Ensure positions are mutually supporting along armor and dismounted infantry avenues of approach. d. Position M203 grenade launchers to cover dead space in terrain outside hand-grenade range. 		
 * 6. Place fighting positions to engage targets in designated sectors of fire covering the most dangerous avenues of approach first. a. Determine sector of fire based on the type and range of the weapon. b. Assign all personnel to a fighting position. 		
 * 7. Coordinate/contact adjacent units. a. Establish boundary responsibilities. b. Discover and eliminate any gaps in defensive sector. c. Ensure observation and fires overlap. 		
8. Occupy defensive position. * NOTE: Establish task priorities. Normally these are in the unit standing operating procedures, but can be modified as needed (based on mission, equipment, terrain, troops-time and civilian considerations) by the platoon leader or the company commander. a. Physically occupy assigned positions. b. Physically reconnoiter in front of each position to become familiar with the terrain, locate dead space, and to view the terrain from the enemy		
perspective.c. Prepare and forward crew-served weapons range cards to the squad leader within 15 minutes of positioning.d. Install aiming stakes.		
 e. Clear fields of fire. f. Emplace obstacles in accordance with company obstacle plan. g. Dig fighting positions to armpit depth with 18 inches of parapet. h. Construct overhead cover for fighting position. i. Camouflage positions/vehicles from aerial and ground observation. Ensure fighting positions cannot be detected from a distance of more than 35 meters from the front of the position. j. Stockpile ammunition, food, and water. k. Construct alternate and supplementary positions. l. Ensure all platoon members know the platoon command post location. 		
 * 9. The fire support team or forward observer plans for the employment of indirect fires. a. Plan fires along enemy avenues of approach. b. Plan fires at known or likely enemy positions. c. Plan final protective fires. 		
 d. Register and adjust target reference points (if available and the situation permits). 		
10. The radio telephone operator establishes communications.		ı İ

TASK STEPS AND PERFORMANCE MEASURES	GO	NO-GO
 a. Use wire as primary communications if available. b. Ensure platoon/company command post has communications with operations, higher and subordinate leaders, adjacent units, and fire support. c. Conduct periodic communications checks to ensure all communications are operational. d. Plan and provide alternate means of communications. 		
*11. Prepare sector sketch. a. Identify the main terrain features and the range to them. b. Identify location of squad fighting positions. c. Indicate primary and secondary sectors of fire for each position. d. Identify the weapon type and the fire control measures for each position (final protective fire, principal direction of fire, final protective line). e. Identify location of OPs and squad leader's position. f. Mark dead space on sketch. g. Identify location of obstacles. h. Indicate direction of north. i. Forward a copy of the sector sketch to the platoon leader within 30 minutes of being assigned a sector.		
 *12. Prepare a platoon sector sketch. a. Indicate the platoon sector or engagement area. b. Denote squad positions (primary, alternate, and supplementary) and sectors of fire. c. Indicate locations of vehicles, antiarmor, and automatic weapons positions with the primary sectors of fire, final protective line, or principal direction of fire for primary vehicle weapons system, automatic weapons, and target reference points. d. Identify location of OPs and patrol routes [if any have been planned]. e. Indicate maximum engagement lines for primary weapon systems. f. Identify location of indirect fire targets and final protective fires (if any have been allocated). g. Indicate direction of north. h. Place unit identification up to company level. i. Indicate date-time group. j. Identify position of the platoon command post. k. Forward a copy of the platoon sketch to the company commander within one hour of assigning squad leaders sectors. 		
13. Continue to improve defensive positions.a. Improve in accordance with standing operating procedures work priorities.b. Improve as directed by higher headquarters.		

TASK PERFORMANCE / EVALUATION SUMMARY BLOCK							
ITERATION 1 2 3 4 5 M TOTAL						TOTAL	
TOTAL TASK STEPS EVALUATED							
TOTAL TASK STEPS "GO"							
TRAINING STATUS "GO"/"NO-GO"							

[&]quot;*" indicates a leader task step.

Task Number	Task Title	References
052-191-1361(SL1)	CAMOUFLAGE YOURSELF AND YOUR INDIVIDUAL EQUIPMENT	STP 21-1-SMCT
052-191-1362(SL1)	CAMOUFLAGE EQUIPMENT	STP 21-1-SMCT
052-195-3066(SL3)	DIRECT CONSTRUCTION OF NONEXPLOSIVE OBSTACLES	STP 21-24-SMCT
061-283-6003(SL2)	ADJUST INDIRECT FIRE	STP 21-24-SMCT
071-022-0015(SL1)	Prepare a Range Card for a Caliber .50 M2 Machine Gun	STP 21-1-SMCT
071-030-0002(SL1)	Prepare a Range Card for an MK19 Machine Gun	STP 21-1-SMCT
071-312-4032(SL1)	Prepare a Range Card for an M249 Machine Gun	STP 21-1-SMCT
071-325-4407(SL1)	Employ Hand Grenades	STP 21-1-SMCT
071-325-4425(SL1)	Employ an M18A1 Claymore Mine	STP 21-1-SMCT
071-326-0513(SL1)	Select Temporary Fighting Positions	STP 21-1-SMCT
071-326-5703(SL1)	Construct Individual Fighting Positions	STP 21-1-SMCT
071-326-5704(SL2)	Supervise Construction of a Fighting Position	STP 21-24-SMCT
071-326-5705(SL2)	Establish an Observation Post	STP 21-24-SMCT
071-326-5775(SL4)	Coordinate with an Adjacent Platoon	STP 21-24-SMCT
071-331-0804(SL1)	Perform Surveillance Without the Aid of Electronic Devices	STP 21-1-SMCT
071-430-0002(SL2)	Conduct a Defense by a Squad	STP 21-24-SMCT
071-430-0006(SL4)	Conduct a Defense by a Platoon	STP 21-24-SMCT
071-710-0006(SL1)	Plan Use of Night Vision Devices	STP 21-1-SMCT
071-720-0015(SL3)	Conduct an Area Reconnaissance by a Platoon	STP 21-24-SMCT
113-600-2001(SL1)	Communicate Via a Tactical Telephone	STP 21-1-SMCT
159-200-2020(SL4)	Integrate threat capabilities into mission planning.	STP 21-24-SMCT
191-380-0109(SL4)	PLAN PATROL ACTIVITIES	STP 21-24-SMCT
850-001-2000(SL2)	Employ Accident Prevention Measures and Risk Mgt Process	STP 21-24-SMCT
850-001-3001(SL3)	Control Mission Safety Hazard	STP 21-24-SMCT
850-001-4001(SL4)	Integrate Risk Mgt Into Platoon	STP 21-24-SMCT

SUPPORTING COLLECTIVE TASKS: NONE

OPFOR TASKS AND STANDARDS

TASK: Conduct Raid (34-OPFOR-1009)

CONDITION: OPFOR element has occupied an objective rally point and has orders to conduct a raid on a rear area base.

STANDARD: Enemy forces were surprised. Assaulted enemy support base and accomplished assigned tasks. Specified equipment and supplies were destroyed. Decisive engagement was avoided. All personnel were withdrawn from the area within the prescribed time. The collected intelligence data satisfied the Priority Intelligence Requirements.

TASK: Gather Intelligence (34-OPFOR-1008)

CONDITION: OPFOR elements, operating in the rear area, are planning attacks on enemy bases. Information is needed before plans are finalized.

STANDARD: All Priority Intelligence Requests and other intelligence requirements were identified. Passed through any outpost, defensive wire, or warning device undetected. Moved to an observation point that offered cover and concealment and was close enough to gather required information. Gathered data which answered intelligence requirements. Withdrew from area undetected. All information of value was reported to OPFOR headquarters.

TASK: Disrupt Enemy Movement and Operations Using Tactical Nuclear Weapons (34-OPFOR-1002)

CONDITION: Orders have been received to use tactical nuclear weapons in the enemy's rear. Key locations have been identified.

STANDARD: Tactical nuclear missiles were delivered on target. Movement of equipment and supplies was disrupted or delayed to forward areas. Enemy equipment and supplies were destroyed. A high rate of nuclear casualties was inflicted among enemy troops.

TASK: Conduct Aerial Reconnaissance (34-OPFOR-1007)

CONDITION: OPFOR HQ requires intelligence on the location and identification of enemy elements. Aircraft is dispatched to take photographs and conduct a visual inspection of enemy area.

STANDARD: Located and photographed enemy positions in assigned sectors, to include: support and storage bases and command and control facilities. Visual checks were conducted when possible. The enemy was not engaged. Priority Intelligence Requests and other Information Requirements were reported to OPFOR HQ.

TASK: Disrupt Enemy Movement and Operations Using Persistent and Non-Persistent Chemical Weapons (34-OPFOR-1001)

CONDITION: Conventional artillery weapons or aircraft are available to deliver chemical weapons. Routes and key bases in the rear area have been selected.

STANDARD: Chemical agents were delivered into targeted areas. The movement of enemy supplies and equipment to forward areas was delayed by disrupting command and control systems. Enemy movement was successfully channeled into predesignated ambush areas. Enemy supplies and equipment were contaminated. A high rate of casualties were inflicted on enemy forces.

TASK: Maintain Contact (34-OPFOR-1011)

CONDITION: OPFOR element is tactically engaged with enemy base defense forces. Enemy forces are withdrawing under pressure.

STANDARD: The enemy forces were engaged decisively. As the enemy withdrew, the unit or force advanced maintaining contact.

TASK: Attack (34-OPFOR-1010)

CONDITION: Enemy rear area support base has been located. PIR's and other intelligence requirements have been obtained by OPFOR patrols. Element has automatic and anti-armor weapons, and light mortars. Element is approximately the size of two platoons.

STANDARD: An attack plan was developed. An attack was initiated using a scheme of maneuver that exploited enemy flanks, gaps, and weaknesses. Covered and concealed routes were used to approach enemy areas. Employed indirect fire to support attack. Penetrated enemy defenses. Destroyed equipment and supplies, inflicted casualties, isolated the support base, and blocked reinforcements. The enemy unit was forced to displace.

ELEMENTS: GSR SQUAD (3 TEAMS)

COMPANY

TASK: Install/Operate/Maintain Frequency Modulated Radio Retransmission Station (11-5-0104.34-

0001)

 (FM 24-18)
 (FM 11-32)
 (FM 20-3)

 (FM 24-19)
 (FM 24-33)
 (FM 24-35)

 (FM 24-35-1)
 (FM 3-4)
 (FM 3-5)

(TM 11-5820-401-10-1) (TM 11-5820-401-12)

ITERATION: 1 2 3 4 5 M (Circle)

COMMANDER/LEADER ASSESSMENT: T P U (Circle)

CONDITIONS: Team is deployed in accordance with operations order. A general area has been assigned for setup of the retransmission station. Some iterations of this task should be performed in MOPP4.

TASK STANDARDS: The frequency modulated retransmission team installed and operated the system in accordance with times in the operation plan/operation order. Performance in MOPP-4 increases time required to complete the task.

TASK STEPS AND PERFORMANCE MEASURES	GO	NO-GO
SAFETY NOTE: Follow all appropriate safety guidelines and regulations. All appropriate safety guidelines and regulations will be followed. ALL COMMANDERS WHO USE THE OE-254/RC-292 ANTENNA FAMILIES MUST COMPLY WITH THE FOLLOWING:		
 Follow procedures outlined in TM 11-5985-357-13. Wear protective equipment when erecting and assembling the antennas (eye goggles, helmet, gloves). Install element tip protectors (NSN: 5985-00-930-7223) or other suitable tip caps including locally modified tennis balls, rubber tubing, and so forth, over the tip ends as authorized in CECOM Message 031800Z Feb 89. Prohibit unauthorized modifications (that is, the use of camouflage poles in lieu of the OE-254 mast sections). Prohibit raising the antenna past its maximum safe height. Inspect all OE-254 antenna masts for the presence of "through" cracks around the notch before and after erection. Remove all antenna masts from service if "through" cracks of 1 inch or greater are identified and order replacement part for these masts. Use a gin pole or other suitable device to lift the antenna feed cone with elements off the ground to erect. This will reduce the stress placed on the antenna during erection. Do not place an individual under the antenna during the erection process. place the notches on the backside of the antenna. 		
 * 1. Team chief selects site for equipment placement. a. Select site for antenna. b. Ensure location provides the best cover and concealment possible. c. Ensure location provides the best possible physical security. d. Ensure location has access to at least one escape route. e. Establish/maintain physical security/control of communications security materials and documents containing essential elements of friendly information. 		
 Team installs and operates a secure retransmission station. a. Perform before operations preventive maintenance checks and services. 		

TASK STEPS AND PERFORMANCE MEASURES	GO	NO-GO
b. Set assigned frequencies.		
c. Check installation of secure equipment.		
d. Load variables in secure equipment.		
e. Initiate secure voice procedures.		
f. Establish communications with distant stations.		
g. Establish two-way retransmission.		
3. The Team installs generator set if required.		
a. Conduct pre operational checks.		
b. Ground generator.		
c. Establish fuel point.		
d. Establish fire point.		
e. Start generator.		
 f. Accomplish transition to generator power without unnecessary interruption of communications. 		
g. Attempt to reduce generator noise by sandbagging or other appropriate		
means.		
The team extends the range of the retrans station if required.		
a. Select site for antenna installation.		
b. Assemble antenna components.		
c. When using RC-292 antenna, ensure the number of antenna sections used		
for the radiating and ground plane elements conform to the operating		
frequency.		
d. Erect antenna using team method.		
e. Accomplish the transmission from whip to RC-292/OE-254 antenna without		
unnecessary interruption of service.		
5. The team employs preventive electronic counter countermeasures procedures.		
Transmit quickly and precisely.		
b. Use low power when possible.		
c. Use antenna with shortest feasible range.		
d. Select site that will mask signal from enemy interception.		
e. Use proper radio telephone operator procedures.		
 f. Encrypt all essential elements of friendly information category data. g. Authenticate when using non secure communications means. 		
g. Admenticate when using non secure communications means.		
6. The team implements remedial electronic counter countermeasures techniques.		
a. Recognize jamming/interface.		
b. Determine if interference is from internal or external source.		
c. Determine if interference is intentional or unintentional.		
d. Notify immediate supervisor of suspected jamming.		
e. Continue to operate. f. Increase transmitter power.		
g. Reroute traffic using alternate means.		
h. Relocate antenna.		
i. Request changes of frequency.		
j. Submit MIJI FEEDER voice template message report.		

TASK PERFORMANCE / EVALUATION SUMMARY BLOCK							
ITERATION 1 2 3 4 5 M TOTAL							
TOTAL TASK STEPS EVALUATED							
TOTAL TASK STEPS "GO"							
TRAINING STATUS "GO"/"NO-GO"							

[&]quot;*" indicates a leader task step.

Task Number	Task Title	References
113-571-1022	PERFORM VOICE COMMUNICATIONS	STP 21-1-SMCT
113-573-8006	USE AN AUTOMATED SIGNAL OPERATION INSTRUCTION (SOI)	STP 21-24-SMCT
113-637-2001(SL1)	Communicate via a Tactical Radio	STP 21-1-SMCT
850-001-2000(SL2)	Employ Accident Prevention Measures and Risk Mgt Process	STP 21-24-SMCT
850-001-3001(SL3)	Control Mission Safety Hazard	STP 21-24-SMCT
850-001-4001(SL4)	Integrate Risk Mgt Into Platoon	STP 21-24-SMCT

SUPPORTING COLLECTIVE TASKS: NONE

OPFOR TASKS AND STANDARDS

TASK: Conduct Electronic Warfare (34-OPFOR-1012)

CONDITION: OPFOR employs collection and direction finding assets (ground and air), to monitor and locate enemy forces.

STANDARD: The positions of enemy command, intelligence, and logistics units were located. The locations of the positions were forwarded to OPFOR headquarters. Jamming signals were used against enemy radio receivers. Enemy radio nets were monitored and all information of intelligence value was reported to OPFOR HQ.

TASK: Disrupt Enemy Movement and Operations Using Persistent and Non-Persistent Chemical Weapons (34-OPFOR-1001)

CONDITION: Conventional artillery weapons or aircraft are available to deliver chemical weapons. Routes and key bases in the rear area have been selected.

STANDARD: Chemical agents were delivered into targeted areas. The movement of enemy supplies and equipment to forward areas was delayed by disrupting command and control systems. Enemy movement was successfully channeled into predesignated ambush areas. Enemy supplies and equipment were contaminated. A high rate of casualties were inflicted on enemy forces.

TASK: Conduct Hasty Ambush (34-OPFOR-1003)

CONDITION: OPFOR element is moving in a concealed area when an enemy element is reported moving along an adjacent route.

STANDARD: The ambush site was prepared before the arrival of enemy element. The enemy force was surprised and casualties were inflicted within the designated kill zone. Delayed enemy march element from reaching its specified destination. Withdrew, on order, within two minutes of ambush initiation. Reported results of mission to headquarters.

TASK: Conduct Air Attacks (34-OPFOR-1006)

CONDITION: OPFOR elements in the rear area have forwarded the coordinates of enemy facilities/elements. OPFOR aircraft have been dispatched to attack enemy installations or convoys.

STANDARD: Support sites, command and control facilities, and/or convoys were located. Attack runs on designated targets were conducted. Enemy equipment, supplies, and vehicles were destroyed and enemy personnel were killed.

ELEMENTS: COMPANY

ANAL & CNTRL TM
ANAL & CNTRL SPT ELE
INTELL PROCESSING TEAM
GSR SQUAD (3 TEAMS)
ELINT/IMAGERY ANAL TM
SATELLITE COMMS TEAM

CI TM

INTERROGATION TM AIR RECON TM

TASK: Operate/Maintain/Troubleshoot Platform with Appliqué, Precision Lightweight GPS Receiver

(PLGR) and SINCGARS System Improvement Program (SIP) (11-5-0201.34-0001) (FM 24-19) (FM 11-50) (FM 20-3) (FM 24-35) (FM 24-35-1) (FM 25-100)

(FM 3-4) (FM 3-5)

ITERATION: 1 2 3 4 5 M (Circle)

COMMANDER/LEADER ASSESSMENT: T P U (Circle)

CONDITIONS: The unit has been deployed. The platform/communication team has been directed to support the maneuver command post with communications. Team has all required hardware and software plus ancillary equipment needed to provide support. Signal operating instructions/signal supplemental instructions and communications security materials are on hand and current. Some iterations of this task should be performed in MOPP4.

TASK STANDARDS: Crew/operator successfully initialized and was operating the radios and platform components in a planned network within 30 minutes. Crew/operator demonstrated knowledge of currently accepted troubleshooting procedures. Appliqué and radio set problems were located and minor repairs were completed within five minutes. For problems that were outside the capability of the crew/operator, crew/operator called unit maintenance within eight to 10 minutes of problem/fault discovery. Performance in mission oriented protective posture-4 increases the time required to complete the task.

TASK STEPS AND PERFORMANCE MEASURES	GO	NO-GO
SAFETY: Follow all appropriate safety guidelines and regulations.		
NOTE: Sequence of start-up procedures may vary, depending on platform configuration and software being used.		
1. initialize the Appliqué.		
a. Perform visual inspection.		
 Check for loose hardware, dents, cracks, and scratches on computer and keyboard. 		
(2) Check for cracks and scratches on monitor glass.		
(3) Check for broken or missing keys on keyboard.		
(4) Check cables for frayed or broken wires.		
(5) Check connectors for cracked shells, missing parts, and corrosion.		
b. Perform mechanical inspection.		
(1) Press keys to ensure they can be depressed and don't stick.		
(2) Manipulate track ball to ensure it is operable.		
(3) Make sure air vents are not blocked.		
c. Turn power switch to ON.		

TASK STEPS AND PERFORMANCE MEASURES	GO	NO-GO
 d. Perform enhanced position location and reporting system start-up procedures in accordance with user's guide for software version being employed. e. Check communication status in accordance with user's guide and software version being used. 		
 Install the precision lightweight global positioning system receiver. Inventory and inspect components. Perform preventive maintenance checks and services on precision lightweight global positioning system receiver. Install memory battery (if not already installed), then install primary batteries. Connect EXT antenna cable to precision lightweight global positioning system receiver antenna connector. Connect precision lightweight global positioning system receiver interface cable to precision lightweight global positioning system receiver interface port connector. Connect EXT PWR cable to precision lightweight global positioning system receiver power connector. Ensure all connectors are properly connected and cables are routed to prevent damage. Power up vehicle. Turn precision lightweight global positioning system receiver on. Observe precision lightweight global positioning system receiver self-test and comply with user guide for software version being employed. Set up precision lightweight global positioning system receiver, if required. Enter current position, if required. Load communications security variables, if required. 		
Use the ANCD to load communications security variables into the precision lightweight global positioning system receiver.		
Use the ANCD to load communications security variables into the single channel ground and airborne radio system SIP.		
 Implement Appliqué troubleshooting procedures in accordance with user's guide for software version being used. 		
 Implement troubleshooting procedures for single channel ground and airborne radio system SIP (w/INC) in accordance with operator's guide for the radio. 		

TASK PERFORMANCE / EVALUATION SUMMARY BLOCK							
ITERATION	1	2	3	4	5	M	TOTAL
TOTAL TASK STEPS EVALUATED							
TOTAL TASK STEPS "GO"							
TRAINING STATUS "GO"/"NO-GO"							

[&]quot;*" indicates a leader task step.

Task Number 071-329-1006(SL1) **Task Title**

References STP 21-1-SMCT

Navigate from One Point on the Ground to Another Point While Dismounted

5 - 363

Task Number	Task Title	References
071-329-1030(SL1)	Navigate from One Point on the Ground to Another Point While Mounted	STP 21-1-SMCT
091-CLT-4029(SL2)	Supervise Preventive Maintenance Checks and Services (PMCS)	STP 21-24-SMCT
850-001-2000(SL2)	Employ Accident Prevention Measures and Risk Mgt Process	STP 21-24-SMCT
850-001-3001(SL3)	Control Mission Safety Hazard	STP 21-24-SMCT
850-001-4001(SL4)	Integrate Risk Mgt Into Platoon	STP 21-24-SMCT

SUPPORTING COLLECTIVE TASKS: NONE

OPFOR TASKS AND STANDARDS

TASK: Conduct Electronic Warfare (34-OPFOR-1012)

CONDITION: OPFOR employs collection and direction finding assets (ground and air), to monitor and locate enemy forces.

STANDARD: The positions of enemy command, intelligence, and logistics units were located. The locations of the positions were forwarded to OPFOR headquarters. Jamming signals were used against enemy radio receivers. Enemy radio nets were monitored and all information of intelligence value was reported to OPFOR HQ.

TASK: Disrupt Enemy Movement and Operations Using Tactical Nuclear Weapons (34-OPFOR-1002)

CONDITION: Orders have been received to use tactical nuclear weapons in the enemy's rear. Key locations have been identified.

STANDARD: Tactical nuclear missiles were delivered on target. Movement of equipment and supplies was disrupted or delayed to forward areas. Enemy equipment and supplies were destroyed. A high rate of nuclear casualties was inflicted among enemy troops.

TASK: Disrupt Enemy Movement and Operations Using Persistent and Non-Persistent Chemical Weapons (34-OPFOR-1001)

CONDITION: Conventional artillery weapons or aircraft are available to deliver chemical weapons. Routes and key bases in the rear area have been selected.

STANDARD: Chemical agents were delivered into targeted areas. The movement of enemy supplies and equipment to forward areas was delayed by disrupting command and control systems. Enemy movement was successfully channeled into predesignated ambush areas. Enemy supplies and equipment were contaminated. A high rate of casualties were inflicted on enemy forces.

TASK: Conduct Hasty Ambush (34-OPFOR-1003)

CONDITION: OPFOR element is moving in a concealed area when an enemy element is reported moving along an adjacent route.

STANDARD: The ambush site was prepared before the arrival of enemy element. The enemy force was surprised and casualties were inflicted within the designated kill zone. Delayed enemy march element from reaching its specified destination. Withdrew, on order, within two minutes of ambush initiation. Reported results of mission to headquarters.

TASK: Conduct Air Attacks (34-OPFOR-1006)

CONDITION: OPFOR elements in the rear area have forwarded the coordinates of enemy facilities/elements. OPFOR aircraft have been dispatched to attack enemy installations or convoys.

STANDARD: Support sites, command and control facilities, and/or convoys were located. Attack runs on designated targets were conducted. Enemy equipment, supplies, and vehicles were destroyed and enemy personnel were killed.

ELEMENTS: ANAL & CNTRL TM

ANAL & CNTRL SPT ELE INTELL PROCESSING TEAM GSR SQUAD (3 TEAMS) ELINT/IMAGERY ANAL TM SATELLITE COMMS TEAM

CI TM

INTERROGATION TM AIR RECON TM COMPANY

TASK: Operate/Maintain/Troubleshoot Platform with Appliqué, EPLRS, Precision Lightweight (GPS)

Receiver (PLGR, and SINCGARS System Improvement Program (SIP) (11-5-0202.34-0001)

 (FM 24-19)
 (FM 11-50)
 (FM 20-3)

 (FM 24-35)
 (FM 24-35-1)
 (FM 25-100)

(FM 3-4) (FM 3-5)

ITERATION: 1 2 3 4 5 M (Circle)

COMMANDER/LEADER ASSESSMENT: T P U (Circle)

CONDITIONS: Unit has been deployed. Platform/communication team has been directed to support the maneuver command post with communications. Team has all required hardware and software plus ancillary equipment needed to provide support. Signal operating instructions/signal supplemental instructions and communications security materials are on hand and current. Some iterations of this task should be performed in MOPP4.

TASK STANDARDS: Crew/operator successfully initialized and was operating the radios and platform components in a planned network within 30 minutes. Crew/operator demonstrated knowledge of currently accepted troubleshooting procedures. Appliqué and radio set problems were located and minor repairs were completed within five minutes. For problems outside the capability of the crew/operator, crew/operator called unit maintenance within eight to 10 minutes of problem/fault discovery. Performance in mission oriented protective posture-4 increases the time required to complete the task.

TASK STEPS AND PERFORMANCE MEASURES	GO	NO-GO
SAFETY NOTE: Follow all appropriate safety guidelines and regulations.		
 Initialize the enhanced position location and reporting system VHSIC in accordance with user's guide. 		
Initialize the single channel ground and airborne radio system (SINCGARS) SIP radio in accordance with the user's guide/technical manual.		
Lead variables in SINCGARS SIP by accomplishing the following steps according to the technical manual.		
4. Enter assigned FM radio net.		
Initialize the SINCGARS SIP for single channel operations in accordance with the technical manual.		
Use the ANCD to load communications security variables into the enhanced position location and reporting system VHSIC in accordance with the user's guide/technical manual.		
 Initialize the Appliqué in accordance with the user's guide for the software version being employed. 		

TASK STEPS AND PERFORMANCE MEASURES	GO	NO-GO
 a. Perform visual inspection. (1) Check for loose hardware, dents, cracks, and scratches on computer and keyboard. (2) Check for broken or missing keys on keyboard. (3) Check cables for frayed or broken wires. (4) Check connectors for cracked shells, missing parts, and corrosion. b. Perform mechanical inspection. (1) Press keys to ensure they can be depressed and don't stick. (2) Manipulate track ball to ensure it is operable (3) Make sure air vents are not blocked. c. Turn power switch to ON. d. Perform user LOGON procedures in accordance with the user's guide. e. Check communication status of other elements. 		
 8. Install the precision lightweight global positioning system receiver. a. Inventory and inspect components. b. Perform preventive maintenance checks and services on precision lightweight global positioning system receiver. c. Install memory battery (if not already installed), then install primary batteries. d. Connect EXT antenna cable to precision lightweight global positioning system receiver antenna connector. e. Connect precision lightweight global positioning system receiver/Appliqué interface cable to precision lightweight global positioning system receiver interface port connector. f. Connect EXT PWR cable to precision lightweight global positioning system receiver power connector. g. Ensure all connectors are properly connected and cables are routed to prevent damage. h. Power up vehicle. i. Turn precision lightweight global positioning system receiver ON. j. Conduct precision lightweight global positioning system receiver self-test in accordance with the user's guide/technical manual. k. Wait for precision lightweight global positioning system receiver to acquire satellites in accordance with the user's guide/technical manual. l. Set up precision lightweight global positioning system receiver, if required. m. Enter current position, if required. n. Load communications security variable, if required. 		
9. Use the ANCD to load communications security variables into the precision lightweight global positioning system receiver in accordance with the user's guide/technical manual.		
 Use the ANCD to load communications security variables into the SINCGARS SIP in accordance with the user's guide. 		
 If the system fails to operate, implement Appliqué troubleshooting procedures in accordance with the user's guide. 		
 Implement enhanced position location and reporting system VHSIC troubleshooting procedures in accordance with the user's guide/technical manual, as required. 		
 Implement troubleshooting procedures for SINCGARS SIP (w/INC) in accordance with the user's guide/technical manual. 		

TASK STEPS AND PERFORMANCE MEASURES	GO	NO-GO
 14. Implement SINCGARS SIP troubleshooting procedures, as required. a. Attempt to enter assigned frequency modulated net. If unable to make voice contact during send/receive voice radio check, decide next logical step is to verify precision lightweight global positioning system receiver time and SINCGARS SIP times are identical. b. If it is determined the times do not match, enter precision lightweight global positioning system receiver time and initialize SINCGARS SIP. c. Attempt to conduct send/receive voice radio check in the assigned frequency modulated net. If unable to make voice contact, initiate late net 		
 entry procedures using the SINCGARS SIP radio. d. Attempt to conduct send/receive voice radio check in the assigned frequency modulated net. If unable to make voice contact, enter time from a known good SINCGARS SIP operating in the same frequency modulated net instead of entering precision lightweight global positioning system receiver time. e. Attempt to conduct send/receive voice radio check in the assigned frequency modulated net. If unable to make voice contact, notify unit maintenance personnel. 		

TASK PERFORMANCE / EVALUATION SUMMARY BLOCK							
ITERATION	1	2	3	4	5	M	TOTAL
TOTAL TASK STEPS EVALUATED							
TOTAL TASK STEPS "GO"							
TRAINING STATUS "GO"/"NO-GO"							

[&]quot;*" indicates a leader task step.

Task Number	Task Title	References
071-329-1006(SL1)	Navigate from One Point on the Ground to Another Point While Dismounted	STP 21-1-SMCT
071-329-1030(SL1)	Navigate from One Point on the Ground to Another Point While Mounted	STP 21-1-SMCT
091-CLT-4029(SL2)	Supervise Preventive Maintenance Checks and Services (PMCS)	STP 21-24-SMCT
850-001-2000(SL2)	Employ Accident Prevention Measures and Risk Mgt Process	STP 21-24-SMCT
850-001-3001(SL3) 850-001-4001(SL4)	Control Mission Safety Hazard Integrate Risk Mgt Into Platoon	STP 21-24-SMCT STP 21-24-SMCT
333 331 .001(011)	mograte man mgt mild i lateon	5 2. 2. OMO

SUPPORTING COLLECTIVE TASKS: NONE

OPFOR TASKS AND STANDARDS

TASK: Conduct Electronic Warfare (34-OPFOR-1012)

CONDITION: OPFOR employs collection and direction finding assets (ground and air), to monitor and locate enemy forces.

STANDARD: The positions of enemy command, intelligence, and logistics units were located. The locations of the positions were forwarded to OPFOR headquarters. Jamming signals were used against enemy radio receivers. Enemy radio nets were monitored and all information of intelligence value was reported to OPFOR HQ.

TASK: Disrupt Enemy Movement and Operations Using Tactical Nuclear Weapons (34-OPFOR-1002)

CONDITION: Orders have been received to use tactical nuclear weapons in the enemy's rear. Key locations have been identified.

STANDARD: Tactical nuclear missiles were delivered on target. Movement of equipment and supplies was disrupted or delayed to forward areas. Enemy equipment and supplies were destroyed. A high rate of nuclear casualties was inflicted among enemy troops.

TASK: Disrupt Enemy Movement and Operations Using Persistent and Non-Persistent Chemical Weapons (34-OPFOR-1001)

CONDITION: Conventional artillery weapons or aircraft are available to deliver chemical weapons. Routes and key bases in the rear area have been selected.

STANDARD: Chemical agents were delivered into targeted areas. The movement of enemy supplies and equipment to forward areas was delayed by disrupting command and control systems. Enemy movement was successfully channeled into predesignated ambush areas. Enemy supplies and equipment were contaminated. A high rate of casualties were inflicted on enemy forces.

TASK: Conduct Hasty Ambush (34-OPFOR-1003)

CONDITION: OPFOR element is moving in a concealed area when an enemy element is reported moving along an adjacent route.

STANDARD: The ambush site was prepared before the arrival of enemy element. The enemy force was surprised and casualties were inflicted within the designated kill zone. Delayed enemy march element from reaching its specified destination. Withdrew, on order, within two minutes of ambush initiation. Reported results of mission to headquarters.

ELEMENTS: COMPANY HEADQUARTERS

COMPANY

TASK: Process Captured Documents and Equipment (19-3-3105.34-0001)

(STANAG 2084) (AR 380-20) (STP 34-97B14-SM-TG)

ITERATION: 1 2 3 4 5 M (Circle)

COMMANDER/LEADER ASSESSMENT: T P U (Circle)

CONDITIONS: Enemy equipment and documents have been captured. Some iterations of this task should be performed in MOPP4.

TASK STANDARDS: The element processed all captured documents and equipment based on disposition instructions within the time standards established by higher headquarters.

TASK STEPS AND PERFORMANCE MEASURES	GO	NO-GO
Tag all captured documents and equipment.		
a. Annotate type of document or equipment (for example, maps, photos, rifles,		
or radios).		
b. Annotate date and time of capture.		
c. Annotate place of capture (grid coordinates).		
d. Annotate capturing unit.		
e. Annotate circumstances of capture.		
f. Annotate prisoner's name (if taken from enemy prisoners of war).		
* 2. Report capture of documents or equipment to higher headquarters.		
Report type of document or equipment.		
b. Report date and time of capture.		
c. Report capturing unit.		
d. Report place of capture (grid coordinates).		
Dispose of documents and equipment according to guidance from higher		
headquarters.		
a. Destroy, secure, evacuate, or abandon the equipment.		
b. Evacuate documents through the chain of command to intelligence		
personnel.		

TASK PERFORMANCE / EVALUATION SUMMARY BLOCK							
ITERATION	1	2	3	4	5	M	TOTAL
TOTAL TASK STEPS EVALUATED							
TOTAL TASK STEPS "GO"							
TRAINING STATUS "GO"/"NO-GO"							

[&]quot;*" indicates a leader task step.

SUPPORTING INDIVIDUAL TASKS

Task Number	Task Title	References
301-371-1000(SL1)	REPORT INTELLIGENCE INFORMATION	STP 21-1-SMCT
301-371-1200(SL2)	PROCESS CAPTURED MATERIEL	STP 21-24-SMCT

Task Number	Task Title	References
850-001-2000(SL2)	Employ Accident Prevention Measures and	STP 21-24-SMCT
	Risk Mgt Process	
850-001-3001(SL3)	Control Mission Safety Hazard	STP 21-24-SMCT
850-001-4001(SL4)	Integrate Risk Mgt Into Platoon	STP 21-24-SMCT

SUPPORTING COLLECTIVE TASKS: NONE

OPFOR TASKS AND STANDARDS

TASK: Disrupt Enemy Movement and Operations Using Tactical Nuclear Weapons (34-OPFOR-1002)

CONDITION: Orders have been received to use tactical nuclear weapons in the enemy's rear. Key locations have been identified.

STANDARD: Tactical nuclear missiles were delivered on target. Movement of equipment and supplies was disrupted or delayed to forward areas. Enemy equipment and supplies were destroyed. A high rate of nuclear casualties was inflicted among enemy troops.

TASK: Surrender to Capturing Unit on the Battlefield (34-OPFOR-1017)

CONDITION: Friendly forces capture OPFOR element in whole or in part during operations. OPFOR soldiers have documents/equipment of tactical value with them when captured.

STANDARD: OPFOR soldiers prevented capture of documents/equipment and consistently hindered efforts of friendly forces to search, segregate, and secure them.

ELEMENTS: COMPANY

COMPANY HEADQUARTERS

TASK: Handle Enemy Prisoners of War (19-3-3106.34-0001)

(<u>STP 34-97E24-SM-TG</u>) (AR 380-20) (AR 381-20)

(STP 34-97B14-SM-TG) (STP 34-97E1-SM)

ITERATION: 1 2 3 4 5 M (Circle)

COMMANDER/LEADER ASSESSMENT: T P U (Circle)

CONDITIONS: Enemy soldiers surrendered or were captured. Some iterations of this task should be performed in MOPP4.

TASK STANDARDS: Took charge of and evaluated enemy prisoners of war in accordance with unit standing operating procedures and the five S's and T (search, silence, segregate, speed, safeguard, and tag).

TASK STEPS AND PERFORMANCE MEASURES	GO	NO-GO
 Search enemy prisoners of war. a. Remove all weapons and documents with intelligence value. b. Return personal items of no military intelligence value such as protective clothing and equipment. c. Give prisoners receipts for personal property taken. 		
 2. Segregate enemy prisoners of war. a. Segregate enemy prisoners of war by rank, sex, deserters, civilians, nationality, and ideology when possible. b. Turn wounded enemy prisoners of war over to medical personnel for evacuation through medical channels. 		
 3. Silence enemy prisoners of war. a. Prevent enemy prisoners of war leaders from giving orders. b. Prevent enemy prisoners of war from planning escape. c. Do not talk in front of enemy prisoners of war except to issue orders and maintain discipline. 		
 4. Safeguard enemy prisoners of war. a. Remove enemy prisoners of war from dangers of the battlefield. b. Do not allow anyone to abuse enemy prisoners of war. c. Treat enemy prisoners of war humanely. 		
 5. Tag the enemy prisoners of war with DA Form 5976 (Enemy Prisoner of War Capture Tag). a. Annotate the following information: (1) Date and time of capture. (2) Capturing unit. (3) Grid coordinates of capture. (4) Circumstance of capture. b. Attach Part A to enemy prisoners of war. c. Retain Part B for unit records. d. Attach Part C to property. 		
 6. Speed enemy prisoners of war to the rear. a. Notify higher headquarters the company has an enemy prisoners of war. b. Remove enemy prisoners of war rearward to the nearest military police collection point. c. Exploit intelligence information. 		

TASK PERFORMANCE / EVALUATION SUMMARY BLOCK							
ITERATION	1	2	3	4	5	M	TOTAL
TOTAL TASK STEPS EVALUATED							
TOTAL TASK STEPS "GO"							
TRAINING STATUS "GO"/"NO-GO"							

[&]quot;*" indicates a leader task step.

Task Number	Task Title	References
181-105-1001(SL1)	Comply with the Law of War and the Geneva and Hague Conventions	STP 21-1-SMCT
181-105-2001(SL2)	Enforce the Law of War and the Geneva and Hague Conventions	STP 21-24-SMCT
181-105-2002(SL2)	Conduct Combat Operations According to the Law of War	STP 21-24-SMCT
191-376-4102(SL2)	Escort EPW/CI to Rear Areas	STP 21-24-SMCT
191-378-6079(SL3)	SUPERVISE THE ESCORT OF EPWCI TO	STP 21-24-SMCT
	COLLECTING POINT/HOLDING AREA	
	ENCLOSURE	
191-379-4405(SL2)	PLAN MOVEMENT OF EPW/CI	STP 21-24-SMCT
850-001-2000(SL2)	Employ Accident Prevention Measures and Risk Mgt Process	STP 21-24-SMCT
850-001-3001(SL3)	Control Mission Safety Hazard	STP 21-24-SMCT
850-001-4001(SL4)	Integrate Risk Mgt Into Platoon	STP 21-24-SMCT
S1-9060.00-3000	Conduct Company and Battalion Operations According to the Laws of War	STP 21-II-MQS
	ŭ	STP 21-I-MQS
S3-9060.00-1000	Conduct Small Unit Combat Operations According to the Law of War	STP 21-II-MQS
	-	STP 21-I-MQS

SUPPORTING COLLECTIVE TASKS: NONE

OPFOR TASKS AND STANDARDS

TASK: Disrupt Enemy Movement and Operations Using Tactical Nuclear Weapons (34-OPFOR-1002)

CONDITION: Orders have been received to use tactical nuclear weapons in the enemy's rear. Key locations have been identified.

STANDARD: Tactical nuclear missiles were delivered on target. Movement of equipment and supplies was disrupted or delayed to forward areas. Enemy equipment and supplies were destroyed. A high rate of nuclear casualties was inflicted among enemy troops.

TASK: Conduct Air Attacks (34-OPFOR-1006)

CONDITION: OPFOR elements in the rear area have forwarded the coordinates of enemy facilities/elements. OPFOR aircraft have been dispatched to attack enemy installations or convoys.

STANDARD: Support sites, command and control facilities, and/or convoys were located. Attack runs on designated targets were conducted. Enemy equipment, supplies, and vehicles were destroyed and enemy personnel were killed.

TASK: Surrender to Capturing Unit on the Battlefield (34-OPFOR-1017)

CONDITION: Friendly forces capture OPFOR element in whole or in part during operations. OPFOR soldiers have documents/equipment of tactical value with them when captured.

STANDARD: OPFOR soldiers prevented capture of documents/equipment and consistently hindered efforts of friendly forces to search, segregate, and secure them.

TASK: Attack (34-OPFOR-1010)

CONDITION: Enemy rear area support base has been located. PIR's and other intelligence requirements have been obtained by OPFOR patrols. Element has automatic and anti-armor weapons, and light mortars. Element is approximately the size of two platoons.

STANDARD: An attack plan was developed. An attack was initiated using a scheme of maneuver that exploited enemy flanks, gaps, and weaknesses. Covered and concealed routes were used to approach enemy areas. Employed indirect fire to support attack. Penetrated enemy defenses. Destroyed equipment and supplies, inflicted casualties, isolated the support base, and blocked reinforcements. The enemy unit was forced to displace.

TASK: Conduct Hasty Ambush (34-OPFOR-1003)

CONDITION: OPFOR element is moving in a concealed area when an enemy element is reported moving along an adjacent route.

STANDARD: The ambush site was prepared before the arrival of enemy element. The enemy force was surprised and casualties were inflicted within the designated kill zone. Delayed enemy march element from reaching its specified destination. Withdrew, on order, within two minutes of ambush initiation. Reported results of mission to headquarters.

TASK: Maintain Contact (34-OPFOR-1011)

CONDITION: OPFOR element is tactically engaged with enemy base defense forces. Enemy forces are withdrawing under pressure.

STANDARD: The enemy forces were engaged decisively. As the enemy withdrew, the unit or force advanced maintaining contact.

ELEMENTS: COMPANY HEADQUARTERS

COMPANY

TASK: Use Passive Air Defense Measures (44-3-C220.34-0001)

(<u>FM 44-8</u>) (FM 101-5-1) (FM 20-3)

(FM 44-30) (FM 55-30)

ITERATION: 1 2 3 4 5 M (Circle)

COMMANDER/LEADER ASSESSMENT: T P U (Circle)

CONDITIONS: The platoon is in a tactical situation. Hostile aerial platforms (rotary-wing, fixed-wing, unmanned aerial vehicles) have been operating in the general area. Platoon weapons control status is "WEAPONS HOLD". Some iterations of this task should be performed in MOPP4.

TASK STANDARDS: Opposing force aerial platforms (rotary-wing, fixed-wing, unmanned aerial vehicles) did not detect the unit. The time required to perform this task in MOPP-4 and or blackout conditions is increased.

TASK STEPS AND PERFORMANCE MEASURES	GO	NO-GO
 * 1. Use passive air defense measures in a tactical situation. a. Use all available resources (camouflage, cover, concealment, dispersion, etc.) to hide personnel and equipment to limit vulnerability. Air situational awareness is achieved by unit monitoring. b. Cover or shade reflective items, particularly windshields and optics. c. Establish and rehearse air attack alarms. d. Disperse vehicles, tents, and supplies to reduce vulnerability to air attack. e. Construct field fortifications with organic equipment as necessary to protect personnel and vulnerable mission-essential equipment. f. Man observation posts (daytime or nighttime) to provide warning of approaching aerial platforms (rotary-wing, fixed-wing, unmanned aerial vehicles). g. Establish a listening watch on the air defense early warning net, if equipment is available and operational. 		
 * 2. Use passive air defense measures in a convoy. a. Convoy commander briefs all unit personnel. b. Camouflage vehicles and equipment before moving out. c. Select column interval based on instructions, mission, and terrain. d. Place crew-served weapons throughout the convoy to cover front, rear, and flanks (avenues of approach). e. Assign soldiers to air guard duties with specific search sectors covering 360 degrees. f. Visually identify threat aerial platforms (rotary-wing, fixed-wing, unmanned aerial vehicles). g. Report all aircraft actions to higher headquarters h. Establish and rehearse air attack alarms. 		
 3. Use passive air defense measures when occupying or displacing. a. Maintain vehicle interval specified in the movement order. b. Stagger vehicles to avoid linear patterns. c. Assign air guards to sectors of search that cover 360 degrees and maintain coverage until convoy completes the movement. d. Visually identify threat aerial platforms (rotary-wing, fixed-wing, unmanned aerial vehicles). 		

TASK STEPS AND PERFORMANCE MEASURES	GO	NO-GO
e. Report all aircraft actions to higher headquarters.		
f. Establish vehicle order of precedence.		

TASK PERFORMANCE / EVALUATION SUMMARY BLOCK							
ITERATION	1	2	3	4	5	М	TOTAL
TOTAL TASK STEPS EVALUATED							
TOTAL TASK STEPS "GO"							
TRAINING STATUS "GO"/"NO-GO"							

[&]quot;*" indicates a leader task step.

Task Number	Task Title	References
01-9001.19-0001	Take Charge of a Platoon or Equivalent Organization	STP 21-II-MQS
	· ·	STP 21-I-MQS
03-9003.02-0001	Manage Accident Risk in Unit Operations	STP 21-II-MQS
	·	STP 21-I-MQS
03-9003.03-0001	Supervise the Management of Accident Risk in Unit Operations	STP 21-II-MQS
	•	STP 21-I-MQS
04-3303.02-0014	Prepare Platoon or Company Combat Orders	STP 21-II-MQS
		STP 21-I-MQS
052-191-1361(SL1)	CAMOUFLAGE YOURSELF AND YOUR	STP 21-1-SMCT
	INDIVIDUAL EQUIPMENT	
052-191-1362(SL1)	CAMOUFLAGE EQUIPMENT	STP 21-1-SMCT
071-326-3013(SL3)	CONDUCT A TACTICAL ROAD MARCH	STP 21-24-SMCT
071-326-5703(SL1)	Construct Individual Fighting Positions	STP 21-1-SMCT
071-326-5704(SL2)	Supervise Construction of a Fighting Position	STP 21-24-SMCT
071-326-5705(SL2)	Establish an Observation Post	STP 21-24-SMCT
071-331-0804(SL1)	Perform Surveillance Without the Aid of Electronic Devices	STP 21-1-SMCT
071-331-0815(SL1)	Practice Noise, Light, and Litter Discipline	STP 21-1-SMCT
113-637-2001(SL1)	Communicate via a Tactical Radio	STP 21-1-SMCT
850-001-2000(SL2)	Employ Accident Prevention Measures and	STP 21-24-SMCT
000 001 2000(022)	Risk Mgt Process	011 21 21 0mo1
850-001-3001(SL3)	Control Mission Safety Hazard	STP 21-24-SMCT
850-001-4001(SL4)	Integrate Risk Mgt Into Platoon	STP 21-24-SMCT
` /	5	

SUPPORTING COLLECTIVE TASKS: NONE

OPFOR TASKS AND STANDARDS

TASK: Conduct Air Attacks (34-OPFOR-1006)

CONDITION: OPFOR elements in the rear area have forwarded the coordinates of enemy facilities/elements. OPFOR aircraft have been dispatched to attack enemy installations or convoys.

STANDARD: Support sites, command and control facilities, and/or convoys were located. Attack runs on designated targets were conducted. Enemy equipment, supplies, and vehicles were destroyed and enemy personnel were killed.

TASK: Conduct Aerial Reconnaissance (34-OPFOR-1007)

CONDITION: OPFOR HQ requires intelligence on the location and identification of enemy elements. Aircraft is dispatched to take photographs and conduct a visual inspection of enemy area.

STANDARD: Located and photographed enemy positions in assigned sectors, to include: support and storage bases and command and control facilities. Visual checks were conducted when possible. The enemy was not engaged. Priority Intelligence Requests and other Information Requirements were reported to OPFOR HQ.

TASK: Disrupt Enemy Movement and Operations Using Tactical Nuclear Weapons (34-OPFOR-1002)

CONDITION: Orders have been received to use tactical nuclear weapons in the enemy's rear. Key locations have been identified.

STANDARD: Tactical nuclear missiles were delivered on target. Movement of equipment and supplies was disrupted or delayed to forward areas. Enemy equipment and supplies were destroyed. A high rate of nuclear casualties was inflicted among enemy troops.

TASK: Attack (34-OPFOR-1010)

CONDITION: Enemy rear area support base has been located. PIR's and other intelligence requirements have been obtained by OPFOR patrols. Element has automatic and anti-armor weapons, and light mortars. Element is approximately the size of two platoons.

STANDARD: An attack plan was developed. An attack was initiated using a scheme of maneuver that exploited enemy flanks, gaps, and weaknesses. Covered and concealed routes were used to approach enemy areas. Employed indirect fire to support attack. Penetrated enemy defenses. Destroyed equipment and supplies, inflicted casualties, isolated the support base, and blocked reinforcements. The enemy unit was forced to displace.

TASK: Conduct Hasty Ambush (34-OPFOR-1003)

CONDITION: OPFOR element is moving in a concealed area when an enemy element is reported moving along an adjacent route.

STANDARD: The ambush site was prepared before the arrival of enemy element. The enemy force was surprised and casualties were inflicted within the designated kill zone. Delayed enemy march element from reaching its specified destination. Withdrew, on order, within two minutes of ambush initiation. Reported results of mission to headquarters.

TASK: Maintain Contact (34-OPFOR-1011)

CONDITION: OPFOR element is tactically engaged with enemy base defense forces. Enemy forces are withdrawing under pressure.

STANDARD: The enemy forces were engaged decisively. As the enemy withdrew, the unit or force advanced maintaining contact.

TASK: Disrupt Enemy Movement and Operations Using Persistent and Non-Persistent Chemical Weapons (34-OPFOR-1001)

CONDITION: Conventional artillery weapons or aircraft are available to deliver chemical weapons. Routes and key bases in the rear area have been selected.

STANDARD: Chemical agents were delivered into targeted areas. The movement of enemy supplies and equipment to forward areas was delayed by disrupting command and control systems. Enemy movement was successfully channeled into predesignated ambush areas. Enemy supplies and equipment were contaminated. A high rate of casualties were inflicted on enemy forces.

ELEMENTS: COMPANY HEADQUARTERS

COMPANY

TASK: Take Active Combined Arms Air Defense Measures Against Hostile Aerial Platforms (44-3-

C221.34-0001)

(FM 44-8) (FM 44-30)

ITERATION: 1 2 3 4 5 M (Circle)

COMMANDER/LEADER ASSESSMENT: T P U (Circle)

CONDITIONS: Unit receives early warning of aerial platforms (rotary-wing, fixed-wing, unmanned aerial vehicles) in the area. Unit personnel detect unknown or hostile aerial platforms (rotary-wing, fixed-wing, unmanned aerial vehicles). Unit is in a tactical environment at weapons control status of "Weapons Tight." Some iterations of this task should be performed in MOPP4.

TASK STANDARDS: Unit destroyed or forced the attacking aerial platforms (rotary-wing, fixed-wing, unmanned aerial vehicles) away from friendly positions.

TASK STEPS AND PERFORMANCE MEASURES	GO	NO-GO
 * 1. Direct combined arms air defense measures against hostile aerial platforms not attacking a stationary unit. a. Give air attack alarm. b. Occupy defensive positions. c. Search assigned sectors for aerial platforms. d. Identify and report presence of aerial platforms in the area and send report to higher headquarters (follow-up). NOTE: When making the decision of whether or not to fire at non-attacking hostile aerial platforms with small arms, take into consideration the assigned mission and tactical situation. Unit must positively, visually identify aerial platforms prior to engaging with small arms unless the aircraft is committing a hostile act. 		
DANGER: Munitions cannot distinguish between friend and foe. Review all airspace control measures. You must perform all precautionary measures to ensure the munitions you fire do not cause injury or death to friendly forces or damage to allied equipment. Even computerized systems require close observation. e. Leader makes engagement decision. f. Unit engages the aerial platforms with all available small arms (rifles and machine guns). NOTE: Expect the firing signature from small arms to disclose unit position. g. Engagement causes no fratricide. h. Reload weapons following engagement.		

TASK STEP	S AND PERFORMAN	ICE MEASURES	GO	NO-GO
NOTES: (1) Aim points for pro (2) Select aim points in football 91 meters. (3) Once the lead distance is endire their weapons at the aim point he aim point, not the lead distancycle starts. (4) Establish preselected aim point is necessary. Volume fire fly through, will achieve the designation of the proof of the point is necessary.				
TYPE AERIAL PLATFORMS	COURSE	AIM POINT		
Jet/Cruise Missile	Crossing	Two football fields in front of		
aerial platforms nose Jet/Cruise Missile aerial platforms nose	Overhead	Two football fields in front of		
Jet/Cruise Missile	Directly at you	Slightly above aerial platforms		
nose Helicopter/UAV of nose	Crossing	One-half football field in front		
Helicopter/UAV	Directly at you	Slightly above helicopter/UAV		
body Helicopter/UAV	Hovering	Slightly above helicopter/UAV		
i. Evaluate situation and commander.	d move unit position	as directed by the unit		
* 2. Direct small arms air defer attacking a moving target. a. Give air attack alarm. b. Disperse vehicles late move the unit. c. Move vehicles to cove crew-served weapons increase dispersion. d. Engage non-attacking e. Visually identify threat f. Report all aerial plates. Senior leader orders h. Engage the aerial plate. Reload weapons follows.				
stationary unit. a. Give air attack alarm. b. All available personne tactical standing oper c. Reload weapons follo	el immediately enga ating procedures. wing the engagements observation posts continuous to higher heado	ntinue to scan their assigned quarters.		

TASK STEPS AND PERFORMANCE MEASURES	GO	NO-GO
g. Evaluate situation and move unit position as directed by the tactical situation or tactical standing operating procedures.		
 * 4. Direct small unit air defense measures during convoy movement. a. Alert vehicle commanders of impending attack. b. Disperse vehicles, alternately, to shoulders on the road (off road, if possible). Turn to covered, concealed position if terrain permits. c. Maintain vehicle intervals or increase interval or dispersion. Use evasive driving techniques. d. Dismount and take up firing positions. e. Prepare personnel to fire on orders of the senior individual present or automatically return fire (per engagement procedures) if an aircraft is 		
attacking. f. Identify the aerial platforms. g. Engage the aerial platforms with all available small arms (rifles and machine		
guns). h. Reload weapons following the attack. i. Report attack to higher headquarters. j. Report casualties to higher headquarters.		

TASK PERFORMANCE / EVALUATION SUMMARY BLOCK							
ITERATION	1	2	3	4	5	М	TOTAL
TOTAL TASK STEPS EVALUATED							
TOTAL TASK STEPS "GO"							
TRAINING STATUS "GO"/"NO-GO"							

[&]quot;*" indicates a leader task step.

Task Number	Task Title	References
01-9001.19-0001	Take Charge of a Platoon or Equivalent Organization	STP 21-II-MQS
		STP 21-I-MQS
03-9003.02-0001	Manage Accident Risk in Unit Operations	STP 21-II-MQS
		STP 21-I-MQS
03-9003.03-0001	Supervise the Management of Accident Risk in Unit Operations	STP 21-II-MQS
	·	STP 21-I-MQS
04-3303.02-0014	Prepare Platoon or Company Combat Orders	STP 21-II-MQS
		STP 21-I-MQS
071-008-0007(SL1)	Engage Targets with an M16A1 or M16A2 Rifle Using an AN/PAS-13 Series Thermal Sight	STP 21-1-SMCT
071-010-0006(SL1)	Engage Targets with an M249 Machine Gun	STP 21-1-SMCT
071-022-0003(SL1)	Load a Caliber .50 M2 Machine Gun	STP 21-1-SMCT
071-100-0003(SL1)	Engage Targets with an M4 or M4A1 Carbine	STP 21-1-SMCT
071-100-0006(SL1)	Load an M4 or M4A1 Carbine	STP 21-1-SMCT
071-312-4027(SL1)	Load an M249 Machine Gun	STP 21-1-SMCT
071-313-3454(SL1)	Engage Targets with a Caliber .50 M2 Machine Gun	STP 21-1-SMCT

Task Number	Task Title	References
071-315-2308(SL1)	Engage Targets with an M16A1 or M16A2 Rifle Using a Night Vision Sight AN/PVS-4	STP 21-1-SMCT
071-326-0513(SL1)	Select Temporary Fighting Positions	STP 21-1-SMCT
071-326-3013(SL3)	CONDUCT A TACTICAL ROAD MARCH	STP 21-24-SMCT
071-331-0804(SL1)	Perform Surveillance Without the Aid of Electronic Devices	STP 21-1-SMCT
071-410-0019(SL3)	Control Organic Fires	STP 21-24-SMCT
113-637-2001(SL1)	Communicate via a Tactical Radio	STP 21-1-SMCT
441-091-2000(SL2)	Defend Against Air Attack (Active)	STP 21-24-SMCT
805C-PAD-2060(SL2	Report Casualties	STP 21-24-SMCT
850-001-2000(SL2)	Employ Accident Prevention Measures and Risk Mgt Process	STP 21-24-SMCT
850-001-3001(SL3)	Control Mission Safety Hazard	STP 21-24-SMCT
850-001-4001(SL4)	Integrate Risk Mgt Into Platoon	STP 21-24-SMCT

SUPPORTING COLLECTIVE TASKS: NONE

OPFOR TASKS AND STANDARDS

TASK: Conduct Air Attacks (34-OPFOR-1006)

CONDITION: OPFOR elements in the rear area have forwarded the coordinates of enemy facilities/elements. OPFOR aircraft have been dispatched to attack enemy installations or convoys.

STANDARD: Support sites, command and control facilities, and/or convoys were located. Attack runs on designated targets were conducted. Enemy equipment, supplies, and vehicles were destroyed and enemy personnel were killed.

TASK: Conduct Aerial Reconnaissance (34-OPFOR-1007)

CONDITION: OPFOR HQ requires intelligence on the location and identification of enemy elements. Aircraft is dispatched to take photographs and conduct a visual inspection of enemy area.

STANDARD: Located and photographed enemy positions in assigned sectors, to include: support and storage bases and command and control facilities. Visual checks were conducted when possible. The enemy was not engaged. Priority Intelligence Requests and other Information Requirements were reported to OPFOR HQ.

TASK: Conduct Electronic Warfare (34-OPFOR-1012)

CONDITION: OPFOR employs collection and direction finding assets (ground and air), to monitor and locate enemy forces.

STANDARD: The positions of enemy command, intelligence, and logistics units were located. The locations of the positions were forwarded to OPFOR headquarters. Jamming signals were used against enemy radio receivers. Enemy radio nets were monitored and all information of intelligence value was reported to OPFOR HQ.

TASK: Disrupt Enemy Movement and Operations Using Tactical Nuclear Weapons (34-OPFOR-1002)

CONDITION: Orders have been received to use tactical nuclear weapons in the enemy's rear. Key locations have been identified.

STANDARD: Tactical nuclear missiles were delivered on target. Movement of equipment and supplies was disrupted or delayed to forward areas. Enemy equipment and supplies were destroyed. A high rate of nuclear casualties was inflicted among enemy troops.

TASK: Attack (34-OPFOR-1010)

CONDITION: Enemy rear area support base has been located. PIR's and other intelligence requirements have been obtained by OPFOR patrols. Element has automatic and anti-armor weapons, and light mortars. Element is approximately the size of two platoons.

STANDARD: An attack plan was developed. An attack was initiated using a scheme of maneuver that exploited enemy flanks, gaps, and weaknesses. Covered and concealed routes were used to approach enemy areas. Employed indirect fire to support attack. Penetrated enemy defenses. Destroyed equipment and supplies, inflicted casualties, isolated the support base, and blocked reinforcements. The enemy unit was forced to displace.

TASK: Maintain Contact (34-OPFOR-1011)

CONDITION: OPFOR element is tactically engaged with enemy base defense forces. Enemy forces are withdrawing under pressure.

STANDARD: The enemy forces were engaged decisively. As the enemy withdrew, the unit or force advanced maintaining contact.

TASK: Disrupt Enemy Movement and Operations Using Persistent and Non-Persistent Chemical Weapons (34-OPFOR-1001)

CONDITION: Conventional artillery weapons or aircraft are available to deliver chemical weapons. Routes and key bases in the rear area have been selected.

STANDARD: Chemical agents were delivered into targeted areas. The movement of enemy supplies and equipment to forward areas was delayed by disrupting command and control systems. Enemy movement was successfully channeled into predesignated ambush areas. Enemy supplies and equipment were contaminated. A high rate of casualties were inflicted on enemy forces.

ELEMENTS: COMPANY HEADQUARTERS

COMPANY

TASK: Conduct Assembly Area Activities (17-2-2000.34-0001)

ITERATION: 1 2 3 4 5 M (Circle)

COMMANDER/LEADER ASSESSMENT: T P U (Circle)

company/trans receives an ODORD/ERACO directing it to accurate a company or accomply area

CONDITIONS: The company/troop receives an OPORD/FRAGO directing it to occupy an assembly area, either independently or as part of a larger unit, in preparation for follow-on missions. The order and/or unit standing operating procedures specify required assembly area activities, readiness condition levels, and priorities of work. Contact is not expected. Some iterations of this task should be performed in MOPP4.

TASK STANDARDS: The company/troop entered the assembly area without stopping or blocking the route of march, established local security, and maintained appropriate readiness condition levels. The unit performed all specified assembly area procedures and executed priorities of work as specified in the OPORD/FRAGO/SOP or by the commander. If available, the troop uses digital equipment to accomplish the mission. No friendly unit suffered casualties or equipment damage as a result of fratricide.

TASK STEPS AND PERFORMANCE MEASURES	GO	NO-GO
* 1. Commander designates and briefs quartering party personnel. a. Assigns quartering party personnel in accordance with higher commander's guidance, SOP, and/or tactical requirements. NOTE: The quartering party leader is usually the troop 1SG, a platoon sergeant, or the senior platoon leader. b. Briefs quartering party leader on the following: (1) Location, boundaries, and orientation of assembly area; (2) Designated platoon areas; (3) Designated tactical command post and support element areas (4) Designated entrances/exits of assembly area; (5) Route the main body will take to assembly area; (6) Tentative arrival time of unit at release point; (7) Order of march the unit will be in when it reaches release point (if moving as part of larger element); (8) Additional equipment/personnel needed to conduct quartering party activities in accordance with OPORD/mission, enemy, terrain, troops, time available, and civilian considerations (METT-TC)/higher commander's guidance, if necessary; (9) Coordination requirements with higher unit's quartering party leader (if conducting quartering party activities as part of a higher unit quartering party); (10) Time and composition of last known enemy activity along route or in tentative assembly area; (11) Known friendly activity along route or in tentative assembly area.		
 * 2. Quartering party leader assembles, briefs, and inspects quartering party personnel. a. Assembles required personnel in accordance with OPORD, METT-TC, or commander's guidance. b. Briefs quartering party personnel on mission. c. Inspects quartering party personnel and equipment. 		

TASK STEPS AND PERFORMANCE MEASURES	GO	NO-GO
 * 3. Quartering party leader coordinates with higher unit quartering party leader, as necessary. NOTE: Quartering party should include nuclear, biological, and chemical reconnaissance assets/equipment to conduct assessment of proposed assembly area. 		
4. Quartering party moves to assembly area site.		
* 5. Quartering party leader reports arrival at assembly area (FM voice/digital).		
 6. Quartering party conducts quartering party activities. a. Reconnoiters area for suitability in accordance with commander's guidance or METT-TC, ensuring, ideally, the site provides: (1) Concealment from air and ground observation; (2) Cover from direct fire; (3) Space for dispersion of vehicles, personnel, and equipment; (4) Entrances, exits, and an internal roadway that provides two way vehicle movement, a firm road surface, and good drainage. b. Organizes and improves area in accordance with commander's guidance and METT-TC. (1) Selects and marks vehicle positions. (2) Improves and marks entrances and exits, as necessary. (3) Reduces and/or marks obstacles within capabilities. c. Emplaces manned observation posts, electronic surveillance equipment, and nuclear, biological, and chemical detection equipment, as necessary. d. Makes initial contact with local residents, as necessary. e. Posts guides at release point or entrance to assembly area. 		
 7. Unit arrives at and conducts initial occupation of assembly area. a. Clears release point without stopping. b. Follows directions from guides and moves into designated vehicle positions. c. Orients weapons systems to cover tentative sectors of responsibility. d. Reports initial occupation to higher headquarters (FM voice/digital). 		
* 8. Commander initiates assembly area activities. a. Reviews organization and suitability of assembly area with quartering party leader. b. Checks suitability of command post location. c. Ensures overlapping observation and direct fire coverage. NOTE: 360-degree observation and direct fire weapons coverage is mandatory if the unit is occupying the assembly area by itself. d. Directs platoon leaders to prepare platoon fire plans. e. Coordinates indirect fire support. f. Determines and implements priorities of work. g. Reconnoiters routes of withdrawal. h. Directs platoon leaders to compile and submit platoon situation reports. i. Coordinates with adjacent units (if any) to ensure there is overlapping observation and direct fire weapons coverage of area. j. Establishes mounted and dismounted observation posts, as necessary. k. Establishes dismounted patrols, as necessary. m. Directs emplacement of hasty obstacles and sensors to reduce dead space, as necessary.		
 n. Directs emplacement of biological and chemical alarms and platoon early warning systems. 		

TASK STEPS AND PERFORMANCE MEASURES	GO	NO-GO
o. Directs camouflaging of vehicles and equipment. p. Establishes communications security in accordance with OPORD/SOP/higher commander's guidance. NOTE: This may include employment of digital systems, wire communications, or use of low power on SINCGARS radios. q. Establishes noise, light, and litter discipline. r. Establishes readiness condition (REDCON) level in accordance with OPORD/METT-TC/higher commander's guidance. (1) RECON-1 (full alert). NOTE: A period of maximum preparedness, REDCON-1 ensures all crewmen are alert and prepared for action immediately. Vehicles are loaded and secured, and weapons are manned. Digital link up, if applicable, is complete. Vehicles are ready to move immediately, with engines running and observation posts pulled in.		
OR (2) REDCON-2 (full alert). NOTE: Equipment is stowed. Digital link up, if applicable, is complete. Platoon vehicles and weapons are manned. Observation posts and chemical alarms are pulled in. Engines are off. All vehicles are ready to move within 15 minutes of notification.		
OR (3) REDCON-3 (reduced alert). NOTE: Fifty percent of each crew stands down for feeding, rest, maintenance, or troop leading procedures. Remaining personnel man vehicles, weapons, and observation posts; monitor radios; and continue with assembly area procedures. Digital link within unit is maintained. Vehicles are ready to move within 30 minutes of notification.		
OR (4) REDCON-4 (minimum alert). NOTE: One man per vehicle monitors radios/phones; remainder of each crew stands down for feeding, rest, maintenance, or troop leading procedures. One vehicle per platoon has crew served weapons manned. Digital link is maintained with platoon leaders/platoon sergeants, as applicable. Observation posts are manned. Vehicles are ready to move within 1 hour of notification. * 9. Commander reports establishment of assembly area to higher headquarters and		
submits consolidated situation report (FM voice or digital). *10. Commander prepares troop fire plan. a. Develops troop fire plan using platoon fire plans and information from higher headquarters and adjacent units. b. Ensures fire plan affords overlapping sectors of observation and fire (including supporting fires) within the unit and with adjacent units. c. Sends copy of fire plan to the higher headquarters commander (messenger/digital).		
 11. Unit conducts priorities of work. a. Establishes and maintains security in accordance with commander's guidance, OPORD/FRAGO, and/or unit SOP. b. Performs necessary vehicle and equipment maintenance procedures including the following: 		

TASK STEPS AND PERFORMANCE MEASURES	GO	NO-GO
 (1) Reports equipment deficiencies through the platoon sergeant to the 1SG/supply sergeant, organizational maintenance personnel, and/or higher echelon maintenance personnel; (2) Within capabilities, recovers or evacuates damaged vehicles and equipment; (3) Performs emergency repairs and operator maintenance, as necessary; (4) Performs and/or assists with scheduled maintenance. c. Coordinates and conducts resupply, including refueling and rearmament. d. Develops and implements sleep plan. 		
 12. Unit performs field sanitation operations, as required. a. Maintains adequate supply of potable water. b. Establishes latrines and hand washing facilities. c. Performs personal hygiene activities. d. If a dining facility section is present, establishes mess facilities and ensures safe food preparation, storage, and disposal. 		
 13. Unit continues to improve the assembly area, as necessary. a. Improves camouflage. b. Improves positions for survivability. c. Clears fields of fire. d. Emplaces obstacles and barriers. e. Continues liaison with locals, as necessary. 		
 14. Unit prepares to depart the assembly area. a. Conducts police call to ensure no equipment, supplies, or other items of tactical or intelligence value are left behind. b. Troop commander progressively increases readiness levels, as required, based on higher commander's guidance or SOP. 		

TASK PERFORMANCE / EVALUATION SUMMARY BLOCK							
ITERATION	1	2	3	4	5	M	TOTAL
TOTAL TASK STEPS EVALUATED							
TOTAL TASK STEPS "GO"							
TRAINING STATUS "GO"/"NO-GO"							

[&]quot;*" indicates a leader task step.

Task Number	Task Title	References
031-503-1037(SL1)	DETECT CHEMICAL AGENTS USING M8	STP 21-1-SMCT
	OR M9 DETECTOR PAPER	
052-191-1361(SL1)	CAMOUFLAGE YOURSELF AND YOUR	STP 21-1-SMCT
	INDIVIDUAL EQUIPMENT	
052-191-1362(SL1)	CAMOUFLAGE EQUIPMENT	STP 21-1-SMCT
052-195-3066(SL3)	DIRECT CONSTRUCTION OF	STP 21-24-SMCT
	NONEXPLOSIVE OBSTACLES	
071-022-0015(SL1)	Prepare a Range Card for a Caliber .50 M2	STP 21-1-SMCT
	Machine Gun	
071-312-4032(SL1)	Prepare a Range Card for an M249 Machine	STP 21-1-SMCT
	Gun	
071-325-4425(SL1)	Employ an M18A1 Claymore Mine	STP 21-1-SMCT

Task Number	Task Title	References
071-326-0513(SL1)	Select Temporary Fighting Positions	STP 21-1-SMCT
071-326-5703(SL1)	Construct Individual Fighting Positions	STP 21-1-SMCT
071-326-5704(SL2)	Supervise Construction of a Fighting Position	STP 21-24-SMCT
071-326-5705(SL2)	Establish an Observation Post	STP 21-24-SMCT
071-326-5775(SL4)	Coordinate with an Adjacent Platoon	STP 21-24-SMCT
071-326-5805(SL3)	Conduct a Route Reconnaissance Mission	STP 21-24-SMCT
071-329-1006(SL1)	Navigate from One Point on the Ground to Another Point While Dismounted	STP 21-1-SMCT
071-329-1019(SL2)	Use a Map Overlay	STP 21-24-SMCT
071-329-1030(SL1)	Navigate from One Point on the Ground to Another Point While Mounted	STP 21-1-SMCT
071-331-0815(SL1)	Practice Noise, Light, and Litter Discipline	STP 21-1-SMCT
071-410-0012(SL3)	Conduct Occupation of an Assembly Area	STP 21-24-SMCT
071-710-0006(SL1)	Plan Use of Night Vision Devices	STP 21-1-SMCT
081-831-1047(SL4)	SUPERVISE THE IMPLEMENTATION OF PREVENTIVE MEDICINE POLICIES	STP 21-24-SMCT
081-831-1053(SL1)	PRACTICE INDIVIDUAL PREVENTIVE MEDICINE COUNTERMEASURES	STP 21-1-SMCT
081-831-9000(SL2)	IMPLEMENT PREVENTIVE MEDICINE MEASURES (PMM)	STP 21-24-SMCT
091-CLT-4029(SL2)	Supervise Preventive Maintenance Checks and Services (PMCS)	STP 21-24-SMCT
101-92Y-0001(SL4)	Supervise Supply Activities	STP 21-24-SMCT
101-92Y-0002(SL3)	Plan Tactical Re-Supply Operations	STP 21-24-SMCT
101-CLT-0198(SL4)	Supervise Tactical Feeding Operation	STP 21-24-SMCT
113-600-2001(SL1)	Communicate Via a Tactical Telephone	STP 21-1-SMCT
113-637-2001(SL1)	Communicate via a Tactical Radio	STP 21-1-SMCT
151-357-0001(SL4)	Supervise CSS Functions During Platoon Operations	STP 21-24-SMCT
441-091-3000(SL3)	Supervise the Implementation of Air Defense Measures	STP 21-24-SMCT
805C-PAD-4595(SL4	Supervise Cross-leveling of Personnel	STP 21-24-SMCT
850-001-2000(SL2)	Employ Accident Prevention Measures and Risk Mgt Process	STP 21-24-SMCT
850-001-3001(SL3)	Control Mission Safety Hazard	STP 21-24-SMCT
850-001-4001(SL4)	Integrate Risk Mgt Into Platoon	STP 21-24-SMCT

SUPPORTING COLLECTIVE TASKS

Task Number	Task Title	References
17-3-2000.17-RSTP	Conduct Assembly Area Activities	

OPFOR TASKS AND STANDARDS

TASK: Disrupt Enemy Movement and Operations Using Persistent and Non-Persistent Chemical Weapons (34-OPFOR-1001)

CONDITION: Conventional artillery weapons or aircraft are available to deliver chemical weapons. Routes and key bases in the rear area have been selected.

STANDARD: Chemical agents were delivered into targeted areas. The movement of enemy supplies and equipment to forward areas was delayed by disrupting command and control systems. Enemy movement was successfully channeled into predesignated ambush areas. Enemy supplies and equipment were contaminated. A high rate of casualties were inflicted on enemy forces.

TASK: Conduct Sniper Operations (34-OPFOR-1005)

CONDITION: OPFOR element has received a sniper mission from headquarters. Snipers are assigned missions in the enemy rear area along major supply routes and near support sites.

STANDARD: Infiltrated enemy area of operations and set up a well concealed location. Vehicle drivers or personnel on foot were engaged with short bursts of semiautomatic fire. Selected targets were killed or wounded. Prevented position from being discovered and evacuated the area without being detected. Results of the operation were reported to OPFOR headquarters.

TASK: Conduct Air Attacks (34-OPFOR-1006)

CONDITION: OPFOR elements in the rear area have forwarded the coordinates of enemy facilities/elements. OPFOR aircraft have been dispatched to attack enemy installations or convoys.

STANDARD: Support sites, command and control facilities, and/or convoys were located. Attack runs on designated targets were conducted. Enemy equipment, supplies, and vehicles were destroyed and enemy personnel were killed.

TASK: Conduct Aerial Reconnaissance (34-OPFOR-1007)

CONDITION: OPFOR HQ requires intelligence on the location and identification of enemy elements. Aircraft is dispatched to take photographs and conduct a visual inspection of enemy area.

STANDARD: Located and photographed enemy positions in assigned sectors, to include: support and storage bases and command and control facilities. Visual checks were conducted when possible. The enemy was not engaged. Priority Intelligence Requests and other Information Requirements were reported to OPFOR HQ.

TASK: Conduct Raid (34-OPFOR-1009)

CONDITION: OPFOR element has occupied an objective rally point and has orders to conduct a raid on a rear area base.

STANDARD: Enemy forces were surprised. Assaulted enemy support base and accomplished assigned tasks. Specified equipment and supplies were destroyed. Decisive engagement was avoided. All personnel were withdrawn from the area within the prescribed time. The collected intelligence data satisfied the Priority Intelligence Requirements.

TASK: Attack (34-OPFOR-1010)

CONDITION: Enemy rear area support base has been located. PIR's and other intelligence requirements have been obtained by OPFOR patrols. Element has automatic and anti-armor weapons, and light mortars. Element is approximately the size of two platoons.

STANDARD: An attack plan was developed. An attack was initiated using a scheme of maneuver that exploited enemy flanks, gaps, and weaknesses. Covered and concealed routes were used to approach enemy areas. Employed indirect fire to support attack. Penetrated enemy defenses. Destroyed equipment and supplies, inflicted casualties, isolated the support base, and blocked reinforcements. The enemy unit was forced to displace.

TASK: Conduct Electronic Warfare (34-OPFOR-1012)

CONDITION: OPFOR employs collection and direction finding assets (ground and air), to monitor and locate enemy forces.

STANDARD: The positions of enemy command, intelligence, and logistics units were located. The locations of the positions were forwarded to OPFOR headquarters. Jamming signals were used against enemy radio receivers. Enemy radio nets were monitored and all information of intelligence value was reported to OPFOR HQ.

TASK: Engage with Indirect Fires (34-OPFOR-1033)

CONDITION: OPFOR unit or observation post is deployed observing a likely avenue of approach. Threat forces are conducting tactical movement along the avenue of approach. OPFOR has communications with supporting indirect fire assets.

STANDARD: Threat forces are detected without giving away OPFOR locations. Detected threat forces are engaged with indirect fires resulting in threat losses, suppression, or neutralization.

ELEMENTS: COMPANY HEADQUARTERS

COMPANY

TASK: Treat Casualties (08-2-0003.34-0001)

(FM 21-11) (AR 350-41) (AR 600-8-1) (FM 3-4) (FM 3-5) (STP 21-1-SMCT)

(STP 21-24-SMCT)

ITERATION: 1 2 3 4 5 M (Circle)

COMMANDER/LEADER ASSESSMENT: T P U (Circle)

CONDITIONS: The unit has sustained casualties and has no organic medical treatment personnel. Threat force contact has been broken. Soldiers are wounded and may have chemical contamination or non-battle injuries. Some unit members are assigned the additional duty of combat lifesavers. Unit personnel are performing first aid (self-aid/buddy aid) treatment and combat lifesavers are providing enhanced first aid treatment until medical treatment personnel arrive. This task is performed simultaneously with other reorganization tasks. Higher headquarters tactical standing operating procedures and operations order are available. Simplified collective-protective equipment is on hand and/or field expedient and natural shelters are available. NOTE: This task should not be trained in MOPP-4 except when treating nuclear, biological, and chemical casualties. Some iterations of this task should be performed in MOPP4.

TASK STANDARDS: Unit personnel provided first aid treatment for casualties in accordance with FM 21-11 and combat lifesaver certification standards. In mission oriented protective posture-4, performance degradation factors increase the time required to provide treatment and limits the type of treatment provided.

TASK STEPS AND PERFORMANCE MEASURES	GO	NO-GO
 * 1. Supervise first aid treatment of casualties. a. Develop treatment plan. b. Monitor treatment and ensure all casualties are treated. c. Direct employment of combat lifesavers to treat casualties. d. Report casualties. e. Coordinate replenishment of class VIII supplies with higher headquarters logistics element. f. Direct distribution of class VIII supplies and equipment. g. Enforce quality control procedures for class VIII items issued to unit elements. 		
 2. Survey casualties. a. Check for responsiveness. b. Check for breathing. c. Check for bleeding. d. Check for head injury. e. Check for shock. f. Check for fractures, to include cervical spine and back fractures. g. Check for burns. 		
 3. Administer life-saving first aid treatment a. Clear all objects from throat of casualty. b. Use jaw thrust method to open airway if cervical spine injury is suspected. c. Perform mouth-to-mouth resuscitation to restore casualty's breathing. 		
4. Control hemorrhage.		

TASK STEPS AND PERFORMANCE MEASURES	GO	NO-GO
 a. Apply dressing and bandages. b. Apply manual direct pressure to wound. c. Elevate extremities. d. Apply pressure dressing to wound. Apply tourniquet as last resort. 		
5. Dress wounds.a. Apply occlusive dressing to an open chest wound, if possible.b. Apply dressing to an open abdominal wound.c. Apply dressing to an open head wound.		
 6. Splint suspected fractures. a. Employ available materials to splint injury. b. Splint fracture in position found. c. Restrict movement of extremities. d. Check circulation for impairment. 		
 7. Provide first aid treatment to casualties with burns. a. Extinguish thermal burn agent(s). b. Remove chemical burn agent(s). c. Eliminate electrical burn source. d. Uncover burn unless stuck to clothing or a chemical environment exists. e. Apply field dressing, if appropriate. 		
 Provide first aid treatment for environmental injuries. Administer treatment for heat injuries. Administer first aid for frostbite. 		
 9. Provide first aid treatment for chemical casualties. a. Take immediate protective steps to protect self and warn others. b. Protect casualty from further contamination. c. Administer nerve agent antidote. d. Administer convulsent antidote for nerve agent, if required. e. Decontaminate casualty, if necessary. 		
10. Prevent shock. a. Position casualty in the correct anti-shock position. b. Loosen clothing and equipment. c. Prevent casualty from chilling or overheating. d. Calm casualty by reassurance.		
 11. Unit combat lifesavers perform enhanced first aid treatment. a. Evaluate casualty for condition and type treatment needed. b. Measure casualty's vital signs. c. Insert oropharyngeal airway in an unconscious casualty. d. Apply a splint to a fractured limb. e. Administer first aid to chemical agent casualties. f. Initiate an intravenous infusion for hypovolemic shock. g. Identify environmental injuries. h. Treat environmental injuries. i. Manage battle fatigue casualties. 		

TASK PERFORMANCE / EVALUATION SUMMARY BLOCK								
ITERATION	1	2	3	4	5	M	TOTAL	
TOTAL TASK STEPS EVALUATED								
TOTAL TASK STEPS "GO"								
TRAINING STATUS "GO"/"NO-GO"								

[&]quot;*" indicates a leader task step.

Task Number	Task Title	References
081-831-0101(SL2)	REQUEST MEDICAL EVACUATION	STP 21-24-SMCT
081-831-1000(SL1)	EVALUATE A CASUALTY	STP 21-1-SMCT
081-831-1003(SL1)	PERFORM FIRST AID TO CLEAR AN	STP 21-1-SMCT
	OBJECT STUCK IN THE THROAT OF A	
	CONSCIOUS CASUALTY	
081-831-1005(SL1)	PERFORM FIRST AID TO PREVENT OR	STP 21-1-SMCT
	CONTROL SHOCK	
081-831-1007(SL1)	PERFORM FIRST AID FOR BURNS	STP 21-1-SMCT
081-831-1008(SL1)	PERFORM FIRST AID FOR HEAT INJURIES	STP 21-1-SMCT
081-831-1025(SL1)	PERFORM FIRST AID FOR AN OPEN	STP 21-1-SMCT
	ABDOMINAL WOUND	
081-831-1026(SL1)	PERFORM FIRST AID FOR AN OPEN	STP 21-1-SMCT
	CHEST WOUND	
081-831-1032(SL1)	PERFORM FIRST AID FOR BLEEDING OF	STP 21-1-SMCT
	AN EXTREMITY	
081-831-1033(SL1)	PERFORM FIRST AID FOR AN OPEN HEAD	STP 21-1-SMCT
	WOUND	
081-831-1034(SL1)	PERFORM FIRST AID FOR A SUSPECTED	STP 21-1-SMCT
	FRACTURE	
081-831-1042(SL1)	PERFORM MOUTH-TO-MOUTH	STP 21-1-SMCT
	RESUSCITATION	
081-831-1044(SL1)	PERFORM FIRST AID FOR NERVE AGENT	STP 21-1-SMCT
	INJURY	
081-831-1045(SL1)	PERFORM FIRST AID FOR COLD INJURIES	STP 21-1-SMCT
081-831-1046(SL1)	TRANSPORT A CASUALTY	STP 21-1-SMCT
081-831-1054(SL2)	EVACUATE CASUALTIES	STP 21-24-SMCT
805C-PAD-2060(SL2	Report Casualties	STP 21-24-SMCT
850-001-2000(SL2)	Employ Accident Prevention Measures and	STP 21-24-SMCT
	Risk Mgt Process	
850-001-3001(SL3)	Control Mission Safety Hazard	STP 21-24-SMCT
850-001-4001(SL4)	Integrate Risk Mgt Into Platoon	STP 21-24-SMCT

SUPPORTING COLLECTIVE TASKS: NONE

OPFOR TASKS AND STANDARDS

TASK: Disrupt Enemy Movement and Operations Using Persistent and Non-Persistent Chemical Weapons (34-OPFOR-1001)

CONDITION: Conventional artillery weapons or aircraft are available to deliver chemical weapons. Routes and key bases in the rear area have been selected.

STANDARD: Chemical agents were delivered into targeted areas. The movement of enemy supplies and equipment to forward areas was delayed by disrupting command and control systems. Enemy movement was successfully channeled into predesignated ambush areas. Enemy supplies and equipment were contaminated. A high rate of casualties were inflicted on enemy forces.

TASK: Disrupt Enemy Movement and Operations Using Tactical Nuclear Weapons (34-OPFOR-1002)

CONDITION: Orders have been received to use tactical nuclear weapons in the enemy's rear. Key locations have been identified.

STANDARD: Tactical nuclear missiles were delivered on target. Movement of equipment and supplies was disrupted or delayed to forward areas. Enemy equipment and supplies were destroyed. A high rate of nuclear casualties was inflicted among enemy troops.

TASK: Disrupt Friendly Defensive Operations (34-OPFOR-1014)

CONDITION: Friendly forces are establishing local defensive positions and obstacles. OPFOR element receives orders to harass and disrupt these efforts. OPFOR has offensive air support and NBC weapons available.

STANDARD: OPFOR element located and penetrated friendly positions and caused a halt or disruption in work being completed on defenses.

TASK: Breach an Obstacle (34-OPFOR-1015)

CONDITION: OPFOR lead element encounters an obstacle blocking its avenue of approach as it advances toward friendly forces.

STANDARD: OPFOR lead element breached the obstacle before the OPFOR main body reached the site.

TASK: Counter Passage of Lines (34-OPFOR-1016)

CONDITION: Friendly units are in defense positions but are expected to attempt a passage of lines. Friendly forces have close air support and NBC capabilities. The OPFOR element receives orders to disrupt the friendly passage of lines.

STANDARD: The friendly force passage of lines was delayed by the OPFOR element for a minimum of two hours.

TASK: Conduct Terrorist and Saboteur Attacks (34-OPFOR-1013)

CONDITION: OPFOR dispatches small team(s) into enemy rear area to disrupt support operations.

STANDARD: Rear support bases and command and control facilities were located. Rear area support operations were delayed and disrupted. Rear area bases were infiltrated to conduct sabotage and terrorist activities. Supplies and equipment were destroyed and casualties were inflicted.

TASK: Conduct Raid (34-OPFOR-1009)

CONDITION: OPFOR element has occupied an objective rally point and has orders to conduct a raid on a rear area base.

STANDARD: Enemy forces were surprised. Assaulted enemy support base and accomplished assigned tasks. Specified equipment and supplies were destroyed. Decisive engagement was avoided. All personnel were withdrawn from the area within the prescribed time. The collected intelligence data satisfied the Priority Intelligence Requirements.

ELEMENTS: COMPANY HEADQUARTERS

COMPANY

TASK: Transport Casualties (08-2-C316.34-0001)

 (FM 8-10)
 (051-E-0006)
 (AR 385-10)

 (AR 600-8-1)
 (FM 3-0)
 (FM 12-6)

 (FM 20-400)
 (FM 21-11)
 (FM 3-4)

(FM 3-5) (FM 57-38)

ITERATION: 1 2 3 4 5 M (Circle)

COMMANDER/LEADER ASSESSMENT: T P U (Circle)

CONDITIONS: Unit personnel are wounded and some may be chemically contaminated. Threat force contact has been broken. Unit defenses have been reorganized. Casualties are transported from defensive positions to designated casualty collection points. All methods of transport are employed. Some wounded enemy prisoners of war casualties may require transport. This task is performed simultaneously with other reorganization tasks. The tactical standing operating procedures (SOP) and higher headquarters OPORD are available. Simplified collective-protective equipment is on hand and/or field expedient and natural shelters are available. Some iterations of this task should be performed in MOPP4.

TASK STANDARDS: Casualties were transported as soon as the tactical situation permitted in accordance with the tactical standing operating procedures, OPORD, the provisions of the Geneva Conventions, and FM 8-10-16. At

MOPP-4, performance degradation factors increase the time required to transport casualties.

GO	NO-GO

TASK STEPS AND PERFORMANCE MEASURES	GO	NO-GO
 a. Select type of manual carry appropriate to situation and injury. b. Transport casualty without causing further injury in accordance with FM 8-10. 		
4. Transport casualties to casualty collection points using litter carries. a. Identify litter team(s). b. Construct improvised litter from available material, as required. c. Secure casualty on litter. d. Transport casualty without causing further injury in accordance with FM 8-10.		
 5. Transport casualties to a medical treatment facility using available vehicles. a. Load maximum number of casualties in accordance with FM 8-10. b. Secure casualties in vehicle. c. Transport casualties without causing further injury in accordance with FM 8-10. 		
 * 6. Request aero-medical evacuation. a. Transmit request in accordance with FM 8-10, OPORD, and tactical standing operating procedures. b. Select landing site, which provides sufficient space for helicopter hover, landing, and takeoff in accordance with FM 8-10 and FM 57-38. c. Supervise removal of all dangerous objects likely to be blown about prior to aircraft arrival. d. Supervise security of landing site in accordance with the tactical standing operating procedures. 		
 7. Assist in loading ambulance. a. Employ proper carrying and loading techniques in accordance with FM 8-10. b. Load casualties in the sequence directed by crew. c. Load casualties without causing unnecessary discomfort. d. Employ safety procedures in accordance with AR 385-10, FM 8-10, and tactical standing operating procedures. e. Employ environmental protection procedures in accordance with AR 200-1 and tactical standing operating procedures. 		
 8. Transport chemically contaminated casualties. a. Assume MOPP-4. b. Mark contaminated casualties in accordance with the tactical standing operating procedures. c. Notify supporting MTF that contaminated casualties are en route to their location. d. Transport casualties directly to a designated decontamination and treatment station. e. Protect casualties from further contamination during transport. 		
 9. Transport enemy prisoner of war casualties. a. Maintain security of enemy prisoner of war casualties in accordance with tactical standing operating procedures. b. Search enemy prisoner of war casualties for weapons and ordinance prior to evacuation. c. Transport enemy prisoners of war casualties in accordance with the provisions of the Geneva Conventions and the tactical standing operating procedures. 		

TASK PERFORMANCE / EVALUATION SUMMARY BLOCK							
ITERATION	1	2	3	4	5	M	TOTAL
TOTAL TASK STEPS EVALUATED							
TOTAL TASK STEPS "GO"							
TRAINING STATUS "GO"/"NO-GO"							

[&]quot;*" indicates a leader task step.

Task Number	Task Title	References
031-503-1015(SL1)	PROTECT YOURSELF FROM NBC	STP 21-1-SMCT
	INJURY/CONTAMINATION WITH THE	
	APPROPRIATE MISSION-ORIENTED	
031-503-1023(SL2)	PROTECTIVE POSTURE (MOPP) GEAR PROTECT YOURSELF FROM NBC	STP 21-24-SMCT
031-303-1023(3L2)	INJURY/CONTAMINATION WHEN	31F 21-24-3WG1
	CHANGING MISSION-ORIENTED	
	PROTECTIVE POSTURE (MOPP) GEAR	
031-503-1035(SL1)	PROTECT YOURSELF FROM	STP 21-1-SMCT
,	CHEMICAL/BIOLOGICAL CONTAMINATION	
	USING YOUR ASSIGNED PROTECTIVE	
	MASK	
031-503-3008(SL2)	IMPLEMENT MISSION-ORIENTED	STP 21-24-SMCT
	PROTECTIVE POSTURE	
081-831-0101(SL2)	REQUEST MEDICAL EVACUATION	STP 21-24-SMCT
081-831-1000(SL1)	EVALUATE A CASUALTY	STP 21-1-SMCT
081-831-1046(SL1)	TRANSPORT A CASUALTY	STP 21-1-SMCT
081-831-1054(SL2)	EVACUATE CASUALTIES	STP 21-24-SMCT
191-376-4102(SL2)	Escort EPW/CI to Rear Areas	STP 21-24-SMCT STP 21-24-SMCT
441-091-2000(SL2) 441-091-3000(SL3)	Defend Against Air Attack (Active) Supervise the Implementation of Air Defense	STP 21-24-SMCT
441-091-3000(SL3)	Measures	317 21-24-3WC1
805C-PAD-2060(SL2	Report Casualties	STP 21-24-SMCT
850-001-2000(SL2)	Employ Accident Prevention Measures and	STP 21-24-SMCT
,	Risk Mgt Process	
850-001-3001(SL3)	Control Mission Safety Hazard	STP 21-24-SMCT
850-001-4001(SL4)	Integrate Risk Mgt Into Platoon	STP 21-24-SMCT

SUPPORTING COLLECTIVE TASKS: NONE

OPFOR TASKS AND STANDARDS

TASK: Conduct Hasty Ambush (34-OPFOR-1003)

CONDITION: OPFOR element is moving in a concealed area when an enemy element is reported moving along an adjacent route.

STANDARD: The ambush site was prepared before the arrival of enemy element. The enemy force was surprised and casualties were inflicted within the designated kill zone. Delayed enemy march element from reaching its specified destination. Withdrew, on order, within two minutes of ambush initiation. Reported results of mission to headquarters.

TASK: Disrupt Enemy Movement and Operations Using Tactical Nuclear Weapons (34-OPFOR-1002)

CONDITION: Orders have been received to use tactical nuclear weapons in the enemy's rear. Key locations have been identified.

STANDARD: Tactical nuclear missiles were delivered on target. Movement of equipment and supplies was disrupted or delayed to forward areas. Enemy equipment and supplies were destroyed. A high rate of nuclear casualties was inflicted among enemy troops.

TASK: Conduct Terrorist and Saboteur Attacks (34-OPFOR-1013)

CONDITION: OPFOR dispatches small team(s) into enemy rear area to disrupt support operations.

STANDARD: Rear support bases and command and control facilities were located. Rear area support operations were delayed and disrupted. Rear area bases were infiltrated to conduct sabotage and terrorist activities. Supplies and equipment were destroyed and casualties were inflicted.

TASK: Disrupt Friendly Defensive Operations (34-OPFOR-1014)

CONDITION: Friendly forces are establishing local defensive positions and obstacles. OPFOR element receives orders to harass and disrupt these efforts. OPFOR has offensive air support and NBC weapons available.

STANDARD: OPFOR element located and penetrated friendly positions and caused a halt or disruption in work being completed on defenses.

TASK: Breach an Obstacle (34-OPFOR-1015)

CONDITION: OPFOR lead element encounters an obstacle blocking its avenue of approach as it advances toward friendly forces.

STANDARD: OPFOR lead element breached the obstacle before the OPFOR main body reached the site.

TASK: Disrupt Enemy Movement and Operations Using Persistent and Non-Persistent Chemical Weapons (34-OPFOR-1001)

CONDITION: Conventional artillery weapons or aircraft are available to deliver chemical weapons. Routes and key bases in the rear area have been selected.

STANDARD: Chemical agents were delivered into targeted areas. The movement of enemy supplies and equipment to forward areas was delayed by disrupting command and control systems. Enemy movement was successfully channeled into predesignated ambush areas. Enemy supplies and equipment were contaminated. A high rate of casualties were inflicted on enemy forces.

TASK: Conduct Deliberate Ambush (34-OPFOR-1004)

CONDITION: OPFOR element is operating along an enemy major supply route. Intelligence has reported an enemy convoy approaching the element. Headquarters has ordered complete destruction of the march element. The march element is approximately fifteen minutes from the ambush point. OPFOR element possesses automatic weapons, anti-armor weapons, and command detonated mines.

STANDARD: Prepared ambush site before arrival of enemy convoy. Surprised enemy forces. Forced enemy march element to halt in kill zone. Killed, wounded, or captured enemy personnel and destroyed all vehicles and equipment. Consolidated and withdrew from the area on order. Results of the mission were reported to headquarters.

ELEMENTS: COMPANY HEADQUARTERS

COMPANY

TASK: Conduct Battlefield Stress Reduction and Prevention Procedures (08-2-R303.34-0001)

(<u>FM 22-51</u>) (158-M-1385) (DA PAM 600-63-10)

(FM 26-2) (FM 3-4) (FM 3-5)

ITERATION: 1 2 3 4 5 M (Circle)

COMMANDER/LEADER ASSESSMENT: T P U (Circle)

CONDITIONS: Combat health support operations have commenced. Unit personnel are deployed in support of higher headquarters operations. The unit's sleep plan and SOP to manage battle fatigue have been developed. Personnel have been cross-trained on critical tasks. Operations are continuous over a prolonged period of time causing stressful situations for personnel. The commander has directed that battlefield stress management procedures be implemented. Simplified collective-protective equipment is on hand and/or field expedient and natural shelters are available. NOTE: Due to the technical knowledge and skills required to perform some military occupational specialty specific tasks, caution must be exercised when cross training personnel. For instance, nonmedical personnel cannot be cross trained to perform military occupational specialty specific medical tasks. Some iterations of this task should be performed in MOPP4.

TASK STANDARDS: Unit applied techniques to counter battlefield stress. At MOPP-4, performance degradation factors increase the need for stress prevention implementation.

TASK STEPS AND PERFORMANCE MEASURES	GO	NO-GO
 * 1. Perform stress prevention leader actions. a. Issue warning orders, OPORDs, and FRAGOs to the lowest possible level. b. Provide soldiers an accurate assessment of the friendly and enemy situation. c. Brief leader's intention to all unit personnel. d. Speak positively concerning the unit's missions, purpose, and abilities. e. Encourage a positive attitude throughout the unit. f. Institute an information dissemination plan designed to quell and prevent rumors. g. Inform personnel of availability of religious support. 		
 * 2. Implement sleep plan. a. Provide a safe and secure area away from vehicles and other high noise activities. b. Adjust the sleep plan as dictated by tactical situation. c. Enforce the sleep plan in accordance with the tactical standing operating procedures. 		
 * 3. Implement task rotation or restructuring procedures. a. Alternate cross trained unit personnel on critical tasks, as required. b. Rotate unit personnel between demanding and nondemanding tasks. c. Assign two soldiers to function independently on tasks requiring a high degree of accuracy. d. Adjust task rotation policies and procedures to the tactical situation. 		
 * 4. Implement stress coping and management techniques. a. Integrate new members into the unit immediately. b. Assist soldiers in resolving home front problems. 		

TASK STEPS AND PERFORMANCE MEASURES	GO	NO-GO
c. Implement a buddy system to observe signs of stress or battle fatigue		
among soldiers and leaders.		
d. Provide instruction on relaxation techniques to all personnel prior to		
deployment.		
e. Conduct after action debriefings.		
 Schedule a critical event debriefing after any especially traumatic event in accordance with FM 22-51. 		
g. Conduct unit award, decoration, recognition, and memorial ceremonies.		
g. Conduct drift award, docorditori, rooogintori, and moment conditions.		
* 5. Implement stress control techniques.		
 a. Implement a plan to deal with mild, seriously stressed, or battle fatigue 		
cases.		
b. Assign soldiers showing signs of severe stress or battle fatigue to simple		
tasks.		
c. Direct personnel to be supportive of stressed or battle fatigue soldiers.		
d. Refer soldiers showing signs of serious stress or battle fatigue to supporting		
medical treatment facility for evaluation. e. Reintegrate "return-to-duty" soldiers into their specific element.		
e. Remitegrate return-to-duty soluters into their specific element.		
6. Employ stress prevention measures.		
 a. Maintain a positive attitude concerning the unit's mission, purpose, and abilities. 		
b. Comply with commander's sleep plan.		
 c. Identify other soldiers with signs of stress or battle fatigue. 		
d. Provide immediate buddy aid support.		
e. Report signs of stress or battle fatigue in other soldiers to immediate		
supervisor.		
f. Accept new unit members immediately.		
g. Practice relaxation techniques at appropriate times and places.		
h. Participate in buddy systems and after action debriefings.		

TASK PERFORMANCE / EVALUATION SUMMARY BLOCK							
ITERATION 1 2 3 4 5 M TOTAL							TOTAL
TOTAL TASK STEPS EVALUATED							
TOTAL TASK STEPS "GO"							
TRAINING STATUS "GO"/"NO-GO"							

[&]quot;*" indicates a leader task step.

Task Number	Task Title	References
071-326-5502(SL2)	Issue a Fragmentary Order	STP 21-24-SMCT
071-326-5503(SL2)	Issue a Warning Order	STP 21-24-SMCT
071-326-5505(SL2)	Issue an Oral Operation Order	STP 21-24-SMCT
805C-PAD-4595(SL4	Supervise Cross-leveling of Personnel	STP 21-24-SMCT
850-001-2000(SL2)	Employ Accident Prevention Measures and	STP 21-24-SMCT
	Risk Mgt Process	
850-001-3001(SL3)	Control Mission Safety Hazard	STP 21-24-SMCT
850-001-4001(SL4)	Integrate Risk Mgt Into Platoon	STP 21-24-SMCT
S3-9001.18-0001	Manage Organizational Stress	STP 21-II-MQS
		STP 21-I-MQS
S3-9001.18-0002	Minimize Combat Stress	STP 21-II-MQS

Task Number Task Title References
STP 21-I-MQS

SUPPORTING COLLECTIVE TASKS: NONE

OPFOR TASKS AND STANDARDS

TASK: Disrupt Enemy Movement and Operations Using Persistent and Non-Persistent Chemical Weapons (34-OPFOR-1001)

CONDITION: Conventional artillery weapons or aircraft are available to deliver chemical weapons. Routes and key bases in the rear area have been selected.

STANDARD: Chemical agents were delivered into targeted areas. The movement of enemy supplies and equipment to forward areas was delayed by disrupting command and control systems. Enemy movement was successfully channeled into predesignated ambush areas. Enemy supplies and equipment were contaminated. A high rate of casualties were inflicted on enemy forces.

TASK: Conduct Air Attacks (34-OPFOR-1006)

CONDITION: OPFOR elements in the rear area have forwarded the coordinates of enemy facilities/elements. OPFOR aircraft have been dispatched to attack enemy installations or convoys.

STANDARD: Support sites, command and control facilities, and/or convoys were located. Attack runs on designated targets were conducted. Enemy equipment, supplies, and vehicles were destroyed and enemy personnel were killed.

ELEMENTS: COMPANY HEADQUARTERS

COMPANY

TASK: Perform Field Sanitation Functions (08-2-R315.34-0001)

(<u>FM 21-10</u>) (AR 385-10) (AR 40-5) (FM 21-10-1) (FM 3-4) (FM 3-5)

ITERATION: 1 2 3 4 5 M (Circle)

COMMANDER/LEADER ASSESSMENT: T P U (Circle)

CONDITIONS: Health hazards exist that require field sanitation measures. The unit is in the field without permanent sanitation or water facilities. The commander has selected and trained the unit field sanitation team. The combat health support plan, tactical standing operating procedures, and higher headquarters OPORD are available. All required sanitation equipment is available. Field sanitation measures are continuous and are performed simultaneously with other operational tasks. Simplified collective-protective equipment is on hand and/or field expedient and natural shelters are available. Some iterations of this task should be performed in MOPP4.

TASK STANDARDS: Field sanitation measures were accomplished in accordance with the tactical standing operating procedures, OPORD, and FM 21-10. Field sanitation team performed field sanitation measures in accordance with the tactical standing operating procedures, FM 21-10, and commander's guidance. At MOPP-4, only minimum essential sanitation activities are performed.

TASK STEPS AND PERFORMANCE MEASURES	GO	NO-GO
 * 1. Commander directs field sanitation measures. a. Direct field sanitation activities to counter the medical threat. b. Monitor field sanitation activities for compliance with FM 21-10 and tactical standing operating procedures. c. Enforce individual field sanitation measures. d. Request assistance from the supporting preventive medicine element for sanitation problems that are beyond the expertise of the unit's field sanitation team in accordance with tactical standing operating procedures and OPORD. e. Correct field sanitation deficiencies. f. Report field sanitation deficiencies which cannot be corrected by unit personnel to the field sanitation team. g. Enforce safety procedures in accordance with AR 385-10 and tactical standing operating procedures. h. Enforce environmental protection procedures in accordance with AR 200-1 and tactical standing operating procedures 		
 Field sanitation team supervises unit field sanitation measures. a. Maintain field sanitation basic load in accordance with AR 40-5 and FM 21-10-1. b. Supervise distribution of field sanitation basic load items in accordance with AR 40-5 and FM 21-10-1. c. Test unit water supply for required chlorine residual level in accordance with FM 21-10-1 and tactical standing operating procedures. d. Inspect water containers and trailers in accordance with FM 21-10-1 and tactical standing operating procedures. e. Monitor personnel to ensure use of personal protective measures against arthropods (skin, clothing, and bed net repellent) and rodents in accordance with applicable directives and commander's guidance. 		

TASK STEPS AND PERFORMANCE MEASURES	GO	NO-GO
f. Conduct rodents surveys, as required.		
 g. Monitor personnel for employment of correct hygiene measures. 		
h. Monitor waste facilities and procedures for compliance with AR 40-5, FM		
21-10-1, and tactical standing operating procedures as required.		
 i. Inspect latrines and urinals in accordance with FM 21-10-1 and tactical standing operating procedures. 		
j. Inspect liquid and solid waste disposal facilities to ensure compliance with		
AR 40-5, FM 21-10-1, and tactical standing operating procedures.		
 k. Inspect hand washing devices in accordance with FM 21-10-1 and tactical standing operating procedures. 		
 Inspect transport, storage, preparation, and service of food for compliance with FM 21-10-1 and tactical standing operating procedures. 		
m. Provide advice, recommendations, and training requirements to the commander.		
n. Enforce safety procedures in accordance with AR 385-10 and tactical		
standing operating procedures.		
o. Enforce environmental protection procedures in accordance with AR 200-1		
and tactical standing operating procedures.		
3. Employ field sanitation measures.		
a. Maintain prescribed load of water purification materials in accordance with		
AR 40-5, FM 21-10, and tactical standing operating procedures.		
b. Prepare non potable water for personal use in accordance with FM 21-10		
and tactical standing operating procedures.		
c. Consume only water designated as potable.		
d. Maintain latrines and hand washing facilities in accordance with FM 21-10		
and tactical standing operating procedures.		
 e. Employ preventive measures against cold and heat injuries. 		
f. Employ personal hygiene measures.		
g. Employ preventive measures against arthropod and rodent infestation, to		
include using skin, clothing, and bed net repellent.		
h. Report field sanitation deficiencies to the field sanitation team.		
i. Employ safety procedures in accordance with AR 385-10 and tactical		
standing operating procedures.		
j. Employ environmental protection procedures in accordance with AR 200-1		
and tactical standing operating procedures.		

TASK PERFORMANCE / EVALUATION SUMMARY BLOCK							
ITERATION	1	2	3	4	5	М	TOTAL
TOTAL TASK STEPS EVALUATED							
TOTAL TASK STEPS "GO"							
TRAINING STATUS "GO"/"NO-GO"							

[&]quot;*" indicates a leader task step.

Task Number	Task Title	References
03-8310.00-3021	Protect Yourself Against Biting Insects	STP 21-II-MQS
		STP 21-I-MQS
03-8310.00-3022	Protect Yourself Against Diarrhea and Dysentery	STP 21-II-MQS

Task Number	Task Title	References
		STP 21-I-MQS
03-8310.00-3023	Practice Personal Hygiene to Maintain Fitness	STP 21-II-MQS
		STP 21-I-MQS
04-3304.01-0002	Conduct Inspection	STP 21-II-MQS
		STP 21-I-MQS
04-8310.00-3017	Protect Yourself Against Cold	STP 21-II-MQS
		STP 21-I-MQS
04-8310.00-3018	Give First Aid for Frostbite	STP 21-II-MQS
		STP 21-I-MQS
04-8310.00-3019	Protect Yourself Against Heat	STP 21-II-MQS
		STP 21-I-MQS
04-8310.00-3020	Give First Aid for Heat Injuries	STP 21-II-MQS
		STP 21-I-MQS
081-831-0102	SUPERVISE UNIT PREVENTIVE MEDICINE	STP 21-24-SMCT
	AND FIELD SANITATION PROCEDURES	
081-831-1008(SL1)	PERFORM FIRST AID FOR HEAT INJURIES	STP 21-1-SMCT
081-831-1045(SL1)	PERFORM FIRST AID FOR COLD INJURIES	STP 21-1-SMCT
081-831-1047(SL4)	SUPERVISE THE IMPLEMENTATION OF	STP 21-24-SMCT
	PREVENTIVE MEDICINE POLICIES	
081-831-1053(SL1)	PRACTICE INDIVIDUAL PREVENTIVE	STP 21-1-SMCT
	MEDICINE COUNTERMEASURES	
081-831-1055(SL4)	ENSURE UNIT COMBAT LIFESAVER	STP 21-24-SMCT
004 004 0000(01 0)	REQUIREMENTS ARE MET	OTD 04 04 0140T
081-831-9000(SL2)	IMPLEMENT PREVENTIVE MEDICINE	STP 21-24-SMCT
070 004 0000(010)	MEASURES (PMM)	0.77 0.4 0.4 0.4 0.7
850-001-2000(SL2)	Employ Accident Prevention Measures and	STP 21-24-SMCT
050 004 0004(010)	Risk Mgt Process	0.70 04 04 08407
850-001-3001(SL3)	Control Mission Safety Hazard	STP 21-24-SMCT
850-001-4001(SL4)	Integrate Risk Mgt Into Platoon	STP 21-24-SMCT

SUPPORTING COLLECTIVE TASKS: NONE

OPFOR TASKS AND STANDARDS

TASK: Disrupt Enemy Movement and Operations Using Tactical Nuclear Weapons (34-OPFOR-1002)

CONDITION: Orders have been received to use tactical nuclear weapons in the enemy's rear. Key locations have been identified.

STANDARD: Tactical nuclear missiles were delivered on target. Movement of equipment and supplies was disrupted or delayed to forward areas. Enemy equipment and supplies were destroyed. A high rate of nuclear casualties was inflicted among enemy troops.

TASK: Disrupt Enemy Movement and Operations Using Persistent and Non-Persistent Chemical Weapons (34-OPFOR-1001)

CONDITION: Conventional artillery weapons or aircraft are available to deliver chemical weapons. Routes and key bases in the rear area have been selected.

STANDARD: Chemical agents were delivered into targeted areas. The movement of enemy supplies and equipment to forward areas was delayed by disrupting command and control systems. Enemy movement was successfully channeled into predesignated ambush areas. Enemy supplies and equipment were contaminated. A high rate of casualties were inflicted on enemy forces.

TASK: Conduct Hasty Ambush (34-OPFOR-1003)

CONDITION: OPFOR element is moving in a concealed area when an enemy element is reported moving along an adjacent route.

STANDARD: The ambush site was prepared before the arrival of enemy element. The enemy force was surprised and casualties were inflicted within the designated kill zone. Delayed enemy march element from reaching its specified destination. Withdrew, on order, within two minutes of ambush initiation. Reported results of mission to headquarters.

TASK: Conduct Air Attacks (34-OPFOR-1006)

CONDITION: OPFOR elements in the rear area have forwarded the coordinates of enemy facilities/elements. OPFOR aircraft have been dispatched to attack enemy installations or convoys.

STANDARD: Support sites, command and control facilities, and/or convoys were located. Attack runs on designated targets were conducted. Enemy equipment, supplies, and vehicles were destroyed and enemy personnel were killed.

TASK: Conduct Raid (34-OPFOR-1009)

CONDITION: OPFOR element has occupied an objective rally point and has orders to conduct a raid on a rear area base.

STANDARD: Enemy forces were surprised. Assaulted enemy support base and accomplished assigned tasks. Specified equipment and supplies were destroyed. Decisive engagement was avoided. All personnel were withdrawn from the area within the prescribed time. The collected intelligence data satisfied the Priority Intelligence Requirements.

ELEMENT: COMPANY HEADQUARTERS

TASK: Perform Unit Graves Registration (GRREG) Operations (10-2-C318.34-0001) (FM 10-63-1) (FM 3-5) (FM 3-5)

ITERATION: 1 2 3 4 5 M (Circle)

COMMANDER/LEADER ASSESSMENT: T P U (Circle)

CONDITIONS: The company has sustained fatalities. The tactical situation permits graves registration operations to be performed. Some remains may be contaminated. Tactical standing operating procedures is available. There are no graves registration personnel available. The task is performed by non-mortuary affairs personnel. The theater commander has authorized emergency burials. Note: At MOPP-4 only those tasks deemed mission essential by the commander are performed. Some iterations of this task should be performed in MOPP4.

TASK STANDARDS: Company either recovered the killed in action and evacuated them to a designated mortuary affairs collection point or performed an emergency burial. Personal possessions were not lost. Locations of emergency graves were recorded and reported to higher headquarters.

TASK STEPS AND PERFORMANCE MEASURES	GO	NO-GO
 * 1. Company commander designates a search and recovery team. a. Selects search and recovery team leaders. b. Issues guidance. 		
 * 2. Team leader prepares for the search. a. Performs a map or aerial reconnaissance of the search area. b. Identifies additional support requirements. c. Requests additional support requirements from higher headquarters. d. Identifies search pattern to be used. e. Coordinates nuclear, biological, and chemical and explosive ordinance disposal assistance with higher headquarters. f. Coordinates security of area with higher headquarters. 		
 * 3. Team leader supervises the search, recovery, and evacuation operations. a. Briefs search and recovery team(s) on operational procedures. b. Issues personal effects bags, human remains pouches (if available), and nuclear, biological, and chemical agent tags. c. Assigns area of search. d. Monitors search and recovery team(s) operations for compliance with tactical standing operating procedures and commander's guidance. e. Coordinates evacuation operations with higher headquarters. f. Forwards situation report in accordance with tactical standing operating procedures to higher headquarters. 		
 4. Conduct the search. a. Check immediate area for mines or booby traps. b. Search assigned areas for remains and personal effects. c. Mark terrain locations of remains with pegs. d. Collect all disassociated personal effects. e. Record the eight digit grid coordinate of the recovery site. 		
Recover remains. a. Establish tentative identification.		

TASK STEPS AND PERFORMANCE MEASURES	GO	NO-GO
 b. Attach nuclear, biological, and chemical tag or tag marked with a large "C" to contaminated or contagious remains. c. Attach personal effects to remains. d. Shroud remains with available materials. e. Prepare a recovery site sketch of the site. f. Prepare a map overlay of the recovery site. 		
 6. Evacuate remains. a. Verify personal effects are attached to remains. b. Load remains in ground transportation feet first, in aircraft head first. c. Transport remains in a covered vehicle or aircraft to a designated mortuary affairs collection point. 		
 * 7. Team leader supervises emergency burials. a. Identifies specific burial site. b. Supervises marking of grave site. c. Supervises the burying of all recovered remains and their personal effects. 		
8. Perform emergency burials. a. Prepare the grave site. b. Place remains in the grave. c. Mark all grave sites. d. Bury U.S., Allied, and enemy forces remains and personal effects in separate grave site(s).		

TASK PERFORMANCE / EVALUATION SUMMARY BLOCK							
						TOTAL	
TOTAL TASK STEPS EVALUATED							
TOTAL TASK STEPS "GO"							
TRAINING STATUS "GO"/"NO-GO"							

[&]quot;*" indicates a leader task step.

Task Number	Task Title	References
071-329-1006(SL1)	Navigate from One Point on the Ground to Another Point While Dismounted	STP 21-1-SMCT
071-329-1019(SL2)	Use a Map Overlay	STP 21-24-SMCT
071-329-1030(SL1)	Navigate from One Point on the Ground to Another Point While Mounted	STP 21-1-SMCT
091-CLT-4029(SL2)	Supervise Preventive Maintenance Checks and Services (PMCS)	STP 21-24-SMCT
101-515-1997(SL1)	Inter Isolated Remains (after receiving authorization)	STP 21-1-SMCT
101-515-1998(SL1)	Evacuate Isolated Remains	STP 21-1-SMCT
101-515-1999(SL1)	Recover Isolated Remains	STP 21-1-SMCT
850-001-2000(SL2)	Employ Accident Prevention Measures and Risk Mgt Process	STP 21-24-SMCT
850-001-3001(SL3)	Control Mission Safety Hazard	STP 21-24-SMCT
850-001-4001(SL4)	Integrate Risk Mgt Into Platoon	STP 21-24-SMCT

SUPPORTING COLLECTIVE TASKS: NONE

OPFOR TASKS AND STANDARDS

TASK: Disrupt Enemy Movement and Operations Using Tactical Nuclear Weapons (34-OPFOR-1002)

CONDITION: Orders have been received to use tactical nuclear weapons in the enemy's rear. Key locations have been identified.

STANDARD: Tactical nuclear missiles were delivered on target. Movement of equipment and supplies was disrupted or delayed to forward areas. Enemy equipment and supplies were destroyed. A high rate of nuclear casualties was inflicted among enemy troops.

TASK: Disrupt Enemy Movement and Operations Using Persistent and Non-Persistent Chemical Weapons (34-OPFOR-1001)

CONDITION: Conventional artillery weapons or aircraft are available to deliver chemical weapons. Routes and key bases in the rear area have been selected.

STANDARD: Chemical agents were delivered into targeted areas. The movement of enemy supplies and equipment to forward areas was delayed by disrupting command and control systems. Enemy movement was successfully channeled into predesignated ambush areas. Enemy supplies and equipment were contaminated. A high rate of casualties were inflicted on enemy forces.

ELEMENT: COMPANY HEADQUARTERS

TASK: Receive Airdrop Resupply (10-2-C319.34-0001)

(<u>FM 10-500-7</u>) (FM 100-27) (FM 10-27)

(FM 10-500-1)

ITERATION: 1 2 3 4 5 M (Circle)

COMMANDER/LEADER ASSESSMENT: T P U (Circle)

CONDITIONS: Since normal supply support transportation is unavailable, supplies and equipment are requested by airdrop. NOTE: Airdrop of supplies and equipment may be preplanned or immediate. Some iterations of this task should be performed in MOPP4.

TASK STANDARDS: Supplies, equipment, and rigging gear were derigged and recovered. The time to recover and derig is increased when in MOPP-4.

TASK STEPS AND PERFORMANCE MEASURES	GO	NO-GO
 Request supplies and equipment by airdrop. a. Identify supplies and equipment needed. b. Identify drop zone. c. State date and time of airdrop request. d. Forward request for pre planned or immediate airdrop to S4 section. 		
 * 2. Company commander develops airdrop supply and equipment receipt plan. a. Designates a recovery officer and safety officer. b. Verifies delivery time and location with S4 section. c. Coordinates survey of drop zone or area of operations with either pathfinders, combat control team, or drop zone survey team through S2/S3 section. d. Prepares recovery and alternate plans. e. Identifies the number of people, equipment, and vehicles required for the recovery of supplies and equipment. f. Coordinates transportation and materials handling equipment support with the S4 section. g. Briefs personnel on the tactical situation, recovery plan, and alternative plans. 		
 Receive supplies and equipment. a. Secure drop zone or area of operations. b. Derig supplies and equipment. c. Record shortage. d. Identify damaged items. e. Evacuate supplies and equipment. f. Retrieve airdrop rigging equipment. g. Bury or destroy airdrop rigging equipment that cannot be removed. h. Inspect the drop zone to make certain no serviceable airdrop equipment is left behind. i. Forward airdrop equipment to nearest collection point or other location as directed by the S4 section. j. Forward situation report to S2/S3 and S4 sections. 		

TASK PERFORMANCE / EVALUATION SUMMARY BLOCK							
ITERATION 1 2 3 4 5 M TOTAL							TOTAL
TOTAL TASK STEPS EVALUATED							
TOTAL TASK STEPS "GO"							
TRAINING STATUS "GO"/"NO-GO"							

[&]quot;*" indicates a leader task step.

Task Number	Task Title	References
101-92Y-0001(SL4)	Supervise Supply Activities	STP 21-24-SMCT
101-92Y-0002(SL3)	Plan Tactical Re-Supply Operations	STP 21-24-SMCT
113-637-2001(SL1)	Communicate via a Tactical Radio	STP 21-1-SMCT
151-357-0001(SL4)	Supervise CSS Functions During Platoon Operations	STP 21-24-SMCT
850-001-2000(SL2)	Employ Accident Prevention Measures and Risk Mgt Process	STP 21-24-SMCT
850-001-3001(SL3) 850-001-4001(SL4)	Control Mission Safety Hazard Integrate Risk Mgt Into Platoon	STP 21-24-SMCT STP 21-24-SMCT

SUPPORTING COLLECTIVE TASKS: NONE

OPFOR TASKS AND STANDARDS

TASK: Conduct Electronic Warfare (34-OPFOR-1012)

CONDITION: OPFOR employs collection and direction finding assets (ground and air), to monitor and locate enemy forces.

STANDARD: The positions of enemy command, intelligence, and logistics units were located. The locations of the positions were forwarded to OPFOR headquarters. Jamming signals were used against enemy radio receivers. Enemy radio nets were monitored and all information of intelligence value was reported to OPFOR HQ.

TASK: Disrupt Enemy Movement and Operations Using Tactical Nuclear Weapons (34-OPFOR-1002)

CONDITION: Orders have been received to use tactical nuclear weapons in the enemy's rear. Key locations have been identified.

STANDARD: Tactical nuclear missiles were delivered on target. Movement of equipment and supplies was disrupted or delayed to forward areas. Enemy equipment and supplies were destroyed. A high rate of nuclear casualties was inflicted among enemy troops.

TASK: Disrupt Enemy Movement and Operations Using Persistent and Non-Persistent Chemical Weapons (34-OPFOR-1001)

CONDITION: Conventional artillery weapons or aircraft are available to deliver chemical weapons. Routes and key bases in the rear area have been selected.

STANDARD: Chemical agents were delivered into targeted areas. The movement of enemy supplies and equipment to forward areas was delayed by disrupting command and control systems. Enemy movement was successfully channeled into predesignated ambush areas. Enemy supplies and equipment were contaminated. A high rate of casualties were inflicted on enemy forces.

TASK: Conduct Aerial Reconnaissance (34-OPFOR-1007)

CONDITION: OPFOR HQ requires intelligence on the location and identification of enemy elements. Aircraft is dispatched to take photographs and conduct a visual inspection of enemy area.

STANDARD: Located and photographed enemy positions in assigned sectors, to include: support and storage bases and command and control facilities. Visual checks were conducted when possible. The enemy was not engaged. Priority Intelligence Requests and other Information Requirements were reported to OPFOR HQ.

TASK: Conduct Hasty Ambush (34-OPFOR-1003)

CONDITION: OPFOR element is moving in a concealed area when an enemy element is reported moving along an adjacent route.

STANDARD: The ambush site was prepared before the arrival of enemy element. The enemy force was surprised and casualties were inflicted within the designated kill zone. Delayed enemy march element from reaching its specified destination. Withdrew, on order, within two minutes of ambush initiation. Reported results of mission to headquarters.

TASK: Maintain Contact (34-OPFOR-1011)

CONDITION: OPFOR element is tactically engaged with enemy base defense forces. Enemy forces are withdrawing under pressure.

STANDARD: The enemy forces were engaged decisively. As the enemy withdrew, the unit or force advanced maintaining contact.

TASK: Conduct Sniper Operations (34-OPFOR-1005)

CONDITION: OPFOR element has received a sniper mission from headquarters. Snipers are assigned missions in the enemy rear area along major supply routes and near support sites.

STANDARD: Infiltrated enemy area of operations and set up a well concealed location. Vehicle drivers or personnel on foot were engaged with short bursts of semiautomatic fire. Selected targets were killed or wounded. Prevented position from being discovered and evacuated the area without being detected. Results of the operation were reported to OPFOR headquarters.

TASK: Attack (34-OPFOR-1010)

CONDITION: Enemy rear area support base has been located. PIR's and other intelligence requirements have been obtained by OPFOR patrols. Element has automatic and anti-armor weapons, and light mortars. Element is approximately the size of two platoons.

STANDARD: An attack plan was developed. An attack was initiated using a scheme of maneuver that exploited enemy flanks, gaps, and weaknesses. Covered and concealed routes were used to approach enemy areas. Employed indirect fire to support attack. Penetrated enemy defenses. Destroyed equipment and supplies, inflicted casualties, isolated the support base, and blocked reinforcements. The enemy unit was forced to displace.

TASK: Conduct Air Attacks (34-OPFOR-1006)

CONDITION: OPFOR elements in the rear area have forwarded the coordinates of enemy facilities/elements. OPFOR aircraft have been dispatched to attack enemy installations or convoys.

STANDARD: Support sites, command and control facilities, and/or convoys were located. Attack runs on designated targets were conducted. Enemy equipment, supplies, and vehicles were destroyed and enemy personnel were killed.

ELEMENT: COMPANY HEADQUARTERS

TASK: Provide Company Supply Support (10-2-C320.34-0001)

(<u>DA PAM 710-2-1</u>) (AR 710-2) (FM 3-4)

(FM 34-35) (FM 3-5)

ITERATION: 1 2 3 4 5 M (Circle)

COMMANDER/LEADER ASSESSMENT: T P U (Circle)

CONDITIONS: Company headquarters is receiving requests for supplies from subordinate elements. Equipment and supplies are arriving through supply channels, but additional supplies may be required. Extra small arms and ammunition are stored in the supply area. The unit tactical SOP and battalion OPORD are available. The supply area has been established and supply support is a continuous task performed simultaneously with other support and operational tasks. Some iterations of this task should be performed in MOPP4.

TASK STANDARDS: Equipment and supplies were distributed without interfering with mission requirements as established by the tactical SOP and OPORD. At MOPP-4, unit supply support was reduced to minimum essential actions.

TASK STEPS AND PERFORMANCE MEASURES	GO	NO-GO
 * 1. Company commander directs unit supply operations. a. Inspects supply records and status to ensure compliance with supply regulations, directives, and tactical standing operating procedures. b. Directs inventory of supplies and equipment to calculate assets on hand. c. Inspects unit equipment, weapons, and ammunition storage areas for compliance with supply regulations, directives, and tactical standing operating procedures. d. Directs issue of supplies and equipment in accordance with battalion's guidance and tactical standing operating procedures or both sustainment controls. 		
 * 2. Supply sergeant supervises unit supply. a. Inspects supply status to determine total assets. b. Conducts inventory to calculate assets on hand. c. Develops supply storage plans. d. Monitors supply transactions to ensure compliance with established supply procedures. e. Supervises control of weapons and ammunition. f. Prepares input to the material condition status reports. 		
 3. Request additional supplies. a. Coordinate requirements with elements. b. Calculate resupply requirements. c. Record requests on appropriate document register. d. Forward resupply requests to S4 Section. 		
 4. Receive supplies. a. Inspect incoming supplies for quantity and condition. b. Record receipt on appropriate document register. c. Store supplies in accordance with storage plans. d. Notify requesting element of availability of supplies for issue. 		
Notify requesting element of availability of supplies for issue. Issue supplies.		

TASK STEPS AND PERFORMANCE MEASURES	GO	NO-GO
 a. Process supply requests in accordance with appropriate regulations, directives, and tactical standing operating procedures. b. Prepare transaction documents in accordance with appropriate regulations, directives, and tactical standing operating procedures. c. Issue supplies as prescribed by commander's guidance. d. Maintain prescribed copies of transactions in accordance with appropriate regulations and directives. 		
 6. Maintain small arms and ammunition. a. Control stored weapons and ammunition in accordance with appropriate regulations and command policies. b. Request ammunition resupply from S4 Section. c. Perform unit level maintenance on small arms. d. Forward weapons beyond organizational repair capabilities to support maintenance element. 		

TASK PERFORMANCE / EVALUATION SUMMARY BLOCK							
ITERATION	1	2	3	4	5	M	TOTAL
TOTAL TASK STEPS EVALUATED							
TOTAL TASK STEPS "GO"							
TRAINING STATUS "GO"/"NO-GO"							

[&]quot;*" indicates a leader task step.

Task Number	Task Title	References
03-5101.00-0281	Direct the Preparation and Maintenance of Unit Supply Records	STP 21-II-MQS
		STP 21-I-MQS
03-5101.00-0282	Direct the Storage of Unit Supplies, Weapons, Equipment, and Ammunition	STP 21-II-MQS
		STP 21-I-MQS
03-5101.00-0284	Inspect Unit Supply Records	STP 21-II-MQS
		STP 21-I-MQS
101-92Y-0001(SL4)	Supervise Supply Activities	STP 21-24-SMCT
101-92Y-0002(SL3)	Plan Tactical Re-Supply Operations	STP 21-24-SMCT
101-92Y-0003(SL2)	Enforce Compliance with Supply Discipline Procedures	STP 21-24-SMCT
101-92Y-0004(SL2)	Enforce Property Accountability Policies	STP 21-24-SMCT
101-92Y-0005(SL2)	Enforce Compliance with Property Accountability Policies	STP 21-24-SMCT
151-357-0001(SL4)	Supervise CSS Functions During Platoon Operations	STP 21-24-SMCT
850-001-2000(SL2)	Employ Accident Prevention Measures and Risk Mgt Process	STP 21-24-SMCT
850-001-3001(SL3)	Control Mission Safety Hazard	STP 21-24-SMCT
850-001-4001(SL4)	Integrate Risk Mgt Into Platoon	STP 21-24-SMCT
S3-5101.00-0225	Discuss Command Supply Discipline Program	STP 21-II-MQS
		STP 21-I-MQS
S3-5101.00-0269	The US Army Supply System	STP 21-II-MQS
		STP 21-I-MQS

SUPPORTING COLLECTIVE TASKS: NONE

OPFOR TASKS AND STANDARDS

TASK: Disrupt Enemy Movement and Operations Using Tactical Nuclear Weapons (34-OPFOR-1002)

CONDITION: Orders have been received to use tactical nuclear weapons in the enemy's rear. Key locations have been identified.

STANDARD: Tactical nuclear missiles were delivered on target. Movement of equipment and supplies was disrupted or delayed to forward areas. Enemy equipment and supplies were destroyed. A high rate of nuclear casualties was inflicted among enemy troops.

TASK: Disrupt Enemy Movement and Operations Using Persistent and Non-Persistent Chemical Weapons (34-OPFOR-1001)

CONDITION: Conventional artillery weapons or aircraft are available to deliver chemical weapons. Routes and key bases in the rear area have been selected.

STANDARD: Chemical agents were delivered into targeted areas. The movement of enemy supplies and equipment to forward areas was delayed by disrupting command and control systems. Enemy movement was successfully channeled into predesignated ambush areas. Enemy supplies and equipment were contaminated. A high rate of casualties were inflicted on enemy forces.

TASK: Conduct Hasty Ambush (34-OPFOR-1003)

CONDITION: OPFOR element is moving in a concealed area when an enemy element is reported moving along an adjacent route.

STANDARD: The ambush site was prepared before the arrival of enemy element. The enemy force was surprised and casualties were inflicted within the designated kill zone. Delayed enemy march element from reaching its specified destination. Withdrew, on order, within two minutes of ambush initiation. Reported results of mission to headquarters.

ELEMENT: COMPANY HEADQUARTERS

TASK: Maintain Company Strength (12-2-C321.34-0001)

(<u>FM 12-15</u>) (FM 101-5) (FM 12-6)

(TC 12-16)

ITERATION: 1 2 3 4 5 M (Circle)

COMMANDER/LEADER ASSESSMENT: T P U (Circle)

CONDITIONS: Company has resumed combat operations. Casualties have occurred and replacements are arriving. During operations, the unit may encounter separate or multiple air, Level I threat, nuclear, biological, and chemical, and terrorist attacks. Casualty processing and replacement actions continue during lulls in combat operations. Task may occur in a field or military operations in urban terrain environment. Tactical SOP is available. Some iterations of this task should be performed in MOPP4.

TASK STANDARDS: All personnel reports, which account for company personnel, were submitted daily or as required. New personnel were absorbed into combat critical positions. The time required to prepare increases when conducting this task in MOPP-4.

TASK STEPS AND PERFORMANCE MEASURES	GO	NO-GO
 Collect strength information from subordinate sections. Log situation report and other personnel information. Verify strength data. Correct erroneous and incomplete data. 		
 2. Process information. a. Consolidate subordinate element personnel information. b. Determine critical shortages and cross leveling requirements. c. Update the battle roster. d. Prepare hasty strength reports. 		
 3. Process replacements. a. Brief replacements on mission, tactical situation, company policies and procedures, specific duties, and site/company orientation. b. Add soldiers names to battle roster. c. Inspect critical clothing and equipment for shortages. d. Coordinate the issue of needed items. e. Arrange movement of replacements to platoon of assignment. 		
 * 4. First Sergeant disseminates strength information. a. Briefs commander on unit strength and replacement status. b. Forwards personnel situation report, hasty strength reports, Casualty Feeder Reports (DA Form 1156), and Witness Statements (DA Form 1155) to supporting S1 section. c. Informs subordinate sections of projected replacements. 		
 * 5. Company Commander performs strength management functions. a. Directs cross leveling. b. Verifies combat critical personnel requirements. c. Reviews strength management reports. d. Spot checks strength information processing. e. Briefs superiors on unit strength and replacement status. 		

TASK PERFORMANCE / EVALUATION SUMMARY BLOCK							
ITERATION	1	2	3	4	5	М	TOTAL
TOTAL TASK STEPS EVALUATED							
TOTAL TASK STEPS "GO"							
TRAINING STATUS "GO"/"NO-GO"							

[&]quot;*" indicates a leader task step.

Task Number	Task Title	References
01-9001.17-0003	Build a Cohesive Unit or Organization	STP 21-II-MQS
		STP 21-I-MQS
01-9001.19-0002	Take Charge of a Company, Staff Section, or Equivalent Sized Organization	STP 21-II-MQS
		STP 21-I-MQS
03-0170.01-1005	Perform Wartime Strength Accounting at Unit Level	STP 21-II-MQS
		STP 21-I-MQS
03-9001.11-0002	Establish a Positive Command Climate	STP 21-II-MQS
		STP 21-I-MQS
03-9001.12-0003	Communicate Effectively as a Commander or Staff Officer	STP 21-II-MQS
		STP 21-I-MQS
03-9001.14-0002	Motivate Subordinates to Accomplish Unit Missions	STP 21-II-MQS
		STP 21-I-MQS
805C-PAD-2461(SL2	Maintain Accountability of Personnel (Status Report)	STP 21-24-SMCT
805C-PAD-4595(SL4	Supervise Cross-leveling of Personnel	STP 21-24-SMCT
850-001-2000(SL2)	Employ Accident Prevention Measures and Risk Mgt Process	STP 21-24-SMCT
850-001-3001(SL3)	Control Mission Safety Hazard	STP 21-24-SMCT
850-001-4001(SL4)	Integrate Risk Mgt Into Platoon	STP 21-24-SMCT

SUPPORTING COLLECTIVE TASKS: NONE

OPFOR TASKS AND STANDARDS

TASK: Conduct Electronic Warfare (34-OPFOR-1012)

CONDITION: OPFOR employs collection and direction finding assets (ground and air), to monitor and locate enemy forces.

STANDARD: The positions of enemy command, intelligence, and logistics units were located. The locations of the positions were forwarded to OPFOR headquarters. Jamming signals were used against enemy radio receivers. Enemy radio nets were monitored and all information of intelligence value was reported to OPFOR HQ.

TASK: Disrupt Enemy Movement and Operations Using Persistent and Non-Persistent Chemical Weapons (34-OPFOR-1001)

CONDITION: Conventional artillery weapons or aircraft are available to deliver chemical weapons. Routes and key bases in the rear area have been selected.

STANDARD: Chemical agents were delivered into targeted areas. The movement of enemy supplies and equipment to forward areas was delayed by disrupting command and control systems. Enemy movement was successfully channeled into predesignated ambush areas. Enemy supplies and equipment were contaminated. A high rate of casualties were inflicted on enemy forces.

ELEMENTS: COMPANY HEADQUARTERS

COMPANY

TASK: Maintain Troop Morale and Combat Capability (12-2-C338.34-0001)

(FM 26-2) (FM 21-20) (FM 22-9)

ITERATION: 1 2 3 4 5 M (Circle)

COMMANDER/LEADER ASSESSMENT: T P U (Circle)

CONDITIONS: Company is preparing to resume combat operations. During preparations, the unit may encounter separate or multiple air, level-1 threat, nuclear, biological, and chemical, and terrorist attacks. Preparations occur during lulls in combat operations. Task may occur in a field or military operations in urban terrain environment. tactical standing operating procedures is available. Some iterations of this task should be performed in MOPP4.

TASK STANDARDS: The company followed and applied techniques to counter performance degradation and to enhance combat effectiveness. The time required to prepare is increased when conducting this task in MOPP-4.

TASK STEPS AND PERFORMANCE MEASURES	GO	NO-GO
 * 1. Company commander executes actions to keep soldiers informed. a. Issues warning orders, OPORDs, and FRAGOs to the lowest possible level. b. Provides soldiers an accurate assessment of the friendly and enemy situation. c. Informs soldiers of the leaders' intentions. d. Speaks positive concerning the unit's mission, purpose, and abilities. e. Encourages a positive attitude throughout the unit. f. Quell and prevent rumors. g. Disseminates command information including the availability of religious support. 		
 * 2. Company commander and first sergeant implement the unit's sleep plan. a. Develop the unit's sleep plan. b. Provide and designate safe, secure areas away from vehicles and mission site for sleep. c. Provide opportunity for the maximum number of soldiers to sleep/rest when possible. d. Specify and provide time for leaders to sleep/rest. e. Adjust the plan to the tactical situation. 		
 * 3. Implement task rotation restructuring procedures. a. Cross train soldiers on critical tasks. b. Develop plans for the rotation of soldiers between demanding and nondemanding tasks. c. Assign two soldiers to function independently on tasks requiring a high degree of accuracy, e.g. mathematical computations (duplicate efforts). 		
 * 4. Implement stress coping and management techniques. a. Teach soldiers relaxation techniques prior to deployment. b. Ensure the unit implements a "buddy system" to observe signs of stress or battle fatigue among soldiers and leaders. c. Ensure soldiers use relaxation techniques when needed. d. Facilitate the acceptance of newly arrived soldiers into the unit. e. Reintegrate return-to-duty, stressed, or battle fatigued soldiers into the unit. 		

TASK STEPS AND PERFORMANCE MEASURES	GO	NO-GO
 * 5. Company commander/first sergeant implement stress treatment techniques. a. Develop a plan to deal with "mild" and more serious stress or battle fatigue cases. b. Assign soldiers who show signs of stress or battle fatigue to simpler tasks. c. Ensure soldiers are supportive, in speech and behavior, of soldiers suffering from stress or battle fatigue. d. Move stressed or battle fatigued soldiers (who do not show improvement after resting) to unit trains, supporting units, or medical facilities. e. Refer for medical evaluation or care, those soldiers who have serious signs of stress or battle fatigue or are not recuperating. 		
 6. Company command group provides morale, welfare, and recreation support. a. Implement a sports programs as mission allows. b. Provide hot rations. c. Coordinate soldier mail support. d. Coordinate combat payments. e. Coordinate clothing exchange and personal hygiene area support. f. Coordinate issue and sale of soldier comfort, morale, and welfare items. g. Coordinate legal support. h. Advise higher headquarters on unit morale, welfare, and recreation status. 		
 * 7. Maintain soldiers' fitness. a. Monitor soldiers' fitness. b. Conduct physical training (as the time and combat situation allow). c. Implement personal hygiene and field sanitation procedures. d. Correct problem areas. e. Brief the commander on soldiers fitness status. 		
 * 8. Company commander administers Uniform Code of Military Justice. a. Evaluates evidence and determines appropriate disposition of reported violations of the Uniform Code of Military Justice. b. Administers nonjudicial punishment. c. Forwards charges for trial by courts martial. 		
 * 9. Company commander disposes of disciplinary infractions and misconduct by other than Judicial or nonjudicial proceedings. a. Counsels soldiers for indebtedness. b. Counsels soldiers for nonsupport of dependents. c. Initiates letters of reprimand/admonition. d. Initiates administrative separations. 		

TASK PERFORMANCE / EVALUATION SUMMARY BLOCK							
ITERATION 1 2 3 4 5 M TOTAL						TOTAL	
TOTAL TASK STEPS EVALUATED							
TOTAL TASK STEPS "GO"							
TRAINING STATUS "GO"/"NO-GO"							

[&]quot;*" indicates a leader task step.

Task NumberTask TitleReferences01-9001.17-0003Build a Cohesive Unit or OrganizationSTP 21-II-MQS

Task Number	Task Title	References
01-9001.19-0002	Take Charge of a Company, Staff Section, or Equivalent Sized Organization	STP 21-I-MQS STP 21-II-MQS
01-9007.01-0250	Brief to Inform, Persuade, or Direct	STP 21-I-MQS STP 21-II-MQS STP 21-I-MQS
01-9080.10-3001	Administer Military Justice at Company Level	STP 21-I-MQS STP 21-II-MQS STP 21-I-MQS
03-0001.00-0028	Develop a Physical Fitness Program at the Company or Battalion Level	STP 21-II-MQS
03-0150.00-1003	Recommend Enlisted Personnel for Reduction for Inefficiency or Misconduct	STP 21-II-MQS STP 21-II-MQS
03-9001.11-0002	Establish a Positive Command Climate	STP 21-I-MQS STP 21-II-MQS STP 21-I-MQS
03-9001.12-0003	Communicate Effectively as a Commander or Staff Officer	STP 21-II-MQS
03-9001.14-0002	Motivate Subordinates to Accomplish Unit Missions	STP 21-I-MQS STP 21-II-MQS
03-9001.15-0002	Conduct Subordinate Counseling	STP 21-I-MQS STP 21-II-MQS STP 21-I-MQS
03-9001.15-0003	Develop a Unit Counseling Program	STP 21-I-MQS STP 21-II-MQS STP 21-I-MQS
03-9003.02-0001	Manage Accident Risk in Unit Operations	STP 21-II-MQS STP 21-I-MQS
03-9003.03-0001	Supervise the Management of Accident Risk in Unit Operations	STP 21-II-MQS
181-101-2023(SL2)	Enforce the Uniform Code of Military Justice (UCMJ)	STP 21-I-MQS STP 21-24-SMCT
805C-PAD-1245(SL4	Support Unit And Family Readiness Through The Army Family Team Building (AFTB)	STP 21-24-SMCT
805C-PAD-2044(SL2	Program Recommend Individual for Award and/or Decoration	STP 21-24-SMCT
805C-PAD-4595(SL4 850-001-2000(SL2)	Supervise Cross-leveling of Personnel Employ Accident Prevention Measures and Risk Mgt Process	STP 21-24-SMCT STP 21-24-SMCT
850-001-3001(SL3) 850-001-4001(SL4) S1-0150.00-1001	Control Mission Safety Hazard Integrate Risk Mgt Into Platoon Monitor the Suspension of Favorable Personnel Actions - FLAG	STP 21-24-SMCT STP 21-24-SMCT STP 21-II-MQS
S3-0150.00-1002	Process Administrative Discharges	STP 21-I-MQS STP 21-II-MQS STP 21-I-MQS
S3-9001.18-0002	Minimize Combat Stress	STP 21-II-MQS STP 21-II-MQS STP 21-I-MQS

SUPPORTING COLLECTIVE TASKS: NONE

OPFOR TASKS AND STANDARDS

TASK: Disrupt Enemy Movement and Operations Using Persistent and Non-Persistent Chemical Weapons (34-OPFOR-1001)

CONDITION: Conventional artillery weapons or aircraft are available to deliver chemical weapons. Routes and key bases in the rear area have been selected.

STANDARD: Chemical agents were delivered into targeted areas. The movement of enemy supplies and equipment to forward areas was delayed by disrupting command and control systems. Enemy movement was successfully channeled into predesignated ambush areas. Enemy supplies and equipment were contaminated. A high rate of casualties were inflicted on enemy forces.

TASK: Conduct Air Attacks (34-OPFOR-1006)

CONDITION: OPFOR elements in the rear area have forwarded the coordinates of enemy facilities/elements. OPFOR aircraft have been dispatched to attack enemy installations or convoys.

STANDARD: Support sites, command and control facilities, and/or convoys were located. Attack runs on designated targets were conducted. Enemy equipment, supplies, and vehicles were destroyed and enemy personnel were killed.

ELEMENTS: COMPANY HEADQUARTERS

COMPANY

TASK: Combat Battlefield Stress (12-3-C215.34-0001)

(<u>FM 22-9</u>) (FM 26-2)

ITERATION: 1 2 3 4 5 M (Circle)

COMMANDER/LEADER ASSESSMENT: T P U (Circle)

CONDITIONS: Element is deployed performing its combat mission on a continuous or near continuous basis over prolonged periods of time. Some iterations of this task should be performed in MOPP4.

TASK STANDARDS: The element followed and applied techniques to counter degradation of morale, training, and physical condition of personnel.

TASK STEPS AND PERFORMANCE MEASURES	GO	NO-GO
 * 1. Perform leader actions. a. Keep soldiers informed. b. Issue warning orders, OPORDs, and FRAGOs to the lowest possible level. c. Provide soldiers an accurate assessment of the friendly and OPFOR situation. d. Tell the soldiers of the leader's intentions. e. Speak positively concerning the element's mission, purpose, and abilities. f. Maintain a positive attitude throughout the element. g. Quell and prevent rumors. 		
 * 2. Implement element sleep plan. a. Develop and enforce a specific work-rest-sleep plan. b. Provide safe, secure areas away from vehicles and other activities for sleep. c. Provide opportunity for the maximum number of soldiers to sleep or rest when possible. d. Specify and provide time for leaders to sleep or rest. e. Adjust the plan to the tactical situation. f. Ensure all soldiers receive a minimum of four hours uninterrupted sleep and/or five hours interrupted sleep per 24-hour period, preferably between the hours of 2400 and 0600. NOTE: This is the minimum requirement for sustained operations. g. Priority for sleep should go to those whose judgment and decision making are critical to mission accomplishment. 		
 * 3. Implement task rotation or restructuring procedures. a. Cross train soldiers on critical tasks. b. Develop a plan for rotation of soldiers between demanding and nondemanding tasks. c. Assign two soldiers to function independently on tasks requiring a high degree of accuracy (for example, mathematical computations (duplicate efforts). 		
 * 4. Implement stress coping and management techniques. a. Implement a buddy system to observe signs of stress or battle fatigue among soldiers and leaders. 		

TASK STEPS AND PERFORMANCE MEASURES	GO	NO-GO
NOTE: Indicators of stress or battle fatigue (list is not all inclusive): 1. Shaking, constant moving around. 2. Physical exhaustion. 3. Tension, head and back ache. 4. Vacant stare. 5. Rapid talking, constant suggesting. 6. Memory loss (time, place, orders). 7. Social withdrawal, silence. 8. Rapid emotional shifts. 9. Arguing, starting fights. 10. Inattention to personal hygiene. b. Ensure soldiers use relaxation techniques when needed. NOTE: Relaxation techniques: 1. Take deep breaths, shrug shoulders. 2. Stretch your entire body. 3. Tense muscles for five seconds, then relax, start with toes and work upward to your head. 4. Think "relax," practice self suggestion techniques.		
 * 5. Orient and ensure acceptance of newly arrived soldiers into the element. a. Where soldier works. b. With whom soldier works. c. Make soldier feel like part of the team. d. Inventory soldier's equipment. e. Issue any shortages. f. Brief new soldiers on present situation. g. Furnish and brief soldiers on tactical standing operating procedures. h. Inquire about personnel data and training skills. 		
* 6. Reintegrate return-to-duty, stress, or battle fatigued soldiers into the element.		

TASK PERFORMANCE / EVALUATION SUMMARY BLOCK							
ITERATION	1	2	3	4	5	М	TOTAL
TOTAL TASK STEPS EVALUATED							
TOTAL TASK STEPS "GO"							
TRAINING STATUS "GO"/"NO-GO"							

[&]quot;*" indicates a leader task step.

Task Number	Task Title	References
04-5030.00-2018	Check Soldiers Sleeping in Mission-Oriented Protective Posture 4	STP 21-II-MQS
		STP 21-I-MQS
071-326-5502(SL2)	Issue a Fragmentary Order	STP 21-24-SMCT
071-326-5503(SL2)	Issue a Warning Order	STP 21-24-SMCT
071-326-5505(SL2)	Issue an Oral Operation Order	STP 21-24-SMCT
081-831-1000(SL1)	EVALUATE A CASUALTY	STP 21-1-SMCT
081-831-1047(SL4)	SUPERVISE THE IMPLEMENTATION OF PREVENTIVE MEDICINE POLICIES	STP 21-24-SMCT
081-831-1053(SL1)	PRACTICE INDIVIDUAL PREVENTIVE MEDICINE COUNTERMEASURES	STP 21-1-SMCT
081-831-1054(SL2)	EVACUATE CASUALTIES	STP 21-24-SMCT
081-831-9000(SL2)	IMPLEMENT PREVENTIVE MEDICINE MEASURES (PMM)	STP 21-24-SMCT
805C-PAD-4595(SL4	Supervise Cross-leveling of Personnel	STP 21-24-SMCT
850-001-2000(SL2)	Employ Accident Prevention Measures and Risk Mgt Process	STP 21-24-SMCT
850-001-3001(SL3)	Control Mission Safety Hazard	STP 21-24-SMCT
850-001-4001(SL4)	Integrate Risk Mgt Into Platoon	STP 21-24-SMCT
S3-9001.18-0001	Manage Organizational Stress	STP 21-II-MQS

Task NumberTask TitleReferencesS3-9001.18-0002Minimize Combat StressSTP 21-I-MQSSTP 21-II-MQSSTP 21-I-MQS

SUPPORTING COLLECTIVE TASKS: NONE

OPFOR TASKS AND STANDARDS

TASK: Conduct Aerial Reconnaissance (34-OPFOR-1007)

CONDITION: OPFOR HQ requires intelligence on the location and identification of enemy elements. Aircraft is dispatched to take photographs and conduct a visual inspection of enemy area.

STANDARD: Located and photographed enemy positions in assigned sectors, to include: support and storage bases and command and control facilities. Visual checks were conducted when possible. The enemy was not engaged. Priority Intelligence Requests and other Information Requirements were reported to OPFOR HQ.

TASK: Conduct Air Attacks (34-OPFOR-1006)

CONDITION: OPFOR elements in the rear area have forwarded the coordinates of enemy facilities/elements. OPFOR aircraft have been dispatched to attack enemy installations or convoys.

STANDARD: Support sites, command and control facilities, and/or convoys were located. Attack runs on designated targets were conducted. Enemy equipment, supplies, and vehicles were destroyed and enemy personnel were killed.

ELEMENT:

TASK: Maintain Platoon Strength (12-3-C216.34-0001) (FM 12-15) (FM 3-5) (TC 12-16) (FM 3-3)

ITERATION: 1 2 3 4 5 M (Circle)

COMMANDER/LEADER ASSESSMENT: T P U (Circle)

CONDITIONS: Platoon has resumed combat operations. Casualties have occurred and replacements are arriving. During operations, the unit may encounter separate or multiple air; level 1 threat; nuclear, biological, and chemical; and terrorist attacks. Casualty processing and replacement actions continue during lulls in combat operations. Task may occur in a field or military operations in urban terrain environment. Tactical standing operating procedures is available. Some iterations of this task should be performed in MOPP4.

TASK STANDARDS: A personnel status report that accounts for all platoon personnel was provided daily or as required. The time required to prepare is increased when conducting this task in MOPP-4.

TASK STEPS AND PERFORMANCE MEASURES	GO	NO-GO
Take immediate action. a. Perform first aid on wounded soldiers. b. Request medical aid (as needed).		
 * 2. Report personnel status of squad. a. Account for all assigned or attached personnel. b. Prepare DA Form 1156 (Casualty Feeder Report) for killed or wounded soldiers (body under U.S. control). c. Prepare DA Form 1155 (Witness Statement on individual) for captured or missing soldiers (body not under U.S. control). d. Forward reports and completed forms to the company command post. 		
 * 3. Platoon leader/platoon sergeant process strength information. a. Consolidate squad personnel reports. b. Record situation reports and other personnel information. c. Direct cross leveling training to fill critical positions caused by casualties. d. Collect casualty reports (DA Forms 1155 and 1156). e. Update battle roster/platoon strength accountability system. f. Determine critical replacement requirements. g. Prepare strength report in accordance with the unit standing operating procedures. 		
 * 4. Platoon leader/platoon sergeant process replacements. a. Brief replacements on mission, tactical situation, platoon policies and procedures, specific duties, and site/platoon orientation. b. Enter soldiers' name, MOS, and duty position onto platoon accountability system/battle roster. c. Inspect soldiers for combat critical clothing and equipment. d. Arrange for issue of missing required items of combat critical clothing and equipment. e. Implement buddy system. f. Arrange for movement of soldiers to assignments. 		
* 5. Platoon leader/platoon sergeant report personnel status.		

TASK STEPS AND PERFORMANCE MEASURES	GO	NO-GO
a. Forward completed DA Forms 1155 and 1156.		
 b. Transmit strength report and other requested personnel information. 		i

TASK PERFORMANCE / EVALUATION SUMMARY BLOCK							
ITERATION	1	2	3	4	5	М	TOTAL
TOTAL TASK STEPS EVALUATED							
TOTAL TASK STEPS "GO"							
TRAINING STATUS "GO"/"NO-GO"							

[&]quot;*" indicates a leader task step.

Task Number	Task Title	References
01-9001.17-0002	Develop a Cohesive Platoon Sized Organization	STP 21-II-MQS
		STP 21-I-MQS
01-9007.01-0250	Brief to Inform, Persuade, or Direct	STP 21-II-MQS
		STP 21-I-MQS
03-9007.01-0020	Give Briefings	STP 21-II-MQS
074 400 0007(01.4)	0	STP 21-I-MQS
071-430-0007(SL4)	Consolidate a Platoon Following Enemy Contact While in the Defense	STP 21-24-SMCT
071-430-0008(SL4)	Reorganize a Platoon Following Enemy Contact While in the Defense	STP 21-24-SMCT
081-831-0101(SL2)	REQUEST MEDICAL EVACUATION	STP 21-24-SMCT
081-831-1000(SL1)	EVALUATE A CASUALTY	STP 21-1-SMCT
081-831-1003(SL1)	PERFORM FIRST AID TO CLEAR AN	STP 21-1-SMCT
	OBJECT STUCK IN THE THROAT OF A	
	CONSCIOUS CASUALTY	
081-831-1005(SL1)	PERFORM FIRST AID TO PREVENT OR CONTROL SHOCK	STP 21-1-SMCT
081-831-1007(SL1)	PERFORM FIRST AID FOR BURNS	STP 21-1-SMCT
081-831-1025(SL1)	PERFORM FIRST AID FOR AN OPEN	STP 21-1-SMCT
	ABDOMINAL WOUND	
081-831-1026(SL1)	PERFORM FIRST AID FOR AN OPEN CHEST WOUND	STP 21-1-SMCT
081-831-1032(SL1)	PERFORM FIRST AID FOR BLEEDING OF AN EXTREMITY	STP 21-1-SMCT
081-831-1033(SL1)	PERFORM FIRST AID FOR AN OPEN HEAD	STP 21-1-SMCT
	WOUND	
081-831-1034(SL1)	PERFORM FIRST AID FOR A SUSPECTED FRACTURE	STP 21-1-SMCT
081-831-1042(SL1)	PERFORM MOUTH-TO-MOUTH RESUSCITATION	STP 21-1-SMCT
081-831-1044(SL1)	PERFORM FIRST AID FOR NERVE AGENT INJURY	STP 21-1-SMCT
081-831-1046(SL1)	TRANSPORT A CASUALTY	STP 21-1-SMCT
081-831-1054(SL2)	EVACUATE CASUALTIES	STP 21-24-SMCT
805C-PAD-2060(SL2	Report Casualties	STP 21-24-SMCT
805C-PAD-2461(SL2	Maintain Accountability of Personnel (Status	STP 21-24-SMCT
,	Report)	

Task Number	Task Title	References
805C-PAD-4595(SL4	Supervise Cross-leveling of Personnel	STP 21-24-SMCT
850-001-2000(SL2)	Employ Accident Prevention Measures and Risk Mgt Process	STP 21-24-SMCT
850-001-3001(SL3) 850-001-4001(SL4)	Control Mission Safety Hazard Integrate Risk Mgt Into Platoon	STP 21-24-SMCT STP 21-24-SMCT

SUPPORTING COLLECTIVE TASKS: NONE

OPFOR TASKS AND STANDARDS

TASK: Conduct Electronic Warfare (34-OPFOR-1012)

CONDITION: OPFOR employs collection and direction finding assets (ground and air), to monitor and locate enemy forces.

STANDARD: The positions of enemy command, intelligence, and logistics units were located. The locations of the positions were forwarded to OPFOR headquarters. Jamming signals were used against enemy radio receivers. Enemy radio nets were monitored and all information of intelligence value was reported to OPFOR HQ.

TASK: Disrupt Enemy Movement and Operations Using Persistent and Non-Persistent Chemical Weapons (34-OPFOR-1001)

CONDITION: Conventional artillery weapons or aircraft are available to deliver chemical weapons. Routes and key bases in the rear area have been selected.

STANDARD: Chemical agents were delivered into targeted areas. The movement of enemy supplies and equipment to forward areas was delayed by disrupting command and control systems. Enemy movement was successfully channeled into predesignated ambush areas. Enemy supplies and equipment were contaminated. A high rate of casualties were inflicted on enemy forces.

ELEMENTS: COMPANY

COMPANY HEADQUARTERS

TASK: Rearm/Resupply (17-3-1030.34-0001)

ITERATION: 1 2 3 4 5 M (Circle)

COMMANDER/LEADER ASSESSMENT: T P U (Circle)

CONDITIONS: While conducting tactical operations as part of a company/troop, the platoon has been directed to receive supplies or has determined that resupply operations are necessary. The platoon has received an operation order/fragmentary order (OPORD/FRAGO) and has a standing operating procedure (SOP) with all required report formats. Enemy contact is not expected. Some iterations of this task should be performed in MOPP4.

TASK STANDARDS: The platoon successfully completes resupply operations to replenish its basic load of critical supplies while maintaining security at a level consistent with mission, enemy, troops, terrain, time available, and civilian considerations (METT-TC) factors.

TASK STEPS AND PERFORMANCE MEASURES	GO	NO-GO
 Platoon monitors supply status as required by SOP. a. Vehicle commanders maintain accurate supply status (by class) for each vehicle and reports status, as directed, to platoon sergeant (PSG). b. Based on guidance from the PSG, vehicle commanders should conduct cross-leveling before submitting resupply reports/requests (status reports cover the following):		
 Platoon reports personnel status, requests replacements using proper formats, and processes reassignments/replacements as required. Vehicle commanders report personnel strength and losses to the platoon/team leader or PSG. PSG compiles vehicle reports and sends consolidated reports to the 1SG. Platoon leader/PSG reassigns remaining personnel to ensure key positions are filled and critical weapons are manned. Platoon leader/PSG assigns replacements using the same criteria as in step 2c. 		
 Platoon reports vehicle, equipment, fuel, and ammunition status and requests resupply or other support as necessary. 		

TASK STEPS AND PERFORMANCE MEASURES	GO	NO-GO
 a. Vehicle commanders report vehicle and equipment status, including battle damage assessment. b. Vehicle commanders report maintenance, recovery, and evacuation support requirements. 		
requirements. c. PSG compiles vehicle reports/requests and submits consolidated reports/requests to the 1SG.		
* 4. Platoon leader/PSG conducts initial planning and coordination for combat service support (CSS).		
NOTE: This step may include coordination with higher headquarters for a logistics package (LOGPAC) to be conducted out of cycle from resupply of the rest of the unit.		
* 5. PSG coordinates LOGPAC support/activities with 1SG. a. Verifies platoon's personnel, vehicle, equipment, fuel, and ammunition status.		
 b. If tailgate resupply is appropriate, coordinates for link up at the designated contact point. c. Submits specific resupply request. 		
d. If service station resupply is appropriate, coordinates LOGPAC location and other resupply details.		
 Platoon conducts resupply operations using the tailgate method. a. Vehicle commanders ensure there are accessible routes affording adequate cover and concealment into and out of vehicle positions. 		
 b. Vehicle commanders establish and maintain local security to provide early warning of enemy activity, if necessary. c. PSG meets LOGPAC at the designated linkup point and leads it to the first 		
vehicle to be resupplied. d. LOGPAC halts to the rear of each vehicle in a covered and concealed position.		
 e. Conducts resupply to replenish basic load of critical supplies as available f. PSG maintains control over LOGPAC during resupply and guides it to the next vehicle location when the operation is completed. 		
 g. Platoon leader/PSG monitors progress of resupply operations. h. PSG, when all vehicles have completed resupply, leads the LOGPAC to the linkup point or another point as designated by the 1SG. 		
 i. PSG coordinates with 1SG for additional requirements, as necessary. j. Platoon leader keeps commander informed of the status of resupply operations at all times. 		
Platoon conducts resupply operations using service station method. a. Platoon leader directs movement to the resupply point.		
 b. Platoon leader establishes local security for LOGPAC activities. c. Platoon leader/PSG, if the platoon does not move together, determines order in which vehicles will be resupplied and when each vehicle will move. 		
 d. Platoon leader/PSG, if platoon moves together, determines order of movement to the resupply location. e. Moves to resupply location. 		
f. Conducts resupply at each point to replenish basic load of critical supplies as available. g. Maintains adequate dispersion during resupply and rotates to different		
supply points as directed. h. PSG coordinates with 1SG for additional requirements.		
i. Returns to original positions when resupply is completed.j. Platoon leader reports status of resupply operations to higher headquarters.		

TASK STEPS AND PERFORMANCE MEASURES	GO	NO-GO
 8. Platoon conducts refuel on the move IAW OPORD/FRAGO. a. Moves to the ROM site IAW OPORD/FRAGO and/or METT-TC factors. b. Refuels IAW OPORD/FRAGO (OPORD/FRAGO should designate location, time, and amount of fuel per vehicle). c. Maintains local security and dispersion IAW OPORD/FRAGO and/or METT-TC factors. d. Platoon leader reports status of ROM operation to higher headquarters. 		

TASK PERFORMANCE / EVALUATION SUMMARY BLOCK							
ITERATION	1	2	3	4	5	M	TOTAL
TOTAL TASK STEPS EVALUATED							
TOTAL TASK STEPS "GO"							
TRAINING STATUS "GO"/"NO-GO"							

[&]quot;*" indicates a leader task step.

Task Number	Task Title	References
01-5700.02-0001	Enforce Platoon and Company Communications Security Measures	STP 21-II-MQS
		STP 21-I-MQS
01-9001.19-0001	Take Charge of a Platoon or Equivalent Organization	STP 21-II-MQS
		STP 21-I-MQS
03-0170.01-1005	Perform Wartime Strength Accounting at Unit Level	STP 21-II-MQS
		STP 21-I-MQS
04-3303.02-0014	Prepare Platoon or Company Combat Orders	STP 21-II-MQS
		STP 21-I-MQS
04-3303.02-0037	Navigate While Mounted	STP 21-II-MQS
		STP 21-I-MQS
071-329-1006(SL1)	Navigate from One Point on the Ground to Another Point While Dismounted	STP 21-1-SMCT
071-329-1030(SL1)	Navigate from One Point on the Ground to Another Point While Mounted	STP 21-1-SMCT
101-92Y-0001(SL4)	Supervise Supply Activities	STP 21-24-SMCT
101-92Y-0002(SL3)	Plan Tactical Re-Supply Operations	STP 21-24-SMCT
113-637-2001(SL1)	Communicate via a Tactical Radio	STP 21-1-SMCT
151-357-0001(SL4)	Supervise CSS Functions During Platoon Operations	STP 21-24-SMCT
551-88M-0001(SL3)	Lead a Convoy Serial/March Unit	STP 21-24-SMCT
805C-PAD-4595(SL4	Supervise Cross-leveling of Personnel	STP 21-24-SMCT
850-001-2000(SL2)	Employ Accident Prevention Measures and Risk Mgt Process	STP 21-24-SMCT
850-001-3001(SL3)	Control Mission Safety Hazard	STP 21-24-SMCT
850-001-4001(SL4)	Integrate Risk Mgt Into Platoon	STP 21-24-SMCT

SUPPORTING COLLECTIVE TASKS: NONE

OPFOR TASKS AND STANDARDS

TASK: Disrupt Enemy Movement and Operations Using Tactical Nuclear Weapons (34-OPFOR-1002)

CONDITION: Orders have been received to use tactical nuclear weapons in the enemy's rear. Key locations have been identified.

STANDARD: Tactical nuclear missiles were delivered on target. Movement of equipment and supplies was disrupted or delayed to forward areas. Enemy equipment and supplies were destroyed. A high rate of nuclear casualties was inflicted among enemy troops.

TASK: Counter Passage of Lines (34-OPFOR-1016)

CONDITION: Friendly units are in defense positions but are expected to attempt a passage of lines. Friendly forces have close air support and NBC capabilities. The OPFOR element receives orders to disrupt the friendly passage of lines.

STANDARD: The friendly force passage of lines was delayed by the OPFOR element for a minimum of two hours.

TASK: Conduct Hasty Ambush (34-OPFOR-1003)

CONDITION: OPFOR element is moving in a concealed area when an enemy element is reported moving along an adjacent route.

STANDARD: The ambush site was prepared before the arrival of enemy element. The enemy force was surprised and casualties were inflicted within the designated kill zone. Delayed enemy march element from reaching its specified destination. Withdrew, on order, within two minutes of ambush initiation. Reported results of mission to headquarters.

TASK: Conduct Air Attacks (34-OPFOR-1006)

CONDITION: OPFOR elements in the rear area have forwarded the coordinates of enemy facilities/elements. OPFOR aircraft have been dispatched to attack enemy installations or convoys.

STANDARD: Support sites, command and control facilities, and/or convoys were located. Attack runs on designated targets were conducted. Enemy equipment, supplies, and vehicles were destroyed and enemy personnel were killed.

TASK: Conduct Company-Level Maintenance Operations [For Unit without a Maintenance Element] (43-2-C336.34-0001)

 (FM 43-5)
 (AR 220-1)
 (AR 700-138)

 (DA PAM 738-750)
 (FM 20-22)
 (FM 3-4)

 (FM 3-5)
 (STP 21-24-SMCT)
 (STP 21-II-MQS)

ITERATION: 1 2 3 4 5 M (Circle)

COMMANDER/LEADER ASSESSMENT: T P U (Circle)

CONDITIONS: Company headquarters is receiving requests from elements for maintenance support. Equipment may be inoperative and require unit-level maintenance. The company is not authorized a maintenance section or mechanics. The commander has developed a maintenance plan. Some iterations of this task should be performed in MOPP4.

TASK STANDARDS: Unit vehicles and equipment were maintained in accordance with Department of the Army standards. Time required to conduct maintenance is increased when conducting this task in MOPP-4.

TASK STEPS AND PERFORMANCE MEASURES	GO	NO-GO
 * 1. Company commander/motor officer direct unit maintenance program. a. Monitor implementation of unit maintenance program. b. Identify company operational readiness levels by reviewing vehicle and equipment status reports. c. Approve use of controlled exchange when required repair parts are not available. d. Approve repairs using battle damage assessment repair procedures when established repair procedures cannot be used. e. Coordinate maintenance assistance with supporting unit maintenance section. f. Check material condition status report for accuracy and completeness. g. Identify current or anticipated maintenance problems to minimize their impact on unit readiness. h. Coordinate resolution of maintenance problems with the support maintenance unit. i. Forward material condition status reports to higher headquarters. 		
* 2. Supervise operator maintenance. a. Monitor performance of preventive maintenance checks and services. b. Inspect vehicles, weapons, and equipment to ensure correct preventive maintenance checks and services procedures are followed. c. Monitor primary load list for element's equipment. d. Request approval for battle damage assessment repair. e. Maintain maintenance status of vehicles, weapons, and equipment. f. Provide input for material condition status report.		
 3. Perform operator maintenance. a. Perform preventive maintenance checks and services in accordance with appropriate technical manuals. b. Notify element leader of maintenance problems beyond operator's capabilities. c. Assist maintenance team with repairs and services. 		

TASK STEPS AND PERFORMANCE MEASURES	GO	NO-GO
 4. Conduct transactions with supporting unit maintenance section. a. Identify category of maintenance. b. Request on site repair. c. Correct all operator level maintenance deficiencies. d. Verify completion of repairs. e. Pick up equipment upon completion of repairs/services. 		

TASK PERFORMANCE / EVALUATION SUMMARY BLOCK							
ITERATION	1	2	3	4	5	M	TOTAL
TOTAL TASK STEPS EVALUATED							
TOTAL TASK STEPS "GO"							
TRAINING STATUS "GO"/"NO-GO"							

[&]quot;*" indicates a leader task step.

Task Number	Task Title	References
01-4965.90-0001	Supervise Unit Maintenance Operations	STP 21-II-MQS
		STP 21-I-MQS
03-4651.90-0001	Supervise Training and Licensing of Unit Equipment Operators	STP 21-II-MQS
		STP 21-I-MQS
03-4966.90-0010	Supervise Preventive Maintenance Checks and Services	STP 21-II-MQS
		STP 21-I-MQS
03-4976.90-0501	Prepare a Materiel Condition Status Report	STP 21-II-MQS
		STP 21-I-MQS
03-4995.90-0010	Direct Vehicle and Equipment Recovery Operations	STP 21-II-MQS
		STP 21-I-MQS
03-9003.02-0001	Manage Accident Risk in Unit Operations	STP 21-II-MQS
		STP 21-I-MQS
03-9003.03-0001	Supervise the Management of Accident Risk in Unit Operations	STP 21-II-MQS
		STP 21-I-MQS
091-CLT-3009(SL4)	Supervise Maintenance Operations	STP 21-24-SMCT
091-CLT-4029(SL2)	Supervise Preventive Maintenance Checks and Services (PMCS)	STP 21-24-SMCT
850-001-2000(SL2)	Employ Accident Prevention Measures and Risk Mgt Process	STP 21-24-SMCT
850-001-3001(SL3)	Control Mission Safety Hazard	STP 21-24-SMCT
850-001-4001(SL4)	Integrate Risk Mgt Into Platoon	STP 21-24-SMCT

SUPPORTING COLLECTIVE TASKS: NONE

OPFOR TASKS AND STANDARDS

TASK: Conduct Electronic Warfare (34-OPFOR-1012)

CONDITION: OPFOR employs collection and direction finding assets (ground and air), to monitor and locate enemy forces.

STANDARD: The positions of enemy command, intelligence, and logistics units were located. The locations of the positions were forwarded to OPFOR headquarters. Jamming signals were used against enemy radio receivers. Enemy radio nets were monitored and all information of intelligence value was reported to OPFOR HQ.

TASK: Disrupt Enemy Movement and Operations Using Tactical Nuclear Weapons (34-OPFOR-1002)

CONDITION: Orders have been received to use tactical nuclear weapons in the enemy's rear. Key locations have been identified.

STANDARD: Tactical nuclear missiles were delivered on target. Movement of equipment and supplies was disrupted or delayed to forward areas. Enemy equipment and supplies were destroyed. A high rate of nuclear casualties was inflicted among enemy troops.

TASK: Conduct Hasty Ambush (34-OPFOR-1003)

CONDITION: OPFOR element is moving in a concealed area when an enemy element is reported moving along an adjacent route.

STANDARD: The ambush site was prepared before the arrival of enemy element. The enemy force was surprised and casualties were inflicted within the designated kill zone. Delayed enemy march element from reaching its specified destination. Withdrew, on order, within two minutes of ambush initiation. Reported results of mission to headquarters.

TASK: Conduct Raid (34-OPFOR-1009)

CONDITION: OPFOR element has occupied an objective rally point and has orders to conduct a raid on a rear area base.

STANDARD: Enemy forces were surprised. Assaulted enemy support base and accomplished assigned tasks. Specified equipment and supplies were destroyed. Decisive engagement was avoided. All personnel were withdrawn from the area within the prescribed time. The collected intelligence data satisfied the Priority Intelligence Requirements.

TASK: Disrupt Enemy Movement and Operations Using Persistent and Non-Persistent Chemical Weapons (34-OPFOR-1001)

CONDITION: Conventional artillery weapons or aircraft are available to deliver chemical weapons. Routes and key bases in the rear area have been selected.

STANDARD: Chemical agents were delivered into targeted areas. The movement of enemy supplies and equipment to forward areas was delayed by disrupting command and control systems. Enemy movement was successfully channeled into predesignated ambush areas. Enemy supplies and equipment were contaminated. A high rate of casualties were inflicted on enemy forces.

COMPANY

TASK: Receive External Sling Load Resupply (55-2-C325.34-0001)

 (FM 10-27)
 (101-Y-0003)
 (DA PAM 710-2-1)

 (FM 10-15)
 (FM 10-27-4)
 (FM 10-60)

 (SUPPLY UPDATE)
 (SUPPLY UPDATE SB 708-48)
 (UPDATE 13)

(UPDATE 2-14)

ITERATION: 1 2 3 4 5 M (Circle)

COMMANDER/LEADER ASSESSMENT: T P U (Circle)

CONDITIONS: Company is alerted for incoming resupply by external sling load. S2/S3 (if immediate resupply) or S4 (if routine resupply) notifies the company of the anticipated type and amount of supplies or equipment and the scheduled delivery time. The company has personnel trained in sling load procedures. Helicopter(s) deliver supplies and/or equipment to a designated landing zone near the company's position. The landing zone is secured. Slings and other materials may or may not be returned with delivery helicopter(s) to unit of origin. Company tactical standing operating procedures and battalion operations order are available. Some iterations of this task should be performed in MOPP4.

TASK STANDARDS: Supplies and/or equipment were derigged and cleared from the landing zone. Time required to perform sling load operations increases when conducting this task in MOPP 4.

TASK STEPS AND PERFORMANCE MEASURES	GO	NO-GO
 * 1. Develop supply and/or equipment receipt plan. a. Verify quantity and type of supplies and/or equipment and delivery time with S2/S3 or S4. b. Coordinate Landing Zone (LZ) security and location with S2/S3. c. Appoint LZ officer or NCO. d. Coordinate additional motor transport and special equipment requirements with S4. e. Assign appropriate number and composition of ground crew(s) based on tactical situation, type and quantity of cargo, and size of LZ. f. Request required protective equipment from unit supply facility. g. Brief LZ officer or NCO on tactical situation, size of operation, preparation and clearance of LZ, protective equipment, and safety precautions. h. Disseminate plan to all company elements. 		
* 2. LZ officer/NCO supervises external sling load resupply operations. a. Identifies wind direction and speed. b. Transmits wind direction and speed to incoming aircraft as requested. c. Identifies aircraft approach direction. d. Prepares LZ emergency security and reaction plan. e. Identifies ground crew(s) rendezvous or rally point(s). f. Secures all required LZ marking and personnel protection equipment. g. Organizes ground crew team(s). h. Briefs ground crew team(s) on tactical situation, size of operation, preparation and clearance of LZ, emergency procedures, protective equipment, and safety precautions. i. Assigns individual team member duties. j. Supervises derigging operations. k. Supervises loading of supplies and/or equipment on motor transport vehicles. l. Supervises LZ clearance activities.		

TASK STEPS AND PERFORMANCE MEASURES	GO	NO-GO
m. Enforces safety procedures.		
 3. Perform LZ preparation activities. a. Remove all obstructions from LZ. b. Mark all unremovable obstructions. c. Clear all loose debris from the LZ. d. Set up all required visual markers. e. Position vehicles and other special equipment out of the LZ. f. Rehearse hand or arm and other visual signals. 		
 4. Derig external sling load supplies or equipment. a. Wear hearing and eye protection. b. Employ safety precautions. c. Employ visual signals to guide helicopter to derigging point. d. Ground static discharge probe to cargo hook. e. Release load from helicopter. f. Provide "affirmative" signal to pilot for liftoff when load is unhooked and clear of helicopter. 		
 5. Prepare slings and/or nets for air transport retrograde. a. Remove cargo sling and/or nets from supplies or equipment. b. Secure all slings and/or nets in a cargo net. c. Employ proper hand signals to guide helicopter into position. d. Ground static discharge probe to net rings. e. Connect sling equipment to helicopter cargo hook. f. Provide "affirmative" signal to pilot for liftoff when net is secure and all personnel are clear. 		
 6. Clear LZ. a. Load all supplies or equipment on vehicle(s). b. Load all slings and/or nets and markers on vehicle(s). c. Remove all loose debris from LZ. 		

TASK PERFORMANCE / EVALUATION SUMMARY BLOCK							
ITERATION 1 2 3 4 5 M TOTAL						TOTAL	
TOTAL TASK STEPS EVALUATED							
TOTAL TASK STEPS "GO"							
TRAINING STATUS "GO"/"NO-GO"							

[&]quot;*" indicates a leader task step.

Task Number	Task Title	References
01-9001.19-0002	Take Charge of a Company, Staff Section, or Equivalent Sized Organization	STP 21-II-MQS
		STP 21-I-MQS
03-9003.02-0001	Manage Accident Risk in Unit Operations	STP 21-II-MQS
		STP 21-I-MQS
03-9003.03-0001	Supervise the Management of Accident Risk in Unit Operations	STP 21-II-MQS
	·	STP 21-I-MQS
101-92Y-0001(SL4)	Supervise Supply Activities	STP 21-24-SMCT

Task Number	Task Title	References
101-92Y-0002(SL3)	Plan Tactical Re-Supply Operations	STP 21-24-SMCT
151-357-0001(SL4)	Supervise CSS Functions During Platoon Operations	STP 21-24-SMCT
850-001-2000(SL2)	Employ Accident Prevention Measures and Risk Mgt Process	STP 21-24-SMCT
850-001-3001(SL3) 850-001-4001(SL4)	Control Mission Safety Hazard Integrate Risk Mgt Into Platoon	STP 21-24-SMCT STP 21-24-SMCT

SUPPORTING COLLECTIVE TASKS: NONE

OPFOR TASKS AND STANDARDS

TASK: Conduct Sniper Operations (34-OPFOR-1005)

CONDITION: OPFOR element has received a sniper mission from headquarters. Snipers are assigned missions in the enemy rear area along major supply routes and near support sites.

STANDARD: Infiltrated enemy area of operations and set up a well concealed location. Vehicle drivers or personnel on foot were engaged with short bursts of semiautomatic fire. Selected targets were killed or wounded. Prevented position from being discovered and evacuated the area without being detected. Results of the operation were reported to OPFOR headquarters.

TASK: Conduct Aerial Reconnaissance (34-OPFOR-1007)

CONDITION: OPFOR HQ requires intelligence on the location and identification of enemy elements. Aircraft is dispatched to take photographs and conduct a visual inspection of enemy area.

STANDARD: Located and photographed enemy positions in assigned sectors, to include: support and storage bases and command and control facilities. Visual checks were conducted when possible. The enemy was not engaged. Priority Intelligence Requests and other Information Requirements were reported to OPFOR HQ.

TASK: Gather Intelligence (34-OPFOR-1008)

CONDITION: OPFOR elements, operating in the rear area, are planning attacks on enemy bases. Information is needed before plans are finalized.

STANDARD: All Priority Intelligence Requests and other intelligence requirements were identified. Passed through any outpost, defensive wire, or warning device undetected. Moved to an observation point that offered cover and concealment and was close enough to gather required information. Gathered data which answered intelligence requirements. Withdrew from area undetected. All information of value was reported to OPFOR headquarters.

TASK: Conduct Electronic Warfare (34-OPFOR-1012)

CONDITION: OPFOR employs collection and direction finding assets (ground and air), to monitor and locate enemy forces.

STANDARD: The positions of enemy command, intelligence, and logistics units were located. The locations of the positions were forwarded to OPFOR headquarters. Jamming signals were used against enemy radio receivers. Enemy radio nets were monitored and all information of intelligence value was reported to OPFOR HQ.

TASK: Conduct Air Attacks (34-OPFOR-1006)

CONDITION: OPFOR elements in the rear area have forwarded the coordinates of enemy facilities/elements. OPFOR aircraft have been dispatched to attack enemy installations or convoys.

STANDARD: Support sites, command and control facilities, and/or convoys were located. Attack runs on designated targets were conducted. Enemy equipment, supplies, and vehicles were destroyed and enemy personnel were killed.

TASK: Disrupt Enemy Movement and Operations Using Tactical Nuclear Weapons (34-OPFOR-1002)

CONDITION: Orders have been received to use tactical nuclear weapons in the enemy's rear. Key locations have been identified.

STANDARD: Tactical nuclear missiles were delivered on target. Movement of equipment and supplies was disrupted or delayed to forward areas. Enemy equipment and supplies were destroyed. A high rate of nuclear casualties was inflicted among enemy troops.

TASK: Conduct Hasty Ambush (34-OPFOR-1003)

CONDITION: OPFOR element is moving in a concealed area when an enemy element is reported moving along an adjacent route.

STANDARD: The ambush site was prepared before the arrival of enemy element. The enemy force was surprised and casualties were inflicted within the designated kill zone. Delayed enemy march element from reaching its specified destination. Withdrew, on order, within two minutes of ambush initiation. Reported results of mission to headquarters.

TASK: Conduct Raid (34-OPFOR-1009)

CONDITION: OPFOR element has occupied an objective rally point and has orders to conduct a raid on a rear area base.

STANDARD: Enemy forces were surprised. Assaulted enemy support base and accomplished assigned tasks. Specified equipment and supplies were destroyed. Decisive engagement was avoided. All personnel were withdrawn from the area within the prescribed time. The collected intelligence data satisfied the Priority Intelligence Requirements.

TASK: Disrupt Enemy Movement and Operations Using Persistent and Non-Persistent Chemical Weapons (34-OPFOR-1001)

CONDITION: Conventional artillery weapons or aircraft are available to deliver chemical weapons. Routes and key bases in the rear area have been selected.

STANDARD: Chemical agents were delivered into targeted areas. The movement of enemy supplies and equipment to forward areas was delayed by disrupting command and control systems. Enemy movement was successfully channeled into predesignated ambush areas. Enemy supplies and equipment were contaminated. A high rate of casualties were inflicted on enemy forces.

TASK: Perform Risk Management Procedures (71-3-C231.34-0001)

(<u>FM 100-14</u>) (154-R-6667) (AR 385-10)

ITERATION: 1 2 3 4 5 M (Circle)

COMMANDER/LEADER ASSESSMENT: T P U (Circle)

CONDITIONS: Unit is deployed performing its combat mission. Some iterations of this task should be performed in MOPP4.

TASK STANDARDS: All leaders and soldiers were aware of all potential safety problems inherent in the conduct of the mission. Appropriate measures were taken to minimize risks. All risks taken were necessary to accomplish training objectives. Company trained to standard and did not take shortcuts that endangered unit members.

TASK STEPS AND PERFORMANCE MEASURES	GO	NO-GO
 * 1. Commander identifies risk/safety hazards. a. Analyze OPLAN/FRAGO/OPORD for specified and implied missions (tasks). b. Integrate safety into every phase of the planning process. c. Assess risks before issuing a FRAGO when missions or conditions change. 		
 * 2. Evaluate risk/safety hazards identified in the operation. a. Compare the risk to the acceptable level of risk in the commander's intent based on the stated training objective. b. Determine the likelihood of equipment and personnel losses from accidents. c. Describe the operation in terms of high, medium, or low risk. d. Prepare courses of action that minimize accidental losses. 		
 * 3. Eliminate or reduce risk/safety hazards. a. Choose course of action that maximizes the operation and minimizes risk. b. Develop procedures that reduce risk/safety hazards. c. Prescribe safety/protective equipment. d. Brief elements prior to all operations. 		
 4. Carry out safety procedures. a. Receive safety briefings prior to all operations. b. Practice safety procedures during all mission rehearsals. c. Make on the spot safety corrections. NOTE: Safety is a part of realism and realism includes building safety into training so that safe practices, which eliminate accidents, become second nature during war. FM 3-0 emphasizes the need for boldness and that commanders must take "risks and tenaciously press soldiers and systems" as an imperative. However, such an imperative is founded on the premise that protecting the force to the maximum possible ensures winning the battle. 		

TASK PERFORMANCE / EVALUATION SUMMARY BLOCK							
ITERATION	1	2	3	4	5	M	TOTAL
TOTAL TASK STEPS EVALUATED							
TOTAL TASK STEPS "GO"							
TRAINING STATUS "GO"/"NO-GO"							

[&]quot;*" indicates a leader task step.

Task Number	Task Title	References
850-001-2000(SL2)	Employ Accident Prevention Measures and	STP 21-24-SMCT
	Risk Mgt Process	
850-001-3001(SL3)	Control Mission Safety Hazard	STP 21-24-SMCT
850-001-4001(SL4)	Integrate Risk Mgt Into Platoon	STP 21-24-SMCT

SUPPORTING COLLECTIVE TASKS: NONE

OPFOR TASKS AND STANDARDS: NONE

ELEMENTS: COMPANY HEADQUARTERS ANAL & CNTRL SPT ELE

TASK: Establish and Operate a Single Channel Voice Radio Net with Single Channel Ground and Airborne Radio System (SINCGARS) System Implementation Program (SIP) (11-2-C302.34-0001)

 (FM 24-18)
 (FM 20-3)
 (FM 24-1)

 (FM 24-33)
 (FM 24-35)
 (FM 24-35-1)

(FM 3-4) (FM 3-5)

ITERATION: 1 2 3 4 5 M (Circle)

COMMANDER/LEADER ASSESSMENT: T P U (Circle)

CONDITIONS: The element is tactically deployed and must establish the communications networks. Operators were briefed and issued signal operating instructions/signal supplemental instructions (SOI/SSI) extracts, numerical cipher authenticated system, operations codes, and brevity lists. Situational hazards such as nuclear, biological, chemical (NBC) conditions; opposing forces (OPFOR), electronic warfare (EW), and directional finding ability exists. Some iterations of this task should be performed in MOPP4.

TASK STANDARDS: Operators establish and enter a radio net no later than the time prescribed in the Operation Plan/Operation Order (OPLAN/OPORD). The net is not compromised. Performance in MOPP 4 increases the time required to complete the task.

TASK STEPS AND PERFORMANCE MEASURES	GO	NO-GO
The crew/operators install radio set for operation. a. Secure radios in mount. b. Connect audio accessories. c. Install antennas. d. Perform before operation PMCS.		
 The crew/operators initializes SINCGARS SIP for single channel operations. a. Turns VAA Power Switch (CB1) to ON. b. Performs self-test by tuning FCTN switch to TST. c. Takes SINCGARS out of Packet (PCKT) mode. Sets SINCGARS FCTN switch to SQ ON. Presses DATA (4) key and CHG (&) key to take SINCGARS SIP out of PCKT mode. d. Loads variables:		
FCTN LD CHAN MAN MODE FH-M COMSEC CT (2) Turns Automated Net Control Device (ANCD) on. (3) Selects Radio and presses ENTER. (4) Selects Send and presses ENTER. (5) Selects Radio and presses ENTER. (6) Selects icon and presses ENTER. (7) Connects fill cable to RT J3 AUD/FILL connector and presses down arrow on ANCD. (8) Presses down arrow on ANCD. (9) Selects Y and presses ENTER. (10) Presses LOAD key on radio transmitter (RT) keypad. (11) Turns RT FCTN switch to SQ ON.		

TASK STEPS AND PERFORMANCE MEASURES	GO	NO-GO
 (12) Steps CHAN switch through channels 1-6 and observes fills. e. Sets SINCGARS MODE switch to SC. f. Sets SINCGARS MODE switch to LD. g. Presses FREQ key. h. Presses CLR key. i. Enters assigned single channel frequency (5 digits) and presses STO key. j. Sets SINCGARS SIP FCTN switch to SQ ON and sets communications security (COMSEC) switch to CT. k. Enters assigned FM radio net. l. Sets up SINCGARS for operation in the Packet mode. (1) Uses RCU (2) key and CHG (7) key to put SINCGARS in RT mode. (2) Uses DATA (4) key and CHG (7) key to put SINCGARS in PCKT mode. 		
 Crew/operators makes initial entry into the net. a. Obtains appropriate call signs, suffixes, and frequencies from the SOI/SSI. b. Enters radio net. c. Authenticates when challenged by net control station (NCS). 		
 4. Crew/operator recognizes frequency interference. a. Recognizes jamming/interference. b. Determines if interference is internal or external. c. Determines if interference is intentional or unintentional. 		
 5. Crew/operator initiates prescribed Electronic Protect (EP) techniques. a. Continues operation. b. Increases transmit power. c. Tunes receiver for maximum signal. d. Relocates antenna. e. Requests frequency change. f. Reports suspected jamming to immediate supervisor. g. Submits meaconing, intrusion, jamming, and interference (MIJI) FEEDER report. 		
 6. Crew/operator employs preventive electronic counter-countermeasures (ECCM) and radio procedures. a. Uses only approved radiotelephone procedures, as required by the SOI/SSI. b. Encrypts and decrypts grid coordinates using the SOI/SSI (not necessary in secure voice operation). c. Keeps length and number of transmissions to a minimum (not more than 20 seconds per transmission). 		
d. Uses lowest power setting required to communicate with desired stations.e. Uses correct call signs and frequencies.f. Observes periods of radio "listening" silence.g. Adheres to net discipline.		

TASK PERFORMANCE / EVALUATION SUMMARY BLOCK							
ITERATION	1	2	3	4	5	M	TOTAL
TOTAL TASK STEPS EVALUATED							
TOTAL TASK STEPS "GO"							
TRAINING STATUS "GO"/"NO-GO"							

[&]quot;*" indicates a leader task step.

Task NumberTask TitleReferences113-573-4003ENCODE AND DECODE MESSAGE USINGMOS E 31C 1

KTC 600(*) TACTICAL OPERATIONS CODE

SUPPORTING COLLECTIVE TASKS: NONE

OPFOR TASKS AND STANDARDS

TASK: Conduct Electronic Warfare (34-OPFOR-1012)

CONDITION: OPFOR employs collection and direction finding assets (ground and air), to monitor and locate enemy forces.

STANDARD: The positions of enemy command, intelligence, and logistics units were located. The locations of the positions were forwarded to OPFOR headquarters. Jamming signals were used against enemy radio receivers. Enemy radio nets were monitored and all information of intelligence value was reported to OPFOR HQ.

TASK: Install/Operate/Maintain a Single Channel Ground and Airborne Radio System (SINCGARS)

Frequency Hopping (FH) Net (11-3-1102.34-0001)

 (FM 24-18)
 (FM 20-3)
 (FM 24-19)

 (FM 24-33)
 (FM 24-35)
 (FM 24-35-1)

 (FM 3-4)
 (FM 3-5)

ITERATION: 1 2 3 4 5 M (Circle)

COMMANDER/LEADER ASSESSMENT: T P U (Circle)

CONDITIONS: The team was briefed and has signal operating instructions/signal supplemental instructions extracts, appropriate loading devices with keys, maps, and grid coordinates. Subtasks one through four are accomplished in the motor pool or staging area prior to going to the field location. Some iterations of this task should be performed in MOPP4.

TASK STANDARDS: The single channel ground and airborne radio system radio sets were operational in accordance with the tactical SOP and the operation plan/operation order. Performance in MOPP-4 increases time required to complete the task.

TASK STEPS AND PERFORMANCE MEASURES	GO	NO-GO
SAFETY NOTE: Follow all appropriate safety guidelines and regulations. All COMMANDERS WHO USE THE OE-254/RC-292 ANTENNA FAMILIES MUST COMPLY WITH THE FOLLOWING: 1. Follow procedures outlined in TM 11-5985-357-13. 2. Wear protective equipment when erecting and assembling the antennas (eye goggles, helmet, gloves). 3. Install element tip protectors (NSN: 5985-00-930-7223) or other suitable tip caps (locally modified tennis balls, rubber tubing, etc.) over the tip ends as authorized in CECOM Message 031800Z Feb 89. 4. Prohibit unauthorized modifications (use of camouflage poles in lieu of the OE-254 mast sections). 5. Prohibit raising the antenna past its maximum safe height. 6. Inspect all OE-254 antenna masts for the presence of "through" cracks around the notch before and after erection. Remove all antenna masts from service if "through" cracks of 1/4 inch or greater are identified and order replacement masts. 7. Use a gin pole or other suitable device to lift the antenna feed cone with elements off the ground to erect. This will reduce the stress placed on the antenna during erection. 8. Do not place an individual under the antenna during the erection process. 9. Remove one upper mast section as authorized by CECOM message 101800Z Mar 90.		
 * 1. Check radios for completeness and operability. a. Ensure vehicular and/or man pack systems are assembled correctly. WARNING: High voltages exist at connector J1 on the mounting adapter. Be sure J1 is covered or capped when not in use. b. Ensure operator has logged amp-hours (man pack only). c. Ensure preoperational preventive maintenance checks and services are completed. CAUTION: RF energy is present near the antenna during transmission. Maintain at least 30 inches between vehicular antenna and personnel during transmission. An antenna tip cap must be in place on the antenna. Tie down the antenna so the distance from the ground to the tip cap is seven feet or more. 		
 * 2. Select the site. a. Select primary and alternate locations within the general site. b. Establish/maintain camouflage discipline. c. Ensure location provides effective use of terrain in an electronic warfare environment. 		

TASK STEPS AND PERFORMANCE MEASURES	GO	NO-GO
 d. Ensure location avoids interference from power lines and other friendly sources of frequency interference. 		
 Perform premission checks for single channel ground and airborne radio system frequency hopping cold-start net opening. a. Perform before operation preventive maintenance checks and services. b. Load transmission security key using AN/CYZ-10 (ANCD). c. Load hopset using AN/CYZ-10 (ANCD). d. Load traffic encryption key using KYK-13. 		
 4. Net control station performs premission checks for single channel ground and airborne radio system frequency hopping cold-start net opening. a. Performs preoperational preventive maintenance checks and services. b. Loads transmission security key and hopset using AN/CYZ-10 (ANCD). c. Loads hopset using AN/CYZ-10 (ANCD). d. Loads traffic encryption key using KYK-13. e. Loads frequency hopping sync time in accordance with signal operating instructions/signal supplemental instructions. f. Loads CUE frequency. g. Directs alternate net control station to load CUE frequency as required. h. Changes net identification in accordance with signal operating instructions/signal supplemental instructions. 		
 5. Net control station opens net. a. Issue net call in the secure mode on the MAN channel. b. Issue electronic counter countermeasures remote fill instructions and send electronic counter countermeasures remote fill. c. Set channel switch to hopset channel and issue net call. d. Open net. e. Reset channel switch to MAN and call missing net members. f. Repeat cold-start. g. Set function switch to SQ ON. 		
 6. Enter net. a. Respond in correct sequence to net call. b. Store electronic counter countermeasures remote fill, set channel switch to hopset channel and function switch to SQ ON. c. Respond in correct sequence to net call. d. If electronic counter countermeasures remote fill missed or heard no communications on hopset channel, reset channel switch to MAN and function switch to LO. e. Respond in sequence to net control station call. 		
 7. Perform late net entry, CUE, and electronic counter countermeasures remote fill method. a. Perform premission checks for frequency hopping cold-start. b. Load CUE frequency in accordance with signal operating instructions/signal supplemental instructions. c. Initiate CUE call. d. Report into net. e. Switch to MAN channel and conduct cold-start net opening. 		
8. Use proper radio procedures. a. Keep the length and number of transmissions to a minimum. b. Use the lowest power setting required to communicate. c. Use authorized call signs and frequencies.		

TASK STEPS AND PERFORMANCE MEASURES	GO	NO-GO
d. Observe periods of radio listening silence.e. Operate on a random schedule.f. Adhere to net discipline.		
 9. Recognize different types of interference. a. Check RT SIG display when not transmitting if the display is constantly or intermittently higher than 1; discount antenna to determine if interference is internal or external. b. Notify maintenance of internal symptoms. c. Initiate electronic counter countermeasures for external symptoms. 		
 10. Initiate electronic counter countermeasures actions. a. Continue to operate. b. Do not disclose in the clear the effectiveness of the jamming. c. Reduce transmission speed. d. Increase transmitter power. e. Relocate antenna. f. Prepare and forward MIJI FEEDER voice template message report to supervisor. 		
 11. Extend the range of the radio station. a. Inspect OE-254 for serviceability. b. Install OE-254 antenna (team method). c. Accomplish the transaction from the whip to OE-254 without unnecessary interruption of service. 		
 12. The retrans team establishes a retransmission site. a. Installs and connect OE-354. b. Performs pre operational preventive maintenance checks and services. c. Loads CMD NET MAN frequency in radio C. d. Loads CMD NET MAN and CUE frequencies in radio D. e. Loads transmission security key and traffic encryption key into both radios (external communications security only). f. Loads hopset and traffic encryption key into both radios (internal communications security only). g. CUEs late net entry using radio D. h. Stores electronic counter countermeasures remote fill in both radios. i. Charges radio D to RTS MAN and CUE frequencies and RTS net identification. j. Sets radios C and D function switches to retransmit. 		
 13. Initiate net radio interface call. a. Call the net radio interface operator on the net radio interface hopset channel or initiate a CUE call on the NCI CUE channel as required. b. Switch to net radio interface MAN channel. c. Establish communications on the net radio interface hopset channel. d. Identify telephone subscriber by call sign or telephone number. 		
 14. Maintain single channel ground and airborne radio system net. a. Perform preventive maintenance checks and services as required. b. Perform fault isolation as required. c. Perform user level maintenance as required. d. Evacuate faulty equipment as required. e. Complete all necessary entries in maintenance records. f. Report all uncorrected deficiencies to immediate supervisor. 		

TASK STEPS AND PERFORMANCE MEASURES	GO	NO-GO
 15. Net control station closes the net. a. Call net and issue close down instructions. b. Receive acknowledgment in correct sequence. c. Acknowledge net members. d. Perform after operation preventive maintenance checks and services. 		

TASK PERFORMANCE / EVALUATION SUMMARY BLOCK							
ITERATION	1	2	3	4	5	M	TOTAL
TOTAL TASK STEPS EVALUATED							
TOTAL TASK STEPS "GO"							
TRAINING STATUS "GO"/"NO-GO"							

[&]quot;*" indicates a leader task step.

Task Number 01-5700.01-0001	Task Title Communicate on a Tactical Radio	References STP 21-II-MQS
01-5700.01-0002	Determine Call Signs, Frequencies, and Item Numbers	STP 21-I-MQS STP 21-II-MQS
01-5700.01-0003	Employ a Numeral Cipher Authentication System	STP 21-I-MQS STP 21-II-MQS
01-5767.02-0001	Conduct Electronic Counter-Counter Measures	STP 21-I-MQS STP 21-II-MQS
113-571-1022	PERFORM VOICE COMMUNICATIONS	STP 21-I-MQS STP 21-1-SMCT
113-573-8006 113-637-2001(SL1)	USE AN AUTOMATED SIGNAL OPERATION INSTRUCTION (SOI) Communicate via a Tactical Radio	STP 21-24-SMCT STP 21-1-SMCT
850-001-2000(SL2)	Employ Accident Prevention Measures and Risk Mgt Process	STP 21-24-SMCT
850-001-3001(SL3) 850-001-4001(SL4)	Control Mission Safety Hazard Integrate Risk Mgt Into Platoon	STP 21-24-SMCT STP 21-24-SMCT

SUPPORTING COLLECTIVE TASKS: NONE

OPFOR TASKS AND STANDARDS

TASK: Conduct Electronic Warfare (34-OPFOR-1012)

CONDITION: OPFOR employs collection and direction finding assets (ground and air), to monitor and locate enemy forces.

STANDARD: The positions of enemy command, intelligence, and logistics units were located. The locations of the positions were forwarded to OPFOR headquarters. Jamming signals were used against enemy radio receivers. Enemy radio nets were monitored and all information of intelligence value was reported to OPFOR HQ.

TASK: Disrupt Enemy Movement and Operations Using Tactical Nuclear Weapons (34-OPFOR-1002)

CONDITION: Orders have been received to use tactical nuclear weapons in the enemy's rear. Key locations have been identified.

STANDARD: Tactical nuclear missiles were delivered on target. Movement of equipment and supplies was disrupted or delayed to forward areas. Enemy equipment and supplies were destroyed. A high rate of nuclear casualties was inflicted among enemy troops.

TASK: Disrupt Enemy Movement and Operations Using Persistent and Non-Persistent Chemical Weapons (34-OPFOR-1001)

CONDITION: Conventional artillery weapons or aircraft are available to deliver chemical weapons. Routes and key bases in the rear area have been selected.

STANDARD: Chemical agents were delivered into targeted areas. The movement of enemy supplies and equipment to forward areas was delayed by disrupting command and control systems. Enemy movement was successfully channeled into predesignated ambush areas. Enemy supplies and equipment were contaminated. A high rate of casualties were inflicted on enemy forces.

TASK: Conduct Hasty Ambush (34-OPFOR-1003)

CONDITION: OPFOR element is moving in a concealed area when an enemy element is reported moving along an adjacent route.

STANDARD: The ambush site was prepared before the arrival of enemy element. The enemy force was surprised and casualties were inflicted within the designated kill zone. Delayed enemy march element from reaching its specified destination. Withdrew, on order, within two minutes of ambush initiation. Reported results of mission to headquarters.

TASK: Conduct Raid (34-OPFOR-1009)

CONDITION: OPFOR element has occupied an objective rally point and has orders to conduct a raid on a rear area base.

STANDARD: Enemy forces were surprised. Assaulted enemy support base and accomplished assigned tasks. Specified equipment and supplies were destroyed. Decisive engagement was avoided. All personnel were withdrawn from the area within the prescribed time. The collected intelligence data satisfied the Priority Intelligence Requirements.

TASK: Establish and Operate a Single Channel Voice Radio Net (11-3-C302.34-0001) (FM 24-18) (FM 24-19) (FM 24-33)

ITERATION: 1 2 3 4 5 M (Circle)

COMMANDER/LEADER ASSESSMENT: T P U (Circle)

CONDITIONS: The element is tactically deployed, and must establish communications networks. Operators were briefed and issued signal operating instructions/signal supplemental instructions extracts, numerical cipher, authentication system, operations codes, and brevity lists. Situational hazards such as NBC conditions, opposing force, electronic warfare, and directional finding ability exists. Some iterations of this task should be performed in MOPP4.

TASK STANDARDS: Established and entered a radio net no later than the time prescribed in the operation order/operation plan. The net was not compromised. Performance in MOPP-4 increases the time required to complete the task.

TASK STEPS AND PERFORMANCE MEASURES	GO	NO-GO
Install radio set for operation. a. Secure radios in mount. b. Connect audio accessories. c. Install antennas. d. Perform before operation preventive maintenance checks and services. e. Perform operational checks for radios.		
 2. Make initial entry into radio net(s). a. Obtain appropriate call signs, suffixes, and frequencies from signal operating instructions/signal supplemental instructions. b. Enter a radio net. c. Authenticate when challenged by net control station. 		
 3. Recognize frequency interference. a. Recognize jamming/interference. b. Determine if interference is internal or external. c. Determine if interference is intentional or unintentional. 		
4. Initiate prescribed electronic counter countermeasures. a. Continue to operate. b. Increase transmitter power. c. Tune receiver for maximum signal. d. Relocate antenna. e. Request frequency change. f. Report suspected jamming to immediate supervisor. g. Submit MIJI FEEDER report.		
 5. Employ preventive electronic counter countermeasures and radio procedures. a. Load appropriate key variables using the AN/CYZ-10 (ANCD). b. Use only approved radiotelephone procedures as required by signal operating instructions/signal supplemental instructions. c. Encrypt and decrypt grid coordinates using the signal operating instructions/signal supplemental instructions (not necessary in secure voice operation). 		

TASK STEPS AND PERFORMANCE MEASURES	GO	NO-GO
 d. Keep the length and number of transmissions to a minimum (not more than 20 seconds per transmission). e. Use the lowest power setting possible to communicate with required stations. 		
f. Use correct call signs and frequencies.g. Observe periods of radio listening silence.h. Adhere to net discipline.		

TASK PERFORMANCE / EVALUATION SUMMARY BLOCK							
						TOTAL	
TOTAL TASK STEPS EVALUATED							
TOTAL TASK STEPS "GO"							
TRAINING STATUS "GO"/"NO-GO"							

[&]quot;*" indicates a leader task step.

Task Number	Task Title	References
01-5700.01-0001	Communicate on a Tactical Radio	STP 21-II-MQS
		STP 21-I-MQS
01-5700.01-0002	Determine Call Signs, Frequencies, and Item Numbers	STP 21-II-MQS
		STP 21-I-MQS
01-5700.01-0003	Employ a Numeral Cipher Authentication System	STP 21-II-MQS
	•	STP 21-I-MQS
113-573-4003	ENCODE AND DECODE MESSAGE USING KTC 600(*) TACTICAL OPERATIONS CODE	STP 34-96R14-SM-TG
		STP 34-96R14-SM-TG- PROPOS
113-573-4006	USE THE KTC 1400(*) NUMERAL CIPHER/AUTHENTICATION SYSTEM	STP 34-96R14-SM-TG
		STP 34-96R14-SM-TG- PROPOS
113-573-8006	USE AN AUTOMATED SIGNAL OPERATION INSTRUCTION (SOI)	STP 21-24-SMCT
113-637-2001(SL1)	Communicate via a Tactical Radio	STP 21-1-SMCT
850-001-2000(SL2)	Employ Accident Prevention Measures and Risk Mgt Process	STP 21-24-SMCT
850-001-3001(SL3)	Control Mission Safety Hazard	STP 21-24-SMCT
850-001-4001(SL4)	Integrate Risk Mgt Into Platoon	STP 21-24-SMCT

SUPPORTING COLLECTIVE TASKS: NONE

OPFOR TASKS AND STANDARDS

TASK: Conduct Electronic Warfare (34-OPFOR-1012)

CONDITION: OPFOR employs collection and direction finding assets (ground and air), to monitor and locate enemy forces.

STANDARD: The positions of enemy command, intelligence, and logistics units were located. The locations of the positions were forwarded to OPFOR headquarters. Jamming signals were used against enemy radio receivers. Enemy radio nets were monitored and all information of intelligence value was reported to OPFOR HQ.

TASK: Disrupt Enemy Movement and Operations Using Tactical Nuclear Weapons (34-OPFOR-1002)

CONDITION: Orders have been received to use tactical nuclear weapons in the enemy's rear. Key locations have been identified.

STANDARD: Tactical nuclear missiles were delivered on target. Movement of equipment and supplies was disrupted or delayed to forward areas. Enemy equipment and supplies were destroyed. A high rate of nuclear casualties was inflicted among enemy troops.

TASK: Disrupt Enemy Movement and Operations Using Persistent and Non-Persistent Chemical Weapons (34-OPFOR-1001)

CONDITION: Conventional artillery weapons or aircraft are available to deliver chemical weapons. Routes and key bases in the rear area have been selected.

STANDARD: Chemical agents were delivered into targeted areas. The movement of enemy supplies and equipment to forward areas was delayed by disrupting command and control systems. Enemy movement was successfully channeled into predesignated ambush areas. Enemy supplies and equipment were contaminated. A high rate of casualties were inflicted on enemy forces.

TASK: Conduct Hasty Ambush (34-OPFOR-1003)

CONDITION: OPFOR element is moving in a concealed area when an enemy element is reported moving along an adjacent route.

STANDARD: The ambush site was prepared before the arrival of enemy element. The enemy force was surprised and casualties were inflicted within the designated kill zone. Delayed enemy march element from reaching its specified destination. Withdrew, on order, within two minutes of ambush initiation. Reported results of mission to headquarters.

TASK: Conduct Air Attacks (34-OPFOR-1006)

CONDITION: OPFOR elements in the rear area have forwarded the coordinates of enemy facilities/elements. OPFOR aircraft have been dispatched to attack enemy installations or convoys.

STANDARD: Support sites, command and control facilities, and/or convoys were located. Attack runs on designated targets were conducted. Enemy equipment, supplies, and vehicles were destroyed and enemy personnel were killed.

ELEMENTS: COMPANY

ANAL & CNTRL TM ANAL & CNTRL SPT ELE INTELL PROCESSING TEAM GSR SQUAD (3 TEAMS) ELINT/IMAGERY ANAL TM SATELLITE COMMS TEAM

CI TM

INTERROGATION TM AIR RECON TM

TASK: Install/Operate/Maintain a Single Channel Voice Radio Station (FM) (11-5-0102.34-0001)

 (FM 24-19)
 (FM 20-3)
 (FM 24-18)

 (FM 24-33)
 (FM 24-35)
 (FM 24-35-1)

 (FM 3-4)
 (FM 3-5)

ITERATION:12345M(Circle)COMMANDER/LEADER ASSESSMENT:TPU(Circle)

CONDITIONS: The team was briefed and has the signal operating instructions/signal supplemental instructions extract, appropriate keying devices for secure speech operations, maps, and grid coordinates. Some iterations of this task should be performed in MOPP4.

TASK STANDARDS: The radio set was properly installed and fully operational in accordance with times specified in the operation plan/operation order. Performance in MOPP-4 increases time required to complete the task.

TASK STEPS AND PERFORMANCE MEASURES	GO	NO-GO
 * 1. Select site for equipment placement. a. Select site for antenna mast(s). b. Ensure location provides the best cover and concealment possible. c. Ensure location provides the best possible physical security. d. Ensure location provides access to at least one escape route from the opposing forces. 		
 2. Install radio set. a. Perform before operation preventive maintenance checks and services. b. Set assigned frequency. c. Make required settings. d. Check for proper cable connections. e. Load variables in required encryption devices. 		
 * 3. Prepare physical security plan. a. Establish/maintain physical security/control of communications security materials and documents containing essential elements of friendly information. b. Incorporate site defense into overall defense plan. 		
 4. Operate radio set. a. Use the lowest power setting possible to communicate with required stations. b. Establish contact. c. Properly enter net. d. Perform during operations preventive maintenance checks and services. 		

TASK STEPS AND PERFORMANCE MEASURES	GO	NO-GO
e. Remote radio set if required.		
 5. Extend the range of the radio station. (See safety note) a. Select site for antenna installation. b. Install RC-292 or OE-254 antenna (team method). c. Ensure the number of antenna sections used for the radiating and ground plane elements conform to the operating frequency IAW the signal operating instructions/signal supplemental instructions when using RC-292 antenna. d. Accomplish the transition from whip to appropriate antenna without unnecessary interruption of service. 		
 6. Install generator set if required. a. Position generator set. b. Conduct pre operational checks. c. Roll canvas inward and up if required. d. Unpack cables and equipment if required. e. Ground generator. f. Establish fuel point. g. Establish fire point. h. Start generator. i. Accomplish transition to generator power without unnecessary interruption of communications. j. Attempt to reduce generator noise by sandbagging or other appropriate means. 		
 7. Employ preventive electronic counter countermeasures techniques. a. Preplan messages. b. Transmit quickly and precisely. c. Use low power when possible. d. Use antenna with shortest feasible range. e. Select site that will mask signal from enemy interception. f. Use proper radiotelephone operator procedures. g. Operate on a random schedule. h. Encrypt all essential elements of friendly information category data. i. Authenticate when using non secure communications means. 		
8. Implement remedial electronic counter countermeasures techniques. a. Recognize jamming/interference. b. Determine if interference is from internal or external source. c. Determine if interferences is unintentional or intentional. d. Notify immediate supervisor of suspected jamming. e. Continue to operate. f. Increase transmitter power. g. Reroute traffic using alternate means. h. Relocate antenna. i. Request change of frequency. j. Submit MIJI FEEDER voice template message report.		
 9. Assume the duties of net control station. a. Initiate net call. b. Control entry and departure of stations in the net. c. Monitor the net and correct errors in operating procedures. d. Impose or lift listening silence. e. Close the net. 		

TASK STEPS AND PERFORMANCE MEASURES	GO	NO-GO
Maintain radio equipment. a. Perform preventive maintenance checks and services as required.		
b. Perform fault isolation as required.		
c. Perform user level maintenance as required.		
d. Evacuate faulty equipment as required.		
e. Complete all necessary entries in maintenance records.		
 f. Report all uncorrected deficiencies to immediate supervisor. 		

TASK PERFORMANCE / EVALUATION SUMMARY BLOCK							
						TOTAL	
TOTAL TASK STEPS EVALUATED							
TOTAL TASK STEPS "GO"							
TRAINING STATUS "GO"/"NO-GO"							

[&]quot;*" indicates a leader task step.

Task Number	Task Title	References
01-5700.01-0001	Communicate on a Tactical Radio	STP 21-II-MQS
		STP 21-I-MQS
01-5700.01-0002	Determine Call Signs, Frequencies, and Item Numbers	STP 21-II-MQS
		STP 21-I-MQS
01-5700.01-0003	Employ a Numeral Cipher Authentication System	STP 21-II-MQS
	•	STP 21-I-MQS
113-573-4003	ENCODE AND DECODE MESSAGE USING KTC 600(*) TACTICAL OPERATIONS CODE	STP 34-96R14-SM-TG
	.,	STP 34-96R14-SM-TG- PROPOS
113-573-4006	USE THE KTC 1400(*) NUMERAL CIPHER/AUTHENTICATION SYSTEM	STP 34-96R14-SM-TG
		STP 34-96R14-SM-TG- PROPOS
113-573-8006	USE AN AUTOMATED SIGNAL OPERATION INSTRUCTION (SOI)	STP 21-24-SMCT
113-637-2001(SL1)	Communicate via a Tactical Radio	STP 21-1-SMCT
850-001-2000(SL2)	Employ Accident Prevention Measures and Risk Mgt Process	STP 21-24-SMCT
850-001-3001(SL3)	Control Mission Safety Hazard	STP 21-24-SMCT
850-001-4001(SL4)	Integrate Risk Mgt Into Platoon	STP 21-24-SMCT

SUPPORTING COLLECTIVE TASKS: NONE

OPFOR TASKS AND STANDARDS

TASK: Conduct Electronic Warfare (34-OPFOR-1012)

CONDITION: OPFOR employs collection and direction finding assets (ground and air), to monitor and locate enemy forces.

STANDARD: The positions of enemy command, intelligence, and logistics units were located. The locations of the positions were forwarded to OPFOR headquarters. Jamming signals were used against enemy radio receivers. Enemy radio nets were monitored and all information of intelligence value was reported to OPFOR HQ.

TASK: Disrupt Enemy Movement and Operations Using Tactical Nuclear Weapons (34-OPFOR-1002)

CONDITION: Orders have been received to use tactical nuclear weapons in the enemy's rear. Key locations have been identified.

STANDARD: Tactical nuclear missiles were delivered on target. Movement of equipment and supplies was disrupted or delayed to forward areas. Enemy equipment and supplies were destroyed. A high rate of nuclear casualties was inflicted among enemy troops.

TASK: Disrupt Enemy Movement and Operations Using Persistent and Non-Persistent Chemical Weapons (34-OPFOR-1001)

CONDITION: Conventional artillery weapons or aircraft are available to deliver chemical weapons. Routes and key bases in the rear area have been selected.

STANDARD: Chemical agents were delivered into targeted areas. The movement of enemy supplies and equipment to forward areas was delayed by disrupting command and control systems. Enemy movement was successfully channeled into predesignated ambush areas. Enemy supplies and equipment were contaminated. A high rate of casualties were inflicted on enemy forces.

TASK: Conduct Hasty Ambush (34-OPFOR-1003)

CONDITION: OPFOR element is moving in a concealed area when an enemy element is reported moving along an adjacent route.

STANDARD: The ambush site was prepared before the arrival of enemy element. The enemy force was surprised and casualties were inflicted within the designated kill zone. Delayed enemy march element from reaching its specified destination. Withdrew, on order, within two minutes of ambush initiation. Reported results of mission to headquarters.

TASK: Operate the Company Command Post (17-2-3808.34-0002)

(<u>FM 100-34-1</u>) (FM 100-1) (FM 100-34)

(FM 3-0) (FM 34-35)

ITERATION: 1 2 3 4 5 M (Circle)

COMMANDER/LEADER ASSESSMENT: T P U (Circle)

CONDITIONS: The company is conducting tactical operations. The company command post has all equipment and supplies in accordance with the OPORD/FRAGO, company standing operating procedures, and/or commander's guidance. Additional combat support and combat service support assets are available to sustain operations. Threat contact is possible. Some iterations of this task should be performed in MOPP4.

TASK STANDARDS: Command post personnel performed all assigned tasks in accordance with the OPORD/FRAGO/SOP, and/or commander's guidance. It conducted command post operations, regardless of the tactical situation, while either moving or stationary. It maintained situational awareness by receiving, processing, recording, plotting, tracking, and reporting information to the company commander, company elements, and/or the company's higher headquarters, as necessary. If available, the company used digital communications equipment as necessary, or as directed, to accomplish the mission.

TASK STEPS AND PERFORMANCE MEASURES	GO	NO-GO
* 1. Executive officer or commander directs movement of company command post. a. Positions command post where it can maintain communications with higher		
units and subordinate elements. b. Displaces, as necessary, to maintain communications throughout operation.		
c. Employs appropriate movement techniques, based on terrain, visibility, and probability of threat contact.		
 d. Occupies position providing good cover, concealment, and limited access to civilian population unless mission dictates otherwise. 		
e. Establishes camouflage and local security.		
 f. Establishes communications with higher headquarters and subordinate elements (FM voice/digital). 		
 g. Conducts rehearsals of defense plans, including occupation of fighting positions covering possible avenues of approach. 		
 Reconnoiters and prepares alternate site for command post and as many subsequent command post sites as required. 		
i. Rehearses movement to alternate and subsequent command post sites.		
2. XO/commander and command post personnel monitor operations and maintain		
situational awareness from company command post.		
Operates as net control station for troop command net.		
b. Monitors company and battalion radio nets (company command, battalion		
command, battalion operations and intelligence, and enters the battalion		
administrative/logistics net, as needed.		
 c. Manages flow of information between company and battalion. (1) Maintains operations log and operations map, continuously tracks 		
operations, updates situational awareness, and tracks locations of		
subordinate and adjacent units.		

TASK STEPS AND PERFORMANCE MEASURES	GO	NO-GO
(2) Provides commander and subordinate leaders with periodic updates of		
friendly/threat units to the front, flanks, and rear and information on		
civilian personnel and activities. (3) Reports unit location(s) in a secure manner when required (FM		
voice/digital).		
(4) Records and plots all spot reports and forwards them to battalion		
command post.		
(5) Processes information, prepares and submits all reports in accordance		
with SOP to higher headquarters (FM voice/digital).		
(6) Forwards battalion orders and other critical information to company commander.		
(7) Distributes air attack warnings to all company elements.		
(8) Maintains accurate status reports for all subordinate elements (e.g.,		
combat power and maintenance status, classes of supply, pre-combat		
inspection completion).		
d. Performs troop nuclear, biological, chemical defense activities.		
 Distributes nuclear, biological, and chemical attack warnings to all company elements. 		
(2) Supervises radiological monitoring, chemical detection, and		
decontamination operations.		
e. Assisted by company 1SG, plans and coordinates combat service support		
for the company.		
3. Command post reacts to indirect fire.		
NOTE: Items such as camouflage nets and wire lines are not recovered at this time.		
a. Don masks.		
b. Button up.		
c. Move out of impact area.d. Occupy alternate or subsequent command post site, as necessary.		
e. Re-establish communications with subordinate elements and battalion		
command post and continues to monitor operations.		
Command post group defends the command post.		
a. Establishes local security.		
b. Engages attacking threat forces with appropriate direct fire weapons.		
c. Submits spot report to company commander and battalion command post.		
d. Disengages and moves on covered and concealed route to subsequent		
command post site.		

TASK PERFORMANCE / EVALUATION SUMMARY BLOCK							
					M	TOTAL	
TOTAL TASK STEPS EVALUATED							
TOTAL TASK STEPS "GO"							
TRAINING STATUS "GO"/"NO-GO"							

[&]quot;*" indicates a leader task step.

Task Number Task Title References Enforce Platoon and Company Communications Security Measures 01-5700.02-0001 STP 21-II-MQS

STP 21-I-MQS

Task Number	Task Title	References
01-9017.02-0002	Conduct a Battle Analysis	STP 21-II-MQS
01 0017.02 0002	Conduct a Battle 7 that yold	STP 21-I-MQS
03-0170.01-1005	Perform Wartime Strength Accounting at Unit	STP 21-II-MQS
	Level	
		STP 21-I-MQS
031-503-1018(SL1)	REACT TO NUCLEAR HAZARD OR ATTACK	STP 21-1-SMCT
031-503-1019(SL1)	REACT TO CHEMICAL OR BIOLOGICAL	STP 21-1-SMCT
004 500 0005(01.0)	HAZARD OR ATTACK	OTD 04 04 OMOT
031-503-3005(SL2)	SUBMIT NBC 1 REPORT IMPLEMENT MISSION-ORIENTED	STP 21-24-SMCT
031-503-3008(SL2)	PROTECTIVE POSTURE	STP 21-24-SMCT
031-503-4002(SL2)	SUPERVISE UNIT PREPARATION FOR	STP 21-24-SMCT
(02-)	NBC ATTACK	
031-506-1053(SL2)	REPORT NBC INFORMATION USING NBC 4	STP 21-24-SMCT
	REPORT	
03-9001.13-0001	Solve Problems Using the Military Problem	STP 21-II-MQS
	Solving Process	OTD 04 1400
00 0004 44 0000	Maticata Occidentinates to Assessable Linit	STP 21-I-MQS
03-9001.14-0002	Motivate Subordinates to Accomplish Unit Missions	STP 21-II-MQS
	MISSIONS	STP 21-I-MQS
04-5030.00-2006	Supervise Unit Response to a Chemical or	STP 21-II-MQS
0.0000.00 =000	Biological Attack	
	· ·	STP 21-I-MQS
04-5030.00-2007	Supervise Unit Response to Nuclear Attack or	STP 21-II-MQS
	Radiological Hazard	077 04 1 1400
050 400 2005		STP 21-I-MQS
052-196-3065	PREPARE A ROUTE RECONNAISSANCE OVERLAY	STP 21-24-SMCT
071-326-0515	SELECT A MOVEMENT ROUTE USING A	STP 21-24-SMCT
011 020 0010	MAP	011 21 21 011101
071-326-3013(SL3)	CONDUCT A TACTICAL ROAD MARCH	STP 21-24-SMCT
071-326-5805(SL3)	Conduct a Route Reconnaissance Mission	STP 21-24-SMCT
071-329-1006(SL1)	Navigate from One Point on the Ground to	STP 21-1-SMCT
074 000 4040/01 0	Another Point While Dismounted	OTD 04 04 0MOT
071-329-1019(SL2)	Use a Map Overlay	STP 21-24-SMCT
071-329-1030(SL1)	Navigate from One Point on the Ground to Another Point While Mounted	STP 21-1-SMCT
071-331-0820	ANALYZE TERRAIN	STP 21-24-SMCT
071-332-5000(SL3)	Prepare an Operation Overlay	STP 21-24-SMCT
071-332-5021(SL3)	Prepare a Situation Map	STP 21-24-SMCT
301-371-1000(SL1)	REPORT INTELLIGENCE INFORMATION	STP 21-1-SMCT
301-371-1050(SL1)	IMPLEMENT OPERATIONS SECURITY	STP 21-1-SMCT
444 004 4040	(OPSEC) MEASURES	070 04 04 01407
441-091-1040	VISUALLY IDENTIFY THREAT AIRCRAFT	STP 21-24-SMCT
441-091-3000(SL3)	Supervise the Implementation of Air Defense Measures	STP 21-24-SMCT
551-721-3352	DIRECT CONVOY DEFENSE OPERATIONS	STP 21-24-SMCT
551-721-3359	PREPARE A STRIP MAP	STP 21-24-SMCT
551-721-4326(SL4)	PERFORM DUTIES AS CONVOY	STP 21-24-SMCT
, ,	COMMANDER	
551-88M-0001(SL3)	Lead a Convoy Serial/March Unit	STP 21-24-SMCT
805C-PAD-2060(SL2	Report Casualties	STP 21-24-SMCT

Task Number	Task Title	References
850-001-2000(SL2)	Employ Accident Prevention Measures and Risk Mgt Process	STP 21-24-SMCT
850-001-3001(SL3)	Control Mission Safety Hazard	STP 21-24-SMCT
850-001-4001(SL4)	Integrate Risk Mgt Into Platoon	STP 21-24-SMCT
O4-3303.02-0040	Navigate with a Compass and Map	STP 21-II-MQS
		STP 21-I-MQS
S1-9011.07-0001	Describe the Brigade Fight	STP 21-II-MQS
		STP 21-I-MQS
S1-9060.00-3000	Conduct Company and Battalion Operations According to the Laws of War	STP 21-II-MQS
	-	STP 21-I-MQS

SUPPORTING COLLECTIVE TASKS: NONE

OPFOR TASKS AND STANDARDS

TASK: Disrupt Enemy Movement and Operations Using Tactical Nuclear Weapons (34-OPFOR-1002)

CONDITION: Orders have been received to use tactical nuclear weapons in the enemy's rear. Key locations have been identified.

STANDARD: Tactical nuclear missiles were delivered on target. Movement of equipment and supplies was disrupted or delayed to forward areas. Enemy equipment and supplies were destroyed. A high rate of nuclear casualties was inflicted among enemy troops.

TASK: Conduct Aerial Reconnaissance (34-OPFOR-1007)

CONDITION: OPFOR HQ requires intelligence on the location and identification of enemy elements. Aircraft is dispatched to take photographs and conduct a visual inspection of enemy area.

STANDARD: Located and photographed enemy positions in assigned sectors, to include: support and storage bases and command and control facilities. Visual checks were conducted when possible. The enemy was not engaged. Priority Intelligence Requests and other Information Requirements were reported to OPFOR HQ.

TASK: Disrupt Enemy Movement and Operations Using Persistent and Non-Persistent Chemical Weapons (34-OPFOR-1001)

CONDITION: Conventional artillery weapons or aircraft are available to deliver chemical weapons. Routes and key bases in the rear area have been selected.

STANDARD: Chemical agents were delivered into targeted areas. The movement of enemy supplies and equipment to forward areas was delayed by disrupting command and control systems. Enemy movement was successfully channeled into predesignated ambush areas. Enemy supplies and equipment were contaminated. A high rate of casualties were inflicted on enemy forces.

TASK: Conduct Electronic Warfare (34-OPFOR-1012)

CONDITION: OPFOR employs collection and direction finding assets (ground and air), to monitor and locate enemy forces.

STANDARD: The positions of enemy command, intelligence, and logistics units were located. The locations of the positions were forwarded to OPFOR headquarters. Jamming signals were used against enemy radio receivers. Enemy radio nets were monitored and all information of intelligence value was reported to OPFOR HQ.

TASK: Conduct Hasty Ambush (34-OPFOR-1003)

CONDITION: OPFOR element is moving in a concealed area when an enemy element is reported moving along an adjacent route.

STANDARD: The ambush site was prepared before the arrival of enemy element. The enemy force was surprised and casualties were inflicted within the designated kill zone. Delayed enemy march element from reaching its specified destination. Withdrew, on order, within two minutes of ambush initiation. Reported results of mission to headquarters.

TASK: Conduct Air Attacks (34-OPFOR-1006)

CONDITION: OPFOR elements in the rear area have forwarded the coordinates of enemy facilities/elements. OPFOR aircraft have been dispatched to attack enemy installations or convoys.

STANDARD: Support sites, command and control facilities, and/or convoys were located. Attack runs on designated targets were conducted. Enemy equipment, supplies, and vehicles were destroyed and enemy personnel were killed.

TASK: Conduct Sniper Operations (34-OPFOR-1005)

CONDITION: OPFOR element has received a sniper mission from headquarters. Snipers are assigned missions in the enemy rear area along major supply routes and near support sites.

STANDARD: Infiltrated enemy area of operations and set up a well concealed location. Vehicle drivers or personnel on foot were engaged with short bursts of semiautomatic fire. Selected targets were killed or wounded. Prevented position from being discovered and evacuated the area without being detected. Results of the operation were reported to OPFOR headquarters.

TASK: Conduct Raid (34-OPFOR-1009)

CONDITION: OPFOR element has occupied an objective rally point and has orders to conduct a raid on a rear area base.

STANDARD: Enemy forces were surprised. Assaulted enemy support base and accomplished assigned tasks. Specified equipment and supplies were destroyed. Decisive engagement was avoided. All personnel were withdrawn from the area within the prescribed time. The collected intelligence data satisfied the Priority Intelligence Requirements.

TASK: Conduct Troop-Leading Procedures (17-3-0065.34-0001)

ITERATION: 1 2 3 4 5 M (Circle)

COMMANDER/LEADER ASSESSMENT: T P U (Circle)

CONDITIONS: The platoon has received an OPORD/FRAGO/WARNO from the commander. It has a map with overlays, graphic control measures and applicable standing operating procedures. The order specifies the time of movement and describes the enemy situation. The platoon has conducted linkup with any attachments. Time is available to conduct troop-leading procedures. Some iterations of this task should be performed in MOPP4.

TASK STANDARDS: The platoon was prepared to move by the time specified in the order with operational weapons, equipment, and basic load of supplies as specified by the order/platoon leader. All personnel could explain the higher unit mission, the higher commander's intent, the platoon mission, and their specific tasks and duties to support the mission. All attachments were received, briefed, and inspected.

TASK STEPS AND PERFORMANCE MEASURES	GO	NO-GO
NOTE: The format used in this training and evaluation outline (T&EO) to outline task steps and performance measures parallels the eight steps of troop-leading procedures. Steps are generally conducted concurrently rather than sequentially. In addition, troop-leading procedures must be adapted to the factors of mission, enemy, troops, terrain, time available, and civilian considerations (METT-TC) that affect the platoon's area of operations, especially the time available for planning and preparation. The platoon leader may have to abbreviate, combine, or even eliminate steps as the situation dictates.		
Although the platoon leader holds ultimate responsibility for troop-leading procedures, the platoon sergeant (PSG) assists with and/or conducts many activities within the process.		
 * 1. Platoon leader/PSG receives and analyzes the mission. a. Receives the mission from the commander. (1) Obtains clarification of all aspects of mission from the commander (commander's intent/implied tasks). (2) Coordinates with higher headquarters, adjacent units, and combat support elements (including sensor support). (3) Disseminates all pertinent information contained in the WARNO, and/or disseminates initial WARNO as quickly as possible. b. Analyzes the mission. (1) Conducts initial METT-TC analysis, focusing on mission and time requirements. NOTE: Refer to performance measure 3b for details of METT-TC analysis. (2) Develops reverse planning schedule to ensure all tasks can be accomplished. NOTE: Platoon leader/PSG use approximately 1/3 of available time for planning, to include issuing the OPORD. They allocate the remaining 2/3 time to vehicle 		
commanders to plan and prepare for the upcoming mission. * 2. Platoon leader/PSG/section leaders issue the WARNO(s), including, at a minimum, the following information:		

TASK STEPS AND PERFORMANCE MEASURES	GO	NO-GO
NOTE: The platoon leader or PSG issues the initial WARNO as soon as possible after receiving the mission so vehicle commanders/section leaders can start their planning and preparation. He issues subsequent WARNOs as more information becomes available or as the situation changes. a. Task organization of the platoon; b. Situation; c. Operational graphics; d. Time and nature of the operation; e. Intelligence/human intelligence objectives; f. The earliest time of movement; g. The time and place the OPORD will be issued; h. Delegation/assignment of preparatory tasks to the platoon leader, PSG, vehicle commanders, and section leaders. These include, but are not limited to, the following; (1) Graphics production. (2) Development of terrain model. (3) Coordination requirements. (4) Combat service support requirements. (5) Precombat checks and inspections. (6) Rehearsals.		
* 3. Platoon leader makes a tentative plan. NOTE: The scope of the platoon leader's activities in this troop-leading step is directly affected by the amount of detail and instruction in the commander's OPORD. The OPORD normally will specify the platoon plan and maneuver requirements. The platoon leader is then responsible for analyzing the commander's plan and scheme of maneuver and adapting them to the platoon level. However, the platoon leader must be prepared to develop his plan with a minimum of information and direction from the commander. This involves a detailed METT-TC analysis (as outlined in performance measure 3b of this T&EO) and development of platoon tasks and courses of action		
 (COA). a. If the commander's OPORD specifies the platoon plan, reviews and analyzes platoon tasks as developed in the commander's scheme of maneuver. (1) Reviews the platoon's role in the scheme of maneuver in relation to the factors of METT-TC. (2) Identifies critical METT-TC considerations that affect the platoon plan. NOTE: These considerations may have been addressed in the OPORD. (3) Based on METT-TC considerations, identifies deficiencies and/or issues in the plan and reports them to the commander. (4) Adjusts reverse planning schedule as required. 		
OR		
 b. If the commander's OPORD does not provide a detailed platoon plan/scheme of maneuver and time is available, conducts a detailed METT-TC analysis. (1) Platoon leader performs mission analysis and identifies the following: (a) Mission and intent of the commander two levels up; (b) Specified tasks; (c) Implied tasks. (2) Platoon leader performs enemy analysis and identifies the following: (a) Current and/or probable enemy locations; (b) Enemy's composition and capabilities; 		

TASK STEPS AND PERFORMANCE MEASURES	GO	NO-GO
(c) Enemy's most probable COA.		
(3) Platoon leader performs terrain and weather analysis and identifies the		
following:		
(a) Location of all existing and reinforcing obstacles and determines how they will affect maneuver and how the platoon can use them		
to its advantage;		
(b) Most likely locations for enemy-emplaced obstacles and		
determines how the platoon can maneuver around or breach		
them;		
(c) Most advantageous avenues of approach for both the enemy and		
the platoon;		
 (d) Key terrain and determines how it can be used by the platoon to support the mission; 		
(e) Positions from which enemy can observe and engage platoon;		
(f) Positions from which the platoon can effectively observe and		
engage the enemy;		
(g) Routes and natural firing positions within area of operations that		
offer effective cover and concealment;		
 (h) Effects of current and expected weather on smoke or nuclear, biological, and chemical operations. 		
(i) Effects of recent weather conditions on the area of operations;		
(j) Effects of weather and light conditions on future operations,		
including effects on personnel, equipment, and vehicles.		
(4) Platoon leader performs personnel and equipment analysis and		
identifies the following:		
(a) Platoon's supply status (ammunition, fuel, and other necessary		
items);		
(b) Present condition of vehicles, equipment, and personnel;		
(c) Present state of training and morale of the platoon;(d) Amount of sleep personnel have had or will be able to get prior to		
the mission;		
(e) Attachments that the platoon has and/or needs to accomplish the		
mission.		
(5) Platoon leader performs time analysis and identifies the following:		
(a) Movement times and other milestones specified in the		
WARNO/OPORD/FRAGO, including likely times the enemy may conduct operations;		
(b) Effects of weather on movement times;		
(c) Effects of nuclear, biological, and chemical operations on		
movement times;		
(d) Priorities of work the platoon can accomplish in the time available		
prior to start of the mission; (e) A revised time line that will enable the platoon to accomplish all		
necessary tasks.		
NOTE: The platoon leader uses backward planning to refine the tentative time line.		
c. Incorporates products developed in the intelligence preparation of the		
battlefield process into the METT-TC analysis.		
d. Using results of the METT-TC analysis and intelligence preparation of the		
battlefield process, develops one or more platoon COAs that address all		
specified, implied, and essential tasks.		
NOTE: COAs are developed and presented using the OPORD format. e. Identifies reconnaissance requirements.		
E. Iuditulies reconnaissance requirements.	1 !	l l

TASK STEPS AND PERFORMANCE MEASURES	GO	NO-GO
f. Identifies additional coordination requirements. g. Evaluates advantages and disadvantages of each COA and makes tentative selection of most favorable COA. NOTE: Final selection of the COA to be used in the operation is made when the platoon leader completes his plan. Refer to task step 6 of this T&EO. h. Adjusts reverse planning schedule as required to incorporate the selected COA. * 4. Platoon leader/PSG initiates movement (in accordance with the		
 WARNO/OPORD/FRAGO and/or unit SOP). a. Directs platoon to assume the appropriate readiness condition level. b. Dispatches quartering party, as necessary. c. Directs platoon to begin priorities of work. d. Designates a leader to conduct a time-distance check of the route to the start point. e. Positions the platoon in an advantageous location to prepare for the upcoming mission. 		
 5. Platoon conducts reconnaissance. a. Conducts ground, air, or map reconnaissance in accordance with METT-TC. NOTE: At a minimum, platoon leader and other leaders conduct a map reconnaissance focusing on terrain analysis. b. Confirms the initial march route to the line of departure, start point, or initial positions; if possible, checks some of the area beyond the line of departure. c. Platoon leader/PSG adjusts the tentative plan based on results of the reconnaissance. 		
 * 6. Platoon leader completes the plan. a. Selects best available COA based on METT-TC analysis and reconnaissance. b. Completes details of how the platoon will accomplish each task. c. Develops platoon graphics to further define his area of responsibility and to aid in command and control of the platoon, as necessary. d. Integrates the fire support plan into platoon operations to support the scheme of maneuver. e. Develops a communications plan. f. Integrates combat support and combat service support elements into the plan. g. Based on information from the commander and subsequent reconnaissance, continues to update the plan and ensures the plan complies with the commander's OPORD/FRAGO. 		
 * 7. Platoon leader and PSG issue the order. NOTE: Units may wish to develop an OPORD checklist to allow a detailed evaluation of this leader task step. Refer to FM 17-15 or SOP for items that can be included in such a checklist. a. Use the five-paragraph OPORD format. b. Depending on METT-TC factors, use one of the following methods to enhance understanding of the order: (1) Issue order from a vantage point overlooking the actual terrain to be used for the mission; (2) Issue order using a terrain model that depicts the area of operations; (3) Issue order using sketches/drawings to help illustrate the plan; (4) Issue order using a map and overlay. 		

TASK STEPS AND PERFORMANCE MEASURES	GO	NO-GO
 c. Ensure vehicle commanders/section leaders have posted all overlays on their maps and that overlays match the platoon leader's overlay. d. Ensure vehicle commanders/section leaders understand the intent of the commander two levels up. e. Ensure vehicle commanders/section leaders understand the enemy and friendly situations as well as all tasks for which they are responsible. f. Use confirmation briefings to ensure vehicle commanders understand the order. 		
 * 8. Platoon leader/PSG/vehicle commanders supervise and refine platoon preparations. NOTE: The activities covered in this task step begin immediately upon receipt of the OPORD and continue concurrently with the other troop-leading steps. 		
a. Vehicle commanders brief crews on the platoon mission based on platoon leader's OPORD. b. Platoon leader conducts back briefs and rehearsals. (1) Conducts crew back briefs to ensure all crewmen have been briefed by their vehicle commander and each crew's plan complies with the platoon leader's concept of the operation. (2) Conducts a platoon rehearsal (full-force or reduced-force, depending on available time and resources) based on the following criteria: (a) Rehearsals can be conducted on the actual terrain to be used in the operation or by means of a terrain model, sand table, rock drill, or map; (b) Rehearsals include any attachments and integrate combat support/combat service support elements; (c) At a minimum, rehearsals cover key events such as actions on expected contact and actions at the objective. c. PSG directs and supervises resupply operations. d. Vehicle commanders supervise each crew's precombat checks. Checks include, but are not limited to, the following: (1) Before-operations preventive maintenance checks and services are conducted for vehicles, weapon systems, communications, and nuclear, biological, and chemical equipment; (2) Preventive maintenance checks and services deficiencies are reported to maintenance and/or repaired, if possible; (3) Prefire checks are conducted for all weapon systems; (4) Weapon systems are boresighted, if applicable; (5) Machine guns are test-fired, if possible; (6) Each vehicle is loaded IAW the unit load plan/unit SOP;		
 (6) Each vehicle is loaded IAW the unit load plan/unit SOP; (7) All required items are resupplied, including the following; (a) Rations. (b) Water. (c) Petroleum, oils, and lubricants. (d) Ammunition and pyrotechnics. (e) Batteries for all equipment. (8) If METT-TC allows, vehicles are camouflaged to match the area of operations; (9) Platoon members are in correct uniform; (10) Each soldier's knowledge of the plan is tested to ensure he knows the commander's and platoon leader's intent; (11) Status of precombat checks is reported to the PSG. e. Platoon leader/PSG/designated representatives conduct precombat inspection to ensure crews have completed all required precombat checks. 		

TASK STEPS AND PERFORMANCE MEASURES	GO	NO-GO
 (1) PSG identifies key inspection areas/items (based on METT-TC) and develops precombat inspection plan. (2) Platoon leader/PSG assign areas of responsibility for the precombat inspection. (3) PSG determines time line for precombat inspection requirements. (4) PSG/designated representatives inspect required areas/items to ensure they are present, functional, clean, and/or complete. (5) Platoon leader inspects selected areas/items to ensure they are present, functional, clean, and/or complete. (6) Platoon leader tests soldiers'/leaders' knowledge of the mission. f. Platoon leader/PSG continue to supervise and refine throughout execution of the operation. (1) Upon receipt of a FRAGO from higher headquarters, continue to execute the mission, making any adjustments as directed in the FRAGO. OR		
(2) Upon change of mission, conduct troop-leading procedures and execute new mission.		

TASK PERFORMANCE / EVALUATION SUMMARY BLOCK							
ITERATION	1	2	3	4	5	M	TOTAL
TOTAL TASK STEPS EVALUATED							
TOTAL TASK STEPS "GO"							
TRAINING STATUS "GO"/"NO-GO"							

[&]quot;*" indicates a leader task step.

Task Number	Task Title	References
01-5700.02-0001	Enforce Platoon and Company Communications Security Measures	STP 21-II-MQS
	Communications Security Measures	STP 21-I-MQS
01-7200.75-0100	Conduct Convoy Operations	STP 21-II-MQS
01-7200.73-0100	Conduct Convoy Operations	STP 21-II-MQS
01-7300.75-0500	Plan Convoy Operations	STP 21-II-MQS
01-7300.75-0500	Fian Convoy Operations	
04 0004 47 0000	Develop a Cabasina Distant Circal	STP 21-I-MQS
01-9001.17-0002	Develop a Cohesive Platoon Sized Organization	STP 21-II-MQS
	Organization	STP 21-I-MQS
01-9001.19-0001	Take Charge of a Platoon or Equivalent	STP 21-II-MQS
01 0001110 0001	Organization	511 21 II III Q
	C	STP 21-I-MQS
01-9017.02-0002	Conduct a Battle Analysis	STP 21-II-MQS
	·	STP 21-I-MQS
03-0170.01-1005	Perform Wartime Strength Accounting at Unit	STP 21-II-MQS
	Level	
		STP 21-I-MQS
03-9001.11-0002	Establish a Positive Command Climate	STP 21-II-MQS

Task Number	Task Title	References
	, wen i i i i	STP 21-I-MQS
03-9001.12-0002	Communicate Effectively	STP 21-II-MQS
	,	STP 21-I-MQS
03-9001.14-0002	Motivate Subordinates to Accomplish Unit Missions	STP 21-II-MQS
		STP 21-I-MQS
03-9001.16-0002	Develop Subordinate Leaders in a Platoon or Equivalent Sized Organization	STP 21-II-MQS
		STP 21-I-MQS
03-9003.02-0001	Manage Accident Risk in Unit Operations	STP 21-II-MQS
		STP 21-I-MQS
03-9003.03-0001	Supervise the Management of Accident Risk in Unit Operations	STP 21-II-MQS
		STP 21-I-MQS
04-3303.02-0014	Prepare Platoon or Company Combat Orders	STP 21-II-MQS
		STP 21-I-MQS
04-3303.02-0037	Navigate While Mounted	STP 21-II-MQS
		STP 21-I-MQS
04-5030.00-2006	Supervise Unit Response to a Chemical or Biological Attack	STP 21-II-MQS
		STP 21-I-MQS
04-5030.00-2007	Supervise Unit Response to Nuclear Attack or Radiological Hazard	STP 21-II-MQS
		STP 21-I-MQS
04-5030.00-2008	Prepare and Submit Nuclear, Biological, or Chemical 1 Report	STP 21-II-MQS
		STP 21-I-MQS
04-5030.00-2013	Implement Mission-Oriented Protective Posture Based on Threat or Direction	STP 21-II-MQS
		STP 21-I-MQS
04-5030.00-2017	Prepare for Nuclear, Biological, or Chemical Attack	STP 21-II-MQS
		STP 21-I-MQS
850-001-2000(SL2)	Employ Accident Prevention Measures and Risk Mgt Process	STP 21-24-SMCT
850-001-3001(SL3)	Control Mission Safety Hazard	STP 21-24-SMCT
850-001-4001(SL4)	Integrate Risk Mgt Into Platoon	STP 21-24-SMCT
O4-3303.02-0040	Navigate with a Compass and Map	STP 21-II-MQS
		STP 21-I-MQS
S1-9011.07-0001	Describe the Brigade Fight	STP 21-II-MQS
		STP 21-I-MQS
S3-9001.18-0002	Minimize Combat Stress	STP 21-II-MQS
		STP 21-I-MQS
S3-9060.00-1000	Conduct Small Unit Combat Operations According to the Law of War	STP 21-II-MQS
	•	STP 21-I-MQS

SUPPORTING COLLECTIVE TASKS: NONE

OPFOR TASKS AND STANDARDS

TASK: Conduct Aerial Reconnaissance (34-OPFOR-1007)

CONDITION: OPFOR HQ requires intelligence on the location and identification of enemy elements. Aircraft is dispatched to take photographs and conduct a visual inspection of enemy area.

STANDARD: Located and photographed enemy positions in assigned sectors, to include: support and storage bases and command and control facilities. Visual checks were conducted when possible. The enemy was not engaged. Priority Intelligence Requests and other Information Requirements were reported to OPFOR HQ.

TASK: Conduct Air Attacks (34-OPFOR-1006)

CONDITION: OPFOR elements in the rear area have forwarded the coordinates of enemy facilities/elements. OPFOR aircraft have been dispatched to attack enemy installations or convoys.

STANDARD: Support sites, command and control facilities, and/or convoys were located. Attack runs on designated targets were conducted. Enemy equipment, supplies, and vehicles were destroyed and enemy personnel were killed.

ELEMENTS: COMPANY HEADQUARTERS

ANAL & CNTRL TM

TASK: Conduct Intelligence Functions for Deployment (BDE) (34-6-2032)

(FM 101-5) (FM 34-1) (FM 34-10) (FM 34-130) (FM 34-25) (FM 34-3)

ITERATION: 1 2 3 4 5 M (Circle)

COMMANDER/LEADER ASSESSMENT: T P U (Circle)

CONDITIONS: The brigade S2 has received a deployment operations order/plan. The commander has issued his deployment guidance to the Brigade staff. The division operations order/plan and standing operating procedures are available. The Brigade continuously receives messages from the appropriate headquarters and subordinate units. Some iterations of this task should be performed in MOPP4.

TASK STANDARDS: Intelligence preparation of the battlefield was conducted, gaps in the intelligence data base were identified, priority intelligence requirements and information requirements were recommended, and the intelligence estimate was produced to support deployment.

TASK STEPS AND PERFORMANCE MEASURES	GO	NO-GO
* 1. Analyze the area of operations.		
* 2. Coordinate with division/corps G2 to obtain required information.		
* 3. NCOIC identifies organic personnel and system shortfalls and requests support/augmentation.		
 4. Analysis and control team collects intelligence products. a. Collects imagery. b. Collects area studies (terrain and weather). c. Creates or updates intelligence database. 		
5. Provide classified documents and map services.		
6. Conduct intelligence preparation of the battlefield (Task 34-6-2003).		
7. Identify gaps in intelligence database.		
Prepare intelligence estimate and annex and develop threat models prior to deployment (Task 34-6-2004).		
 9. Recommend priority intelligence requirements and intelligence requirements to support the concept of operation (Task 34-6-2005). 		
10. Provide intelligence briefings on theater of operations.		
 11. Implement security measures as required. a. Perform personnel security functions (Task 34-5-C502). b. Implement information security procedures (Task 34-5-C501). c. Implement physical security procedures. d. Implement commander's operations security Program. e. Implement electronic security procedures (Task 34-5-C503). f. Implement signal security/communications security procedures (Task 34-5-C504). 		

TASK PERFORMANCE / EVALUATION SUMMARY BLOCK							
ITERATION	1	2	3	4	5	M	TOTAL
TOTAL TASK STEPS EVALUATED							
TOTAL TASK STEPS "GO"							
TRAINING STATUS "GO"/"NO-GO"							

[&]quot;*" indicates a leader task step.

Task Number	Task Title	References
01-9001.19-0002	Take Charge of a Company, Staff Section, or Equivalent Sized Organization	STP 21-II-MQS
		STP 21-I-MQS
01-9007.01-0130	Write to Persuade a Decision Maker to Choose a Course of Action	STP 21-II-MQS
		STP 21-I-MQS
01-9007.01-0250	Brief to Inform, Persuade, or Direct	STP 21-II-MQS
		STP 21-I-MQS
01-9017.02-0002	Conduct a Battle Analysis	STP 21-II-MQS
		STP 21-I-MQS
03-9001.10-0004	Apply the Ethical Decision-Making Process as a Commander or Staff Officer	STP 21-II-MQS
		STP 21-I-MQS
03-9001.12-0003	Communicate Effectively as a Commander or Staff Officer	STP 21-II-MQS
		STP 21-I-MQS
03-9001.13-0001	Solve Problems Using the Military Problem Solving Process	STP 21-II-MQS
	G	STP 21-I-MQS
03-9003.02-0001	Manage Accident Risk in Unit Operations	STP 21-II-MQS
	- ·	STP 21-I-MQS

SUPPORTING COLLECTIVE TASKS: NONE

OPFOR TASKS AND STANDARDS

TASK: Conduct Aerial Reconnaissance (34-OPFOR-1007)

CONDITION: OPFOR HQ requires intelligence on the location and identification of enemy elements. Aircraft is dispatched to take photographs and conduct a visual inspection of enemy area.

STANDARD: Located and photographed enemy positions in assigned sectors, to include: support and storage bases and command and control facilities. Visual checks were conducted when possible. The enemy was not engaged. Priority Intelligence Requests and other Information Requirements were reported to OPFOR HQ.

TASK: Disrupt Enemy Movement and Operations Using Tactical Nuclear Weapons (34-OPFOR-1002)

CONDITION: Orders have been received to use tactical nuclear weapons in the enemy's rear. Key locations have been identified.

STANDARD: Tactical nuclear missiles were delivered on target. Movement of equipment and supplies was disrupted or delayed to forward areas. Enemy equipment and supplies were destroyed. A high rate of nuclear casualties was inflicted among enemy troops.

ELEMENTS: COMPANY HEADQUARTERS

COMPANY

TASK: Conduct a Convoy (55-2-C324.34-0001) (FM 55-30) (FM 9-16)

ITERATION: 1 2 3 4 5 M (Circle)

COMMANDER/LEADER ASSESSMENT: T P U (Circle)

CONDITIONS: An operation order requires the element to move and conduct operations at a new location. The operations order provides the new location. Threat mounted forces up to company size have been operating in the area through which the route passes. The company standing operating procedures with movement readiness levels and the current load plans are available. The convoy is performed during daylight and darkness, including blackout conditions. Radio and visual signals will be used for convoy control. Column may conduct halts. Some iterations of this task should be performed in MOPP4.

TASK STANDARDS: The company conducted the convoy and arrived at its new location by the time specified in the operations order. Time required to conduct the convoy increases when conducting task in MOPP-4.

TASK STEPS AND PERFORMANCE MEASURES	GO	NO-GO
 * 1. Company commander conducts a map reconnaissance using all available positional/navigational and terrain analysis capabilities to include space based assets. a. Identifies start point. b. Identifies locations of friendly units. c. Identifies potential ambush sites. d. Identifies check points. e. Identifies sites for scheduled halts. f. Identifies release point. 		
 Reconnaissance party conducts a route reconnaissance using all available positional/navigational and mapping capabilities available. a. Wears designated MOPP gear. b. Activates automatic chemical alarm. c. Monitors radiation monitoring devices. d. Verifies map information. e. Lists capacities of bridges and underpasses. f. Lists locations of culverts, ferries, forging areas, steep grades, and possible ambush sites. g. Prepares map overlay. h. Computes travel time. i. Prepares strip map. 		
* 3. Convoy commander coordinates for required support with higher headquarters. a. Coordinates for military police. b. Coordinates for medical support. c. Coordinates for fire support. d. Coordinates for engineer support. e. Coordinates for maintenance contact team support. f. Coordinates for additional requirements.		
4. Prepare vehicles and equipment.		

TASK STEPS AND PERFORMANCE MEASURES	GO	NO-GO
 a. Perform preventive maintenance checks and services. b. Correct minor deficiencies. c. Report major deficiencies. d. Harden vehicles using sandbags and/or other authorized materials. e. Cover unit identification markings on vehicles and personnel. f. Cover or remove reflective surfaces. g. Place antennas at lowest height. h. Turn radio volumes and squelches to lowest setting consistent with operational requirements. 		
 * 5. Convoy commander organizes convoy. a. Assigns cargo vehicle positions. b. Assigns control vehicles without setting a pattern. c. Assigns recovery vehicle(s) position. d. Assigns hardened vehicle(s) near the head of the convoy. e. Assigns passenger locations. f. Assigns air guards. g. Organizes trail party element. h. Provides vehicle position listings to trail party leader. 		
* 6. Convoy commander briefs convoy personnel. a. Briefs strip maps to each vehicle driver. b. Briefs convoy chain of command. c. Briefs convoy route. d. Prescribes the rate of march and catch up speed. e. Briefs convoy intervals. f. Identifies scheduled halts. g. Briefs accident and breakdown procedures. h. Briefs immediate action security measures. i. Briefs blackout condition procedures. j. Identifies location of medical support. k. Identifies location of maintenance support. l. Briefs communication procedures. m. Provides location and identification of destination.		
 7. Cross start point. a. Cross at specified time. b. Verify the vehicles which have crossed the start point. c. Forward start point crossing report to the convoy commander when the entire unit has passed the start point. 		
* 8. Convoy commander provides convoy information to higher headquarters. a. Reports start point crossing time. b. Reports checkpoint(s) clearance when crossed. c. Reports data that conflicts with maps. d. Employs correct signal operating instructions codes in all transmissions. e. Reports release point crossing time.		
 9. Maintain march discipline. a. Maintain designated march speed. b. Maintain proper vehicle interval. c. Cross checkpoints as scheduled. d. React correctly to convoy commander's signals. e. Maintain security throughout movement and during halts. 		
10. Conduct scheduled halt(s).		l

TASK STEPS AND PERFORMANCE MEASURES	GO	NO-GO
 a. Stop column at prescribed time. b. Maintain prescribed vehicular interval. c. Move vehicles off road. d. Establish local security. e. Perform preventive maintenance checks and services. f. Inspect vehicle loads. g. Depart at specified times. 		
 11. Conduct unscheduled halt(s). a. Alert march column. b. Report stoppage to higher headquarters. c. Maintain prescribed vehicular interval. d. Establish local security. e. Report resumption of march to higher headquarters. 		
 12. Move under blackout conditions. a. Provide visual adjustment period. b. Prepare vehicles for blackout conditions. c. Maintain prescribed vehicle distances. d. Wear night vision goggles (specified personnel). e. Wear regular eye protection goggles. f. Employ ground guides during poor visibility periods. 		
 13. Trail party recovers disabled vehicles. a. Inspects disabled vehicle. b. Repairs disabled vehicle when possible. c. Tows vehicles. d. Reports vehicle status to convoy commander. 		
 14. Move through urban areas. a. Identify weight, height, and width restrictions. b. Employ close column formation. c. Obey traffic control directions. d. Employ direction guides at critical intersections. 		
15. Cross release point.a. Cross at specified time.b. Verify the vehicles which crossed the release point.c. Forward crossing report to higher headquarters.		

TASK PERFORMANCE / EVALUATION SUMMARY BLOCK							
ITERATION	1	2	3	4	5	М	TOTAL
TOTAL TASK STEPS EVALUATED							
TOTAL TASK STEPS "GO"							
TRAINING STATUS "GO"/"NO-GO"							

[&]quot;*" indicates a leader task step.

Task Number	Task Title	References
01-7200.75-0100	Conduct Convoy Operations	STP 21-II-MQS
		STP 21-I-MQS
01-7300.75-0500	Plan Convoy Operations	STP 21-II-MQS

Task Number	Task Title	References
01-9001.19-0002	Take Charge of a Company, Staff Section, or Equivalent Sized Organization	STP 21-I-MQS STP 21-II-MQS
	Equivalent 01200 Organization	STP 21-I-MQS
031-503-3008(SL2)	IMPLEMENT MISSION-ORIENTED PROTECTIVE POSTURE	STP 21-24-SMCT
03-4651.90-0001	Supervise Training and Licensing of Unit Equipment Operators	STP 21-II-MQS
		STP 21-I-MQS
03-4966.90-0010	Supervise Preventive Maintenance Checks and Services	STP 21-II-MQS
		STP 21-I-MQS
03-4995.90-0010	Direct Vehicle and Equipment Recovery Operations	STP 21-II-MQS
		STP 21-I-MQS
03-9003.02-0001	Manage Accident Risk in Unit Operations	STP 21-II-MQS
		STP 21-I-MQS
03-9003.03-0001	Supervise the Management of Accident Risk in Unit Operations	STP 21-II-MQS
		STP 21-I-MQS
04-5030.00-2013	Implement Mission-Oriented Protective	STP 21-II-MQS
	Posture Based on Threat or Direction	STP 21-I-MQS
071-326-5502(SL2)	Issue a Fragmentary Order	STP 21-1-MQS STP 21-24-SMCT
071-326-5503(SL2)	Issue a Warning Order	STP 21-24-SMCT
071-326-5505(SL2)	Issue an Oral Operation Order	STP 21-24-SMCT
071-326-5805(SL3)	Conduct a Route Reconnaissance Mission	STP 21-24-SMCT
071-329-1030(SL1)	Navigate from One Point on the Ground to Another Point While Mounted	STP 21-1-SMCT
071-710-0006(SL1)	Plan Use of Night Vision Devices	STP 21-1-SMCT
091-CLT-4029(SL2)	Supervise Preventive Maintenance Checks and Services (PMCS)	STP 21-24-SMCT
113-637-2001(SL1)	Communicate via a Tactical Radio	STP 21-1-SMCT
151-357-0001(SL4)	Supervise CSS Functions During Platoon Operations	STP 21-24-SMCT
441-091-3000(SL3)	Supervise the Implementation of Air Defense Measures	STP 21-24-SMCT
551-721-4326(SL4)	PERFORM DUTIES AS CONVOY COMMANDER	STP 21-24-SMCT
551-88M-0001(SL3)	Lead a Convoy Serial/March Unit	STP 21-24-SMCT
551-88M-0005(SL1)	Operate a Vehicle in a Convoy	STP 21-1-SMCT
850-001-2000(SL2)	Employ Accident Prevention Measures and Risk Mgt Process	STP 21-24-SMCT
850-001-3001(SL3)	Control Mission Safety Hazard	STP 21-24-SMCT
850-001-4001(SL4)	Integrate Risk Mgt Into Platoon	STP 21-24-SMCT
O4-3303.02-0040	Navigate with a Compass and Map	STP 21-II-MQS
		STP 21-I-MQS

SUPPORTING COLLECTIVE TASKS: NONE

OPFOR TASKS AND STANDARDS

TASK: Conduct Hasty Ambush (34-OPFOR-1003)

CONDITION: OPFOR element is moving in a concealed area when an enemy element is reported moving along an adjacent route.

STANDARD: The ambush site was prepared before the arrival of enemy element. The enemy force was surprised and casualties were inflicted within the designated kill zone. Delayed enemy march element from reaching its specified destination. Withdrew, on order, within two minutes of ambush initiation. Reported results of mission to headquarters.

TASK: Conduct Deliberate Ambush (34-OPFOR-1004)

CONDITION: OPFOR element is operating along an enemy major supply route. Intelligence has reported an enemy convoy approaching the element. Headquarters has ordered complete destruction of the march element. The march element is approximately fifteen minutes from the ambush point. OPFOR element possesses automatic weapons, anti-armor weapons, and command detonated mines.

STANDARD: Prepared ambush site before arrival of enemy convoy. Surprised enemy forces. Forced enemy march element to halt in kill zone. Killed, wounded, or captured enemy personnel and destroyed all vehicles and equipment. Consolidated and withdrew from the area on order. Results of the mission were reported to headquarters.

TASK: Conduct Sniper Operations (34-OPFOR-1005)

CONDITION: OPFOR element has received a sniper mission from headquarters. Snipers are assigned missions in the enemy rear area along major supply routes and near support sites.

STANDARD: Infiltrated enemy area of operations and set up a well concealed location. Vehicle drivers or personnel on foot were engaged with short bursts of semiautomatic fire. Selected targets were killed or wounded. Prevented position from being discovered and evacuated the area without being detected. Results of the operation were reported to OPFOR headquarters.

TASK: Conduct Air Attacks (34-OPFOR-1006)

CONDITION: OPFOR elements in the rear area have forwarded the coordinates of enemy facilities/elements. OPFOR aircraft have been dispatched to attack enemy installations or convoys.

STANDARD: Support sites, command and control facilities, and/or convoys were located. Attack runs on designated targets were conducted. Enemy equipment, supplies, and vehicles were destroyed and enemy personnel were killed.

TASK: Conduct Aerial Reconnaissance (34-OPFOR-1007)

CONDITION: OPFOR HQ requires intelligence on the location and identification of enemy elements. Aircraft is dispatched to take photographs and conduct a visual inspection of enemy area.

STANDARD: Located and photographed enemy positions in assigned sectors, to include: support and storage bases and command and control facilities. Visual checks were conducted when possible. The enemy was not engaged. Priority Intelligence Requests and other Information Requirements were reported to OPFOR HQ.

TASK: Conduct Electronic Warfare (34-OPFOR-1012)

CONDITION: OPFOR employs collection and direction finding assets (ground and air), to monitor and locate enemy forces.

STANDARD: The positions of enemy command, intelligence, and logistics units were located. The locations of the positions were forwarded to OPFOR headquarters. Jamming signals were used against enemy radio receivers. Enemy radio nets were monitored and all information of intelligence value was reported to OPFOR HQ.

TASK: Disrupt Enemy Movement and Operations Using Tactical Nuclear Weapons (34-OPFOR-1002)

CONDITION: Orders have been received to use tactical nuclear weapons in the enemy's rear. Key locations have been identified.

STANDARD: Tactical nuclear missiles were delivered on target. Movement of equipment and supplies was disrupted or delayed to forward areas. Enemy equipment and supplies were destroyed. A high rate of nuclear casualties was inflicted among enemy troops.

TASK: Attack (34-OPFOR-1010)

CONDITION: Enemy rear area support base has been located. PIR's and other intelligence requirements have been obtained by OPFOR patrols. Element has automatic and anti-armor weapons, and light mortars. Element is approximately the size of two platoons.

STANDARD: An attack plan was developed. An attack was initiated using a scheme of maneuver that exploited enemy flanks, gaps, and weaknesses. Covered and concealed routes were used to approach enemy areas. Employed indirect fire to support attack. Penetrated enemy defenses. Destroyed equipment and supplies, inflicted casualties, isolated the support base, and blocked reinforcements. The enemy unit was forced to displace.

TASK: Conduct Raid (34-OPFOR-1009)

CONDITION: OPFOR element has occupied an objective rally point and has orders to conduct a raid on a rear area base.

STANDARD: Enemy forces were surprised. Assaulted enemy support base and accomplished assigned tasks. Specified equipment and supplies were destroyed. Decisive engagement was avoided. All personnel were withdrawn from the area within the prescribed time. The collected intelligence data satisfied the Priority Intelligence Requirements.

TASK: Maintain Contact (34-OPFOR-1011)

CONDITION: OPFOR element is tactically engaged with enemy base defense forces. Enemy forces are withdrawing under pressure.

STANDARD: The enemy forces were engaged decisively. As the enemy withdrew, the unit or force advanced maintaining contact.

TASK: Disrupt Enemy Movement and Operations Using Persistent and Non-Persistent Chemical Weapons (34-OPFOR-1001)

CONDITION: Conventional artillery weapons or aircraft are available to deliver chemical weapons. Routes and key bases in the rear area have been selected.

STANDARD: Chemical agents were delivered into targeted areas. The movement of enemy supplies and equipment to forward areas was delayed by disrupting command and control systems. Enemy movement was successfully channeled into predesignated ambush areas. Enemy supplies and equipment were contaminated. A high rate of casualties were inflicted on enemy forces.

ELEMENTS: COMPANY

COMPANY HEADQUARTERS

TASK: Maintain Operations Security (71-3-C232.34-0001)

(AR 530-1) (AR 380-5) (FM 19-30) (FM 20-3) (FM 24-18) (FM 34-60)

(FM 34-62) (TM 11-5810-256-OP-2) (TM 11-5810-256-OP-5)

ITERATION: 1 2 3 4 5 M (Circle)

COMMANDER/LEADER ASSESSMENT: T P U (Circle)

CONDITIONS: The element is operating where it can be detected by the enemy. The enemy can employ electronic warfare (EW) measures while also utilizing air and ground reconnaissance. The enemy can use the local populace and enemy intelligence agencies. Some iterations of this task should be performed in MOPP4.

TASK STANDARDS: The element prevented the enemy from learning its strength, dispositions, and intentions. The element prevented the enemy from learning any essential elements of friendly information (EEFI). The element prevented the enemy from surprising its main body.

TASK STEPS AND PERFORMANCE MEASURES	GO	NO-GO
 * 1. Implement operations security (OPSEC) protective measures. a. Ensure OPSEC measures are properly implemented. b. Ensure OPSEC is integrated in all operations and activities. c. Maintain awareness of all activities that are OPSEC sensitive. 		
 * 2. Check or perform information security measures. a. Control information on a need-to-know basis. b. Prohibit fraternization with civilians (as applicable). c. Conduct alert, deployment preparation, and loading to minimize detection. d. Ensure maps contain only minimum essential information. e. Inspect and give briefings to ensure personnel do not carry details of military activities in personal materials such as letters, diaries, notes, drawings, sketches, or photographs. f. Sanitize all planning areas and positions before departure. 		
 3. Perform camouflage discipline. a. Use natural concealment and natural camouflage materials, whenever possible, to prevent ground and air observation. b. Move on covered and concealed routes. c. Cover all reflective surfaces and unit markings with non-reflective material such as cloth, mud, or camouflage stick. d. Cover or remove all vehicle markings. 		
 4. Camouflage individual positions and equipment to prevent detection from 35 meters or greater and camouflage vehicles and crew served weapons to prevent detection from 100 meters or greater. a. Ensure foliage is not stripped near positions. b. Camouflage earth berms. c. Ensure that camouflage nets (if used) are hung properly. d. Avoid crossing near footpaths, trails, and roads, where possible. e. Erase tracks leading into the positions. f. Make sure vehicles parked in shadows are moved as shadows shift. g. Replace and replenish camouflage as needed. 		

TASK STEPS AND PERFORMANCE MEASURES	GO	NO-GO
h. Avoid movement in the area to prevent ground and air detection.		
 5. Net control station enforces communications procedures. a. Enforce signal operating instructions (SOI) procedures (challenge, authentication and decode, call signs, and frequencies). b. Enforce approved radio procedures. c. Enforce communications security procedures (short transmissions, lowest power settings possible, directional antennas, avoid transmission patterns, maintain radio silence, as directed). 		
 6. Employ communications security. a. Use SOI procedures (challenge, authentication and decode, call signs, and frequencies). b. Use approved radio procedures. c. Use communications security procedures (short transmissions, lowest power setting possible, directional antennas, avoid transmission patterns, maintain radio silence, as directed). d. Employ electronic counter-counter measures (ECCM) procedures for operations during jamming. e. Uses messenger and wire to the maximum extent. f. Uses visual signals IAW the unit's tactical standing operating procedures. 		
 7. Employ physical security measures. a. Establish observation posts. b. Use counter-reconnaissance patrols. c. Employ stand-to procedures. d. Emplace mines and obstacles. e. Tie in with adjacent units (coordination and fire). f. Use challenge and password. g. Limit access into the element area. h. Safeguard weapons, ammunition, sensitive items, and classified documents. i. Employ air guards. j. Use noise and light discipline. k. Use proper litter discipline. 		

TASK PERFORMANCE / EVALUATION SUMMARY BLOCK							
ITERATION	1	2	3	4	5	M	TOTAL
TOTAL TASK STEPS EVALUATED							
TOTAL TASK STEPS "GO"							
TRAINING STATUS "GO"/"NO-GO"							

[&]quot;*" indicates a leader task step.

Task Number	Task Title	References
052-191-1361(SL1)	CAMOUFLAGE YOURSELF AND YOUR	STP 21-1-SMCT
	INDIVIDUAL EQUIPMENT	
052-191-1362(SL1)	CAMOUFLAGE EQUIPMENT	STP 21-1-SMCT
052-195-3066(SL3)	DIRECT CONSTRUCTION OF	STP 21-24-SMCT
, ,	NONEXPLOSIVE OBSTACLES	
071-331-0815(SL1)	Practice Noise, Light, and Litter Discipline	STP 21-1-SMCT

Task Number	Task Title	References
113-637-2001(SL1)	Communicate via a Tactical Radio	STP 21-1-SMCT
301-371-1050(SL1)	IMPLEMENT OPERATIONS SECURITY	STP 21-1-SMCT
	(OPSEC) MEASURES	
551-721-4326(SL4)	PERFORM DUTIES AS CONVOY	STP 21-24-SMCT
	COMMANDER	
551-88M-0001(SL3)	Lead a Convoy Serial/March Unit	STP 21-24-SMCT

SUPPORTING COLLECTIVE TASKS: NONE

OPFOR TASKS AND STANDARDS

TASK: Conduct Sniper Operations (34-OPFOR-1005)

CONDITION: OPFOR element has received a sniper mission from headquarters. Snipers are assigned missions in the enemy rear area along major supply routes and near support sites.

STANDARD: Infiltrated enemy area of operations and set up a well concealed location. Vehicle drivers or personnel on foot were engaged with short bursts of semiautomatic fire. Selected targets were killed or wounded. Prevented position from being discovered and evacuated the area without being detected. Results of the operation were reported to OPFOR headquarters.

TASK: Conduct Aerial Reconnaissance (34-OPFOR-1007)

CONDITION: OPFOR HQ requires intelligence on the location and identification of enemy elements. Aircraft is dispatched to take photographs and conduct a visual inspection of enemy area.

STANDARD: Located and photographed enemy positions in assigned sectors, to include: support and storage bases and command and control facilities. Visual checks were conducted when possible. The enemy was not engaged. Priority Intelligence Requests and other Information Requirements were reported to OPFOR HQ.

TASK: Gather Intelligence (34-OPFOR-1008)

CONDITION: OPFOR elements, operating in the rear area, are planning attacks on enemy bases. Information is needed before plans are finalized.

STANDARD: All Priority Intelligence Requests and other intelligence requirements were identified. Passed through any outpost, defensive wire, or warning device undetected. Moved to an observation point that offered cover and concealment and was close enough to gather required information. Gathered data which answered intelligence requirements. Withdrew from area undetected. All information of value was reported to OPFOR headquarters.

TASK: Conduct Raid (34-OPFOR-1009)

CONDITION: OPFOR element has occupied an objective rally point and has orders to conduct a raid on a rear area base.

STANDARD: Enemy forces were surprised. Assaulted enemy support base and accomplished assigned tasks. Specified equipment and supplies were destroyed. Decisive engagement was avoided. All personnel were withdrawn from the area within the prescribed time. The collected intelligence data satisfied the Priority Intelligence Requirements.

TASK: Conduct Electronic Warfare (34-OPFOR-1012)

CONDITION: OPFOR employs collection and direction finding assets (ground and air), to monitor and locate enemy forces.

STANDARD: The positions of enemy command, intelligence, and logistics units were located. The locations of the positions were forwarded to OPFOR headquarters. Jamming signals were used against enemy radio receivers. Enemy radio nets were monitored and all information of intelligence value was reported to OPFOR HQ.

TASK: Conduct Terrorist and Saboteur Attacks (34-OPFOR-1013)

CONDITION: OPFOR dispatches small team(s) into enemy rear area to disrupt support operations.

STANDARD: Rear support bases and command and control facilities were located. Rear area support operations were delayed and disrupted. Rear area bases were infiltrated to conduct sabotage and terrorist activities. Supplies and equipment were destroyed and casualties were inflicted.

TASK: Conduct Air Attacks (34-OPFOR-1006)

CONDITION: OPFOR elements in the rear area have forwarded the coordinates of enemy facilities/elements. OPFOR aircraft have been dispatched to attack enemy installations or convoys.

STANDARD: Support sites, command and control facilities, and/or convoys were located. Attack runs on designated targets were conducted. Enemy equipment, supplies, and vehicles were destroyed and enemy personnel were killed.

TASK: Disrupt Enemy Movement and Operations Using Persistent and Non-Persistent Chemical Weapons (34-OPFOR-1001)

CONDITION: Conventional artillery weapons or aircraft are available to deliver chemical weapons. Routes and key bases in the rear area have been selected.

STANDARD: Chemical agents were delivered into targeted areas. The movement of enemy supplies and equipment to forward areas was delayed by disrupting command and control systems. Enemy movement was successfully channeled into predesignated ambush areas. Enemy supplies and equipment were contaminated. A high rate of casualties were inflicted on enemy forces.

CHAPTER 6

External Evaluation

- 6-1. <u>General</u>. Evaluations are conducted to evaluate the unit's ability to perform its missions. This chapter is a guide for preparing evaluations. Using units may modify this evaluation, based on METT-T and other considerations, as deemed appropriate by the commander. Selected T&EOs in Chapter 5 are used for evaluation, which involves the total unit and employs a realistic OPFOR and the use of MILES. At the end of the evaluation, the commander can identify the strengths and weaknesses of his unit. These strengths and weaknesses are the basis for future training and resource allocations.
- 6-2. <u>Preparing the Evaluation</u>. The commander must standardize evaluation procedures to accurately measure the unit's capabilities.
- a. Preparing the Evaluation Instrument. The sample evaluation scenario in Table 6-1 contains the missions as well as the appropriate tasks necessary to develop the scenario and execute the evaluation. Figure 6-1 is a graphic representation of the scenario. Selective tailoring is required because it is not possible to evaluate every task. The following procedures are suggested for developing the evaluation.
- (1) Identify the missions for evaluating each echelon or element, using Figure 2-1 in Chapter 2. Record the selected missions in the Unit Proficiency Worksheet (UPW), Figure 6-2.

	Unit:					Date:
No.	Unit Mission/Task	Section/ Squad	Section/ Squad	Section/ Squad	Section/ Squad	Unit Overall Rating & Remarks
		GO NO-GO	GO NO-GO	GO NO-GO	GO NO-GO	
		GO No. GO	GO No. GO	GO	GO No. Go	
		NO-GO GO	NO-GO GO	NO-GO GO	NO-GO GO	
		NO-GO	NO-GO	NO-GO	NO-GO	
		GO	GO	GO	GO	
		NO-GO GO	NO-GO GO	NO-GO GO	NO-GO GO	
		NO-GO	NO-GO	NO-GO	NO-GO	
		GO	GO	GO	GO	
		NO-GO	NO-GO	NO-GO	NO-GO	
		GO	GO	GO	GO	
		NO-GO	NO-GO	NO-GO	NO-GO	
		GO	GO	GO	GO	
		NO-GO	NO-GO	NO-GO	NO-GO	

Figure 6-2. Unit Proficiency Worksheet

(2) List each mission on a Task Summary Sheet, Figure 6-3.

SSION:		FVAL	UATION
TASK TITLES	T&EO NUMBER	GO	NO GO
TASK TIBES	TO THE STATE OF TH	30	110 00
		1	
	<u> </u>		
	•	•	
Observ	ver/Controller's Signature:		
OTE: A separate task summary sheet will be pr	16 1 1 1 1 1 0	/C	

Figure 6-3. Example Task Summary Sheet

- (3) Select the tasks for the evaluation of every mission. List the selected tasks on the Task Summary Sheet, which is used for recording the results of the evaluation.
- (4) Compile the selected missions and tasks in the order they logically occur in the detailed scenario. Group the selected missions and tasks in parts for

continuous operations, Table 6-1, Sample Evaluation Scenario. Parts can be interrupted at logical points to assess MILES casualties and conduct in-process AARs.

- b. Forecasting and Requisitioning Resources. Adequate training ammunition, equipment, and supplies must be forecasted and requisitioned. Figure 6-4 is a list of support requirements for this evaluation. It is based on experiences with the scenario in Table 6-1. The evaluating headquarters prepares its own support requirements.
- c. Selecting and Preparing the Field Evaluation Site. Required size, type of terrain, OPFOR requirements, and administrative requirements are the basis for site selection. For this evaluation an area of 5 kilometers X 10 kilometers was selected. The OPFOR is positioned according to threat doctrine. The site must provide space for the administrative area required to support the evaluation.
- d. Planning Indirect Fire Simulation. Because it greatly influences the outcome of battles, reaction to indirect fire is an important consideration of the evaluation. Indirect fire simulation requires considerable planning to achieve realism.
- (1) The fire marker control system outlined in TC 25-6 is a recommended method of simulating indirect fire. Due to the amount of required resources, this method may be difficult to support.
- (2) The commander may use the evaluation control headquarters method or the simulation without OPFOR method to evaluate the unit's ability to react to indirect fire. If the evaluation control headquarters method is used, the OPFOR initiates a call for fire to the evaluation control headquarters, which simulates the tactical FDC. The control headquarters would then relay the delivery data to the O/Cs who would mark the impact of the round with artillery simulators and assess appropriate causalities. If an OPFOR is not used, the O/C may ignite artillery simulators and observe the unit's reactions. The FM 25 series provide assessment and computation tables that may be used to determine casualties. Indirect fire simulation must be realistic and limited to what the unit could reasonably expect under combat conditions.

6-3. Selecting the Observer/Controllers

- a. O/Cs must know the unit's missions, organization, equipment, and employment. The senior O/C should be at least equal in rank to the unit commander and have successfully performed in that specific or similar command position.
 - b. The following are minimum rank and experience requirements for O/Cs:
 - (1) Company O/C is an officer with company command experience.
- (2) Platoon or section O/Cs are lieutenants or NCOs with platoon or section experience.

- (3) Recorder is an officer or NCO at the evaluation control headquarters who receives "kill," information or results and time data from the O/Cs.
- 6-4. <u>Training the Observer/Controllers</u>. O/Cs standardize administration of the evaluation by understanding the following functional areas:
- a. Evaluation Design. Each part is designed to evaluate specific missions or tasks within the overall scenario. O/Cs must thoroughly understand the evaluation and correctly implement it.
- b. MILES. Each O/C, regardless of position, must have full knowledge of the unit's weapons and vehicles and must also thoroughly understand the MILES system being used. The unit commander is responsible for ensuring that all MILES equipment is functional before each part of the scenario.
- c. Evaluation Control System. This system ensures that the evaluation is administered in a consistent and standardized manner and that correct data is collected for the final evaluation. It includes the following elements:
 - (1) Rules of engagement.
 - (2) O/C duties and responsibilities.
 - (3) Communications systems.
 - (4) Evaluation data collection plan.

6-5. Recording External Evaluation Information

a. The evaluating headquarters develops the data recording instruments for the O/Cs. The Unit Data Sheet, Figure 6-5, documents demographic information, which may reflect on a unit's performance. The Environmental Data Sheet, Figure 6-6, documents weather information in order to compare missions under differing environmental conditions. The Personnel and Equipment Loss Report, Figure 6-7, documents information that may affect the unit's degree of success during engagements with the OPFOR.

1. UNIT DESIGNATION: DATE:								
2. UNIT LEADERS: (CIRCLE MOST CORRECT ANSWER)								
<u>POSITION</u>	<u>RANK</u>		TIME	IN UNIT (M	ONTHS)			
PLATOON LEADER	1LT/2LT	1-3						
PLATOON SERGEANT	SFC/SSG	1-3	4-6	7-12	13-18	<u>≥</u> 19		
1ST SQUAD LEADER	SSG/SGT	1-3	4-6	7-12	13-18	<u>≥</u> 19		
2ND SQUAD LEADER	SSG/SGT	1-3	4-6	7-12	13-18	<u>≥</u> 19		
3RD SQUAD LEADER SSG/SGT 1-3 4-6 7-12 13-18 \geq 19								
3. UNIT STRENGTH (EXCLUDING LEADERS):								
4. EQUIPMENT SHORTAGES (MAJOR ITEMS):								
4. EQUITMENT SHORTAGES	(MAJOR ITEMS).							
7. COLO (FINE)								
5. COMMENTS:								
OBSERVER CONTROLLER'S	SIGNATURE:							
OBSERVER CONTROLLER'S SIGNATURE:								

Figure 6-4. Example Platoon Unit Data Sheet

			RONMENTAL I	OATA SHEET		
		DESCRIPTION	:			
	EXERCISE STA					
			priate description)		
i. WEATHE	K CONDITION,	3. (Circle appro	priate description)		
Clear	Partly Cloudy	Cloudy	Hazy	Rain	Snow	Fog
Other:						
Temperature:						
2. GROUND	CONDITIONS:	(Circle appropri	riate description)			
Dry	Wet	Ice	Snow			
Other:						
3. LIGHT CO	ONDITIONS: (C	Circle appropriate	e description)			
Day	Night					
Moon Phase:		1/4	1/2	3/4	Full	
Average Rang	ge of Visibility D	Oue to Light:				
4. TERRAIN	: (Circle approp	oriate description	n)			
Flat	Rolling	Mountains	Jungle	Desert	Urban	Arctic
Other:						
Top Soil:	Sandy	Rocky	Clay	Other:		
Average Rang	ge of Visibility D	Oue to Terrain:				
5. REMARK	S:					

Figure 6-5. Example Environmental Data Sheet

	PERSONNEL AND EQUIPMENT LOSS REPORT					
Mission Title or Task Number	Date/Time of Enemy Contact	Friendly KIA/WIA	Enemy KIA/WIA	Friendly Vehicles Destroyed	Enemy Vehicles Destroyed	
				_		
				1		
				1		
COMMENTS:						

Figure 6-6. Example Personnel and Equipment Loss Report

b. The senior O/C has the overall responsibility for preparation of the external evaluation. This evaluation is based on his own findings and his subordinate O/C's input. Subordinate O/Cs use the task evaluation criteria (T&EO from Chapter 5 and Task Summary Sheet) to determine overall proficiency in their particular areas. The senior O/C compiles the external evaluation results as prescribed by the evaluating commander. Deviations from the task standard assessed by the battery O/C may be addressed in the senior O/C comments portion of the UPW.

- 6-6. <u>Selecting and Training the Opposing Forces</u>. The selection and training of the OPFOR is crucial to the success of a standardized evaluation. The OPFOR provide one of the control measures that influences the conditions under which the evaluation is administered. The unit should face an opponent who realistically resembles the threat in strength, weapons, and skill.
- a. Selection. Any qualified Skill Level 1 or 2 soldier can serve as a member of the OPFOR. Ideally, the OPFOR should be a small cohesive unit under the control of their leader or commander.
 - b. Training. The OPFOR must understand the following six major areas:
 - (1) Installation and operation of the MILES devices.
 - (2) Rules of engagement.
 - (3) Threat small unit tactics.
 - (4) Training scenarios.
 - (5) OPFOR weapons and equipment, if available.
 - (6) Safety.
 - c. Opposing Forces Strength
- (1) Offense. Using MILES, the unit should outnumber the OPFOR three to one if an attack is to be successful. If the OPFOR are stronger than this ratio, only the most exceptional unit will be successful. They must be armed with weapons capable of defeating any of the unit's assets. As a general rule, the OPFOR should be strong enough to offer the unit a realistic challenge, but one that the unit can defeat when proper tactics are employed.
- (2) Defense. The OPFOR, at a minimum, should have a three-to-one ratio of superiority, because anything less will not have sufficient weapons and ammunition to conduct a successful attack. They must be more than merely a series of targets to be destroyed. The OPFOR should be allowed to plan their own attack for each mission and not be forced into a "canned, attack that all units quickly defeat. Once the OPFOR establish their plan, they must use the same plan for all other like units for that event in order to maintain the objectivity and standardization of the evaluation.
- 6-7. <u>Conducting the Evaluation</u>. Evaluations are divided into three distinct areas. Each area requires a different degree of preparation and coordination.

a. Pre-evaluation.

- (1) The senior O/C and all other O/Cs must perform reconnaissance of the evaluation area to know the unit's boundaries, disposition of the OPFOR, and the most likely avenues of approach throughout the field evaluation site's area of operation.
- (2) The unit must prepare an OPORD and FRAGO to control the exercise. An order is prepared for each mission in the evaluation scenario. These can be prepared by using the skeleton orders contained in the STXs contained in Chapter 4.
- (3) Unit preparatory activities include installation and troubleshooting of MILES equipment, loading vehicles, conducting inspections, and performing other logistic and administrative actions, as required.
- (4) The OPFOR are placed in position and briefed while the unit is conducting its preparatory activities.
- (5) In this evaluation scenario, the unit is issued a movement order to move to an assembly area. When the assembly area has been occupied, the OPORD is issued. The O/Cs should make equipment function checks after the unit occupies the assembly area and after the unit leaders have issued their instructions.

b. Evaluation

- (1) The evaluation team controls the evaluation in two ways. First, it uses measures established in both the movement order and in Paragraphs 3 and 5 in the OPORD and FRAGO. Second, the team controls the evaluation through the team commander (simulated by the senior O/C for this evaluation) on the team net. The team does not control in the traditional sense, instead it accompanies the unit as observers. Only the senior O/C has direct verbal contact with the unit commander. All other O/Cs do not speak to, aid, advise, point out positions, or in any way influence the unit's performance, except for a possible or actual safety issue or emergency. O/Cs are neutral throughout the evaluation.
- (2) Once the senior O/C issues the OPORD and movement order, the unit commander executes the events and actions prescribed in the first part of the evaluation scenario within the estimated time. From this point on all successive parts begin with a FRAGO.
- (3) The senior O/C terminates a part when the unit has completed all the events and actions in a particular area or has suffered so many casualties or damage that the part cannot be completed. The O/C must record the reasons for the termination in the margin of the O/C's Task Summary Sheet and report his action to the evaluation control headquarters. In the sample evaluation scenario, the completion of each event or action is indicated by "conducting sustainment operations.," During this period, the senior O/C directs the unit to remain in position while "replacements,"

(personnel and equipment designated as killed or destroyed) are sent forward to reconstitute the unit. At this time, O/Cs must perform the following actions:

- (a) Inspect all MILES equipment, record "kill" codes, and reset equipment. Any damage or inoperative MILES equipment is replaced.
- (b) Resolve all casualty data to determine the time, place, number, and cause of casualties. This information is reported to the recorder in the evaluation control headquarters.
- (c) Debrief the unit to resolve questions. Afterwards, the senior O/C directs the unit to continue its mission after it receives a FRAGO or OPORD for the next part.
 - (4) These guidelines should be followed by the O/Cs:
 - (a) Report major "kills" (vehicles, groups).
- (b) Report major weapons fired. Together with reporting major kills, this is the best method for determining direct fire effectiveness. Both significant firings and hits are reported to the evaluation control headquarters.
 - (c) Enforce rules of engagement.
- (d) Observe critical tactical events of time. O/Cs must spot and record any action that might have an effect on later performance or mission outcome.
 - (e) Record travel routes and unit's location.
- (f) Inform OPFOR controllers of the unit's location, direction, and intent. This is necessary to enable OPFOR action to be controlled in accordance with the desired sequence of events.
 - (g) Enforce safety.
 - (h) Terminate mission.
- c. Post Evaluation. After the evaluation is terminated, the unit moves to an assembly area and performs the following actions:
- (1) The unit O/C debriefs subordinate O/Cs and compiles all data (evaluator packets) for the evaluation.
 - (2) The unit O/C must complete the Task Summary Sheet.

- (3) The unit O/C must turn in all completed O/C packets (with the O/C scoring system) to control headquarters for recording and analysis.
 - (4) The unit O/C must conduct an AAR of the unit's performance.
- (5) Each element O/C should conduct an AAR of his element's performance.

6-8. Conducting the After Action Review

- a. General. At the completion of each evaluation part, the AAR leader provides feedback to the unit in order to increase and reinforce learning.
- b. Feedback. Because all members of the unit participate in an AAR, each member becomes a source of feedback. This provides a richer "database,, for key points. The AAR leader draws information from each member that becomes an important part of the discussion. This information is the basis for discussing alternate courses of action.
 - c. Preparing the After Action Review. AAR preparation involves five steps:
- (1) Review training orders and objectives. Training objectives are the focus of the discussion of the exercise results. The FRAGOs and OPORDs included in the exercise design implement these objectives. The O/C should be familiar with the objectives, FRAGOs, and OPORDs so that he can note orders given by leaders of the evaluated unit and its subordinate elements that either implement these objectives or deviate from them.
- (2) Observe the exercise. This is an active process. The emphasis is on noting those actions that make the difference between the unit's success or failure. The O/C does not need to remain close to the unit leader, since more can be seen from high ground near the lead element's location or along the unit's route of march. Because unit orders identify important activities and checkpoints, the O/C must be present when the commander issues the order. The O/C should position himself where he can best observe anticipated critical events. Examples of critical events include:
 - (a) Conducting a road march.
 - (b) Crossing a radiologically contaminated area.
 - (c) Reforming unit supply operations.
 - (d) Responding to a NBC attack.
- (3) Select the site and assemble the participants. After the exercise, select a site for the AAR. If possible, hold the AAR where the majority of action

occurred, where most of the critical events took place (normally where the OPFOR was positioned), or where the terrain can be observed. Usually, the OPFOR or unit objectives are suitable for assembling the players and conducting the AAR.

- (4) Debrief the O/Cs. While the units are moving to the selected site, the O/Cs should be debriefed. The senior O/C must have a complete understanding of what happened in the exercise. The fourth step in AAR preparation is to obtain a detailed description of the exercise's events in the order in which they occurred.
- (5) Review the events. After the senior O/C has a sound understanding of what happened during the exercise, he reviews the events that are ranked in terms of their relevance to the training objectives and their contributions to the exercise outcome. He selects as many events as can be covered in detail during the time allowed for the AAR and places them in chronological order.
- d. Conducting the After Action Review. Conducting the AAR requires five steps:
- (1) Organize the participants. When the O/C and AAR leader assembles the participants, he groups them according to their organization in the exercise. Each subordinate element's O/C is the element for which he is responsible.
- (2) State the training objectives. The AAR leader makes a brief statement of the training objectives for the exercise. These are described as specifically as possible. He states any additional teaching points that he intends to cover during the AAR. These should be limited to three or four key points in order to keep the AAR focused and prevent it from becoming excessively long.
- (3) Lead the discussion. The AAR leader guides the discussion of the events in their order of occurrence. Diagrams help players visualize the exercise development. The AAR leader starts by sketching the main terrain features and, as the AAR proceeds, have the participants draw routes of advance, objectives, and locations of engagements. Each event is discussed in detail to make teaching points about the unit's performance during the event. In an effective AAR, the AAR leader should--
 - (a) Avoid giving a critique or lecture.
 - (b) Guide the discussion by asking leading questions.
 - (c) Suggest the players describe what occurred in their own terms.
- (d) Suggest the players discuss not only what happened, buy how it happened, and how it could be done better.
- (e) Focus the discussion to ensure that important tactical lessons are made explicit.

- (f) Relate events to subsequent results.
- (g) Avoid detailed examination of events not directly related to major training objectives.
- (h) Encourage the participants to use diagrams to illustrate teaching points and to show route, phase lines, and objectives.
- (i) Prohibit players form offering self-serving excuses for inappropriate tactical actions.
- (4) Review the sequence of the events associated with the hazards of the risk assessment made prior to the exercise. Ask the following questions:
 - (a) Were effective controls put in place to avoid accidents?
 - (b) Was training realism reduced through artificial control measures?
 - (c) Were all participants aware of hazards down to the lowest level?
- (d) Did any hazard present itself that was not identified, and what was done to overcome it?
- (e) Were there incidents of fratricide or near fratricide, and how can they be avoided in the future?
- (5) Summarize key points. The AAR leader briefly summarizes teaching points in terms of training objectives covered in the AAR. After the summary, he can have a private conversation with the unit commander regarding his strengths and weaknesses, and what he can do to improve his performance and that of his unit. A good AAR leader--
 - (a) Maintains order and discipline.
 - (b) Reviews the training objectives.
- (c) Addresses important events as they occurred and how the unit could have done them better. During the discussion, the leader avoids a detailed examination of events not directly related to the training objective.
- (d) Traces the chain of events so all participants understand the results of mistakes. One mistake is often the partial cause of another.
 - (e) Clearly relates tactical events to teaching points.

- (f) Involves participants in the discussion.
- (g) Clearly and concisely gives summary and new training objectives.
- (h) Reinforces points by using sketches, diagrams, or terrain models in the AAR.
- e. Reference Materials. Reference materials for conducting an AAR are TC 25-6, TC 25-20, and FM 25-101.

APPENDIX A - COMBINED ARMS TRAINING STRATEGIES

- A-1. <u>Unit Training Strategies</u>. This appendix explains the strategy organization and how to use it. The unit-training portion of the Combined Arms Training Strategy (CATS) is a series of separately generated training strategies. CATS are designed to be descriptive, not prescriptive training strategies for commanders. These strategies describe the events, frequencies, and prerequisite gates recommended to train to standard. As part of the unit training strategy development process, TRADOC established a standard format to depict unit-training strategies. The unit training strategy is a descriptive strategy for training and sustaining soldier and collective task proficiency. The tasks to be trained are based on the unit's METL and commander's assessment. Unit CATS can be found on the Internet at http://138.27.35.32/contlearning/aics/aics%20web/mission4.htm.
- A-2. <u>Using the Combined Arms Training Strategy Matrices</u>. Generally, the leader using the matrices for planning will have a METL (or other list of critical tasks in which his unit must be proficient) and will be looking for guidance about appropriate training methods. The key to using CATS for unit training management is understanding the strategy and its various components. The strategy is organized by functional area and echelon to be trained. It has eight interactive components, expressed as columns in a matrix format. An example matrix for one mission/task is at Table A-1.
 - **Task:** This is the CATS task selection for the element to train in support of the battlefield mission listed above the Table.
 - Supporting Tasks: This is a list of those MTP collective T&EOs that the element must attain and sustain proficiency in to support the CATS task selection and mission.
 - **Frequency:** This indicates the interval and number of times a year that this CATS task selection should be trained in order to attain and sustain T1 combat readiness.
 - **Types of Events:** This suggests a training event or events (from Classroom training to an Exeval FTX) that the unit can use to train the task.
 - **Training Audience:** This indicates the unit elements and/or individuals that this CATS task selection is designed for.
 - Means (Event) (TADSS): This entry further describes this training event by selecting from the Types of Events that this CATS Task Selection is designed for.
 - **Title:** This is the title of the training event, as it might be depicted in a unittraining schedule, for the CATS task selection.

- **Estimated Duration:** This depicts the suggested duration of the training event in hours (in this case Sergeant's Time training).
- Replication of Conditions (A-D): This entry shows a means quality rating, related to the cost and realism of the event/medium. When choosing events and media, you will have to balance the resource costs of different training media against the needs for realism and repetition. Generally, as your unit becomes more proficient, realism should increase.
 - An "A" level means is identified as a CTC deployment and training activity.
 - A "B" level means is described as a well assigned home station training exercise.
 - A "C" level means is described as a partial task training exercise.
 - A "D" level means is described as a subtask training exercise.
- Multi-echelon Training: This is the simultaneous conduct of different
 exercises by the unit, or the training of different tasks by elements of the unit.
 Multi-echelon training occurs whenever collective training is conducted
 (FM 25-100). Units should structure events to allow the integration of
 required task training and proficiency (through gate tasks) by each element of
 the audience and, to permit vertical linkage of unit training strategies.
- Critical Training Gates: These gates facilitate efficient use of training time and other resources during scheduled events. They provide those tasks critical to effective and safe training.
- **Resources:** This identifies to the training and resource manager the Class III, VI, and VII resources expended as a cost of the training event.
- **Comments:** The purpose of this section of CATS is to provide descriptive guidance on the purpose of the task selection, the expected outcome of the training event, and execution guidance.
- Purpose Statement: A description of the rationale for including the event in the overall training strategy for the task. It also provides the basis for describing the event's training objectives.
- **Outcome Statement:** A description of the event in terms of proficiencies that the unit should achieve by training in the event. The outcome is described by the end state proficiency in tasks trained.

• Execution Guidance: A description of information and coordinating instructions related to training the task (task selection) in the event.

MOVE

Task: Conduct Tactical Movement (34-TS-2004)		Sup
Supporting Task(s):		
07-3-C211.34-0001	MOVE TACTICALLY	
07-3-C227.34-0001	PERFORM A TACTICAL ROAD MARCH	
07-3-C228.34-0001	OCCUPY ASSEMBLY AREA	
07-3-C229.34-0001	PERFORM PASSAGE OF LINES	
55-2-C324.34-0001	CONDUCT A CONVOY	
Frequency: Monthly (12)		
Types of Events: SGT Tim	e, STX	

Training Audience: COMPANY, COMPANY HEADQUARTERS, ANAL & TECH CNTL SEC, INTEL & SURVL PLT HQ, CI TEAM, INTERR TEAM, REMBASS TEAM, GSR SQUAD, CGS TEAM

Means (Event) (TADSS): 2 - Company SGT Time

Title: SGT Time for Conduct Tactical Movement (34357A100)

Estimated Duration: 4 Hours

Replication of Conditions (A-D): C - Gate quality for task or echelon

Multi-echelon Training: Critical Training Gates:

Resources:

Comments: (Includes purpose of event; outcome supported; execution guidance about execution of the event; constraints posed by TADSS/et al)

PURPOSE: Train all team, section, or platoon personnel to a basic level of proficiency in common tactical movement and assembly area

tasks.

OUTCOME: All team, section, or platoon personnel can perform common tactical movement and assembly area tasks.

EXECUTION GUIDANCE: Sergeant's Time is used by NCO leaders, as required, for initial training, refresher training, and/or sustainment training to gain and maintain proficiency in tactical movement and assembly area tasks the leader singles out for concentrated attention. Typically, Sergeant's Time training is conducted at the team, section, or platoon level, 4 hours weekly, on a variety of METL, common, and MOS specific tasks. The NCO identifies specific tasks to be trained, participating personnel, and frequency of training based on personnel turnover and a training assessment. Relevant Army doctrinal and training publications and the unit TSOP provide detailed information on the tasks, conditions, and standards used in organizing this training. Whenever possible, Sergeant's Time should be "hands on" performance-oriented exercises employing the systems, equipment, and communications necessary to accomplish the assigned tasks. NCOs should tailor conditions to the appropriate level of training, adding progressively more difficult conditions to increase the challenge as proficiency increases. The three stages of training (initial training, refresher training and sustainment training) can occur separately or in combination, with soldiers and units progressing to sustainment training as soon as standards are met.

Table A-1. Example CATS Task Matrix

APPENDIX B - BATTLEFIELD OPERATING SYSTEMS

- 1. Intelligence. That knowledge of the enemy, weather, and geographical features required by a commander in planning and conducting combat operations. It is derived from an analysis of information on the enemy's capabilities, intentions, vulnerabilities, and the environment.
 - a. Collect information. To obtain information in any manner.
- b. Process Information. To convert information into intelligence through collation, evaluation, analysis, integration, and interpretation.
- c. Prepare Intelligence Reports. To develop and produce standard reports and IPB products for the commander's use to report intelligence or information, to task intelligence assets, or to receive information, intelligence orders, or instructions.
- 2. Maneuver. The employment of forces on the battlefield through movement and direct fires in combination with fire support or fire potential, to achieve a position of advantage, in order to accomplish the mission. This includes direct fire systems (e.g., small arms, tank guns, and attack helicopter fires).
- a. Move. To position or reposition forces (units and equipment) relative to the enemy to secure or retain positional advantage making full use of terrain and formation. It is the dynamic element of combat--the means of concentrating forces at the critical point to achieve the surprise, psychological shock, physical momentum, and moral dominance, which enables smaller forces to defeat larger ones. Units supporting combat maneuver units are included since they are expected to go wherever the combat units go. NOTE: Movement of cargo, equipment, and personnel is covered under the Combat Service Support BOS.
- b. Engage Enemy. To enter into conflict or combat on the ground with the enemy using direct fire or close combat. NOTE: Air targets are covered in the Air Defense BOS.
- c. Control Terrain. To dominate an area to prevent enemy occupation of the position through fire, fire potential, or occupation of the terrain.
- 3. Fire Support. The collection and coordinated use of target acquisition data, indirect fire weapons, armed aircraft (less attack helicopters) and other lethal and nonlethal means against ground targets in support of maneuver force operations. It includes artillery, mortar and other nonline-of-sight fires, naval gunfire, CAS, and electronic countermeasures.
- a. Process Ground Targets. To select targets and match the appropriate response to them, taking account of operational requirements and capabilities.

- b. Engage Ground Targets. To enter into conflict with the enemy using fire support systems.
 - c. Integrate Fire Support.
- 4. Mobility and Survivability. The capability of the force that permits freedom of movement, relative to the enemy, while retaining the ability to fulfill its primary mission. It also includes those measures the force takes to remain viable and functional by protection from the effects of enemy weapon systems and natural occurrences.
- a. Provide Mobility. To provide freedom of movement for personnel and equipment of the battlefield without delays due to terrain or obstacles.
- b. Provide Counter mobility. To delay, channel, or stop offensive movement by the enemy in order to destroy his forces directly or indirectly by enhancing the effectiveness of friendly indirect and direct weapon systems.
- c. Enhance Survivability. To protect personnel, equipment, and supplies from enemy systems and natural occurrences while simultaneously deceiving the enemy.
- 5. Air Defense. All measures designed to nullify or reduce the effectiveness of attack by hostile aircraft or missiles after they are airborne.
- a. Processing Air Targets. To select targets and match the appropriate response to them, taking account of operational requirements and capabilities.
- b. Attack Enemy Air Targets. To intercept, engage, destroy or neutralize enemy aircraft and missiles in flight.
- c. Deny Airspace. To prevent enemy use of airspace through fire potential or other means without direct attack of air targets (e.g., deliberate smoke, barrage balloons).
 - d. Integrate Air Defense Fire.
- 6. Combat Service Support. The support and assistance provided to sustain forces, primarily in the field of logistics, personnel services, and health services.
- a. Arm. To provide munitions to weapons systems. This encompasses all types of ammunition to include mines and demolition munitions.
- b. Fuel. To provide fuel and petroleum products (petroleum, oils, and lubricants) to weapon systems and other equipment.
- c. Fix. To preserve the availability of weapon systems and equipment. It includes the provision of repair parts and end items at the right place and time, and all the actions taken before, during, and after the battle to keep equipment operational.

- d. Man The Force. To provide all support to the individual soldier as well as provide healthy, fit soldiers to units.
- e. Distribute. To provide the various classes of supply to military units by employing transportation and supply services.
- f. Provide Sustainment Engineering. To repair and construct facility and lines of communications.
- g. Provide MP Support. To provide EPW collection, evacuation and interment; and to enforce military law and order.
- 7. Command and Control. The exercise of authority and direction by a properly designated commander over assigned force in the accomplishment of the mission. Leaders perform C2 functions through an arrangement of personnel, facilities, and procedures employed by a commander in planning, directing, coordinating, and controlling forces and operations in the accomplishment of the mission.
- a. Acquire and Communicate Information and Maintain Status. To gain possession of information on the mission, enemy forces, friendly troops, terrain, and weather, by or for the commander or his staff, to translate that information into usable form and to retain and disseminate it.
- b. Assess Situation. To continuously evaluate information received through reports or the personal observations of the leader or commander to decide whether different actions are required from those that would result from the most recent orders issued.
- c. Determine Actions. To conduct the continuous process of making estimates and decisions for assigned or projected tasks. This function involves a detailed and systematic examination of all aspects of contemplated operations including deciding to alter planned or ongoing actions. This function also includes the formulation of the commander's concept and intent.
- d. Direct and Lead Subordinate Forces. To provide direction to subordinate forces so that they understand and contribute effectively and efficiently to the attainment of the commander's concept and intent. This function includes the preparation and completion of orders.
 - e. Employ Tactical C3CM.

GLOSSARY

Section I Abbreviations

1SG First Sergeant

A/G Air to Ground

A/SPOE Aerial/Seaport of Embarkation

AA Avenue of Approach; Assembly Area

AB Airborne

AC Active Component; Assistant Commandant

ACE Air Combat Element (NATO); Analysis and Control Element; Aviation

Combat Element (USMC)

ACS Advanced Collective Skills; Army Community Service; Aerial Common

Sensor

ACT Analysis Control Team

ACU Antenna Control Unit

AD Air Defense; Armored Division

Admin Administrative

AE Aerial Exploitation

AER Army Emergency Relief

AF Audio Frequency

AG Adjutant General

Al Air Interdiction; Area of Interest

AIM Air Intercept Missile

AIS Automation Information Systems

Alt Altitude; Alternate

AN Annually

Anal Analysis

ANC Army Nurse Corps

AP Antipersonnel

ARTEP 34-393-30-MTP

APOD Aerial Port of Debarkation

APOE Aerial Port of Embarkation

Appl Application

AR Army regulation; Armor

ARC Accounting Requirement Code

AS Area Security; All Source; Australia

ASA American Standards Association, Army Security Agency

ASAS All-Source Analysis System

ASAS-AS All-Source Analysis System - All Source

ASAS-RWS All-Source analysis System - Remote Workstation

ASAS-SS All-Source Analysis System - Single Source

ASCDB All-Source Communications Database

ASE All-Source Element

ASI Additional Skill Identifier

AST All-Source Terminal

AT Antiterrorism; Antitank

ATF Amphibious Task Force

ATO Air Tasking Order

AUEL Automated Unit Equipment List

AV Audiovisual

Biological (Graphics)

BA Battery; Bahrain

BAS Battalion Aid Station

BC Battle Command

BCT Basic Combat Training

BDA Battle Damage Assessment

BDAR Battle Damage Assessment and Repair

BDE Brigade

BDHI Bearing-Distance-Heading Indicator

BF Beginning of Radioactive Fallout

BFA Battlefield Functional Area; Battlefield Forward Area

BI Background Investigation

BII Basic Issue Items

BITE Built-in Test Equipment

BSA Brigade Support Area

BT Basic Training

C Chemical (Graphics)

C&A Collection and Availabilities

C&J Collection and Jamming

C2 Command and Control

CA Combat Assessment, Civil Affairs, Canada

Cal Caliber

CAMPS Compartmented ASAS Message Processing System

Capt Captured

Cas Casualty

CB Chemical, Biological

CC Chemical Corps; Communication Central

CCS Communications Control Set

CD Chemical Defense; Counter drug; Chad

CE Command Element; Communications Electronics

CECOM Communications Electronics Command

CED Captured Enemy Documents

CF Correlation Factor; Career Field

CG Commanding General

CGA Color Graphics Adapter

CGS Common Ground Station

ARTEP 34-393-30-MTP

CH Chaplain; China

Char Characteristic

CHATS Counterintelligence/Human Intelligence Automated Tool Set

Chem Chemical

Cl Counterintelligence; Combat Intelligence; Chili

Cir Circular

CM Collection Management; Centimeter

CMD Command

CO Company Commander; Colombia

COA Course of Action

Coll Collection

Comm Communications

Commo Communications

COMSEC Communications Security

CON Confidential

Const Construction

Cont Continued

CONUS Continental United States

CP Command Post

CR Carriage Return

C-RISTA Counter-Reconnaissance, Intelligence, Surveillance, and Target

Acquisition

Crypto Cryptographic

CS Combat Support; Costa Rica

CSL Carrier Signal Level

CSS Combat Service Support

CT Counter terrorism

CTA Consolidated Training Activities

CTL Critical Task List

CTRL Control

CTT Common Task Test; Common Task Training; Commander's Tactical

Terminal

CTT H/R Commander's Tactical Terminal Hybrid/Receive Only

CU Cuba

D Dental (Graphics)

DA Department of the Army; Direct Action; Denmark

DA Form Department of the Army Form

DA Pam Department of the Army Pamphlet

DACG Departure Airfield Control Group

DAG Division Artillery Group; Data Authentication Group

DC Dental Corps; Direct Current

DCPR Destination Common Point of Reference

DD Defense Department

DD Form Department of Defense Form

DE Directed Energy

Dec December; Decrease

Decon Decontamination

DEL Deployment Equipment List

Demo Demolition; Demonstration

Dest Destroy

Det Detachment

DF Direction Finding

DISSEM Dissemination

Dist Distinguishing

Div Division

DL Delay Lines

DO Delivery Order

ARTEP 34-393-30-MTP

Doc Document

DP Decision Point

DS Direct Support

DS2 Decontaminating Solution #2

DSVT Digital Subscriber Voice Terminal

Data Transmission Subsystem; Digital Topographic Support System

DZST Drop Zone Survey Team

E East

e.g. For example

EA Engagement Area; Electronic Attack; Emergency Action

EC Ecuador

ECC Enemy Collector Characteristics

ECCM Electronic Counter-Countermeasures

Ed Education

EDC External Database Coordination

EEFI Essential Elements of Friendly Information

EF End of radioactive Fallout

Eff Effective

EG Egypt

El Ireland, Erin

ELEM Element

ELSEC Electronics Security

EM Electromagnetic

EN Engineer (Unit designations; Graphics)

ENSIT Enemy Situation

EO Executive Order

EOB Electronic Order of Battle

EOL End of Life

EP Electronic Protection

EPL ELINT Parameters List

EPLRS Enhanced Position Location and Reporting System

EPW Enemy Prisoner of War

Equip Equipment

ER Evaluation Report; Exploitation Requirement

ES Electronic Support; El Salvador

ET Embedded Training

etc. Et cetera

EW Electronic Warfare

Ext External

F Fahrenheit

FA Field Artillery

FAD Finance and Accounting Document

Fax Facsimile

FB Fire Base

FBCB2 Force XXI Battle Command Brigade and Below

FC Functional Course

FH Field Hospital

FI Finance Corps

FID Foreign Internal Defense

Fig Figure

FLT Front Line Trace; Flight

FM Field Manual; Frequency Modulated/Modulation

FO Forward Observer

FP Functional Proponent

FPF Final Protective Fire

FR France

Frag Fragmentation

FRAGO Fragmentary Order

Freq Frequency

FSO Fire Support Officer

FST Field Sanitation Team

Ft Feet; Fort

G Nerve agent

G2 Assistant Chief of Staff, Intelligence

G3 Assistant Chief of Staff, Intelligence

GA The symbol for the nerve agent tabun. See FM 3-9.

GE Germany

Gen General

GI Government Issue

GPS Global Positioning System

GR Greece

GRREG Graves Registration

GS General Support

GSM Ground Station Module

GSOC General Support Company Operations Center

GSR General Support-Reinforcing; Ground Surveillance Radar

GTA Graphic Training Aid

H The symbol for Levinstein mustard, a blister agent. See FM 3-9.

HA Haiti; Holding Area; Humanitarian Assistance

HCU High Capacity Unit

HE high explosive

Hel Helicopter

HF High Frequency

HHOC Headquarters and Headquarters Operations Company

HMMWV High-Mobility Multipurpose Wheeled Vehicle

HO Honduras

Hos Hostile

How Howitzer

HP Hewlett Packard

HQ Headquarters

HS Home Station

HT The symbol for a mustard-T mixture, a blister agent. See FM 3-9.

HU Hungary

HUMINT Human Intelligence

i.e. That is

IA Imagery Analyst

IAW In Accordance With

IC Iceland

ICF Intelligence Contingency Funds

ICOM Internal COMSEC

ICPR Initial Common Point of Reference

ID Identification; Infantry Division

IED Imitative Electromagnetic Deception

IEDK Individual Equipment Decontamination Kit

IES Imagery Exploitation System

IEW Intelligence and Electronic Warfare

IF Intermediate Frequency

IG Inspector General

II Imagery Intelligence

IMETS Integrated Meteorological System

IMI Interactive Multimedia Instruction

IMINT Imagery Intelligence

ARTEP 34-393-30-MTP

IN India; Infantry

INC Increase; Incorporated

Init Initialize

Instr Instruction

Intel Intelligence

INTSUM Intelligence Summary

IO Information Operations; Information Objective

IP Infrared-Passive sensor; Internet Protocol

IPB Intelligence Preparation of the Battlefield

IR Information Requirements; Infrared, thermal; Iran

IREMBASS Improved Remotely Monitored Battlefield Sensor System

IS Israel

ISR Individual School Requirement; Individual Soldier's Requirement

IT Italy

ITO Invitational Travel Orders; Installation Transportation Officer

IV Intravenous

JA Japan

KO Contracting Officer

L Light infantry (Graphics)

LAN Local Area Network

Lat Latitude

LD Line of Departure

Ldr Leader

LG Latvia

LGSM Light Ground Station Module

LI Low Intensity

LLVI Low-Level Voice Intercept

LN Local National

Lubrication Order; Law and Order; Slovakia

LOB Line of Bearing

LOD Line of Demarcation

LOGPAC Logistics Package

LOS Line of Sight

LRS Long-Range Surveillance

LRU Line Replaceable Unit

LT Light

LTIOV Latest Time Information is of Value

LY Libya

LZ Landing Zone

M Mechanized (Graphics)

MAG Marine Aircraft Group

Maint Maintenance

Man Manual

MAP Mobile Antenna Platform

MASINT Measurement and Signature Intelligence

Max Maximum

MBA Main Battle Area

MC Mission Commander; Medical Corps

MCOO Modified Combined Obstacle Overlay

MCS Maneuver Control System; Master Control Station; Master Control Set

MD Moldavia; Medium Division; Medical Doctor

MED Manipulative Electromagnetic Deception

MEL Mission Essential Load

METT-TC Mission, Enemy, Terrain, Troops-Time and Civilian considerations

MGT Management

MI Military Intelligence

ARTEP 34-393-30-MTP

MIJI Meaconing, Interference, Jamming, and Intrusion

Mil Military

MITT Mobile Integrated Tactical Terminal

MM Millimeter

MO Monthly

MOPP Mission-Oriented Protective Posture

Mortar Mortar

MOS Military Occupational Specialty

MP Military Police

MQS Military Qualification Standards

MRA Message Release Authority

MS Methyl Salicylate

MSE Multiple Subscriber Equipment; Mission Support Element

MSR Main Supply Route

MST Maintenance Support Team

MT Megaton

MTF Medical Treatment Facility

MU Oman

MWR Morale, Welfare, and Recreation

MX Mexico

N Native; North; No

NA Not Applicable

NATO North Atlantic Treaty Organization

NBC Nuclear, Biological, Chemical

NCO Non-Commissioned Officer

NCOIC Non-Commissioned Officer In Charge

NE New Emitters

NET New Equipment Training

NG National Guard

NI Nigeria

NO Norway; Number

NOMIN Nomination; Nomenclature

NRI Net Radio Interface

NRT Near Real Time

NSN Nonstandard Number; National Stock Number

NU Nicaragua

NV Navy

OB Order of Battle

OC Observer Controller

OD Olive Drab

OF Observed Fire

OIC Officer in Charge

OP Observation Post

OPFOR Opposing Force

OPLAN Operation Plan

OPORD Operation Order

Ops Operations

OPSEC Operations Security

OR Operational Order

ORD Operational Requirements Document

Org Organization

OT Observer-Target

P Pass

PA Paraguay; Public Affairs

PAC Personnel Administration Center

Pam Pamphlet

ARTEP 34-393-30-MTP

PB Particle Beam; Property Book

PC Personal Computer; Politically Correct

PD Point of Departure

PDDE Power-Driven Decontamination Equipment

PE Peru

PEP Power Entry Panel

Pers Personnel

PHS Primary Heavy Shelter

PIR Priority Intelligence Requirements

PL Phase Line; Poland

PLAD Plain Language Address Database

PLGR Precision Lightweight GPS Receiver

PLL Prescribed Load List

Plt Platoon

PM Provost Marshal; Preventive Maintenance; Project/Program Manager;

Panama

PMCS Preventive Maintenance Checks and Services

PMS Professor of Military Science

PO Portugal

POC Point of Contact; Platoon Operations Center

POD Port of Debarkation

POE Port of Embarkation

POI Program of Instruction

POL Petroleum, Oil, and Lubricants

POM Preparation for Overseas Movement; Program Objective Memorandum

Pos Position

Pos/Nav Positional/Navigational

PP Passage Point

PPS Pulses per Second

Pract Practice

Proc Processing; Procedure

Proj Project

PS Personnel Services

PSA Port Support Activity

PSC Personnel Service Company

PSE Psychological operations Support Element

PSG Platoon Sergeant

PT Physical Training

Pub Publication

PW Prisoner of War

PWR Power

QC Quality Control

QT Quarterly

QUICKFIX Airborne high frequency/very high frequency intercept direction finding

and jamming system.

R Reinforcing

RA Regular Army

RADINT Radar Intelligence

RAG Regimental Artillery Group

RAM Random Access Memory

RATT Radio teletype

RC Reserve Component

RD Radius of Damage

RDF Radio Direction Finding

REC Radio Electronic Combat

Recon Reconnaissance

Ref Reference

Reg Regiment

REMBASS Remotely Monitored Battlefield Sensor System

Retrans Retransmission

RF Reserve Forces; Radio Frequency

RI Request for Information

RII Request for Intelligence Information

RISTA Reconnaissance, Intelligence, Surveillance, and Target Acquisition.

See RSTA also

RM Risk Management; Reparable Management

RO Romania

ROE Rules of Engagement

ROM Refuel on the Move

RP Republic of Philippines; Release Point

RPT Report

RR Recoilless Rifle

RS Russia; Radiation Status

RSR Required Supply Rate; Resource Status Report

RSTA Reconnaissance, Surveillance, and Target Acquisition

RTD Returned

RTS Regional Training Sites

RW Rwanda

RWS Remote Workstation

S Scatterable mines (Graphics)

S/A Surface to Air

S1 Adjutant (U.S. Army)

S2 Battalion Intelligence Officer

S3 Battalion Operations Officer

S4 Battalion Supply Officer

SA Saudi Arabia; Staging Area

SAEDA Subversion and Espionage Directed Against the Army

SAF Semi-automated Force

SB Supply Bulletin; Sustaining Base

SBF Support by Fire

SC Signal Corps

SCIF Sensitive Compartmented Information Facility

Sec Section; Second

Sel Select

SEM Spare Equipment Maintenance

SEN Small Extension Node

Ser Serial

SF Special Forces

SI Slovenia

SIF Selective Identification Feature

SIGINT Signals Intelligence

SINCGARS Single-Channel Ground and Airborne Radio System

SIR Specific Information Requirement

SM Soldier's Manual; Service Member

SMA Sergeants Major Academy

SMCT Soldier's Manual of Common Tasks

SMS Sensor Monitoring Set

SO Special Operations; Somalia

SOI Signal Operating Instructions

SOP Standing Operating Procedures

SOR Specific Order and Request

SP Start Point; Strongpoint; Self-Propelled; Spain

SPIRIT Special Purpose Integrated Remote Intelligence Terminal

SPOD Seaport of Debarkation

SPOE Seaport of Embarkation

SQD Squad

SQL Structured Query Language

SQT Skill Qualification Test

SR Supply Route

SS Single Source; Sense Switch

SSI Special Skill Identifier; Signal Supplemental Instructions

SSO Special Security Office

SSP Single Source Processor

SST Single Source Terminal

ST SEAL Team

STB Sub Tropical Bleach

STP Soldier Training Publication

SU Sudan

Suppl Supplement

Surv Surveillance

Sust Sustainment

SWO Staff Weather Officer

SY Syria

SYS System

SYSAD System Administrator

T Troops

T&E Test and Evaluation; Traversing and Elevating

T&EO Training and Evaluation Outline

TA Target Area

TAB Target Acquisition Battery

TAC Tactical command post; Tactical (artillery, naval gunfire, and close air

support) (graphics)

TACFIRE Tactical Fire

TACSOP Tactical Standing Operating Procedures

TB Technical Bulletin; TRAILBLAZER

TC Technical Coordinator; Training Circular

TE Tactical Exploitation

TEC Training Extension Course

Tech Technical

TECHDOC Technical Document

TES Tactical Exploitation System

TF Task Force

TG Trainer's Guide; Training Guidance

TGTDEV Target Development

TI Tajikistan

TIA Training Impact Analysis

TIG Time in Grade

TIGER Tactical Intelligence Generation and Evaluation Relay

TIO Training Information Outline

TIR Tactical Interrogation Report

TL Target Language

TMDE Test Measurement and Diagnostic Equipment

To Training Orders; Theater of Operations; Training Observation

TOC Tactical Operations Center

TPL Time Phase Line

TR TRADOC Regulation

Trans Transportation; Transcription

TS Tunisia; Top Secret

TSEC Telecommunications Security; Transmission Security (label)

TSO Training Standards Officer

ARTEP 34-393-30-MTP

TSOP Tactical Standing Operating Procedures

TSP Training Support Package

TSS Target Selection Standards; Test Support System

TSU Trailer Support Unit

U.S. United States

UAV Unmanned Aerial Vehicle

UCMJ Uniform Code of Military Justice

UI Unit of Issue; Unidentified

UMC Unit Movement Coordinator

UN United Nations

UNC Unclassified

UP Ukraine

UPS Uninterrupted Power Source

US United States

USSID United States Signal Intelligence Directive

V Veterinary (Graphics)

VE Venezuela

Veh Vehicle

VHF Very High Frequency

VI Visual Information

Vol Volume

W With

WARNO Warning Order

WEA Weather

WS Samoa Western

XMTR Transmitter

XO Executive Officer

Z Zulu time

Section II Terms

"T P U"

Trained, Practice needed, Untrained

Cue

A word, situation, or other signal for action. An initiating cue is a signal to begin performing a task or task performance step. An internal cue is a signal to go from one element of a task to another. A terminating cue indicates task completion.

GO/NO-GO

This is a pass-fail criterion of evaluation whereby the soldier cannot be "partially correct." The soldier either meets the standard or does not meet the standard.

REFERENCES

Required Publications

Required publications are sources that users must read in order to understand or to comply with this publication.

Army Regulations

AR 30-21 (FM 10-60) THE ARMY FIELD FEEDING SYSTEM 24 September 1990

AR 350-41 TRAINING IN UNITS 19 March 1993

AR 380-19 INFORMATION SYSTEMS SECURITY 27 February 1998

AR 380-5 DEPARTMENT OF THE ARMY INFORMATION SECURITY PROGRAM

29 September 2000

AR 380-67 THE DEPARTMENT OF THE ARMY PERSONNEL SECURITY

PROGRAM 9 September 1988

AR 381-10 US ARMY INTELLIGENCE ACTIVITIES 1 July 1984

AR 600-8-1 ARMY CASUALTY OPERATIONS/ ASSISTANCE/ INSURANCE

20 October 1994

AR 611-6 ARMY LINGUIST MANAGEMENT 16 February 1996

Department of Army Forms

DA FORM 2662-R UNITED STATES ARMY EPW IDENTITY CARD (LRA) May 1982

DA FORM 1155 WITNESS STATEMENTS ON INDIVIDUAL 1 June 1966

DA FORM 1156 CASUALTY FEEDER REPORT 1 June 1966

DA FORM 1971-2-R CHEMICAL DATA SHEET MONITORING OR SURVEY

1 September 1986

DA FORM 2028 RECOMMENDED CHANGES TO PUBLICATIONS AND BLANK FORMS

1 February 1974

DA FORM 2404 EQUIPMENT INSPECTION AND MAINTENANCE WORKSHEET

1 April 1979

DA FORM 5976 ENEMY PRISONER OF WAR (EPW) CAPTURE TAG [Rescinded by

AR 190-8, 1 October 1997.]

Department of Army Pamphlets

DA PAM 600-63-10 STRESS MANAGEMENT MODULE FOR "FIT TO WIN" PROGRAM

1 September 1987

DA PAM 710-2-1 USING UNIT SUPPLY SYSTEM (MANUAL PROCEDURES)

31 December 1997

Field Manuals

FM 1 (FM 100-1) THE ARMY 14 June 2001 FM 3-0 (FM 100-5) OPERATIONS 14 June 2001

FM 3-25.26 (FM 21-26) MAP READING AND LAND NAVIGATION 20 July 2001

FM 3-4 NBC PROTECTION 29 May 1992

FM 3-5 NBC DECONTAMINATION 17 November 1993

FM 3-19.30 (FM 19-30) PHYSICAL SECURITY 8 January 2001

FM 3-100 NBC OPERATIONS 8 May 1996

FM 4-25.12 (FM 21-10-1) UNIT FIELD SANITATION TEAM 25 January 2002

FM 5-34 ENGINEER FIELD DATA 30 August 1999 FM 5-100 ENGINEER OPERATIONS 27 February 1996

COUNTERMOBILITY 14 March 1985 FM 5-102 TACTICS, TECHNIQUES, AND PROCEDURES FOR THE TARGETING FM 6-20-10 PROCESS 8 May 1996 FM 7-7 THE MECHANIZED INFANTRY PLATOON AND SQUAD (APC) 15 March 1985 FM 7-8 INFANTRY RIFLE PLATOON AND SQUAD 22 April 1992 FM 7-20 THE INFANTRY BATTALION 6 April 1992 FM 7-92 THE INFANTRY RECONNAISSANCE PLATOON AND SQUAD (AIRBORNE, AIR ASSAULT, LIGHT INFANTRY) 23 December 1992 FM 7-93 LONG-RANGE SURVEILLANCE UNIT OPERATIONS 3 October 1995 FM 10-27 GENERAL SUPPLY IN THEATERS OF OPERATIONS 20 April 1993 ORGANIZATIONAL SUPPLY AND SERVICES FOR UNIT LEADERS FM 10-27-4 14 April 2000 FM 10-60 Superceded by AR 30-21. GRAVES REGISTRATION HANDBOOK [Rescinded by PAM 25-30, FM 10-63-1 October 1996.] FM 10-500-7 AIRDROP DERIGGING AND RECOVERY PROCEDURES 20 September 1994 FM 11-32 COMBAT NET RADIO OPERATIONS 15 October 1990 FM 11-50 COMBAT COMMUNICATIONS WITHIN THE DIVISION (HEAVY AND LIGHT) 4 April 1991 FM 17-95 (FM 17-95-10) CAVALRY OPERATIONS 24 December 1996 FM 19-30 Superceded by FM 3-19.30. FM 20-3 CAMOUFLAGE, CONCEALMENT, AND DECOYS 30 August 1999 FIELD HYGIENE AND SANITATION 21 June 2000 FM 21-10 FM 21-10-1 Superceded by FM 4-25.12. FM 21-11 FIRST AID FOR SOLDIERS 27 October 1988 FM 21-18 FOOT MARCHES 1 June 1990 FM 21-26 Superceded by FM 3-25.26. LEADERS' MANUAL FOR COMBAT STRESS CONTROL FM 22-51 (FM 26-2) 29 September 1994 MACHINE GUN, 7.62-MM M60 29 February 1984 FM 23-67 FM 24-1 SIGNAL SUPPORT IN THE AIRLAND BATTLE 15 October 1990 TACTICAL SINGLE-CHANNEL RADIO COMMUNICATIONS FM 24-18 TECHNIQUES 30 September 1987 FM 24-19 RADIO OPERATOR'S HANDBOOK 24 May 1991 COMMUNICATIONS TECHNIQUES: ELECTRONIC COUNTER-FM 24-33 COUNTERMEASURES 17 July 1990 FM 24-35 (O) SIGNAL OPERATION INSTRUCTIONS "THE SOI" 26 October 1990 SIGNAL SUPPLEMENTAL INSTRUCTIONS 2 October 1990 FM 24-35-1 FM 26-2 Superceded by FM 22-51. FM 34-1 INTELLIGENCE AND ELECTRONIC WARFARE OPERATIONS 27 September 1994 COLLECTION MANAGEMENT AND SYNCHRONIZATION PLANNING FM 34-2 8 March 1994 TACTICS, TECHNIQUES, AND PROCEDURES FOR FM 34-2-1 RECONNAISSANCE AND SURVEILLANCE AND INTELLIGENCE SUPPORT TO COUNTERRECONNAISSANCE 19 June 1991 FM 34-3 INTELLIGENCE ANALYSIS 15 March 1990 COMMANDER'S HANDBOOK FOR HUMINT COLLECTION IN SASO FM 34-7-1

FM 34-8 COMBAT COMMANDER'S HANDBOOK ON INTELLIGENCE [Rescinded by PAM 25-30, January 2002.] DIVISION INTELLIGENCE AND ELECTRONIC WARFARE FM 34-10 **OPERATIONS 25 November 1986** FM 34-10-1 TACTICS, TECHNIQUES, AND PROCEDURES FOR THE REMOTELY MONITORED BATTLEFIELD SENSOR SYSTEM (REMBASS) 18 June 1991 FM 34-25 CORPS INTELLIGENCE AND ELECTRONIC WARFARE OPERATIONS 30 September 1987 ARMORED CAVALRY REGIMENT AND SEPERATE BRIGADE FM 34-35 INTELLIGENCE AND ELECTRONIC WARFARE OPERATIONS 12 December 1990 [Rescinded by PAM 25-30, July 1999.] FM 34-40-3 TACTICAL SIGNALS INTELLIGENCE (SIGINT) ANALYSIS OPERATIONS 21 May 1991 FM 34-52 INTELLIGENCE INTERROGATION 28 September 1992 FM 34-54 TECHNICAL INTELLIGENCE 30 January 1998 FM 34-60 (FM 34-62) COUNTERINTELLIGENCE 3 October 1995 BRIGADE AND BATTALION INTELLIGENCE AND ELECTRONIC FM 34-80 WARFARE OPERATIONS 15 April 1986 FM 34-130 INTELLIGENCE PREPARATION OF THE BATTLEFIELD 8 July 1994 FM 55-10 MOVEMENT CONTROL 9 February 1999 ARMY MOTOR TRANSPORT UNITS AND OPERATIONS 27 June 1997 FM 55-30 FM 100-1 Superceded by FM 1. FM 100-14 RISK MANAGEMENT 23 April 1998 FM 100-17 MOBILIZATION, DEPLOYMENT, REDEPLOYMENT, DEMOBILIZATION 28 October 1992 FM 100-17-3 RECEPTION, STAGING, ONWARD MOVEMENT, AND INTEGRATION 17 March 1999 FM 100-34 COMMAND AND CONTROL (Will be published as FM 6-0.) FM 100-34-1 TACTICS, TECHNIQUES, AND PROCEDURES FOR COMMAND POST OPERATIONS (To be published.) FM 100-5 Superceded by FM 3-0. FM 10-15 BASIC DOCTRINE MANUAL FOR SUPPLY AND STORAGE

> STAFF ORGANIZATION AND OPERATIONS 31 May 1997 OPERATIONAL TERMS AND GRAPHICS 30 September 1997

Graphic Training Aids

FM 101-5

FM 101-5-1

GTA 5-2-XX-10 DESTROY EQUIPMENT TO PREVENT ENEMY USE

12 December 1990

Mission Training Plans	
ARTEP 34-113-11-MTP	Superceded by ARTEP 34-114-30-MTP, ARTEP 34-117-30-MTP, ARTEP 34-143-30-MTP, ARTEP 34-144-30-MTP, ARTEP 34-355-MTP, ARTEP 34-357-30-MTP, ARTEP 34-358-30-MTP, ARTEP 34-388-30-MTP, ARTEP 34-393-30-MTP, ARTEP 34-396-30-MTP, ARTEP 34-397-30-MTP, ARTEP 34-398-30-MTP, ARTEP 34-399-10-MTP, and ARTEP 34-414-30-MTP.
ARTEP 34-113-12-MTP	Superceded by ARTEP 34-114-30-MTP, ARTEP 34-117-30-MTP, ARTEP 34-143-30-MTP, ARTEP 34-144-30-MTP, ARTEP 34-355-MTP, ARTEP 34-357-30-MTP, ARTEP 34-358-30-MTP, ARTEP 34-387-30-MTP, ARTEP 34-388-30-MTP, ARTEP 34-393-30-MTP, ARTEP 34-396-30-MTP, ARTEP 34-397-30-MTP, ARTEP 34-398-30-MTP, ARTEP 34-399-10-MTP, and ARTEP 34-414-30-MTP.
ARTEP 34-114-30-MTP	MISSION TRAINING PLAN FOR THE MILITARY INTELLIGENCE COMPANY (ARMORED CAVALRY REGIMENT) (To be published.)
ARTEP 34-114-31-MTP	To be published.
ARTEP 34-117-30-MTP	MISSION TRAINING PLAN FOR THE SURVEILLANCE TROOP OF THE INITIAL BRIGADE COMBAT TEAM (To be published.)
ARTEP 34-143-30-MTP	MISSION TRAINING PLAN FOR THE MILITARY INTELLIGENCE COMPANY OF THE INITIAL BRIGADE COMBAT TEAM (To be published.)
ARTEP 34-143-31-MTP	To be published.
ARTEP 34-144-30-MTP	MISSION TRAINING PLAN FOR THE MILITARY INTELLIGENCE COMPANY, SEPARATE BRIGADE (To be published.)
ARTEP 34-144-31-MTP	To be published.
ARTEP 34-353-30-MTP	MISSION TRAINING PLAN FOR THE MILITARY INTELLIGENCE COMPANY, SEPARATE INFANTRY BRIGADE (ARCTIC) (To be published.)
ARTEP 34-353-31-MTP	To be published.
ARTEP 34-355-MTP	MISSION TRAINING PLAN FOR THE MILITARY INTELLIGENCE BATTALION OF THE JOINT CONTINGENCY FORCE (To be published.)
ARTEP 34-357-30-MTP	MISSION TRAINING PLAN FOR THE DIRECT SUPPORT MILITARY INTELLIGENCE COMPANY (LIGHT/AIRBORNE/AIR ASSAULT) (To be published.)
ARTEP 34-358-30-MTP	MISSION TRAINING PLAN FOR THE GENERAL SUPPORT MILITARY INTELLIGENCE COMPANY (LIGHT/AIRBORNE/AIR ASSAULT) (To be published.)
ARTEP 34-387-30-MTP	MISSION TRAINING PLAN FOR THE DIRECT SUPPORT MILITARY INTELLIGENCE COMPANY (DIGITIZED) (To be published.)
ARTEP 34-388-30-MTP	MISSION TRAINING PLAN FOR THE GENERAL SUPPORT MILITARY INTELLIGENCE COMPANY (DIGITIZED) (To be published.)
ARTEP 34-393-30-MTP	MISSION TRAINING PLAN FOR THE MILITARY INTELLIGENCE COMPANY, SEPARATE BRIGADE (ENHANCED) (To be published.)
ARTEP 34-393-31-MTP	To be published.
ARTEP 34-396-30-MTP	MISSION TRAINING PLAN FOR THE HEADQUARTERS & HEADQUARTERS OPERATIONS COMPANY OF THE MILITARY INTELLIGENCE BATTALION (To be published.)
ARTEP 34-397-30-MTP	MISSION TRAINING PLAN FOR THE DIRECT SUPPORT MILITARY INTELLIGENCE COMPANY (HEAVY) (To be published.)
ARTEP 34-399-10-MTP	MISSION TRAINING PLAN FOR THE IREMBASS PLATOON OF THE MILITARY INTELLIGENCE BATTALION (HEAVY) (To be published.)

ARTEP 34-407-30-MTP To be published. ARTEP 34-999-11-MTP To be published.

Other Product Types

ARM PH-32 NBC REFERENCE GUIDE

EM 0001 (UPDATE 2-14) ARMY ELECTRONIC LIBRARY 1 July 2002 HANDBOOK REF 97-1 UNIT MOVEMENT OFFICER HANDBOOK

STANAG 2084 HANDLING AND REPORTING OF CAPTURED ENEMY EQUIPMENT

AND DOCUMENTS

Soldier Training Publications

STP 7-11B24-SM-TG SOLDIER'S MANUAL, SKILL LEVELS 1/2/3/4 AND TRAINERS GUIDE,

CMF11, INFANTRY

STP 21-1-SMCT SOLDIER'S MANUAL OF COMMON TASKS (SMCT) SKILL LEVEL 1

1 October 1994

STP 21-24-SMCT SOLDIER'S MANUAL OF COMMON TASKS (SMCT) SKILL LEVEL 2-4

1 October 1992

STP 34-96R14-SM-TG SOLDIER'S MANUAL SKILL LEVELS 1/2/3/4 AND TRAINER'S GUIDE,

MOS 96R, GROUND SURVEILLANCE SYSTEMS OPERATOR 30

September 1992

STP 34-97E1-SM SOLDIER'S MANUAL, MOS 97E, INTERROGATOR SKILL LEVEL 1

27 June 1990

STP 34-97E24-SM-TG SOLDIER'S MANUAL SKILL LEVELS 2/3/4 AND TRAINER'S GUIDE,

MOS 97E, INTERROGATOR 27 June 1990

Supply Bulletins

SUPPLY UPDATE UNIT SUPPLY UPDATE

SUPPLY UPDATE SB 708-48 UNIT SUPPLY UPDATE SB 708-48

UPDATE 13 UNIT SUPPLY UPDATE UPDATE 2-14 Superceded by EM 0001.

Technical Manuals

TM 11-5820-401-10-1 (TM 11-5820-401-12OPERATOR'S MANUAL FOR RADIO SETS...AN/VRC-49

15 January 1986

TM 11-5820-401-12 Superceded by TM 11-5820-401-10-1; -2; -20-1; -2.

TM 11-5840-298-12 OPERATOR'S AND ORGANIZATIONAL MAINTENANCE MANUAL FOR

RADAR SETS, AN/PPS-5, AN/PPS-5A, AND AN/PPS-5B 1 June 1967

Training Aids

5660-00-921-5561 CONCERTINA TAPE

REMBASS REMOTELY MONITORED BATTLEFIELD SENSOR SYSTEM

Training Support Packages

TSP 101-Y-0003 SUPERVISE SUPPLY OPERATIONS AT THE COMPANY LEVEL

1 January 1999

TSP 158-M-1385 IMPLEMENT MEASURES TO REDUCE OPERATIONAL STRESS

21 June 1998

Related Publications

Related publications are sources of additional information. They are not required in order to understand this publication.

Army Regulations

AR 40-5 PREVENTIVE MEDICINE 15 October 1990

AR 190-13 (AR 380-20) THE ARMY PHYSICAL SECURITY PROGRAM 30 September 1993

AR 220-1 UNIT STATUS REPORTING 30 November 2001

AR 380-20 Superceded by AR 190-13.

AR 381-20 THE U.S. ARMY COUNTERINTELLIGENCE PROGRAM

15 November 1993

AR 385-10 THE ARMY SAFETY PROGRAM 23 May 1988
AR 530-1 OPERATIONS SECURITY (OPSEC) 3 March 1995
AR 700-138 ARMY LOGISTICS READINESS AND SUSTAINABILITY

16 September 1997

AR 710-2 INVENTORY MANAGEMENT SUPPLY POLICY BELOW THE

WHOLESALE LEVEL 31 October 1997

Department of Army Pamphlets

DA PAM 738-750 FUNCTIONAL USERS MANUAL FOR THE ARMY MAINTENANCE

MANAGEMENT SYSTEM (TAMMS) 1 August 1994

Field Manuals

FM 3-3 CHEMICAL AND BIOLOGICAL CONTAMINATION AVOIDANCE

29 September 1994

FM 3-19 NBC RECONNAISSANCE 19 November 1993

FM 3-20.15 (FM 17-15) TANK PLATOON 1 November 2001

FM 3-50 SMOKE OPERATIONS 4 December 1990 FM 3-50-1 SMOKE UNIT OPERATIONS (To be published.)

FM 4-30.3 (FM 9-43-1) (FM 43-5) MAINTENANCE OPERATIONS AND PROCEDURES

1 September 2000

FM 6-22.5 (FM 22-9) COMBAT STRESS 23 June 2000

FM 7-8 (FM 7-70) INFANTRY RIFLE PLATOON AND SQUAD 22 April 1992 FM 7-10 THE INFANTRY RIFLE COMPANY 14 December 1990

FM 7-20 THE INFANTRY BATTALION 6 April 1992

FM 7-70 Superceded by FM 7-8.

FM 8-10 HEALTH SERVICE SUPPORT IN A THEATER OF OPERATIONS

1 March 1991

FM 9-16 Superceded by FM 21-16.

FM 9-43-2 (FM 20-22) RECOVERY AND BATTLEFIELD DAMAGE ASSESSMENT AND

REPAIR 3 October 1995

FM 10-63 HANDLING OF DECEASED PERSONNEL IN THEATERS OF

OPERATIONS [Rescinded by PAM 25-30, April 1997.]

FM 10-500-1 AIRDROP SUPPORT OPERATIONS IN A THEATER OF OPERATIONS

19 June 1991

FM 12-6 (FM 12-15) PERSONNEL DOCTRINE 9 September 1994

FM 12-15 Superceded by FM 12-6.
FM 17-15 Superceded by FM 3-20.15.
FM 20-22 Superceded by FM 9-43-2.

FM 20-400 MILITARY ENVIRONMENTAL PROTECTION 1 January 1998

FM 21-16 (FM 9-16) UNEXPLODED ORDNANCE (UXO) PROCEDURES 30 August 1994

FM 21-20 PHYSICAL FITNESS TRAINING 30 September 1992

FM 22-9 Superceded by FM 6-22.5.

FM 25-100 TRAINING THE FORCE 15 November 1988 FM 34-60 (FM 34-62) COUNTERINTELLIGENCE 3 October 1995

FM 34-62 Superceded by FM 34-60. FM 43-5 Superceded by FM 4-30.3.

FM 44-8 COMBINED ARMS FOR AIR DEFENSE 1 June 1999

FM 44-30 Superceded by FM 44-80.

FM 44-80 (FM 44-30) VISUAL AIRCRAFT RECOGNITION 30 September 1996
FM 55-1 TRANSPORTATION OPERATIONS 3 October 1995
FM 55-9 UNIT AIR MOVEMENT PLANNING 5 April 1993

FM 55-12 Superceded by DoD 4500.9-R, Pt. III.

FM 55-30 (FM 55-312) ARMY MOTOR TRANSPORT UNITS AND OPERATIONS 27 June 1997

FM 55-50 ARMY WATER TRANSPORT OPERATIONS 30 September 1993

FM 55-60 ARMY TERMINAL OPERATIONS 15 April 1996

FM 55-312 Superceded by FM 55-30.

FM 57-38 PATHFINDER OPERATIONS 9 April 1993

FM 63-2 (FM 63-2-2) DIVISION SUPPORT COMMAND, ARMORED, INFANTRY, AND

MECHANIZED INFANTRY DIVISIONS 20 May 1991

FM 63-2-2 Superceded by FM 64-2.

FM 71-1 TANK AND MECHANIZED INFANTRY COMPANY TEAM

26 January 1998

FM 71-100 DIVISION OPERATIONS 28 August 1996

FM 90-13 RIVER CROSSING OPERATIONS 26 January 1998 FM 90-8 COUNTERGUERRILLA OPERATIONS 29 August 1986

FM 100-23 PEACE OPERATIONS 30 December 1994

FM 100-27 US ARMY/US AIR FORCE FOR JOINT AIRBORNE AND TACTICAL

AIRLIFT OPERATIONS 31 January 1985 [Rescinded by PAM 25-30,

July 2001.]

Simulators, Simulations

CSTAR COMBAT SYNTHETIC TRAINING ASSESSMENT RANGE

1 August 1999

Soldier Training Publications

STP 3-54B2-SM SOLDIER'S MANUAL CHEMICAL OPERATIONS SPECIALIST,

MOS 54B, SKILL LEVEL 2 3 October 1995

STP 3-54B2-4-SM-TG-PROP SOLDIER'S MANUAL CHEMICAL OPERATIONS SPECIALIST,

MOS 54B, SKILL LEVEL 2 1 September 1998

STP 21-II-MQS MILITARY QUALIFICATION STANDARDS (MQS) II MANUAL OF

COMMON TASKS FOR LIEUTENANTS AND CAPTAINS 31 January 1991 [Rescinded by PAM 25-30, July 2001.]

STP 34-97B14-SM-TG SOLDIER'S MANUAL SKILL LEVELS 1/2/3/4 AND TRAINER'S GUIDE.

MOS 97B. COUNTERINTELLIGENCE ASSISTANT/AGENT

3 December 1991

Technical Manuals

TM 11-5810-256-OP-2 Superceded by TM 11-5810-256-10-2.

TM 11-5810-256-OP-5 OPERATING PROCEDURES FOR COMMUNICATIONS SECURITY

EQUIPMENT TSEC/KY-57 IN RETRANS 12 May 1983

TM 11-5810-256-10-2 (TM 11-5810-256-OP-2) [title] 11 August 1988

TM 11-5820-867-12 OPERATOR'S AND ORGANIZATIONAL MAINTENANCE MANUAL:

SENSOR MONITORING SET AN/GSQ-187 AND ANTENNA GROUP

OE-239/GSQ-187 15 December 1987

TM 11-5820-870-12 OPERATOR'S AND ORGANIZATIONAL MAINTENANCE MANUAL:

MONITOR, RADIO FREQUENCY, R-2016/GSQ 15 December 1987

TM 11-6350-220-12 OPERATOR'S AND ORGANIZATIONAL MAINTENANCE MANUAL FOR

SENSOR, ANTI-INTRUSION, DT-561/GSQ, DT-562/GSQ, AND

DT-565/GSQ 15 December 1987

TM 11-6350-288-12 OPERATOR'S AND ORGANIZATIONAL MAINTENANCE MANUAL FOR

PROGRAMMER SET, CODE C-10434/GSQ 15 December 1987

Training Aids

REMBASS REMOTELY MONITORED BATTLEFIELD SENSOR SYSTEM

Training Circulars

TC 12-16 PAC NONCOMMISSIONED OFFICER'S GUIDE 27 June 1991

[Rescinded by PAM 25-30, July 2001.]

Training Support Packages

TSP 051-E-0006 ENFORCE COMPANY COMPLIANCE WITH HOST-NATION,

FEDERAL, STATE, AND LOCAL ENVIRONMENTAL LAWS AND

REGULATIONS 21 May 1998.

TSP 154-R-6667 SUPERVISE THE IMPLEMENTATION OF THE RISK MANAGEMENT

PROCESS AT COMPANY LEVEL 20 May 1998

QUESTIONNAIRE

MTP NUMBER
DATE
MTP TITLE
Request your recommendations to improve this training publication. To make it easier to make recommendations, a standard questionnaire has been provided for your use. Please answer all questions frankly and mail to:
COMMANDER USAIC&FH ATTN: ATZS-FDR-TA FT HUACHUCA, AZ 85613-6000.
THE FOLLOWING QUESTIONS PERTAIN TO YOU.
1. What is your position (Commander, XO, 1SG, element leader)?
2. How long have you served in this position ?
3. How long have you spent in this unit?
4. What is your component? (circle one) A. AC B. RC
5. Where is your major command? (circle one)
A. FORSCOM B. USAREUR C. USARPAC D. Eighth USA
E. Other (specify)

THE FOLLOWING QUESTIONS ARE ABOUT THE MTP IN GENERAL.

6. How do you feel this document has affected training in your unit when compartner training products?	ared to
A. Has made training worse	
B. Has made training better	
C. Has had no effect on training.	
D. Do not know or do not have an opinion	
7. How easy is the document to use, compared to other training products?	
A. More difficult	
B. Easier	
C. About the same	
D. Do not know or do not have an opinion	
8. What part of the MTP document was least useful?	
A. Chapter 1, Unit Training.	
B. Chapter 2, Training Matrix	
C. Chapter 3, Mission Outline.	
D. Chapter 4, Training Exercises.	
E. Chapter 5, Training and Evaluation Outlines.	
F. Chapter 6, External Evaluation.	
G. Do not know or have no opinion	
9. What part of the MTP document was most useful?	
A. Chapter 1, Unit Training.	
B. Chapter 2, Training Matrix.	
C. Chapter 3. Mission Outline.	

	D. Chapter 4, Training Exercises
	E. Chapter 5, Training and Evaluation Outlines
	F. Chapter 6, External Evaluation
	G. Do not know or have no opinion
1(0. What chapter of the MTP was the most difficult to understand?
	A. Chapter 1, Unit Training.
	B. Chapter 2, Training Matrix
	C. Chapter 3, Mission Outline
	D. Chapter 4, Training Exercises
	E. Chapter 5, Training and Evaluation Outlines
	F. Chapter 6, External Evaluation
	G. Do not know or have no opinion
1	1. What was the easiest part of the MTP to understand?
	A. Chapter 1, Unit Training.
	B. Chapter 2, Training Matrix
	C. Chapter 3, Mission Outline
	D. Chapter 4, Training Exercises
	E. Chapter 5, Training and Evaluation Outlines
	F. Chapter 6, External Evaluation.
	G. Do not know or have no opinion.

THE FOLLOWING QUESTIONS PERTAIN TO THE TRAINING EXERCISE

12. The exercises are designed to prepare the unit to accomplish its mission. In your opinion, how well did they fulfill their intended purpose?
A. They did not prepare the unit at all
B. They helped, but provided only 20% or less of my unit's training requirements.
C. They helped, but provided only 21% to 50% of my unit's training requirements
D. They helped, but provided only between 51% to 80% of my unit's training requirements
E. They provided 81% or more of my unit's training requirements
13. Would you recommend that any STX or FTX be added or deleted from the MTP (specify FTX or STX)?
14. What was the greatest problem you experienced with the exercises?
A. Too many pages
B. Hard to read and understand
C. Needs more illustrations
D. Needs more information on how to set up the exercises
E. Needs more information on leader training.
F. Needs more information on how to conduct the exercises
G. Needs more information on support and resources
H. Needs more information on normally attached elements
Does not interface well with other training products, such as battle drills.
J. Do not know or have no opinion
15. How many STXs or FTXs have you trained or participated in personally?

THE FOLLOWING QUESTIONS APPLY TO CHAPTERS 5 AND 6.

16. What changes would you make to Chapter 5, Training and Evaluation Outlines?
A. Leave it out altogether
B. Clarify how to use this chapter with the training exercise
C. Clarify how to use this chapter with external evaluation
D. The performance measures are too detailed
E. The performance measures are not detailed enough
F. The performance measures do not adequately address those elements that are normally attached in wartime.
G. Do not change, chapter is fine.
H. Do not know or have no opinion
17. What changes would you make to Chapter 6, External Evaluation?
A. Leave it out altogether
B. Clarify how to use this chapter with the training exercise
C. Clarify how to use this chapter with the external evaluation
D. Do not change, chapter is fine
E. Do not know or have no opinion
18. Additional comments:

ARTEP 34-393-30-MTP 16 DECEMBER 2002

By Order of the Secretary of the Army:

ERIC K. SHINSEKI General, United States Army Chief of Staff

Official:

JOEL B. HUDSON
Administrative Assistant to the
Secretary of the Army
0305404

Joel B. Hulm

DISTRIBUTION:

Active Army, Army National Guard, and U.S. Army Reserve: To be distributed in accordance with the initial distribution number 121554, requirements for ARTEP 34-393-30-MTP.

PIN: 080654-000